







## Our vision is to be a premier company. We're inspired by the freedom to explore and driven by a commitment to growing our community.

Our story began in 1965 when P.W. Enns, who owned a plumbing and heating business in Winkler, Manitoba, Canada, took an interest in manufacturing travel trailers while visiting Elkhart, Indiana, on a volunteer trip. Arriving home with his newfound business venture, he enlisted the help of his two sons-in-law, Philipp R Ens and Peter Elias, With enthusiasm and energy Triple E was born. The three Es - Enns, Ens, and Elias - became the components of our name, Triple E Recreational Vehicles.

The company started with great modesty. What began as a family-owned operation, with a small group of employees, has today developed into one of North America's leading RV manufacturers. Over the years many different models were introduced. From travel trailers, fifth-wheels, Class A motorhomes to our current line-up of Class C motorhomes, these products represent over 55 years of hard work, and hundreds of thousands of hours of commitment and dedication from our employees.

Triple E is fortunate to be located in an area with a rich cultural heritage. Our employees are highly skilled craftspeople with strong work ethic and unwavering dedication. Our commitment to quality and listening to our customers' invaluable feedback has been the foundation of our success. We have seen many changes within the RV industry and, today, Triple E remains one of the last surviving RV manufacturers in Canada.

We look to the future with renewed energy and optimism. The company has strong leadership and an excellent workforce. Our products are recognized as some of the finest in the industry. The next generation of our company is driven by innovation while remaining committed to our long-standing history of quality craftsmanship.

Over 55 years later our vision remains committed to being a premier company. We're inspired by the freedom to explore and driven by a commitment to growing our community of employees, customers, dealers, suppliers, and our local community. May you experience the joy of companionship, surprise and adventure, as the road leads you on your iourney ahead.



#### The Beginning

Triple E was incorporated on October 17, 1965.



#### 1967

#### Canada's First Motorhome Prototype

"The Caravan" was constructed on a salvaged Ford Truck Chassis, fully equipped with toilet facilities, hot and cold running water, shower, oven, refrigerator, and wall-to-wall carpeting.

#### 1969

### Acquisition of Triple E

Jim Pattison, of Neonex Leisure Products, acquired a controlling interest in Triple E in 1969. Triple E welcomed his business expertise and marketing skills to aid in its rapid growth.

The Original Motorhome Chassis With no chassis' in GM's lineup suitable for a motorhome addition. P.W. Enns modified a GM truck chassis to create his vision. One year later, GM introduced

Fire Destroys the Entire Operation Fire spread through the factory,

tragically claiming the life of General Manager, Henry Schellenberg of the Motorhome division.



#### 1972

#### **Staff Dedication**

The company contemplated shutting its doors. It was the dedication, loyalty, and work ethic of laid off staff that would characterize the Triple E community. The staff called a meeting with management and offered their labour, free of charge, to re-build the plant.

#### 1974

#### Triple E Canada Restored

During the economic downturn and two years after fire destroyed the plant, Phil Ens, and P.W. Enns bought back the company. Triple E Canada was restored to family ownership.

#### 1978

#### Leisure Travel Vans Begins

Leisure Travel Vans was founded in 1978 by Reg and Saide Harder in Gretna, Manitoba,

#### 1987

and Japan.

#### International Expansion Triple E expanded internationally targeting countries including Germany, Sweden, Holland, Norway

an RV chassis utilizing similar

engineering modifications.

#### Launch of the Empress

The Empress SE was launched in Canada, featuring a 45° sloped windshield for increased visibility, an abundance of storage space, and four season capabilities.



#### 25th Anniversary

The product line up included the Empress, the Empress SE, and the Regency. The Class C Regency continued to gain popularity, offering all the amenities, design and features that a Class A offered. in a more compact unit.

#### The First Mercedes-Benz Class B

Leisure Travel Vans was the first North American manufacturer to produce a Class B Motorhome on the 21.5 foot Mercedes-Benz Sprinter 2500 Cargo Van.



### 40th Anniversary

Triple E celebrated its 40th Anniversary and held a customer rally featuring the full lineup of products: Class A and C motorhomes, travel trailers and fifth wheels.



### The Serenity

Leisure Travel Vans launched the widebody Freedom 2 Serenity, built on the Mercedes-Benz Sprinter 3500 cab chassis. The model featured a full fiberglass body, a separate sleeping area, and a bathroom equipped with a full corner shower, toilet, sink and vanity.

#### Triple E Acquires Leisure Travel Vans

The Class B van manufacturer was located in Morden, Manitoba just seven miles down the road from Triple E.



#### 2009

#### An Industry First

Triple E launched the Unity by Leisure Travel Vans – the industry's first Class C motorhome with a queen size Murphy bed built on a Mercedes-Benz chassis. The Unity quickly became recognized as one of Triple E's most innovative product introductions.

#### 2010

#### Consolidation

As a result of the economic state of the RV manufacturing industry in North America during the great recession, Triple E RV and Leisure Travel Vans were consolidated into one operation. Triple E made the decision to discontinue Class A, travel trailer and fifth wheel production and focus on the Class B and C markets.



#### 2012

#### Free Spirit SS

Leisure Travel Vans released the Free Spirit SS, a Sprinter Van chassis featuring a built-in slide-out. This innovative floorplan proved to be another very successful product innovation.

#### 2015

#### 50th Anniversary

Leisure Travel Vans redesigned the exterior of its flagship Unity to a sleek European contoured fiberglass design.

### 2016

### Wonder Launch

Leisure Travel Vans expanded its product offering with the introduction of the Wonder Class C built on the new Ford Transit chassis.



### **Key Features**

#### Ultraleather®

Relax into beautiful upholstery that you can trust to hold up through years of adventures and getaways. Ultraleather® is a leading synthetic leather that resists staining. cracking, and general wear.



### Premium finishes

We design modern, inviting interiors that are warm and welcoming, with high style and quality standards. All Leisure Travel Vans are finished using only the most exceptional, premium-quality materials such as Ultraleather®, Corian®, and FENIX NTM®.



### **Premium Cabinetry Finishes**

Our premium cabinetry finishes lend a uniquely European design sensibility to your living space. Modern yet timeless, your cabinets will look great for years to come.



#### 2000 W Inverter

The 2000 W Pure Sine Wave Inverter provides plenty of capacity for running your 120 V devices, as well as an inverted microwave plug. (Inverted microwave plug requires optional Lithium batteries)



#### Table Mount System

**LED Lighting Including Accent Lighting** 

Interior and exterior LED lighting provides

life. In addition, integrated ceiling and floor

pure, bright light with long-lasting bulb

Unity RL, Wonder RL, RTB Our innovative swiveling table mount system is strategically placed in multiple locations, allowing you to easily reconfigure your spaces to suit your needs.



#### Corian®

Truma AquaGo Comfort Plus

Enjoy the comfort and luxury

Comfort Plus water heating

of instant hot water from every

tap, thanks to the Truma AguaGo

system, standard on all Leisure

Water Heater

Travel Vans models.

Corian® solid surface countertops bring a touch of luxury to life on the open road and are easy to clean and resistant to staining.



#### Optional FENIX NTM®

The perfect combination of easy to care for and esthetically appealing, the FENIX NTM® matte surfaces used throughout our interiors are scratch-resistant, anti-fingerprint, and anti-bacterial.



## Murphy Bed Configurations

Unity MB, FX, RL, Wonder RL From our very first models to today's modern floorplans, innovative use of the Murphy bed has set our RVs apart. Whichever floorplan you choose, you'll find flexible living spaces and a surprising amount of space in a small footprint.



#### **Curved Cabinetry**

Designed to flow with the lines of your Leisure Travel Van and make clever use of space, our signature curved cabinetry is found in all models and is available in multiple finishes.





#### **Optional Lithium Batteries**

Embrace an extra level of carefree with optional lithium batteries. With more usable capacity, maintenance-free operation, and a longer lifespan, you'll spend less time thinking about your battery levels and more time exploring.



ensure daytime privacy without compromising the view with Day Shades. Sleep well with Night Shades in a blackout fabric that blocks 100% of the light at night.



#### Optional Inflatable Bed System

Unity IB, TB, RL, Wonder RL, RTB Accommodate overnight guests with the optional innovative bed system. In select models, your dinette, which comfortably seats four around a removable table, makes clever use of the front swivel chairs to conveniently convert into a bed.



Leisure Lounge Systems

Flexibility and comfort come

Lounge Systems, allowing for

custom lounge configurations

as you move through your day.

At night, the large Murphy bed

standard with the patented Leisure

Unity MB, FX

When cooking or washing up, you'll love the large 16-inchdiameter galley sink, complimented by a stylish high-arc faucet. It's another way we bring the comforts of home to RV life.

#### Optional Integrated **Exterior Table**

Enjoy more time spent in the great outdoors with an optional integrated exterior table that makes cooking and eating outside even more convenient. When not in use, the table conveniently folds up to fit inside your exterior storage compartment.





#### Vacuum-Bonded Construction

Quality will always come first, and we build products that are meant to last. The walls and floors of every Leisure Travel Van are vacuumbonded and insulated, providing a solid foundation you can count on.



#### Dry Baths in All Models Life on the road intersects

with the comforts vou're used to at home, thanks to our commitment to a better RV bathroom. Enjoy a spacious, separate shower and modern toilet and vanity in every Leisure Travel Vans model



### Pull-Out Pantry

Excluding Wonder FTB The pull-out pantry system found in most Leisure Travel Vans models allows for convenient storage of spices, cooking supplies, groceries, and much more.



Unity

Keep your cool wherever you may roam in your Unity - the 15,000 BTU roof-ducted air conditioning system provides an even flow of cool air throughout the coach.



#### An Abundance of Interior and Exterior Storage

We've strategically optimized every inch of all Leisure Travel Vans floorplans to offer you the most possible interior and exterior storage. Intelligent, accessible storage means you can bring vour travel essentials - and maybe a few extra comforts - on your next adventure.



#### Stunning Design

From contoured walls to frameless windows, everything about the European-inspired exterior design of a Leisure Travel Van is clean, stylish, and aerodynamic



### **Auto Generator Start**

(LP and Gas Generators) Easily regulate indoor temperatures by setting the generator to turn on automatically according to your set preferences. You can also have the generator auto-start when your battery is low or based on a timer.



## UNITY

Built on the

Mercedes-Benz Sprinter

Cab Chassis 3500





## WONDER

Built on the **Ford Transit** 

Cutaway T-350 Chassis

#### Chassis & Powertrain

- 11,030 lb GVWR
- 12 V AGM Batteries
- ♦ 170" Wheelbase
- ♦ 3.0 L V6 Turbo Diesel 188 hp and 325 ft·lb
- 7-Speed Auto Transmission
- Fuel Tank 24.5 US Gallons
- Speed-Sensitive Electric Power Steering

#### **Exterior Features**

- ♦ Alcoa Dura-Bright® Aluminum Wheels (4 Wheels Dura-Bright®, All 6 Aluminum) -Optional
- Chrome Grille Package
- Front Fog Lamps With Cornering Light Function
- Heated and Electrically Adjustable Exterior Mirrors
- High Beam Assist
- ♦ LED High Performance Headlamps
- Wet Wiper System with Rain Sensor

#### Interior Features

- Seat Swivels
- Passenger Seats with Lumbar Support
- Instrument Cluster with Color Display
- Leather Multifunction Steering Wheel
- Wireless Charging Tray

#### Safety & Security

- Active Distance Assist Distronic
- Active Lane Keeping Assist
- Emergency Call System Ready
- HOLD Function
- Load-Adaptive Electronic Stability Program (ESP)

- Driver-Side and Passenger-Side
- Heated and Powered Comfort Driver and
- MBUX Multimedia System Touchscreen with Intelligent Navigation
- SiriusXM Satellite Radio Ready

- Active Brake Assist
- Attention Assist
- Crosswind Assist
- Hill Start Assist
- Traffic Sign Assist

Mercedes-Benz Sprinter



11,030 lb GVWR	3 L V6 Turbo Diesel Engine	
188 hp and 325 ft·lb Horsepower and Torque	170" Wheel Base	
ransmission	7G-Tronic Automatic Transmission	
All-Wheel-Drive	-	
Advanced Active Safety Features	<b>✓</b>	
ire Pressure Monitoring System (TPMS)	_	
Headlamps	LED High Performance	
Front Fog Lights	~	
Aluminum Wheels	Optional	
Electric Power Assisted Steering	<b>~</b>	
Multimedia System	MBUX Multimedia System	
Apple CarPlay and Android Auto	<b>✓</b>	
Driver-Side & Passenger-Side Seat Swive	els 🗸	
Power & Heated Captain's Chairs	<b>~</b>	
Jitraleather® Driver & Passenger Seats	<b>~</b>	

#### **Ford Transit**

Transmi

Power & Heated Captain's Chairs

Ultraleather® Driver & Passenger Seats



310 hp and 400 ft·lb	1'/8"	
Horsepower and Torque	Wheel Base	
ission	10-speed Automatic Transmission	

All-Wheel-Drive	Optional		
Advanced Active Safety Features	<b>~</b>		
Tire Pressure Monitoring System (TPMS)	~		
Headlamps	High-Intensity Discharge (HID)		
Front Fog Lights	<b>✓</b>		
Aluminum Wheels	Standard		
Electric Power Assisted Steering	<b>✓</b>		
Multimedia System	SYNC® 3 Navigation System		
Apple CarPlay and Android Auto	<b>✓</b>		
Driver-Side & Passenger-Side Seat Swivels	~		

~

#### Chassis & Powertrain

- 10-Speed Automatic Overdrive with Selectshift®
- 11,000 lb GVWR
- ♦ 178" Wheelbase
- ♦ 3.5 L Ecoboost® V6 With Auto Start-Stop Technology – 310 hp and 400 ft-lb
- Dual Ah 12 V AGM Batteries
- Electric Power Assisted Steering
- ♦ Fuel Tank Capless Fuel Fill, 25 US Gallons
- Optional Intelligent All-Wheel Drive
- Remote Start

#### **Exterior Features**

- 16" Heavy-Duty Forged Aluminum Wheels Standard
- Auto High-Beam Headlamps
- Automatic Rain-Sensing Windshield Wipers
- Front Fog Lamps
- High-Intensity Discharge (HID) Headlamps
- Manual Folding Heated Mirrors

#### Interior Features

Seat Swivels Instrument Cluster with Color Display

Driver-Side and Passenger-Side

- SiriusXM Satellite Radio Ready
- ♦ SYNC® 3 Multimedia System 8" Colored Multi-Function Touch Screen with Navigation

### Safety & Security

- 4-Wheel Anti-Lock Braking System (ABS) Adaptive Cruise Control
- Forward Collison Warning
- Lane-Keeping System
- Post-Collison Braking
- Pre-Collision Assist with Automatic Emergency Braking
- Securilock Passive Anti-Theft System with Engine Immobilizer
- Side Wind Stabilization
- SOS Post-Crash Alert System Ready
- Tire Pressure Monitoring System (TPMS)

Image for illustration purposes only. Due to ongoing supply constraints, some Mercedes-Benz Sprinter features listed may not be available on all chassis Image for illustration purposes only. Due to ongoing supply constraints, some Ford Transit features listed may not be available on all chassis









FX | U24FX



Corner Bed | U24CB (Shown with Standard Dinette)



Rear Lounge | U24RL



Twin Bed | U24TB



Island Bed | U24IB

11
















Unity Murphy Bed | U24MB

Unparallelled style and comfort.

The Murphy Bed is the Unity's flagship floorplan, and one look at its spacious interior makes it easy to see why. Sleep soundly on a luxurious, nearly king-sized Murphy bed. Come morning, enjoy a complete living space featuring the patented and innovative Leisure Lounge System or optional Leisure Lounge Plus, a pop-up 40-inch Smart LED TV, elegant curved European cabinetry throughout, and a washroom to make any Class A envious. Any way you look at it, the Unity Murphy Bed is one big "little" motorhome.

- ♦ The Murphy bed features a comfortable, nearly king-sized (68-inch × 76-inch) residential mattress.
- Interior finishes include luxurious and durable Ultraleather® upholstery and Corian® countertops.
- The spacious lavatory includes a large 34-inch × 34-inch corner shower with curved glass door, Corian® inset with integrated storage, LED accent lighting, and skylight.
- An optional Overhead Cabinet Door Upgrade is available in Bianco White FENIX NTM<sup>®</sup>.
- The standard innovative patented Leisure Lounge System features multiple configurations for dining, relaxing, and sleeping.
- The optional Leisure Lounge Plus upgrades the slide-out to dual oversized Ultraleather® swivel power recliners.















Unity FX | U24FX

Eat. Sleep. Drive. Explore.

The Unity FX puts the power in your hands, with innovative ways to cleverly customize your dual living spaces throughout the day. The innovative Leisure Lounge System offers multiple configurations for dining, relaxing, and sleeping. A second rear lounge with a residential-style sectional sofa provides even more living, working, and entertainment space, even while the luxurious Murphy bed is used. Wherever and however you explore, the Unity FX will fill every moment with comfort.

- ♦ The innovative Leisure Lounge System offers multiple configurations for dining, relaxing, and sleeping.
- ♦ The Murphy bed features a comfortable, nearly king-sized (68-inch × 76-inch) residential mattress and additional storage compartments.
- ♦ In the rear lounge, a residential-style sectional sofa includes an integrated ottoman that serves as the perfect footrest, coffee table, or even a flip-up work desk.
- An optional Overhead Cabinet Door Upgrade is available in Bianco White FENIX NTM®.
- Interior finishes include luxurious and durable Ultraleather® upholstery and Corian® countertops.
- In the dry bath, a clever two-stop door provides more floor space where you need it.









Unity Corner Bed | U24CB

Miles from ordinary.

The Unity Corner Bed offers all of the comforts and features you would expect to find in a much larger coach in just over 25 feet. The booth dinette or optional U-Lounge provides the perfect seating area for dining and entertaining, converting to a bed for overnight guests. The spacious galley features high-end finishes and a pull-out pantry, and in the rear, a comfortable full-time bed welcomes you to rest. No matter where you travel, you'll feel at home with the Unity Corner Bed.

- Up to four seat belts allow you to safely accommodate friends or grandkids on your travels.
- The full-time rear corner bed features a comfortable, nearly queen-sized (52-inch × 76-inch) mattress.
- The stylish and comfortable front dinette area easily converts into a second bed.
- Enjoy flexible entertainment via TVs in both the front living area and rear bedroom area.
- An optional Overhead Cabinet Door Upgrade is available in Bianco White FENIX NTM<sup>®</sup>.
- Interior finishes include luxurious and durable Ultraleather® upholstery and Corian® countertops.













Unity Rear Lounge | U24RL

The next generation of luxury.

The Unity Rear Lounge represents over a decade of product innovations, resulting in one of the most advanced and unique coaches on the road today. Built on the impressive Sprinter Cab Chassis, this next-generation floorplan offers two separate living areas, a Murphy bed, and a completely redesigned modern interior.

- The spacious rear living area is equipped with a 32-inch TV and sound bar, and a sectional sofa with two power recliner seats.
- Near floor-to-ceiling windows provide an abundance of natural light and immersive views during the day, and a range of accent lighting creates ambiance after dark.
- ♦ A large 58-inch × 74-inch Murphy bed transforms the rear into a luxurious master bedroom.
- A centralized touchscreen display or mobile app can be used to control lighting, heating and cooling, tank and battery level monitoring, and more.
- Cooking enthusiasts will enjoy the generous galley with a large countertop, flip-down extension, and premium appliances like the Dometic 10 Series fridge.
- The front dinette comfortably seats four around a removable table and conveniently converts into an optional bed system.









Unity Twin Bed | U24TB + Unity Island Bed | U24IB

## Creatures of comfort.

The Unity Twin Bed and Island Bed are ready for whatever the day brings, from morning to night or even an indulgent afternoon nap. With the choice of a full-sized, walk-around island bed or twin beds, a great night's sleep or a comfortable place to relax is ready when you are. At the front of the coach, find a comfortable living area with a removable dinette table and spacious galley. Completed with a three-piece dry bath and extensive storage throughout, either option makes an ideal touring coach for those extended journeys.

- Choose twin beds with impressive under-bed storage or an island bed flanked by dual wardrobes.
- The standard Leisure Lounge Express converts from a dining area with two seats to a cozy chaise lounge with ease.
- The optional 45-inch × 88-inch inflatable bed can be used to convert the front dinette into an additional sleeping area.
- An optional Overhead Cabinet Door Upgrade is available in Bianco White FENIX NTM®.
- The galley features a deep stainless steel sink, twoburner cooktop, and two-door, 6.7 cubic feet, three-way fridge/freezer.
- A convenient rear pass-through storage compartment and outstanding 63 or 54 cubic feet (Island Bed or Twin Bed, respectively) of exterior storage makes packing easy.

## Cabinetry







Natural Rift Espresso Brown Vancouver Maple Cashmere

# **Upholstery**Captain's chair shown.



Fog Ultraleather®



Earth Ultraleather®



Mountain Ultraleather®

## Countertops



Antarctica Corian®



Concrete Corian®

## Cabinetry Upgrade



Bianco White FENIX NTM®

Wheels



Steel Wheels With Wheel Simulators



Optional Alcoa Dura-Bright® Aluminum Wheels All 6 Aluminum Wheels, 4 Dura-Bright® Wheels









Euro Sport Silver

Graphite

Shadow









Glacier White Suede Champagne

24

## **Options**



Rigid Solar Panels with Control Panel 200 W or 400 W



Auto-Acquisition Satellite Dish Macerator Sewage Discharge With Manual Disconnect



3.2 kW Diesel Generator With Auto Changeover Switch (MB, FX, CB, TB, IB) With Auto Start and Auto Changeover Switch



3.6 kW LP Generator



Safe



Remote Key Fob Entry Coach Entrance Door



Dual 100 Ah 12 V Lithium Coach Batteries With Built-in Heating Function



4-Point Self-Leveling Jacks



Leisure Lounge System Plus Dinette System 2 Ultraleather® Rotating Power Recliners (MB)



Inflatable Bed for Front Dinette 45" × 88" Sleeping Area (RL, TB, IB)



Removable Front Table between Captain Chairs (MB, FX, CB)



U-Lounge Dinette with Easy Lift Table Ultraleather® 40" × 69" Sleeping Area (CB)

#### Chassis\*

Mercedes-Benz Sprinter 3500 Dual Rear Wheel Chassis (170" Wheelbase/11,030 lb GVWR)

220 A Alternator

3.0 L V6 Turbo Diesel (188 hp/325 ft·lb Torque) with 7-Speed Auto Transmission

Adaptive Cruise Control

Air Conditioning

Chrome Grille

Concealed Locking Fuel Filler

**Driver and Passenger Exterior** Courtesy Light

Driving Assist Package with Rain Sensing Wiper Assist/Active Braking Assist/Lane Keeping Assist/Traffic Sign Assist

Electronic Stability Control

Integrated Fog Lamps with Cornering Light Function

Multifunctional Steering Wheel with Tilt/Telescopic Function

LED Headlamps with High Beam Assist

MBUX Touchscreen Multimedia Center with AM-FM/Navigation/ Voice Control/Smart Phone Integration/Rear View Camera

Passenger-Side Sun Visor Mirror

Power Windows and Door Locks

Power/Heated Exterior Mirrors with Convex and Turn Signal

Power/Heated Ultraleather® Cab Seats with Armrests/Adjustable Lumbar Support/Recline and Swivel Bases

Privacy Drape in Cab

Rear Hitch Receiver with 7-Pin Connector

Rearview Mirror

Removable Carpeted Floor Mat

Wheel Simulators

\*Some Mercedes-Benz features listed may not be available on all chassis.

#### Vehicular

2-Year Roadside Assistance

Chassis Battery Disconnect

Powder Coated Steel Undercarriage Support Structure

#### Construction

Dinette Slide out (MB, FX, CB)

Frameless Tinted All Glass Awning-Style Windows

Vacuum Bonded Aluminum-Framed Insulated Contoured Sidewalls with Fiberalass Exterior

Vacuum Bonded Aluminum-Framed Insulated Domed Roof with Fiberglass Exterior

Vacuum Bonded Steel-Framed Insulated Floor with Composite Exterior

#### Exterior

Chrome Automotive Style "LTV" Branding

Contoured Entrance Door with Screen Door and Window

Contoured Fiberglass Baggage Doors with Top Continuous Hinge and Draw Tight Latches

Illuminated Assist Handle

Large Pass Through Exterior Storage Compartment with Light (TB, IB)

LED Patio Light

Painted Color Matched Front

and Flares

Painted Full Body with Clear Coat Powered Retractable Entrance Step Water Pump Switch in Utility Center

Painted Fiberglass Running Boards

#### Interior

Coach Floor Extension (RL)

Curved Soft Close Overhead Cabinetry Doors with Hidden Catch

Day/Night Roller Shades

Dry Chemical Fire Extinguisher Full Extension Ball Bearing Soft

Illuminated Assist Handle

Close Drawer Tracks

LED Above Cabinet Hidden Accent Lighting

LED Ceiling Light Panels with Dimmer in Bedroom and Living

LED Ceiling Lighting with Dimmer in Bedroom and Living Areas (MB, FX, CB, TB, IB)

LED Recessed Strip Lighting Under Overhead Cabinets

and Shade

Soft Vinyl Ceiling Headliner

(MB, FX, CB, TB, IB)

Ultraleather® Leisure Lounge Express Dinette with Leaf Extensions (RL, TB, IB)

Ultraleather® Leisure Lounge System Dinette with Flexible (MB, FX)

Ultraleather® Rear Sofa with 2 Power Recliners (RL)

Ultraleather® Rear Sofa with Hidden Table and Ottoman (FX)

#### Galley Air Conditioning Accessory Rail

Contoured Solid Surface Corian®

Convection Microwave Oven Countertop Extension

(MB, RL, TB, IB) Double Door, 3-way, 6.7 ft3 Refrigerator Freezer

Flush Mount LP Cooktop with Hinged Glass Cover

Stainless Steel Backsplash

Ceramic Macerator Toilet

Stainless Steel Undermount Sink

Garbage Can (MB, RL, TB, IB)

Pull Out Pantry

with Sink Cover

Accessory Rail

(RL, TB, IB)

Lavatory

Opening Skylight with Screen

Smoke, LP and CO Detectors

Tile Look Vinyl Flooring Throughout Ultraleather® Wrapped Valances

#### Furniture

Seating and Dining Arrangements

## Heating, Ventilating, and

Countertop

Lavatory Fan and Galley Fan Low Profile 15.000 BTU Ducted Air Conditioner with Heat Pump

16,000 BTU Furnace

### Electrical

120V GFI Receptacle (Patio, Galley, and Lavatory Protected)

12 V Battery Disconnect 2000W Pure Sine Inverter with 80 A Battery Charger

30 ft Power Cord - 30 A **Dual 6V AGM Coach Batteries** 

Multiplex Wiring Control System (RL) Surge Protector

Ceramic Foot Flush Toilet with Hand Sprayer (MB, FX, CB)

Black Tank Flushing System Contained Sewer Hose

Curved Glass Shower Door (MB) LP Tank

Flip Down Towel Bar in Shower Multiple Water Pump Switches Grab Handle in Shower Quick Connect Exterior Accessory

Medicine Cabinet with Towel Bar Retractable Self Cleaning Shower

Robe Hook in Shower

Shower with Integrated Storage Shower Skylight

## Plumbing and LP Systems

Antifreeze Pick Up Kit

Exterior Shower

LP Outlet

Tank Level, Battery Monitoring Screen (FX, CB, RL, TB, IB)

Truma AquaGo Comfort Plus Water Heater

> Water Filtration System Water Heater By-Pass Valve

> > Awning Packages

Certification

Powered Box Awning with Wind

Slide Topper Awning (MB, CB, FX)

Sink Stainless Steel Undermount Water Selector Valve Sink (FX, CB, RL, TB, IB) (City Water or Water Tank Fill)

### Entertainment

Smart Blu-Ray Player

USB Outlets in Bed and Living

Exterior Cable TV Hookup Mobile Data/WiFi Extender with Integrated TV Antenna Satellite Dish Pre-Wire

Solid Surface Seamless Sink (MB)

Canadian Certification -Mandatory for Canada (Optional) **RVIA Certification** 

Sensor and LED Lights

### Warranty

Mercedes-Benz - Basic Limited 3 Years/60,000 km (36,000 miles)

Mercedes-Benz Engine Powertrain Limited

5 Years/160,000 km (100,000 miles) Triple E RV -2 Year Limited Coverage/

40,000 km (24,000 miles)

#### Optional Equipment

Kit (RL. TB. IB)

Alcoa Dura-Bright® Aluminum Wheels (6) - Outer 4 Dura-Bright® Finished

Exterior Ladder – 2 piece

Exterior Table Front Dinette Inflatable Mattress

Generator - 3.2 kW Onan Diesel with Auto Changeover Switch (MB, FX, CB, TB, IB)

Generator – 3.6 kW Onan LP with Auto Start and Auto Changeover Switch

Jacks - 4 Point Leveling System

Leisure Lounge Plus (MB) Lithium Battery Upgrade - Dual 100 Ah 12 V Lithium Coach Batteries

with Internal Heating System Macerator - Termination with Manual Disconnect

Overhead Cabinet Door Upgrade -Bianco White FENIX NTM® Matte

Remote Key Fob Entry - Coach Entrance Door

Captain's Chairs (MB, FX, CB)

Satellite - Auto Acquisition Winegard Road Trip 4 (DirectSD, DishHD, BelIHD)

U-Lounge Dinette (CB)

Removable Table between

Solar Panels - Rigid Low Profile with control panel – 200 W

Solar Panels - Rigid Low Profile with control panel - 400 W

Height Including AC 10' 6" (3.200 mm)



Wheelbase: 170" (4,326 mm)

Overall Length: 25' 1" (7,645 mm)

Specifications	U24MB	U24FX	U24CB	U24RL	U24TB	U24IB
GVWR	11,030 lb (5,003 kg)	11,030 lb (5,003 kg)	11,030 lb (5,003 kg)	11,030 lb (5,003 kg)	11,030 lb (5,003 kg)	11,030 lb (5,003 kg)
Wheelbase	170" (4,326 mm)	170" (4,326 mm)	170" (4,326 mm)	170" (4,326 mm)	170" (4,326 mm)	170" (4,326 mm)
Length	25'1" (7,645 mm)	25'1" (7,645 mm)	25'1" (7,645 mm)	25'1" (7,645 mm)	25'1" (7,645 mm)	25'1" (7,645 mm)
Width	7' 11" (2,416 mm)	7' 11" (2,416 mm)	7' 11" (2,416 mm)	7' 11" (2,416 mm)	7'11" (2,416 mm)	7' 11" (2,416 mm)
Height Including Air Conditioning	10'6" (3,200 mm)	10'6" (3,200 mm)	10'6" (3,200 mm)	10'6" (3,200 mm)	10'6" (3,200 mm)	10'6" (3,200 mm)
Interior Height	6'5" (1,958 mm)	6'5" (1,958 mm)	6'5" (1,958 mm)	6'5" (1958 mm)	6'5" (1,958 mm)	6'5" (1,958 mm)
Fresh Water Capacity	25.6 US gal (97 L)	25.6 US gal (97 L)	36.5 US gal (138 L)	25.6 US gal (97 L)	36.5 US gal (138 L)	36.5 US gal (138 L)
Grey Holding Tank Capacity	35 US gal (133 L)	35 US gal (133 L)	35 US gal (133 L)	35 US gal (133 L)	35 US gal (133 L)	35 US gal (133 L)
Black Holding Tank Capacity	30.6 US gal (116 L)	30.6 US gal (116 L)	30.6 US gal (116 L)	30.6 US gal (116 L)	30.6 US gal (116 L)	30.6 US gal (116 L)
Fuel Capacity	24.5 US gal (93 L)	24.5 US gal (93 L)	24.5 US gal (93 L)	24.5 US gal (93 L)	24.5 US gal (93 L)	24.5 US gal (93 L)
Propane Capacity*	15.8 US gal (59.8 L)	15.8 US gal (59.8 L)	15.8 US gal (59.8 L)	15.8 US gal (59.8 L)	15.8 US gal (59.8 L)	15.8 US gal (59.8 L)
Primary Bed	Manual Murphy Bed (68" × 76" Sleeping Area) with Adjustable Backrests	Manual Murphy Bed (68" × 76" Sleeping Area) with Adjustable Backrests	Corner Bed with Decorative Bedspread (52" × 76" Sleeping Area)	Manual Murphy Bed (58" × 74" Sleeping Area)	Twin Bed/King Bed with Decorative Bedspreads (2-34"×76" or 1-88"×76" Sleeping Area)	Island Bed with Decorative Bedspread (58" × 74" Sleeping Area)
Secondary Bed			Ultraleather® Booth Dinette with Easy Lift Table (40" × 68" Sleeping Area)	Optional Inflatable Bed for Front Dinette (45" × 88" Sleeping Area)	Optional Inflatable Bed for Front Dinette (45" × 88" Sleeping Area)	Optional Inflatable Bed for Front Dinette (45" × 88" Sleeping Area)
Primary TV	40" Smart with TV Lift, Sound Bar, Subwoofer	28" with Sound Bar	28" with Sound Bar	32" Smart with Sound Bar	28" with Sound Bar	28" with Sound Bar
Secondary TV	_	24"	24"	28" with Sound Bar	24"	24"
Exterior Storage Capacity	55 ft <sup>3</sup> (1,557 L)	34 ft <sup>3</sup> (963 L)	36 ft <sup>3</sup> (1,019 L)	30 ft <sup>3</sup> (850 L)	54 ft <sup>3</sup> (1,529 L)	63 ft <sup>3</sup> (1,784 L)

<sup>\*</sup>Actual filled propane tank capacity is 80% of listing due to overfilling prevention device on tank. Please visit leisurevans.com for a comprehensive list of standard & optional equipment.

Width: 7' 11" (2,416mm)



## **Floorplans**









Rear Twin Bed | W24RTB



Front Twin Bed | W24FTB










Wonder Rear Lounge | W24RL

## Where luxury and nature meet.

Built on the impressive Ford Transit Chassis, the Wonder Rear Lounge features an innovative layout with two unique multi-purpose living spaces, creating a coach that easily adapts to your lifestyle and needs. Adjacent to the generous galley, find a removable front dinette that comfortably seats four and easily converts to a second bed (optional) for overnight guests. At the rear, a residential-style sectional sofa with two built-in lounge chairs and near floor-to-ceiling windows transforms into a luxurious master bedroom, thanks to a modern Murphy bed system.

- The spacious rear lounge area is equipped with a 32-inch TV with sound bar, and sectional sofa with two power recliner seats.
- Three oversized, expansive rear windows offer an abundance of natural light and immersive views of the outdoors.
- ♦ A 58-inch × 74-inch Murphy bed transforms the rear into a luxurious master bedroom.
- The large galley makes cooking on the road a joy, thanks to a generous Corian® countertop with flip-down extension, deep stainless steel sink, and premium appliances.
- Stylish ceiling panels provide soft, diffused lighting throughout the space.
- A centralized touchscreen display or mobile app can be used to control lighting, heating and cooling, tank and battery level monitoring, and more.

 $^{34}$ 











Wonder Rear Twin Bed | W24RTB

## Designed for adventure.

The Wonder Rear Twin Bed completely reimagines what's possible in a sub-25-foot floorplan, offering a separate bedroom at the rear with convertible twin beds that can be joined to create one large bed. A full-size 3-piece lavatory with an enclosed shower and one of the largest galleys in the Leisure Travel Vans lineup further enhances comfort and livability. Finally, the Wonder Rear Twin Bed takes exploring to another level with an exterior pass-through garage.

- The convenient pass-through, garage-style exterior storage is large enough to fit two full-sized bicycles and much more, so you can bring everything you need to explore with ease.
- The convertible 32-inch × 76-inch twin beds can be moved together to form a large bed that is wider than a residential queen-sized bed.
- Ingenious deep, hanging wardrobes are conveniently located beneath each twin bed.
- An optional integrated side-mount exterior table makes dining and entertaining outdoors even more convenient, and easily folds for neat storage in the garage when not in use.
- A centralized touchscreen display or mobile app can be used to control lighting, heating and cooling, tank and battery level monitoring, and more.
- The large galley features smart features like a flip-down Corian® countertop extension and expandable dinette, making both cooking and dining a dream.











Wonder Front Twin Bed | W24FTB

Room to explore.

The expansive layout of the Wonder Front Twin Bed brings a new level of comfort to the RV lifestyle. Step inside and be greeted by a wide-open space that stretches nearly the length of the coach. Flowing seamlessly into the large galley, the multi-use front area serves as lounging, entertainment, and dining space by day and converts to twin beds or one large bed by night. The floorplan is completed by a large lavatory at the rear and ample interior and exterior storage throughout, all finished with the utmost attention to style and quality.

- The convertible 32-inch × 76-inch twin beds can be slid together to form a large bed that is wider than a residential queen-sized bed.
- ♦ A 30-inch × 32-inch enclosed shower and stylish medicine cabinet are included in the spacious lavatory.
- The ergonomic galley includes a two-door, 6.7 cubic feet fridge/freezer and convection microwave alongside an exceptionally large Corian® Solid Surface countertop.
- A well-appointed entertainment unit features a swingout 28-inch LED TV, Bluetooth sound bar, and Smart Blu-ray player.
- An impressive 48 cubic feet of exterior storage, including a large rear storage compartment, makes organization and packing simple.
- A centralized touchscreen display or mobile app can be used to control lighting, heating and cooling, tank and battery level monitoring, and more.

## Cabinetry



Natural Rift Cashmere

**Upholstery**Captain's chair shown.



Fog Ultraleather®



Earth Ultraleather®



Mountain Ultraleather®

Countertops



Antarctica Corian®





Concrete Corian®

Cabinetry Upgrade



Bianco White FENIX NTM®

Fabric



Bedding

Wheels



Aluminum Alloy Wheels Standard









Euro Sport Silver Shadow









Glacier White Suede Champagne

42



Ford Transit Chassis with Intelligent All-Wheel Drive



Auto-Acquisition Satellite Dish



Dual 100 Ah 12 V Lithium Coach Batteries
With Built-in Heating Function



**4.0 kW Gas Generator** (Mandatory Option)
With Auto Start and Auto Changeover Switch



Rigid Solar Panels with Control Panel 200 W or 400 W



Exterior Ladder



Exterior Table



Inflatable Bed for Front Dinette 45" × 88" Sleeping Area (RL, RTB)



Cabinetry Upgrade
FENIX NTM® Matte Overhead Cabinet Doors



Keyless Entrance Door



Macerator Sewage Discharge With Manual Disconnect

 $^{44}$ 

#### Chassis\* Exterior Ford Transit Dual Rear Wheel Chassis Chrome Automotive Style "LTV" Branding (178" Wheelbase/11,000 lb GVWR), 3.5 L Eco-Boost V6 Contoured Entrance Door with Screen Door and Gas (310 hp/400 ft-lb Torque) with 10-Speed Automatic Transmission, Tow Haul Mode. Available with Optional Contoured Fiberglass Baggage Doors with Top Continuous Hinge and Draw Tight Latches Intelligent All-Wheel Drive (AWD). 250 A Alternator Illuminated Assist Handle Adaptive Cruise Control Large Exterior Storage Compartment with Lights (FTB Air Conditioning Large Pass Through Exterior Storage Compartment Aluminum Alloy Wheels Concealed Locking Fuel Filler Driver and Passenger Exterior Courtesy Lig Fog Lamps HID Headlamps Illuminated Sun Visors Multifunctional Steering Wheel with Tilt/ Telescopic Function Post-Collison Braking, Pre-Collision Assist Emergency Braking, Auto High Beam Head Keeping System, Forward Collision Warnin Curtain Airbag Power Windows and Door Locks Power/Heated Exterior Mirrors with Conve Privacy Drape in Cab Rear Hitch Receiver with 7-Pin Connector Rear View Mirror Remote Start Removable Carpeted Floor Mat SYNC® 3 8" Touchscreen Multimedia Cent FM/SiriusXM/Navigation/Rear View Came Tire Pressure Monitoring System Ultraleather® Cab Seats with Armrests/Ad Lumbar Support/Recline, 4-way Manual, S \*Some Ford Transit features listed may not be availa all chassis. Vehicular 2-Year Roadside Assistance Powder Coated Steel and Aluminum Unde Support Structure Construction Frameless Tinted All Glass Awning Style W

Aluminum Alloy Wheels	with Bicycle/Cargo Slide (RTB)	
Concealed Locking Fuel Filler	LED Patio Light	
Driver and Passenger Exterior Courtesy Light	Painted Color Matched Front Bumper	
Fog Lamps	Painted Fiberglass Running Boards and Flares	
HID Headlamps	Painted Full Body with Clear Coat	
Illuminated Sun Visors	Powered Retractable Entrance Step	
Multifunctional Steering Wheel with Tilt/ Telescopic Function	Water Pump Switch in Utility Center	
Post-Collison Braking, Pre-Collision Assist with Auto	Interior	
Emergency Braking, Auto High Beam Headlamps, Lane Keeping System, Forward Collision Warning and Side	Coach Floor Extension (RL)	
Curtain Airbag	Curved Soft Close Overhead Cabinetry Doors with Hidden Catch	
Power Windows and Door Locks	Dry Chemical Fire Extinguisher	
Power/Heated Exterior Mirrors with Convex and Turn Signal	Full Extension Ball Bearing Soft Close Drawer Tracks	
Privacy Drape in Cab	Illuminated Assist Handle	
Rear Hitch Receiver with 7-Pin Connector	LED Aisle Lighting and Above Cabinet Hidden	
Rear View Mirror	Accent Lights	
Remote Start	LED Ceiling Light Panels with Dimmer in Bedroom and	
Removable Carpeted Floor Mat	Living Areas (RL)	
SYNC® 3 8" Touchscreen Multimedia Center with AM/	LED Ceiling Lighting with Dimmer in Bedroom and Living Areas (RTB, FTB)	
FM/SiriusXM/Navigation/Rear View Camera	LED Recessed Strip Lighting Under Overhead Cabinet	
Tire Pressure Monitoring System	Opening Skylight with Screen and Shade	
Ultraleather® Cab Seats with Armrests/Adjustable Lumbar Support/Recline, 4-way Manual, Swivel Bases	Roller Shades	
*Some Ford Transit features listed may not be available on	Smoke, LP and CO Detectors	
all chassis.	Soft Vinyl Ceiling Headliner	
Vehicular	Tile Look Vinyl Flooring Throughout	
2-Year Roadside Assistance	Furniture	
Powder Coated Steel and Aluminum Undercarriage Support Structure	Cloth Fabric Dinette with Flexible Seating/Dining Arrangements (FTB)	
Construction	Ultraleather® Dinette with Flexible Seating/Dining	
Frameless Tinted All Glass Awning Style Windows	Arrangements (RL, RTB)	
Vacuum Bonded Aluminum Framed Insulated Contoured Sidewalls with Fiberglass Exterior		
Vacuum Bonded Aluminum Framed Insulated Domed Roof with Fiberglass Exterior		
Vacuum Bonded Aluminum Framed Insulated Floor with Composite Exterior		

Galley	
Accessory Rail	
Contoured Solid S	urface Corian® Countertop
Convection Micro	wave Oven
Countertop Exten	sion (RL, RTB)
Double Door, 3-wa	ay, 6.7 ft <sup>3</sup> Refrigerator Freezer
Flush Mount LP Co	ooktop with Hinged Glass Cover
Garbage Can	
Pull-Out Pantry (R	L, RTB)
Stainless Steel Ba	cksplash
Stainless Steel Un	dermount Sink with Sink Cover
Lavatory	
Accessory Rail	
Ceramic Foot Flus	h Toilet with Hand Sprayer (FTB)
Ceramic Macerato	r Toilet (RL, RTB)
Flip Down Towel B	ar in Shower
Grab Handle in Sh	ower
Medicine Cabinet	
Retractable Self C	leaning Shower Screen
Robe Hook in Sho	wer
Shower with Integ	rated Storage
Shower Skylight	
Stainless Steel Un	dermount Sink
Entertainment	
Exterior Cable TV	Hookup
	Extender with Integrated TV Antenna
Satellite Dish Pre-	Wire
Smart Blu-ray Play	yer
USB Outlets in Be	d and Living Areas
Heating, Ventilati	ng, and Air Conditioning
Furnace – 16,000	
Lavatory Fan and	
	BTU Air Conditioner with Heat Pump
Electrical	
120 V GFI Recepta	ncle
	Lavatory Protected)
12 V Battery Disco	nnect
2000 W Pure Sine	Inverter with 80 A Battery Charger
30 ft Power Cord	- 30 A
Dual 6 V AGM Coa	ch Batteries
MultiPlex Wiring C	control System

Rear Storage 12 V Power Receptacle (RTB)

Surge Protector

Anti	freeze Pick Up Kit
Blac	k Tank Flushing System
Con	tained Sewer Hose
Exte	rior Shower
LPT	ank
Mult	iple Water Pump Switches
Quid	k Connect Exterior Accessory LP Outlet
Tanl	Level, Battery Monitoring Panel
Trun	na AquaGo Comfort Plus Water Heater
Wat	er Heater By-Pass Valve
Wat	er Selector Valve (City Water or Water Tank Fill)
Awn	ing Packages
Pow	ered Box Awning with LED Lights
Cer	ification
	adian Certification – datory for Canada (Optional)
RVI	A Certification
War	ranty
	I – Basic Limited ars/60,000 km (36,000 miles)
	Powertrain – Powertrain Limited ars/100,000 km (60,000 miles)
	e E RV – ar Limited Coverage/40,000 km (24,000 miles)
Opt	onal Equipment
	D – Ford Transit Chassis with Intelligent Wheel Drive
Exte	rior Ladder – 2-piece
Exte	rior Table
Fror	t Dinette inflatable Mattress Kit (RL, RTB)
	erator – 4.0 kW Onan Gas with Auto Start and Auto ngeover Switch (Mandatory Option)
	um Battery Upgrade – Dual 100 Ah 12 V Lithium ch Batteries with Internal Heating System
Mac	erator – Termination with Manual Disconnect
	rhead Cabinet Door Upgrade – Bianco White IX NTM® Matte
Rem	ote Key Fob Entry – Coach Entrance Door
	ellite – Auto Acquisition Winegard Road Trip 4 ectSD, DishHD, BellHD)
Sola 200	r Panels – Rigid Low Profile with control panel – W
Sola	r Panels – Rigid Low Profile with control panel – W



Width: 7' 11" (2,416mm)

Height Including AC 9' 11.5" (3,035 mm)




Wheelbase: 178" (4,522 mm)

Overall Length: 24' 9" (7,544 mm)

Specifications	W24RL	W24RTB	W24FTB
GVWR	11,000 lb (4,990 kg)	11,000 lb (4,990 kg)	11,000 lb (4,990 kg)
Wheelbase	178" (4,522 mm)	178" (4,522 mm)	178" (4,522 mm)
Length	24' 9" (7,544 mm)	24' 9" (7,544 mm)	24' 9" (7,544 mm)
Width	7' 11" (2,416 mm)	7' 11" (2,416 mm)	7' 11" (2,416 mm)
Height Including Air Conditioning	9' 11.5" (3,035 mm)	9' 11.5" (3,035 mm)	9' 11.5" (3,035 mm)
Interior Height	6' 5" (1,958 mm)	6' 5" (1,958 mm)	6' 5" (1,958 mm)
Fresh Water Capacity	33.5 US gal (127 L)	36.5 US gal (138 L)	33.5 US gal (127 L)
Grey Holding Tank Capacity	26.4 US gal (100 L)	26.4 US gal (100 L)	35 US gal (133 L)
Black Holding Tank Capacity	35 US gal (133 L)	26.4 US gal (100 L)	26.4 US gal (100 L)
Fuel Capacity	25 US gal (95 L)	25 US gal (95 L)	25 US gal (95 L)
Propane Capacity*	13.2 US gal (50 L)	13.2 US gal (50 L)	13.2 US gal (50 L)
Primary Bed	Manual Murphy Bed (58" × 74" Sleeping Area)	Twin Bed/Double Bed (2-32" $\times$ 76" or 1-64" $\times$ 76" Sleeping Area)	Twin Bed/Double Bed (2-32" × 76" or 1-64" × 76" Sleeping Area) with Toss Cushions
Secondary Bed	Optional Inflatable Bed for Front Dinette (45" × 88" Sleeping Area)	Optional Inflatable Bed for Front Dinette (45" × 88" Sleeping Area)	
Primary TV	28" with Sound Bar	28" with Sound Bar	28" with Sound Bar
Secondary TV	28" with Sound Bar	24"	-
Exterior Storage Capacity	15 ft³ (425 L)	67 ft <sup>3</sup> (1,897 L)	48 ft <sup>3</sup> (1,359 L)

\*Actual filled propane tank capacity is 80% of listing due to overfilling prevention device on tank. Please visit leisurevans.com for a comprehensive list of standard & optional equipment.



# $\bigcirc M_{\mathcal{V}}$ LTV

MyLTV is the online home for Leisure Travel Vans owners. Within your personalized MyLTV dashboard you can learn more about your RV, join a Travelers Club, connect with other owners, earn rewards, view upcoming events and more.

leisurevans.com/myltv

#### **Product Resources**

MyLTV's Product Resources pages are where you go to learn all about your Leisure Travel Van. View your owner's manual or watch technical walkthrough videos showing you how to operate many features of your LTV.

#### Component Resource Library

View a list of many of the components found in your LTV, along with their respective serial numbers, manuals and warranty information.

#### Storage Dimensions

Find the storage dimensions of each cabinet within your LTV. This can be particularly useful if you have an LTV on order and would like to begin shopping for RV gear and accessories.

#### **Help Center**

Easily find answers to frequently asked questions in our ever-expanding Help Center. From how to get your WiFi working to de-winterizing your LTV, our Help Center will get you back to enjoying your LTV. Access the Help Center at Itv.travel/help

#### Owners' Resources



#### Travelers Club

One of the many benefits of owning an LTV is the ability to join a Leisure Travelers Club in your area. Each regional club has a Club Leader that coordinates events and activities for their group. Learn more about the Leisure Travelers Club and how you can start connecting with other LTV owners today!

Itv.travel/clubs



#### **Ambassador Rewards Program**

MyLTV makes it easy to begin earning rewards for referring new customers to LTV. Request brochures, download pre-filled referral cards, submit claims and redeem your points, all within your MyLTV dashboard.

leisurevans.com/owners/arp

#### Newsletter

Stay informed with the Leisure Travel Vans email newsletter. Keep up to date on news, videos, product updates, promotions, and more. Sign up today!

leisurevans.com/newsletter



#### LTV Blog

Read stories that will make you feel like you were there, while igniting your desire to go. Find tips and advice that will enhance the time you spend in your home-on-wheels, and make it feel even more like home. Stay informed with the latest news and reviews. The LTV Blog is a source of ongoing inspiration that you don't want to miss.

leisurevans.com/blog

2 Leisure

The Leisure List

#### **Photo Contest**

LTV [:] PHOTO

CONTEST

Each year we conduct an Annual Photo Contest. Hundreds of stunning photos are submitted from all over North America. Enter a favorite photo (or photos) from your adventures, featuring your LTV, and you'll be entered to win one of several grand prizes.

leisurevans.com/photocontest

### **EXPLORERS**

#### Explorers Team

The Leisure Explorers Team program supports a community of RV travel enthusiasts who enjoy documenting and sharing their travels, tips and ideas with the world. Our goal is to inspire others to explore and discover new places to visit on their next

leisurevans.com/explorers

Visit our events calendar to learn more about upcoming RV shows, Leisure Travelers Club events, rallies and more.

The Leisure List is a regular feature of the LTV Blog

where owners offer personal recommendations and

insights, based on their own experiences, in an ever-

widening range of topics. Make trip-planning easy, get

ideas for customizations and accessories in your LTV,

and even discover new meals to try on your next trip.

leisurevans.com/events

Itv.travel/leisure-list

Events

RV adventure.

#### LTV Store

The LTV Online Store is stocked with high-quality, travel-tested goods and apparel, designed for a life spent outdoors.

shop.leisurevans.com



