



















STANDARDS & OPTIONS

EXTERIOR STANDARDS

INTERIOR **STANDARDS**

- 3-Burner Cooktop

INFINITY PACKAGE

OPTIONS

- Hyper Lyte Construction -Amazingly Light!!
- Gel Coat Fiberglass w/ Upgraded Graphics Package
- Laminated "Aluma Frame" Sidewalls/ Rearwall/Slideboxes
- 2" Laminated Floor
- 15,000 BTU Ducted A/C IPO 13.5K
- High efficiency A/C Cooling System
- (Larger Duct Work) - Cable & Satellite Prep
- Digital TV Antenna
- w/ Booster
- Extra Large, Aluminum Framed. Pass-thru Storage
- One Touch Electric Awning
- LED Lighted Exterior Speakers (2)
- XL Grab Handle
- Radial Tires Filled
- Heated and Enclosed Underbelly
- Power Stabilizer Jacks
- 30" Friction Hinge
- Aluminum Wheels - Spare Tire
- Outside shower

- Frosted Glass in Kitchen Cabinets
- w/ 17" Oven - Large Single Bowl Stainless Steel
- Kitchen Sink - Upgraded 10.7 cu. ft. Residential Refer
- 6 gal. G/E DSI Water Heater
- Dometic Pedal Flush Toilet
- Solid Surface Kitchen Countertops
- Deluxe Wood Booth Table Top
- 80" Interior Height

the-way Area

Style Carpet

- Tri-fold Sofa

- Skylight Over

Tub/Shower

- Upgraded Residential

Bearing Drawer Guides

- Full Extension Ball

- Pot & Pan Storage

Under Dinette Seats

- Skylight Over Kitchen

- Hard Doors To Bedrooms For Privacy (Not Curtains)
- Decorative Kitchen Back Splash
- Large Trash Can w/ Designated Out-of-
- w/ Nitrogen
- 2-20 lb. LP Bottles
- Entry Door - Outside Kitchen
- on Select Models

- Appliance Package
- 50" Entertainment TV's (most models) with built in Soundbar (Includes 2 zones,
- Stainless Steel
- Blackout Roller Shades
- Battery & Box
- Faucet - Diamond Guard
- Down Solid Step
- Recessed Stove
- W/ LED Light - Teddy Bear
- Series Bunk Mats (Bunkhouse Models)
- Treatments (Living Room Only)
- Countertops

- Modern Black Chef's
- FM radio, Bluetooth)
- Roll-up Sink Cover
- Black Tank Flush
- 200w Roof Mounted Solar Panel w/
- Upgraded Spring
- Front Radius
- Mor/ryde Fold
- LED Awning Light
- W/ Glass Cover
- New 3/4 Front Fiberglass Cap
- Decorative Window
- Solid Surface
- Heated Tank Pads

- 2 Interior Decor Choices: Moonshine (Light) Granite (Dark) - Free Standing Table
- w/ 4 Chairs IPO **Booth Dinette**
- 50 Amp Service w/ Wire & Brace for 2nd A/C
- 2nd 13.5K A/C in Bedroom (Requires 50 Amp)

BUNK HOUSE MODELS

UVW: 6,875 lb. EXTERIOR LENGTH: 36' 6"





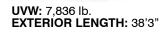


28BH











UVW: 6,884 lb. EXTERIOR LENGTH: 35' 8"

32MS



32BH

UVW: 7,740 lb. EXTERIOR LENGTH: 38' 0"

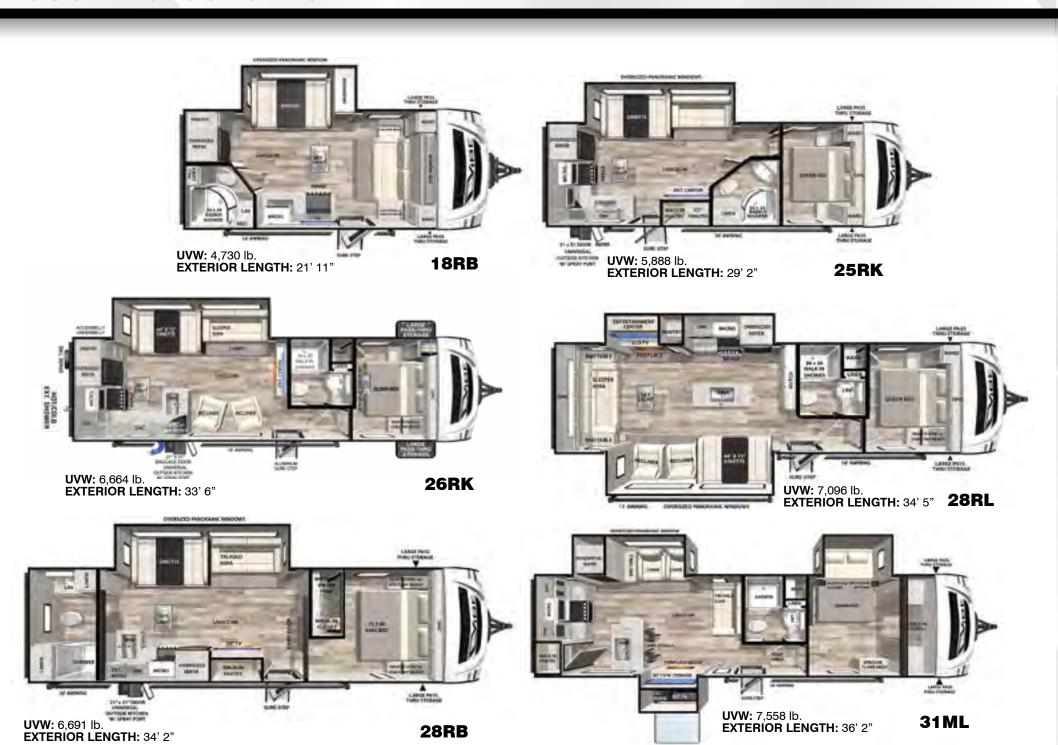


UVW: 8,164 lb. EXTERIOR LENGTH: 39' 5"

34BH



COUPLES' COACHES











CONNECT WITH US

PLEASE USE THE CAMERA APP ON YOUR PHONE TO SCAN THIS QR CODE OR VISIT US AT FORESTRIVER.COM/VIBE FOR MORE INFO AND SPECIFICATIONS



FROG™ the Forest River Owners' Group!



CUSTOMER SATISFACTION



24/7 EMERGENCY
ROADSIDE ASSISTANCE
WITH YERICLE PURCHASE

TOWRITE
ANN'S SARIS
DESCRIPTION OF THE PURCHASE

TOWRITE
ANN'S SARIS
DESCRIPTION OF THE PURCHASE

TOWRITE
AND COMPANY SUPPORT
SORVICES

TAKE FOR 1 THAN HOW DAIL OF INTERNAL

www.ForestRiverBuyLocal.com

ADDITIONAL SPECIFICATIONS:

GVWR (Gross Vehicle Weight Rating) - is the maximum permissible weight of the unit when fully loaded. It includes all weights, inclusive of all fluids, cargo, optional equipment and accessories. For safety and product performance do NOT exceed the GVWR.

GAWR (Gross Axle Weight Rating) is the maximum permissible weight, including cargo, fluids, optional equipment and accessories that can be safely supported by a combination of all axles.

Each Forest River RV is weighed at the manufacturing facility prior to shipping. A label identifying the unloaded vehicle weight of the actual unit and the cargo carrying capacity is applied to every Forest River RV prior to leaving our facilities. The load capacity of your unit is designated by weight, not by volume, so you cannot necessarily use all available space when loading your unit.



PRE-DELIVERY INSPECTION FACILITY

20,000 square feet of quality assurance. The bare essentials for a premium product. This state-of-the-art facility gives immediate daily feedback to production for quality assurance in every unit built.

Download the Forest River mobile app or visit our dynamic online manual to enhance your ownership experience. These interactive options provide incredible ease and insight into use, maintenance and enjoyment of your Forest River product. From "How-To" videos, pictures and illustrations of various components, systems and features, to fully searchable content and downloadable PDFs for individual component owner's manuals, answers are always just a click away.





View the online manual at https://forestriverinc.com/Owners/Interactive-Manuals or download our FREE app from the App Store or Google Play!

All information contained in this brochure is believed to be accurate at the time of publication. However, during the model year, it may be necessary to make revisions and Forest River, Inc., reserves the right to make all such changes without notice, including prices, colors, materials, equipment and specifications as well as the addition of new models and the discontinuance of models shown in this brochure. Therefore, please consult with your Forest River, Inc., dealer and confirm the existence of any materials, design or specifications that are material to your purchase decision.



Learn More

Scan this barcode using a QR Reader on your smart phone to learn more about Forest River.





EXTERIOR STANDARD FEATURES

- · Aerodynamic Aluminum Front Cap
- E-Z Lube Axles
- · Cable & Satellite Prep
- Digital TV Antenna w/Booster
- Extra Large, Aluminum Framed, Pass-thru Storage
- Gel Coat Fiberglass w/ Contemporary Graphics Package
- Heated and Fully-Enclosed Underbelly
- Hyper Lyte Construction -Amazingly Light!!
- Laminated "Aluma Frame" Side Walls and 21/4" Laminated Floor
- LED Lighted Exterior Speakers (2)
- · One Touch Electric Awning
- Roadside Assistance
- · Stabilizer Jacks
- · XL Grab Handle
- 13.5 BTU Air Conditioning
- 1-20# LP Bottle

INTERIOR STANDARD FEATURES

- · Decorative Kitchen Backsplash
- Deluxe Wood Booth Table Top
- Dometic Double Door 6 cu. ft. Gas/Electric Refrigerator
- · Dometic Pedal Flush Toilet
- · Fantastic Fan in Bathroom
- Full Extension Ball Bearing Drawer Guides
- · LED Interior Lights
- Thermofoil Wrapped Kitchen Countertops
- · 6 Gal. G/E DSI Water Heater



FAMILY CAMPING PACKAGE

- · Aluminum Wheels
- Battery Disconnect
- · Black Tank Flush
- · Coat Rack
- Enclosed Holding Tanks w/12v Heat Pads
- Flip-Up Countertop Extension (not available on all floorplans)
- · Flush-Mount Kitchen Sink Cover
- · Outside Shower
- · Radial Tires
- Second Bunk Window (not available on all floorplans)
- · Sink Cover
- Skylight Over Tub/Shower
- · Spare Tire & Carrier
- Teddy Bear Bunk Mats (not available on all floorplans)
- Upgraded Hidden Hinges on Cabinet Doors

PREMIUM PACKAGE FEATURES

- · Backup Camera Prep
- · Bluetooth Stereo w/Speakers
- Decorative Window Treatements (dinette only)
- · LED Awning Light
- · Magnetic Latches On Access Doors
- · Roller Shades With Automatic Stop
- Recessed 2-Burner Cooktop w/Glass Cover
- Seamless Countertop w/Undermount Single Bowl Stainless Steel Sink
- · Solar Prep
- · USB Port Package
- Upgraded Designer Kitchen Faucet

OPTIONS

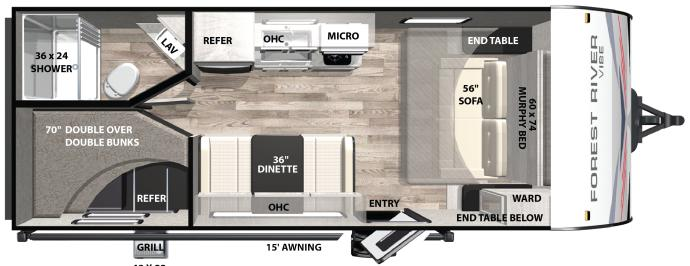
· Outside Kitchen w/Grill

BE SINGLE AXLE TRAVEL TRAILERS

16RB



17DB



48 X 22 OUTSIDE KITCHEN PREP STATION

All information contained in this brochure is believed to be accurate at the time of publication. However, during the model year, it may be necessary to make revisions and Forest River, Inc., reserves the right to make all such changes without notice, including prices, colors, materials, equipment and specifications as well as the addition of new models and the discontinuance of models shown in this brochure. Therefore, please consult with your Forest River dealer and confirm the existence of any materials, design or specifications that are material to your purchase decision.

© 2021 — Forest River Inc., A Berkshire Hathaway company



SPECIFICATIONS	16RB	17DB
LENGTH	21′ 11″	22′ 5″
HEIGHT	10′ 8″	10′ 8″
HITCH WEIGHT	390 lb.	512 lb.
UNLOADED VEHICLE WEIGHT (UVW)	3,379 lb.	3,768 lb.
CARGO CARRYING CAPACITY (CCC)	1,411 lb.	1,144 lb.
FRESH WATER	38 GAL.	38 GAL.
BLACK WATER	30 GAL.	30 GAL.
GREY WATER	30 GAL.	30 GAL.
AWNING	12′	15′
TIRE SIZE	15"	14"

32 x16 PASS-THRU



EXTERIOR STANDARD FEATURES

- Aerodynamic Fiberglass Front Cap
- · Cable & Satellite Prep
- · Digital TV Antenna w/Booster
- Ducted 13.5 BTU Air Conditioning
- E-Z Lube Axles
- · Extra Large, Aluminum Framed, Pass-thru Storage
- Gel Coat Fiberglass w/ Contemporary Graphics Package
- Heated and Enclosed Underbelly
- Hyper Lyte Construction -Amazingly Light!!
- · Laminated "Aluma Frame" Side Walls And 21/4" Laminated Floor
- Led Lighted Exterior Speakers (2)
- · High Efficiency A/C Cooling System (larger duct work)
- · One Touch Electric Awning
- Roadside Assistance
- Stabilizer Jacks
- XL Grab Handle
- 2- 20# LP Bottles

INTERIOR STANDARD FEATURES

- Decorative Kitchen Backsplash
- Deluxe Wood Booth Table Top
- · Dometic Pedal Flush Toilet
- Full Extension Ball Bearing Drawer Guides
- Full 80" Ceiling
- · Glass in Kitchen Cabinets
- · Hard Doors to Bedrooms for Privacy (not curtains)
- · Large Trash Can w/Designated Out-Of-The-Way Area
- Thermofoil Wrapped Kitchen Countertops
- · Upgraded Residential Style Carpet
- · 3-Burner Cook Top w/Black Oven
- · 6 Gal. G/E DSI Water Heater

FAMILY CAMPING PACKAGE

- · Aluminum Wheels
- · Battery Disconnect
- · Black Tank Flush
- · Coat Rack
- Fantastic Fan
- Flip-Up Countertop Extension (not available on all floorplans)
- · Flush-Mount Kitchen Sink Cover
- · Outside Shower
- · Radial Tires
- · Second Bunk Window (not available on all floorplans)
- · Skylight Over Tub
- · Spare Tire & Carrier
- · Teddy Bear Bunk Mats (not available on all floorplans)
- Upgraded Hidden Hinges on Cabinet Doors
- · 2 Pots/Pans Drawers

PREMIUM PACKAGE FEATURES

- · Backup Camera Prep
- · Bluetooth MP3/DVD/CD/FM w/Sound Bar
- · Decorative Window Treatements (livingroom only)
- Electric Fireplace w/Crystals (not available on all floorplans)
- LED Awning Light
- Flat Screen TV (sizes vary by model)
- LED Interior Lights

- · Magnetic Latches On Access Doors
- Outside Kitchen (n/a on some models)
- Power Tongue Jack
- · Roller Shades With Automatic Stop
- Seamless Countertop w/Undermount Single Bowl Stainless Steel Sink & Designer Pull-Out Kitchen Faucet
- Solar Prep
- Solidstep Triple Step (main entrance only)
- True Stabalizer Jacks w/JT Strong Arms
- · Upgraded Black Appliance Package
- USB Port Package
- · Upgraded Pillowtop Mattress
- · Friction Hinge Entry Door
- 8 Cu. Ft. Gas/Electric Refrigerator

OPTIONS

- · Back Pack Rack
- Free-Standing Table & Chairs
- Tri-Fold Sofa Sleeper
- 2nd 13.5k A/C In Bedroom w/50 AMP Service
- 12v Heated Strips on Holding Tanks
- 15k BTU Ducted A/C IPO 13/5k
- 30# LP Bottles w/Cover
- · 50 AMP Service w/Wire & Brace for 2nd A/C



BE DOUBLE AXLE TRAVEL TRAILERS

























All information contained in this brochure is believed to be accurate at the time of publication. However, during the model year, it may be necessary to make revisions and Forest River, Inc., reserves the right to make all such changes without notice, including prices, colors, materials, equipment and specifications as well as the addition of new models and the discontinuance of models shown in this brochure. Therefore, please consult with your Forest River dealer and confirm the existence of any materials, design or specifications that are material to your purchase decision.

© 2021 — Forest River Inc., A Berkshire Hathaway company



SPECIFICATIONS	21BH	22RB	24DB	24RL	25RK	26DB	26RK	27FK	27MK	28QB	30RL	31BH
LENGTH	25′ 3″	25′ 10″	28′ 6″	28′ 8″	29′ 7″	34' 2"	34′ 5″	32′ 5″	33′ 5″	35′ 3″	35′ 9″	36′ 8″
HEIGHT	10′ 10″	10′ 10″	10′ 10″	10′ 10″	10′ 10″	10′ 10″	10′ 10″	11' 2"	11′ 2″	11' 0"	11′ 2″	11′ 2″
HITCH WEIGHT	594 lb.	536 lb.	629 lb.	633 lb.	634 lb.	803 lb.	768 lb.	1003 lb.	865 lb.	896 lb.	870 lb.	866 lb.
UNLOADED VEHICLE WEIGHT (UVW)	5,064 lb.	5,202 lb.	5,831 lb.	5,627 lb.	5,800 lb.	6,867 lb.	6,684 lb.	7,227 lb.	7,199 lb.	6,702 lb.	7,848 lb.	7,608 lb.
CARGO CARRYING CAPACITY (CCC)	2,530 lb.	2,334 lb.	1,798 lb.	2,006 lb.	1,834 lb.	2,736 lb.	2,884 lb.	2,576 lb.	2,466 lb.	2,994 lb.	1,822 lb.	2,058 lb.
FRESH WATER	38 GAL.											
BLACK WATER	32 GAL.	32 GAL.	32 GAL.	32 GAL.	33 GAL.	32 GAL.	32 GAL.	32 GAL.	32 GAL.	33 GAL.	33 GAL.	33 GAL.
GREY WATER	64 GAL.	64 GAL.	64 GAL.	64 GAL.	66 GAL.	96 GAL.	64 GAL.	64 GAL.	64 GAL.	66 GAL.	66 GAL.	66 GAL.
AWNING	17'	16′	17'	18′	16′	20'	20'	20'	20'	18′	20'	19'
TIRE SIZE	14"	15"	15"	14"	14"	15"	15"	15"	15"	15"	15"	15"