







The KZ TRUE 2 WARRANTY is a 2-year hitch-to-bumper limited warranty that's true to its name. The gold standard in RV protection, True 2 provides double the coverage of the industry norm. Plus, our warranty is backed by the craftsmanship and quality we're known for, so you can Go. Camp. Live. Wherever your adventure takes you, know that you're covered in your KZ.

2022 BARISTA DÉCOR COBBLESTONE

### **VENOM V-SERIES KEY FEATURES:**

- Two 15K ducted A/Cs
- Zero G ramp door
- Smart TV
- Electric-tilt bed with Serta Comfort Foam king mattress w/ front windshield
- 6 Point auto-electric leveling

### VENOM **KEY FEATURES:**

- 6 Point hydraulic auto-leveling
- 6-Sided aluminum frame
- Zero G ramp door
- Three 15K ducted A/Cs
- Generator prep with dedicated 30 Gallon fuel tank + 40 Gallon fuel and pump station



# **2022 VENOM V-SERIES TOY HAULERS**









Starting with standard features like auto-leveling, generator prep, and residential kitchen, Venom will check off everything on your must-have list. Venom V-Series is your gateway to adventure!

Venom V-Series Fifth Wheel Toy Haulers	V3313TK	V3413TK	V3815TK	V3916TK	
UVW (Unloaded Vehicle Weight)*	12,820	12,630	13,510	13,400	
Dry Hitch Weight*	2,010	2,310	2,480	2,840	
Dry Axle Weight*	10,810	10,320	11,030	10,560	
CCC (Cargo Carrying Capacity)	3,180	3,370	4,490	4,600	
GVWR	16,000	16,000	18,000	18,000	
Interior Height	102"	102"	102"	102"	
Exterior Height w/ A/C	13' 4"	13' 4"	13' 4"	13' 4"	
Exterior Width	101"	101"	101"	101"	
Exterior Length**	40' 10"	40' 11"	42' 10"	43' 8"	
Refrigerator (cu. feet)	12	12	12	12	
Water Heater Cap. (on-demand tankless)	***	***	***	***	
Fresh Water Cap. (gal.)	100	100	100	100	
Waste Water Cap. (gal.)	50	50	50	50	
Gray Water Cap. (gal.)	50	50	50	90	
1/2 Bath Cap. (gal.)	40	N/A	40	N/A	
LP Gas Cap. (lbs.)	60	60	60	60	
Furnace BTUs (1,000s)	35	35	35	35	
Tire Size	16"	16"	16"	16"	
Awning	14'	14'	14'	14'	
Optional 2nd Awning	12'	12'	14'	15'	

\*This weight reflects the rolling average unit weight for each model. Your trailer weight will vary according to optional equipment.

\*\*Exterior length is measured from rear of bumper to center of coupler. \*\*\*Infinite supply.

# **2022 VENOM TOY HAULERS**

Venom is available in four floorplans all featuring power beds and loft beds. You'll be sure to relax in comfort and style no matter where you are!







Venom Fifth Wheel Toy Haulers	3911TK	4013TK	4113TK	4114TK	
UVW (Unloaded Vehicle Weight)*	14,760	14,890	14,450	14,540	
Dry Hitch Weight*	3,230	3,240	3,340	3,240	
Dry Axle Weight*	11,530	11,650	11,110	11,300	
CCC (Cargo Carrying Capacity)	4,240	4,110	4,550	4,460	
GVWR	19,000	19,000	19,000	19,000	
Interior Height	102"	102"	102"	102"	
Exterior Height w/ A/C	13' 4"	13' 4"	13' 4"	13' 4"	
Exterior Width	101"	101"	101"	101"	
Exterior Length**	42' 8"	43' 6"	43' 7"	43' 5"	
Refrigerator (cu. feet)	18	18	18	18	
Water Heater Cap. (on-demand tankless)	***	***	***	***	
Fresh Water Cap. (gal.)	100	100	100	100	
Waste Water Cap. (gal.)	50	50	50	50	
Gray Water Cap. (gal.)	90	50	90	90	
1/2 Bath Cap. (gal.)	N/A	40	N/A	N/A	
LP Gas Cap. (lbs.)	60	60	60	60	
Furnace BTUs (1,000s)	40	40	40	40	
Tire Size	16"	16"	16"	16"	
Awning	17'	16'	14'	14'	
Optional 2nd Awning	11'	11'	11'	15'	

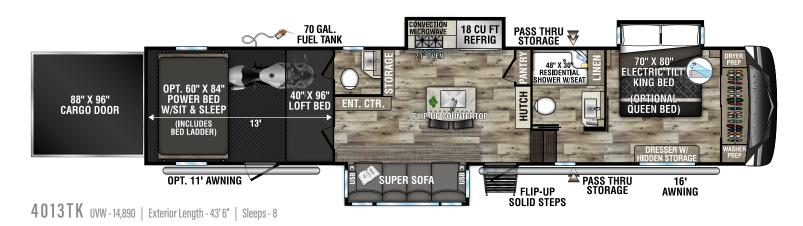
\*This weight reflects the rolling average unit weight for each model. Your trailer weight will vary according to optional equipment.

\*\*Exterior length is measured from rear of bumper to center of coupler. \*\*\*Infinite supply.

# **2022 VENOM TOY HAULERS**



### **3911TK** UVW - 14,760 | Exterior Length - 42' 8" | Sleeps - 9



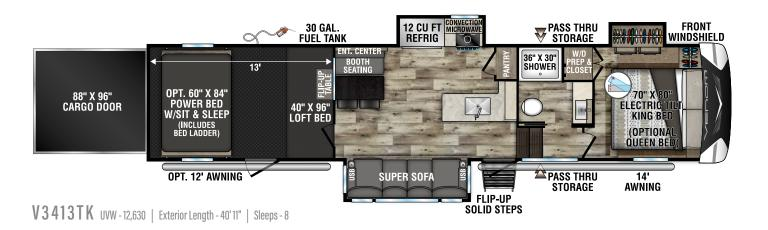


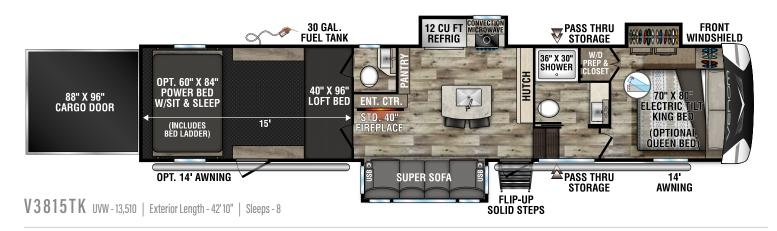


<sup>4114</sup>TK UVW - 14,540 | Exterior Length - 43'5" | Sleeps - 9

# **2022 VENOM V-SERIES TOY HAULERS**









# VENOM & V-SERIES STANDARDS

#### **KEY:** BOLD = Venom ONLY | Regular = BOTH Venom & V-Series

### CONSTRUCTION FEATURES

- 101" Wide-Body Construction
- 6-Sided Aluminum Frame (including welded aluminum fore & aft floor joists, sidewall framing, & roof trusses)
- Extra Reinforced Heavy-Duty Front Fiberglass Cap
- Radius Aerodynamic Front Cap
- 2" x 3" Fully-Welded Aluminum Floor Framing
- 2" x 2" Fully-Welded Aluminum Sidewall Framing
- 5" Welded Aluminum Roof Trusses
- Lippert<sup>®</sup> Hydraulic Slide System w/Selector Valves

### **EXTERIOR FEATURES**

- 7,000 LB Dexter<sup>®</sup> Axles w/Self Adjusting Brakes Side Slam-Latch Baggage Doors w/Dual Locks & Height Adjusting Hangers Fully Painted Front Cap w/LED Accent Lights 8-Lug Heavy-Duty Aluminum Rims w/16" Frameless Windows G-Range Radial Tires 3" x 14" In-Floor Straight Line Heating System 100% Exterior LED Running & Taillights Ramp Door w/LED Lighting Propane Bottles (2 x 30 LBS) on Same Side for LED Docking & Sewer Hookup Lights Easy Access
  - Sealed Battery Storage Compartment (no battery boxes required)
  - Triple Front Slam-Latch Baggage Doors

### **KITCHEN/LIVING ROOM FEATURES**

- Large Dining Table w/Removable Leaf & 2 Heavy-Duty Chairs (2 additional folding chairs 3911TK, 4114TK)
- Power Vent Kitchen Fan w/Wall Controls XL Residential Size Pullout Trash Can
- (where applicable)
- **Removable Silverware Tray**

**Removable Pedestal Tables in Front of** (where applicable) Under-Sink Storage Shelf Seating (based on model) Kitchen Window (most models) **BEDROOM FEATURES**  XL Deep Closet w/Shoe Storage Rack Dual Washer/Dryer Prep (stacked or combo) Luxurious Bedspread & Pillow Shams (3911TK, 4013TK) XL Under-Bed Storage Flat Panel TV on Swing Arm BATHROOM FEATURES **Residential One-Piece Fiberglass Shower**  Porcelain Foot-Flush Toilet Extra-Wide Hallway & Pocket Door Stall w/Glass Doors & Built-in Seat (most models) XL Linen Cabinet Shower Skylight Power Vent w/Wall Switch XL Deep Closet w/Shoe Storage Rack XL Solid Surface Bath Vanity (3911TK & 4013TK) Towel Bar & Towel Ring . w/Stainless Steel Sink

#### **GARAGE FEATURES**

- Roll-Down Screen Wall
- E-Track Tie-Down System
- Built-in Dovetail
- \*Calculated R-Value
- RVIA

Dealer:

- 12" Powder-Coated Steel I-Beam w/Drop Frame (160 SQ FT pass-thru storage) Lamilux 4.000<sup>®</sup> High Gloss Fiberglass Sidewalls
- All Weather Insulation Package to R-38\* (roof,
- floor, garage floor end caps, holding tanks) Double Insulated & Heated Holding Tanks
- (R-38\* above & below tanks) Additional Outside Frame-to-Wall Floor Insulation

Sewer Hose Storage Tube

Under-Frame Spare Tire w/Hoist

Hidden Cabinet Door Hinges

Baltic Birch Drawer Boxes

5" Stainless Steel Cabinet Hardware

Heavy-Duty 100 LB Drawer Glides

**LED Kitchen Cabinet Toe-Kicks** 

Dual Swing-Away Assist Grab Handle

OH Cabinets incl. Shelf & Extra-Tall Slide Lips

.

.

Roof Ladder

- R-13\* 2" Sidewalls (w/EGS metal backing strips)
- One-Piece ABS Slideroom Bottoms

- 1-Piece, Seamless, Walk-on, Tufflex Roofing Material w/Lifetime Warranty
- 45-Degree Radius Aluminum Roof Edge
- Fully-Vented Attic System
- 3/8" Fully Walk-On Roof Decking
- 5/8" Tongue & Groove Screwed & Glued Plywood Floor Decking
- Pex<sup>®</sup> In-Floor Heated Waterlines & Kitchen Gray Pipes (all waterlines & drains located above all insulation)
- Fully-Enclosed & Heated Underbelly w/Direct-Heated Holding Tanks
- Heated Water Convenience Center (includes black tank flush, power fresh tank water fill, winterizing system, outside shower, & drycamping water siphon)
- Fully-Finished Heated & Sealed Basement Storage Compartment (V-Series only available w/All-Weather Insulation Pkg.)
- Camp Table & Patio Chairs Storage Comp.
- Heated & Enclosed Dump Valves
- . Satellite Pre-Wire in Convenience Center & Roof
- LP Quick Connect .
- 22 OZ Residential Carpet w/3/8" Re-bond Padding XL Ceiling Crown Molding
- 100% LED Ceiling & Cabinet Lights w/Multiple **On/Off Switches**
- Extra-Large Light Switches

- · 24" Diamond Plate Wall Guards
- Garage Entry Door
- HD Flat Panel Garage TV on Swing Arm
- (2) Garage Ceiling Speakers
- Zero Gravity Ramp Door w/Easy-Lift Assist
- NOTE: Options and Packages can be found on the website
- Portions of this brochure were used with the DEXTER expressed authority of Dexter Axle, but Dexter Axle is not responsible for the accuracy of the information contained herein.



V-SERIES





RECREATIONAL VEHICLES

### 985 N 900 W SHIPSHEWANA, IN 46565

E: KZ@KZ-RV.COM

WWW.KZ-RV.COM

Due to continual research and advances, manufacturer reserves the right to change specifications, design, price and equipment without notice, and assumes no responsibility for any error in this literature. Some items shown are not included as standard or optional equipment. ©2021KZ | 1/6/22 | 8M