LUXURY FIFTH WHEELS BY FOREST RIVER







BUILT TO LAST.

The Sandpiper is built to last using only the best materials to ensure that your coach is in it for the long haul. Careful engineering, well-appointed craftsmanship and an uncompromising sense of pride go into every fifth wheel that we produce. Rest assured that your Sandpiper is built for luxury living.

- A Rolled Aluminum Side Skirting
- B Tinted Safety Glass Windows (80%)
- Dual Zone Ducted 15K BTU Air Conditioning Systems
- Lippert EZ Lube Axles with Self Adjusting Brakes
- E Laminated Vacuum Bonded
  Aluminum Sidewalls with
  Underbelly Armor
- F Goodyear® 16" Radial Tires (87 mph speed rating)
- G MORryde® "Step Above" with Strut Assist Entry Steps
- H Dicor Color Matched Seamless Roof (20-yr. Warranty)

- 2" Block Foam Insulation
- J Deluxe Stain Resistant Carpet with Padding
- K 3/8" Roof decking (Full Walk-on Roof)
- L 5/8" Tongue and Groove Plywood Flooring
- M Enclosed Underbelly with Underbelly Armor
- N I-Beam Powder-Coated Frame with Rust Inhibitor
- Aluminum Laminated and Insulated Bath Deck
- P 6 Point Automatic Hydraulic Leveling System

- Sleek Radius Roof
- R Color Matched High Gloss Gelcoat Fiberglass Exterior
- S Two-tone Painted Fiberglass Front Cap (Standard)
- T Improved Front Cap for Sharper Turning Radius
- U Insulated Slam Lock Baggage Doors
- V Oversized Entry Doors
- W GoPower® 190W Roof Mounted Solar Panel with Controller and Battery

# LUXURY FIFTH WHEEL STANDARDS & OPTIONS

#### **EXTERIOR FEATURES**

GoPower 190W roof mounted solar panel with controller and battery Color match high gloss gel coat colored exterior fiberglass

Painted two-tone aerodynamic fiberglass front cap with improved turning radius Docking station: Easy winterization, hot and cold spray port, black tank flush,

pull valves for tanks Enclosed and heated dump valves

Underbelly Armor

Large tinted windows with 80/20 UV prohibiter

Aluminum radius quad entry steps Electric awning with LED light strip

16" Goodyear® Radial tires

Automotive-style fender skirts

Hitch light

Exterior kitchen (per floor plan)

Porch light with interior switch

30 lb. double LP tanks on slide tray with auto change over

Roof ladder

2 LED lighted exterior speakers

Rain gutters with extra long drip spouts (prevents black streaking)

Insulated heavy duty slam lock baggage doors

Exterior fold-able grab handle

Unobstructed drop frame pass through storage area with cable jacks and 110V outlet

2 spray ports with 25' hose (one on each side)

Upgraded aluminum rims

7.000 lb. axles

Friction hinge entry door

Hydraulic front jacks

#### FIFTH WHEEL COMFORT PACKAGE

Two 15K A/Cs with individual thermostats Electric fireplace with 5,200 BTU space heater

35K BTU furnace

High efficiency radiant foil (roof and floor) Heated Holding Tanks (12V)

#### SAFETY PACKAGE

Smoke alarm

Fire extinguisher

Breakaway switch (battery hook-up required)

Dead-bolt lock on entry door

LP/CO gas detector

Fire escape windows

### SIGNATURE PACKAGE

Stainless appliance package

Slam lock baggage doors

30" OTR Stainless microwave

Two 15K Air conditioners

Back splash

10 Gal. G/E water heater w/DSI

Soft close residential drawers and

cabinet doors

16" spare tire

Docking station

Aluminum wheels with 7K axles

High gloss gel-coat fiberglass exterior

Washer/dryer prep

50" Flat screen television

Water filter system

Premium sound bar with DVD player

Power fan in bathroom(s)

22 cu. ft. refer w/1000 watt inverter

Electric awning w/ LED light strip

Backup camera prep

LED interior lighting throughout

LP quick disconnect

Shaw linoleum and carpet

Roller shades

Underbelly armor

### **POPULAR OPTIONS**

Second MORryde® "Step Above" w/ strut (two door models)

Tri-fold hide-a-bed with hinged bunk overhead (bunk slides)

Free-standing dinette with 4 chairs

(per floor plan)

18 cu. ft. gas/electric refer

Washer and dryer

Generator prep

MaxxAir fan w/rain sensor

32" bedroom TV

Central vacuum

Slide room awnings

#### **INTERIOR FEATURES**

84" Interior height with 6'4" slide heights

Hardwood slide-out fascia

Stainless steel appliances

Rustic wood plank linoleum

Decorative back splash

Two color coordinated interiors

Soft close full extension drawer glides

Hidden hinged cabinet doors with soft close

full extension drawer glides

Stainless steel under mounted kitchen sink

Washer/Dryer prep

Handmade cabinetry with screwed

lumber core stile construction

LED lighting throughout

Soild surface kitchen counter tops

Recessed residential lighting

Colored shower surround

Upgraded adjustable shower head with shelf

Theater seating with LED lighting

Accent lighting over dinette

LED lighting at islands

Night lights on fifth wheel steps

Walk-in shower with seat (most models)

Mocha accent crown molding

over kitchen cabinets

Extra large picture windows throughout

Vented side windows in slide-outs

TV antenna with booster

Solid wood drawer fronts with birch sides

Upgraded raised panel cabinet doors

Bedroom slide out fascia

with designer rails

LED lighted headboard

Teddy Bear® bunk mats

50" flat screen LED HD TV

Premium soundbar with built in flush mounted DVD player

Designer window treatment accented

per décor

Ceiling fan

Tri-fold hide-a-bed sofa

Glider sofa with USB/110 outputs

(standard in all off door bunk slides)

Residential stain resistant carpet

Quilted bedspread

Trash receptacle in kitchen

#### **CONSTRUCTION FEATURES**

Welded aluminum-framed, vacuum bonded

laminated superstructure

2" x 3" floor joists 12" on center

5/8" tongue & groove plywood floor decking 3/8" roof decking

Cambered powder coated frame with rust prohibiter

Fully enclosed heated underbelly

5" truss roof rafters

R-10 sidewall construction

Laminated sidewalls

Laminated slide-out walls

#### **PLATINUM PACKAGE**

Soild surface kitchen counter tops

6 point hydraulic leveling system

High efficiency radiant foil (roof and floor) King Memory Foam Mattress (where

available)

2nd 15K ducted A/C Maxx Air Fan in kitchen and bathroom

King WiFi extender system

3 camera security prep

## **ULTIMATE KITCHEN PACKAGE**

22 Cu. Ft. Stainless refer with

1000 watt inverter

4 Burner stainless range (N/A 38FKOK)

30" OTR Stainless microwave

Solid surface counter tops Stainless steel sink

Soft close doors and drawers

## ULTIMATE ENTERTAINMENT PACKAGE

50" Flat screen TV

Soundbar with DVD player

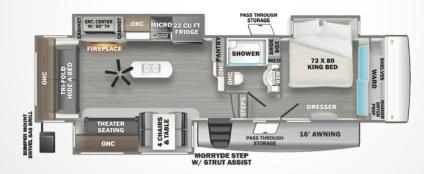
Exterior speakers

## **OPTIONAL POLAR TECH PACKAGE**

Thermal pane windows 40K BTU furnace

# **SANDPIPER** LUXURY FLOOR PLANS

## 321RL



HITCH (LB.) 1,710 GVWR (LB.) 13,669 UVW (LB.) 10,669 CCC (LB.) 3,000

EXT. LENGTH 35'0" EXT. HEIGHT 13'5" EXT. WIDTH 96"

FRESH (GAL.) 50 GRAY (GAL.) 52 BLACK (GAL.) 52 AWNING SIZE 16'

## 379FLOK

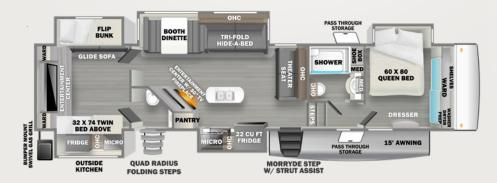


HITCH (LB.) 2,568 GVWR (LB.) 16,069 UVW (LB.) 13,069 CCC (LB.) 3,000

EXT. LENGTH 42' 9" EXT. HEIGHT 13' 5" EXT. WIDTH 96"

FRESH (GAL.) 50 GRAY (GAL.) 134 BLACK (GAL.) 52 AWNING SIZE 20'

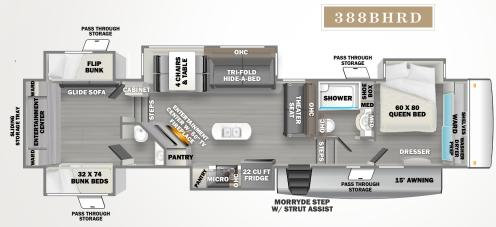
# 384QBOK



HITCH (LB.) 2,261 GVWR (LB.) 16,132 UVW (LB.) 13,132 CCC (LB.) 3,000

EXT. LENGTH 41' 8" EXT. HEIGHT 13' 5" EXT. WIDTH 96"

FRESH (GAL.) 50 GRAY (GAL.) 134 BLACK (GAL.) 104 AWNING SIZE 15'

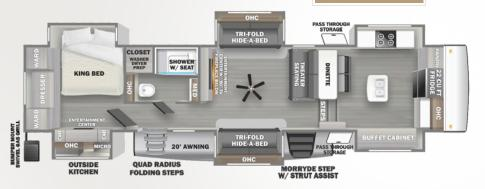


HITCH (LB.) 2,115 GVWR (LB.) 15,904 UVW (LB.) 12,904 CCC (LB.) 3,000

EXT. LENGTH 43' 5" EXT. HEIGHT 13' 5" EXT. WIDTH 96"

FRESH (GAL.) 50 GRAY (GAL.) 104. BLACK (GAL.) 104 AWNING SIZE 15'

## 38FKOK



HITCH (LB.) 2,256 GVWR (LB.) 15,823 UVW (LB.) 12,823 CCC (LB.) 3,000

EXT. LENGTH 41' 9" EXT. HEIGHT 13' 5" EXT. WIDTH 96"

FRESH (GAL.) 50 GRAY (GAL.) 134 BLACK (GAL.) 52 AWNING SIZE 20'

## $3\overline{91}$ FLRB

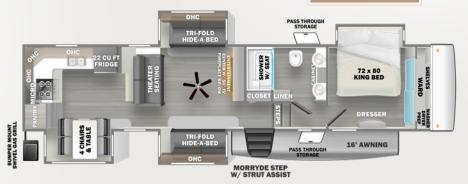


HITCH (LB.) 2,560 GVWR (LB.) 16,009 UVW (LB.) 13,009 CCC (LB.) 3,000

EXT. LENGTH 43'6" EXT. HEIGHT 13'5" EXT. WIDTH 96"

FRESH (GAL.) 50 GRAY (GAL.) 104 BLACK (GAL.) 82 AWNING SIZE 20'

## 39BARK



HITCH (LB.) 2,105 GVWR (LB.) 15,079 UVW (LB.) 12,079 CCC (LB.) 3,000

EXT. LENGTH 41' 0" EXT. HEIGHT 13' 5" EXT. WIDTH 96"

FRESH (GAL.) 50 GRAY (GAL.) 104 BLACK (GAL.) 52 AWNING SIZE 16'



# SANDPIPER WARRANTY. **OUR PROMISE.**

# FOR DETAILS ON SANDPIPER'S COMPLETE WARRANTY PROGRAM, SEE YOUR SANDPIPER

**DEALER.** When it comes to backing products with the same quality and commitment it does when it begins the manufacturing process, the only name you have to remember when you're looking for a recreational vehicle is Sandpiper. Sandpiper offers the following additional limited warranties to the original purchasers. Consult written warranty for details.



## PRE-DELIVERY INSPECTION FACILITY

20,000 square feet of quality assurance. The bare essentials for a premium product. This state-of-the-art facility gives immediate daily feedback to production for quality assurance in every unit built.



## Learn More

Scan this barcode using a QR Reader on your smart phone to learn more about Forest River.



A Berkshire Hathaway compan

5547 CR. 1 ELKHART, INDIANA 46515 Www.forestrivering.com/sandpiper | 574.389.4600



## 24/7 EMERGENCY ROADSIDE ASSISTANCE WITH VEHICLE PURCHASE

TOWING
JUMP-STARTS
TIRE CHANGES
FLUID DELIVERY
LOCKOUT
SERVICE

WINCH-OUT MOBILE MECHANIC TECHNICAL SUPPORT DEALER LOCATOR SERVICES



\*VALID FOR 1 YEAR FROM DATE OF PURCHASE



FREE MEMBERSHIP to Forest River Owners' Group

YOUR **SANDPIPER LUXURY** DEALER

## JOIN THE MOVEMENT







See what's happening on these media platforms

@SandninerRVs

Specification Definitions:: 6VWR (Gross Vehicle Weight Rating) - is the maximum permissible weight of the unit when fully loaded. It includes all weights, inclusive of all fluids, cargo, optional equipment and accessories that can be safely supported by a combination of all axles. // UVW (Unloaded Vehicle Weight)\* - is the typical weight of the unit as manufactured at the factory. It includes all weight at the unit's axles(s) and tongue or pin and IP Gas. The UVW does not include cargo, fresh potable water, additional optional equipment or dealer installed accessories. "Estimated average based on standard build optional equipment. // CCC (Cargo Carrying Capacity)\*\* - is the amount of weight available for fresh potable water, cargo, additional optional equipment and accessories. "Estimated average based on standard build optional equipment and accessories." Estimated average based on standard build optional equipment of weight accessories. "Estimated average based on standard build optional equipment and accessories." Estimated average based on standard build optional equipment and accessories. "Estimated average based on standard build optional equipment and accessories." Estimated average based on standard build optional equipment and accessories. "Estimated average based on standard build optional equipment and accessories." Estimated average based on standard build optional equipment and accessories. "Estimated average based on standard build optional equipment and accessories." Estimated average based on standard build optional equipment and accessories. The standard build optional equipment and accessories. The standard build optional equipment and accessories. Testimated average based on standard build optional equipment and accessories. Testimated average based on standard build optional equipment and accessories. Testimated average based on standard build optional equipment and accessories. Testimated average based on standard build optional equipment and accessories. Testimated average based on standar