
HURRICANE



CRYSTAL LAKE MHD-MAX



HOT SPRINGS THD-MAX



GREAT LAKES PARTIAL PAINT



RIO GRANDE PARTIAL PAINT

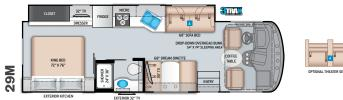




OPTIONAL LUXURY COLLECTION COASTLINE

GREY

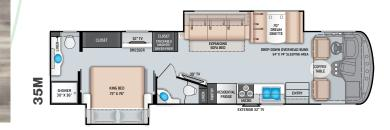
FLOORING











Featured Highlights

CONSTRUCTION & EXTERIOR

- Ford* F-53 Chassis 7.3L Triton* V8 Engine, 350HP, 468 lb.-ft. Torque - TorqShift* 6-Speed Automatic Transmission with Overdrive
- One-Piece Fiberglass Front & Rear Caps
- One-Piece Windshield
- HD-MAX[®] Exterior with Graphics Package
- Rotocast Storage Compartments
 Side-Hinged Flush Mount Radius
- Compartment Doors
- Premium One-Piece Roof
- Automatic Leveling Jacks with Touchpad Controls
- Power Patio Awning with Integrated LED Lighting
- Power Entry Door Awning (34R)
- Slideout Room Topper Awning(s)
- Pet-Link[™] Multi-Purpose Tie-Down
- Electric Entry Step
- Basement Pass-Through Storage
- Roof Ladder
- Frameless Windows
- 8,000-lb. Trailer Hitch with 7-pin Round Connector

CONSTRUCTION & EXTERIOR OPTIONS

- HD-MAX[®] Exterior with Graphics Package and Partial Paint
- Frameless Dual Pane Windows

AUTOMOTIVE & COCKPIT

- 10" Touchscreen Dash Radio with Bluetooth[®] & SiriusXM[®] Ready
- Steering Wheel Audio Control
- Back-Up Monitor
- Heated/Remote Exterior Mirrors with Integrated Side View Cameras
- Reclining/Swivel Leatherette Captain's Chairs with Stow-Away Coffee Table

Chassis

Wheel Base

Awning Size

Furnace (BTUs)

Fuel (gal)

LPG (lbs)

Made to fit.

Gross Vehicle (GVWR)

Exterior Height (w/AC)

Gross Combined (GCWR)

Exterior Length (w/o ladder)

Exterior Width (w/o mirrors)

Interior Height (living area)

Fresh/Waste/Gray Water (gal)

Hitch Weight Rating (lbs)

Exterior Storage Capacity (cu. ft.)

Emergency Engine Start Switch

- Generator Start Switch
- Cruise ControlTilt and Telescoping Steering Wheel
- Automatic Headlights
- Dash Fans
- Map Lights
- Fog Lights
- Conversation Mirrors in Front Overhead Cabinets
- Bird's Eye[™] View Window
- Power Privacy Shade & Sunvisor at Windshield
- Privacy Curtain on Side Windows
 Dash Workstation with 110-volt
- & 12-volt Outlets
- 19.5" Tires with Stainless Steel Wheel Liners
 (29M)
- 22.5" Tires with Polished Aluminum Wheels (31C, 34J, 34R & 35M)
- Valve Stem Extenders on Rear Wheels
- Power Drop-Down Hide-Away Overhead Bunk with Cotton Cloud[™] Mattress & Bunk Ladder
- INTERIOR
- Rubber Tread Entry Steps with Lighted Step Well
- Residential Vinyl Flooring
- 84" Interior Ceiling Height
- LED Lighting
- Ceiling Ducted Air Conditioning System
 Flat Panel Cabinet Doors with Black Nickel Finish Hardware & Glass Inserts on Select Doors
- Dream Dinette® Booth with Cup Holders
- Dinette Storage Drawer (N/A 29M)
- Leatherette Sofa Bed
 - Leatherette Theater Seats with Integrated Footrests (34R)
 - Window Privacy Roller Shades
 - Electric Fireplace with Remote Control (35M)

29M

Ford

18,000

23 000

190"

30'-11'

12'-2"

99'

84'

18'

80

88

50/40/40

35.000

64

8.000

Copyright Thor Motor Coach, Inc. © MY 04/30/2021

Ford

22,000

26,000

228

33

12'-6'

99"

84"

18'

80

88

50/40/40

35.000

127

8 0 0 0

P.O. Box 1486, Elkhart, IN 46515 Sales Department: 800.860.5658

- INTERIOR OPTIONS
- Single Child Safety Tether in Dinette
- Leatherette Theater Seats with
 Integrated Footrests (29M)
- Luxury Collection Interior Décor and Cabinet Package

KITCHEN

- Double Door Refrigerator
- 3-Burner Gas Cooktop/Oven with Bi-Fold Glass Cover
- 30" Over-the-Range Microwave Oven
- Decorative Glass & Tile Backsplash
- Solid Surface Countertops & Pressed
 Laminate Dinette Countertop
- Large Double Stainless Steel Bowl Sink with Single Handle Faucet & Pull-Down Sprayer
 Pantry (31C, 34J & 35M)
- 12-volt Attic Fan with Cover
- Exterior Kitchen with Refrigerator & Sink (29M & 34J)
- Kitchen Countertop LED Accent Lighting

BEDROOM & BATHROOM

King Size Bed

34J

Ford

22,000

26 000

242"

35'-9"

12'-6'

99"

84

18'

80

88

50/40/40

35.000

107

8.000

- Designer Headboard, Bedspread & Pillow Shams
- Bunk Beds in Hallway Slideout (34J)
- Macerator Toilet (N/A 34R)
- Foot Flush Porcelain Toilet (34R & 35M)
- Shower with Glass Door
- 110-volt Outlet on Inverter for CPAP Machine

34R

Ford

22,000

26,000

242"

36

12'-4"

99'

84'

18

80

88

50/40/40

35.000

136

8.000

BEDROOM & BATHROOM OPTIONS

 12-volt Attic Fan with Cover in Bedroom (29M – N/A when Dual 13,500 BTU Roof Air Conditioners is Optioned)

ENTERTAINMENT

- + 49" TV in Living Area (34R)
- 39" TV in Living Area
- 32" TV in Bedroom
- Blu-Ray Player in Living Area
- TV Prep in Bunk Beds (34J)
- Tablet Holder and USB Charge Ports in Bunk Beds (34J)
- Exterior 32" TV on Swivel Bracket with Bluetooth[®] Built-in Sound Bar and Radio
- USB Charging Ports Bedroom & Living Area

Rapid Camp+[®] Multiplex Wiring Control

Enclosed Holding Tanks with Heat Pads (29M)

360° Siphon[®] RV Holding Tank Vent Cap

FLECTRICAL & PLUMBING OPTIONS

Detachable Shoreline Power Cord (29M)

For a complete listing of available features.

6

YEAR

LAMINATION

STRUCTURAL

ି ତା 🔰

WARRANTY

THOR

€®•

RVIA Go RVing

Dual Roof Air Conditioners with 50-amp

System with 7" Touchscreen

Water Heater Bypass System

(34J. 34R & 35M)

Black Tank Flush System

(31C, 34R, & 35M)

with Solar Controller

Outside Shower

1" Fresh Water Tank Drain

Stackable Washer/Dryer Prep

Combo Washer/Dryer Prep (31C)

100 Watt Solar Charging System

visit thormotorcoach.com/hurricane

Enclosed & Heated Holding Tanks

Water Heater

- Speakers in Sofa Overhead
- HDMI Video Distribution
- Cable TV Ready
- Digital TV Antenna
- Satellite Mounting Backer in Roof
- Winegard[®] ConnecT[™]
- 2.0 WiFi / 4G / TV Antenna

ELECTRICAL & PLUMBING

Automatic Generator Start (AGS)

Second Auxiliary House Battery

Exterior LP Connection

Battery Disconnect Switch

1000-watt Inverter (29M)

35M

Ford

22,000

26,000

242"

36'-11"

12'-4"

99"

84"

18'

80

88

50 / 40F - 39R / 40F - 39R

35.000

117

8 0 0 0

IMPORTANT-PLEASE READ: This brochure reflects product design, fabrication, material, components and specifications at the date of printing, which date is disclosed below. Please visit us online at ThorMotorCoach.com or consult with your selling dealership for the latest in standards, options, specification and technical information. Photographs in the brochure may depict optional equipment or may only be available in certain floor plans. Components, appliances and the chassis may have been manufactured in a calendar year before the vehicle's designated model year. All capacities are approximate. The actual length of the vehicle may differ from that indicated in the brochure due to variances in the due optional features or equipment. Component part and applicaturers issue limited warranties covering protions of the vehicle not covered under the limited warranty we issue.

thormotorcoach.com/hurricane

Solar Prep - Includes Solar Controller

Battery Tray that Holds up to (4) Four

Batteries (31C, 34J, 34R & 35M)

1800-watt Inverter (31C, 34J, 34R & 35M)

- Onan® RV QG 4000 Gas Generator & 30-amp Detachable Shoreline Power Cord with Single, Hith Output, Roof Air Conditioner (29M)
- Onan[®] RV QG 5500 Gas Generator & 50-amp Detachable Shoreline Power Cord, with Dual Roof Air Conditioners (34.1 34R & 35M)
- Automatic Transfer Switch with Power Protection