



### THE BASS TRACKER STORY

### PERFORMANCE. INNOVATION. UNMATCHED VALUE.



n A. and Johnny Morris

Bass Pro Shops® introduced the original BASS TRACKER® with high hopes and an idea. More than forty years ago, back in 1978, Johnny and his father John A. Morris came up with the idea to produce the first completely-outfitted fishing boat package in the world.

As with the selection of every item featured in the Bass Pro Shops catalog, the most important consideration was quality.

When Bass Pro Shops decided to market a boat, we visited boat shows and builders across the nation to develop the finest boat possible. While keeping anglers and their needs in mind, it took more than two years to develop the first BASS TRACKER. Simultaneously, Bass Pro Shops was the first major builder to build a trailer to match one specific boat. Johnny and his dad pioneered the "total package" concept, selecting or developing the best components. Only when the BASS TRACKER package—boat, trailer, outboard, fishfinder and trolling motor—was in line with Bass Pro Shops' commitment to quality, innovation and performance, did we concentrate on achieving the lowest possible selling price.

At Bass Pro Shops, we don't cut corners to achieve lower prices—we use volume to help reduce costs. Our Mercury® outboards are a good example. We buy them just like we buy tackle boxes—by the semi-truck load, delivered directly from the manufacturer's plant to our plant.

Today, the company operates nine state-of-the-art plants right here in the Ozarks. By being the manufacturer and the seller, we are able to maintain superior quality standards while reducing costs. In effect, you're buying factory-direct from the world's largest manufacturer of boats. By eliminating middleman expense and by streamlining operations, we deliver our



Johnny getting ready to net a big bass for his good budd and TRACKER co-designer Charlie Campbell, in 1978

boats directly to anglers for less money than competitors charge their dealers.

TRACKER® boats are designed with one purpose: to be dependable fishing machines. When it comes to catching fish, you won't find a boat that moves better, is as stable, or handles with as much finesse as a TRACKER. We build our hulls to the heaviest aluminum standards in the industry—nowhere will you find a stronger, better-balanced hull. And our craftspeople are the most qualified professionals in the industry. As a result, the structural integrity of the TRACKER hull is unrivaled.

In addition to strength, we build performance into our boats. When you buy a TRACKER, you're buying more than just a boat—you're buying a complete fishing machine. The boat, motor, trailer, fishfinder, trolling motor and every other component has undergone exhaustive testing—both in the lab and on the water—before becoming official equipment on the world's #1-selling bass boat.

Finally, outboards are rigged to rigid specifications by our Mercury-trained personnel so that boat and motor work in harmony to deliver unmatched fishing performance and trouble-free maintenance.

Innovation, quality and dedication to excellence: that's the BASS TRACKER story.

#### AMERICA'S #1-SELLING FISHING BOATS FOR MORE THAN 40 YEARS



### YOUR HEADQUARTERS FOR ALL THINGS BOATING

Johnny Morris founded Bass Pro Shops® in 1972 to provide anglers a one-stop shop filled with great deals on the gear they needed. In 1978, he brought that legacy to the boating industry with the BASS TRACKER®, the industry's first boat, motor and trailer package.

Bass Pro Shops is recognized as the world's premier outdoor retailer and WHITE RIVER MARINE GROUP® (WRMG), the parent company to TRACKER®, is the world's largest boat builder by volume. In addition to TRACKER, WRMG crafts an array of fishing and recreational boats, aluminum and

fiberglass, right here in America's Heartland.

Want to see your new TRACKER in person? Find them at hundreds of quality dealers around the world, including more than 130 Bass Pro Shops and Cabela's Boating Centers and hundreds of independent dealers across North America.

Many of those dealerships, including all of the Boating
Centers, have a service center with factory-trained and
-certified technicians, so you're assured to have a full-service
center nearby to keep you on the water.

Every location also follows our NO HAGGLE NO HASSLE® pricing policy where every model is priced at afternegotiation levels that are consistent across all media. This also means you'll find the same great prices at our dealerships as you will across our brochures, catalogs, ads and trackerboats.com. Whenever and wherever you shop,

you'll get the industry's best value—all without having to bargain for the right price.





# BASS PRO SHOPS® & CABELA'S® VIPOWNER'S CARD W/ ALL NEW BOAT PURCHASE, RECEIVE A 10% DISCOUNT

ON SELECT ITEMS AT BASS PRO SHOPS® & CABELA'S® SEE BASSPRO.COM/VIP FOR DETAILS.



# EARN FREE GEAR



### **EXCLUSIVE DISCOUNTS**

for CLUB Members and VIP shopping events

### EARN POINTS

on purchases anywhere Mastercard® is accepted

### **EXCLUSIVE ACCESS**

to exclusive member-only events and offers

The Bass Pro Shops® CLUB card and Cabela's CLUB card are issued by Capital One Bank (USA), N.A. pursuant to a license by Mastercard International Incorporated. Redeem points for FREE GEAR at Bass Pro Shops and Cabela's. Terms and conditions apply.

Go to any U.S. Bass Pro Shops or Cabela's retail store • Learn more at basspro.com/club or cabelas.com/club

#### **3 CONVENIENT WAYS TO SHOP**



#### IN PERSON

You'll find TRACKER boats at hundreds of quality dealers around the world, including more than 100 Bass Pro Shops and Cabela's locations and hundreds of independent dealers across North America.



#### ON THE PHONE

Call 855.580.0755 to speak to one of our knowledgeable representatives at the White River Online Sales team. Our team is ready and waiting to help you launch the boat of your dreams!



#### ONLI

Visit TRACKERBOATS.COM to find more photos, videos, comprehensive boat features and specifications and complete pricing details. You can even apply for credit and order a boat!



# THE TRACKER PROBLEM OF THE PROBLEM O

# THE BEST FACTORY WARRANTY IN ALUMINUM BOATS

TRACKER® uses world-class manufacturing, materials and components to deliver the best quality possible. As an industry leader in quality construction, we offer the TRACKER PROMISE—the strongest warranty in aluminum boats.

Visit TRACKERBOATS.COM/WARRANTY for coverage details.

# TRACKER PROMISE

WARRANTY

- Standard on all-welded TRACKER boats
- Limited lifetime structural & deck warranty (non-prorated)
- 3-year warranty on factory-installed trolling motor
   & fishfinder
- Provisions for transfer to a second owner

# RECOGNIZED FOR EXCELLENCE IN CUSTOMER SATISFACTION

Autority was an amount of the property of the party of



For six consecutive years, TRACKER® boats have been recognized for excellence in customer satisfaction in the aluminum outboard boat category by the National Marine Manufacturers Association® (NMMA®).



This means that thousands of feedback surveys returned by actual purchasers of TRACKER boats reported average satisfaction ratings above 90 points on a scale to 100.


With a TRACKER, you get steadfast dedication to quality that you can see in the fit and finish, feel in the smooth ride and count on for a lifetime. From the skill of our master welders to our exclusive DIAMOND COAT™ finish, care is taken at every step in the process to ensure the finest, longest-lasting boat at the very best price.

The CSI award is a tribute to our skilled and dedicated boat builders and to the thousands of people in our company and dealer network who support our customers. By working hard and smart, they deliver the quality and value that have made TRACKER the best-selling fishing boats in America.

# INVESTING IN BUILDING BETTER BOATS

### MAKING IT POSSIBLE FOR MORE PEOPLE TO EXPERIENCE THE JOYS OF BOATING





#### WELCOME TO THE FUTURE OF ALUMINUM BOAT CONSTRUCTION.

In 2019, two Salvagnini L3 lasers went online at the TRACKER® aluminum plant in Lebanon, Missouri. These multi-million-dollar precision tools use fiber-optic-carried high-power-density laser beams to fabricate aluminum parts. The automated system loads, cuts, and dispenses aluminum sheet stock with greater efficiency than ever. The addition of the lasers to TRACKER manufacturing is a significant step into the future for White River Marine Group. It enhances our Lean manufacturing principles that have helped make us the industry leader, contributing to continuous quality improvement and substantially decreasing the environmental footprint of the facility.

#### LASER SPEED AND PRECISION SAVES TIME, IMPROVES QUALITY, AND REDUCES WASTE.

The benefits to the environment are light-years ahead of plasma cutters, and the benefit to the customer are just as significant. A massive increase in manufacturing efficiency yields dual results—a better boat and significant cost savings. Parts fit more tightly together, making welding the boats easier, and more consistency means increased quality throughout the line. And as cost savings accumulate throughout the boat-building process, value increases and you get more boat for the money.

At TRACKER, we don't just talk about improving quality and lowering costs—we take action. The addition of these two machines to our facility represent the largest single investment we've ever made in improving the quality of boat production, enhancing fit and finish and allowing us to give you the best boat at the best price.







# BUILT WITH AN UNWAVERING COMMITMENT TO RUGGED DURABILITY AND A PERFECT FIT AND FINISH

We employ **Lean Sigma** strategies in our manufacturing operations. Followed by leaders in the automotive and aerospace industries, Lean Sigma helps us use resources more wisely, virtually eliminate waste, reduce variation and maximize the capabilities of our craftspersons—producing for you with the best possible price.



#### ROBOTICALLY-WELDED STRINGER

This substructure is precisely welded by a programmed robotic arm, resulting in a full-length grid that supports the entire running surface of the boat—absorbing impact and distributing shock throughout the structure for a smoother ride and a more durable boat.

#### ROBOTICALLY-WELDED TRANSOM

The extra-strong box-beam transom is also robotically welded, then welded to the stern. The stringer system is pressed and welded into the boat and the resulting one-piece structure is ready for bulkhead placement.

#### ALL-WELDED HULL

All TRACKER® hulls are 100% welded, with no rivets. The hull surface, now reinforced by the stringer and transom, is further strengthened with a triangular keel support, chine braces and half-round supports. Bulkheads are secured to the hull sides and the aluminum boat structure is ready to be finished with the fuel tank, storage compartments, deck, consoles and seats.



# OUR DIAMOND COAT FINISH PROVIDES LASTING BEAUTY

### THE TOUGHEST, BEST-LOOKING FINISH IN ALUMINUM BOATS.

First, the fully unitized hull/stringer/transom assembly goes through a five-stage automated wash to remove any obstacles to adhesion. The prepped assembly is then robotically coated with the color powder and a technician coats the places that the wands can't reach. Next, the electrostatically-coated hull enters the curing oven and the finish becomes bonded on a molecular level to the aluminum surface. Finally, clearcoat is added for a lustrous shine and protection from the sun's ultraviolet rays. As you can see, DIAMOND COAT™ isn't the conventional approach—but it's the best. You'll understand when you get up close to one of our boats in the showroom. The environment gets a bonus as well. While only 60% of liquid paint adheres to the boat (the rest is released into the atmosphere), over 90% of each pound of powder-coat finish is applied to our boats—and the remainder is reclaimed for later use.



#### **DIAMOND COAT FINISH VS. CONVENTIONAL PAINT**



- 3x harder & 4x thicker
- 70% longer-lasting shine
- 50% smaller carbon footprint
- 5x stronger adhesion to metal
- 20x longer-lasting color
- **○** 10x more corrosion resistance



# AMERICA'S BEST-SELLING FISHING BOAT PACKAGES

Designed mainly for bass fishing but great for many other species as well, TRACKER® Mod V boats are designed and built to deliver decades of fishing enjoyment. Interior layouts accommodate lots of rods and tackle, plus room to fish for you and your family. Modified V hulls feature a variable deadrise that allows the boat to plane faster and perform better while underway in a variety of water conditions.

# REVOLUTION HULL WITH SMOOTH RIDE GUARANTEE

TRACKER® PRO TEAM™ Mod V boats are designed with our variable deadrise REVOLUTION™ hull. The 16° angle at the bow transitions to a flatter 10° angle at the transom, allowing the boat to cut through the waves, while providing more stability at rest. Finally, The POWER-TRAC™ set-back transom delivers undisturbed water to the prop for optimized performance both on take-off and at the top end. This allows us to give you our **SMOOTH RIDE GUARANTEE™**—if your PRO TEAM doesn't provide the smoothest ride in an aluminum boat, return it within 30 days for credit toward any TRACKER® of equal or greater value.

#### - THE ONLY PERFORMANCE PROMISE IN THE INDUSTRY -

If your PRO TEAM doesn't provide the smoothest ride in an aluminum boat, return it within 30 days for credit toward any TRACKER of equal or greater value.





16° bow deadrise to cut through chop



10° deadrise at the transom for stability



POWER-TRAC™ set-back transom



Reverse chines along hull sides to deflect spray














# **BASS TRACKER® CLASSIC XL** \$10,995 STANDARD PACKAGE: Mercury® 40 ELPT FourStroke & Custom Trailer (plus freight & prep)

A value-packed, premium-quality, all-welded aluminum boat that hearkens back to the good ol' days when going fishing was simple—now with TRACKER®-exclusive DIAMOND COAT™ finish. It's rigged and ready to help you and your family make memories that will last for generations to come. And like every all-welded TRACKER, it's backed by the TRACKER PROMISE—the best factory warranty in aluminum boats.

#### **ADDITIONAL MOTOR OPTION:**

• 50 ELPT FourStroke... ..\$11,390 (plus freight & prep)

#### **STANDARD COLORS:**











#### **FEATURES SHOWN:**

- I. Extra-large aft deck storage for tackle, tools, PFDs & more w/reinforced aluminum lid
- 2. Max 50HP Mercury® outboard for reliable performance (40HP standard)
- 3. 2 movable, folding fishing seats w/bow & aft deck pedestal bases
- 4. 9-gal. aerated livewell molded into front of console



# PRO 170 \$14,695

#### **STANDARD PACKAGE:**

Mercury® 40 ELPT FourStroke & Custom Trailer (plus freight & prep)

One of the top-selling boats in the TRACKER® lineup, the PRO 170 balances size, power and fishability in a package that can do just about anything! It's designed and priced just right for any fishing family and like every TRACKER, comes with a trolling, motor, fishfinder, outboard and trailer so you can get right to fishing and making memories.

#### **ADDITIONAL MOTOR OPTIONS:**

 25 ELPT FourStroke... .\$13,395

• 50 ELPT FourStroke. ..\$15,395 (plus freight & prep)

#### **STANDARD COLORS:**

Starlite Blue

Starlite Red

TO DIAMOND COAT

**50** 

MAXIMUM MAXIMUM PERSON CAP. 4/555 lbs.

(251.74 kg)

MAXIMUM WEIGHT CAP. **980 lbs** 

(444.52 kg)


FUEL CAP.

11.4 gal. (43.15 L)

## PANFISH™ 16 \$11,795

#### **STANDARD PACKAGE:**

Mercury® 20 ELPT FourStroke & Custom Trailer (plus freight & prep)



### **ADDITIONAL MOTOR OPTIONS:**

• 25 ELPT FourStroke... • 40 ELPT FourStroke...

Large, easy-access forward storage

compartment for tackle & gear

#### **STANDARD COLOR:**

14-ga<mark>l. (53.0 L) aerated livewell</mark>

w/cushion-top seat & bait bucket

TRACKER® Black (plus freight & prep)

W DIAMOND COAT



RECOMMENDED HP

(4.93 m) (1.78 m)

MAXIMUM PERSON CAP.

WEIGHT CAP.

880 lbs 11.4 gal. **4/465 lbs.** (399.16 kg)

**PRO 160°** 

#### **STANDARD PACKAGE:**

Mercury® 25 ELPT FourStroke & Custom Trailer (plus freight & prep)







#### **ADDITIONAL MOTOR OPTIONS:**

• 20 ELPT FourStroke ... . \$10,755 • 40 ELPT FourStroke... ..\$12.995 (plus freight & prep)

#### **STANDARD COLOR:**

Starlite Red

TO DIAMOND COAT



MAXIMUM BEAM RECOMMENDED HE

(4.93 m) (1.96 m)

PERSON CAP.

WEIGHT CAP. FUEL CAP.

(176.90 kg)

3/390 lbs. 855 lbs

(43.15 L)

TRACKERBOATS.COM

6 gal.





STANDARD PACKAGE:
Mercury® 60 ELPT FourStroke
& Custom Trailer (plus freight & prep)

For those that like to target crappie, bass, walleye, pike and more, the PRO TEAM 175 TF is the perfect choice. Three-across bow seat positions, dual livewells and a recessed front deck lead off the list—and when you add in the benefits of the PRO TEAM series like the REVOLUTION™

hull with SMOOTH RIDE GUARANTEE™, it quickly becomes a multi-species no-brainer.

#### **ADDITIONAL MOTOR OPTION:**

• 75 ELPT FourStroke... .\$20,195 (plus freight & prep)

#### **STANDARD COLORS:**





Starlite Blue Starlite Charcoal



# TRACKER REVOLUTION HULL

The variable deadrise. POWER-TRAC™ set-back transom and reverse chines on our PRO TEAM models combine to give you the smoothest, driest, best-performing ride in aluminum boats.

#### SMOOTH RIDE GUARANTEE

- THE ONLY PERFORMANCE PROMISE IN THE INDUSTRY

If your PRO TEAM doesn't provide the smoothest ride in an aluminum boat, return it within 30 days for credit toward any TRACKER of equal or greater value.













#### **FEATURES SHOWN:**

- I. Dual bow rod storage w/organizers & tip tubes for rods up to 7' (2.13 m)
- 2. Slightly recessed bow deck w/3 bow seat base positions for closer-to-the-water fishing
- 3. VERSATRACK® mounting channel in gunnel
- 4. Lowrance® HOOK<sup>2</sup> 5 Combo swivel color fishfinder w/SplitShot™ transducer

# THE MOST POPULAR FISHING BOAT IN HISTORY



(5.66 m)

(2.49 m)

MAXIMUM RECOMMENDED HP

(251.74 kg)

PERSON CAP.

WEIGHT CAP.

**1,100 lbs.** 

(498.95 kg)

FUEL CAP.

21.5 gal.

(81.39 L)

# PRO TEAM 175 TXW® \$18,595

STANDARD PACKAGE:
Mercury® 60 ELPT FourStroke
& Custom Trailer (plus freight & prep)

The PRO TEAM 175 TXW has been America's best-selling fishing boat for many years because it offers exactly what boaters want in a perfectly-sized, perfectly-outfitted, perfectly-priced package. The tourney-style bow deck has two giant 7' rod boxes and a massive center tackle organizer—and the 21-gal. aft livewell is big enough for your winning 5-fish limit.

### TO DIAMOND COAT

#### **ADDITIONAL MOTOR OPTIONS:**

 75 ELPT FourStroke... .\$20.195

(plus freight & prep)

#### **STANDARD COLORS:**

TRACKER® Black Starlite Red

#### **TRACKER REVOLUTION HULI**

The variable deadrise. POWER-TRAC™ set-back transom and reverse chines on our PRO TEAM models combine to give you the smoothest, driest, best-performing ride in aluminum boats.

#### **SMOOTH RIDE GUARANTEE**

- THE ONLY PERFORMANCE PROMISE IN THE INDUSTRY

If your PRO TEAM doesn't provide the smoothest ride in an aluminum boat, return it within 30 days for credit toward any TRACKER of equal or greater value.





#### **FEATURES SHOWN:**

- I. Extra-large center bow deck tackle & gear storage w/tool & tackle box holders
- **2.** 1-piece rotomolded console w/tinted windscreen, phone holder & multifunction gauges
- 3. Port & starboard rod storage w/rod organizers & tubes—holds 16 total rods up to 8' (2.44 m) casting/7' (2.13 m) spinning
- 4. Aft 21-gal. (79.49 L) aerated livewell w/divider, timer, recirculator, pump-out & overflow

# ALSO AVAILABLE IN TOURNAMENT EDITION

With these premium factory-installed upgrades:

& Custom Trailer (plus freight & prep



**BOW LOWRANCE® HOOK<sup>2</sup> 5 COMB**( fishfinder w/SplitShot™ & GPS



**CONSOLE LOWRANCE HOOK<sup>2</sup> 5 COMBO** fishfinder w/TripleShot™ & GPS



MINN KOTA® MAXXUM® 24V, 70-lb (31.75 kg) thrust, 52" (1.32 m)



INTERSTATE® BATTERIES:





TRACKERBOATS.COM





STANDARD PACKAGE:
Mercury® 90 ELPT FourStroke
& Custom Trailer (plus freight & prep)

A larger, faster boat for die-hard bass anglers with their eye on the prize, the PRO TEAM 190 TX runs up to 125 horses for top performance. It sports a tournament-style deck layout—port and starboard 7' rod boxes with tip organizers, a giant center bow tackle box and bag organizer, a cooler in the step up to the bow deck flanked by two drink holders.

#### **ADDITIONAL MOTOR OPTION:**

• 115 Pro XS® FourStroke.. .\$23,205 (plus freight & prep)

#### **STANDARD COLORS:**

TRACKER® Black Starlite Charcoal





# **TRACKER**

The variable deadrise. POWER-TRAC™ set-back transom and reverse chines on our PRO TEAM models combine to give you the smoothest, driest, best-performing ride in aluminum boats.

#### **SMOOTH RIDE GUARANTEE**

- THE ONLY PERFORMANCE PROMISE IN THE INDUSTRY

If your PRO TEAM doesn't provide the smoothest ride in an aluminum boat, return it within 30 days for credit toward any TRACKER of equal or greater value.













#### **FEATURES SHOWN:**

- . Port & starboard rod storage w/larger lids & rod organizers—16 total rods up to 8' (2.44 m) casting/7' (2.13 m) spinning
- 2. Aft 21-gal. (79.49 L) aerated livewell w/divider, timer, recirculator, pump-out & overflow
- 3. Massive center tackle & gear organizer w/piston-assist lift
- 4. 2 folding, swiveling fishing seats w/bow & aft seat bases

# ALSO AVAILABLE IN TOURNAMENT EDITION

Mercury® 90 ELPT FourStroke

With these premium factory-installed upgrades:



fishfinder w/SplitShot™ & GPS



fishfinder w/TripleShot™ & GPS



24V, 70-lb (31.75 kg) thrust, 52" (1.32 m)



INTERSTATE® BATTERIES:





TRACKERBOATS.COM

# PRELOADED WITH TOURNEY POWER



(5.66 m)

PRO TEAM™ 195 TXW

(2.49 m)

MAXIMUM RECOMMENDED HE

MAXIMUM

PERSON CAP

(260.81 kg)

WEIGHT CAP.

1,250 lbs.

(566.99 kg)

**30** gal. (113.56 L)

> **ADDITIONAL MOTOR OPTIONS:**

FUEL CAP.

• 150 L FourStroke ... ..\$28,385 • 150 L Pro XS° FourStroke .. .\$29,295

(plus freight & prep)

\$25,795 STANDARD PACKAGE:
Mercury® 115 Pro XS® FourStroke
& Custom Trailer (plus freight & prep)

Our biggest, fastest, most powerful Mod V—designed to give you maximum performance and optimized fishability on a massive fishing platform. The bow deck layout was conceived and designed by tournament pros, with dual 8' rod boxes and an incredibly spacious center tackle organizer. And with the most horsepower we've ever hung on a Mod V, it will get you to the fish fast!

**TOTAL COAT** 

**STANDARD COLORS:** 

TRACKER® Black Starlite Red



# TRACKER

The variable deadrise. POWER-TRAC™ set-back transom and reverse chines on our PRO TEAM models combine to give you the smoothest, driest, best-performing ride in aluminum boats.

#### SMOOTH RIDE GUARANTEE

- THE ONLY PERFORMANCE PROMISE IN THE INDUSTRY

If your PRO TEAM doesn't provide the smoothest ride in an aluminum boat, return it within 30 days for credit toward any TRACKER of equal or greater value.













#### **FEATURES SHOWN:**

- Large, lockable center tackle organizer w/room for tackle, PFDs & more
- 2. Port & starboard rod organizers w/tubes for 24 total rods up to 9' (2.74 m) casting/8' (2.44 m) spinning
- 3. 1-piece rotomolded console w/tinted windscreen, phone holder & Lowrance® HOOK<sup>2</sup> 5 Combo swivel color fishfinder w/SplitShot™ transducer
- Lighted aft 27-gal. (102.21 L) aerated livewell w/divider, timer, recirculator, pump-out system & dual overflow drain

## ALSO AVAILABLE IN TOURNAMENT EDITION

& Custom Trailer (plus freight & prep With these premium



**BOW LOWRANCE® HOOK<sup>2</sup> 5 COMB**( fishfinder w/SplitShot™ & GPS



**CONSOLE LOWRANCE HOOK<sup>2</sup> 5 COMBO** fishfinder w/TripleShot™ & GPS



24V, 70-lb (31.75 kg) thrust, 52" (1.32 m) shaft trolling motor



INTERSTATE® BATTERIES:





TRACKERBOATS.COM

Boats may be shown with optional accessories. See pages 46–55 for complete motor, feature, option and specification information.

# BIGWATER BIEASIS


Out on the big waters of the northern U.S. and Canada that will rattle the teeth out of riveted boats, PRO GUIDE™ and TARGA™ Deep Vs are proven to take whatever big lakes can dish out.

TRACKER DEEP Vs—TOUGH ON THE FISH, EASY ON THE FAMILY.



20° 35°

ALL-WELDED CONFIDENCE IN BIG, ROUGH WATER Heavy-duty marine-grade aluminum is joined with welded seams for unmatched strength. A 35° angle at the bow cuts through waves and reverse chines deflect water downward for a dry, smooth ride in rough water.



We offer a full range of NORTH OF TOUGH™
Deep V models, from the compact and
durable Guide V-16 Laker to the TARGA V-19—
our biggest, most fishing- and family-friendly
Deep V. And like every all-welded TRACKER®,
they're backed by the TRACKER PROMISE—
the best factory warranty in aluminum boats.







TARGA™ V-19 WT \$35,995

#### **STANDARD PACKAGE:**

Mercury® 150 XL FourStroke & Custom Trailer (plus freight & prep)

The TARGA V-19 WT (Walk-Thru) is designed to safely and effectively fish big water, whether you're trolling for walleye or casting for smallmouth. A wrap-around walk-thru windshield keeps you protected from the elements and a deep cockpit loaded with fishing features keeps your rods bent and your livewells full.

TO DIAMOND COAT

#### **ADDITIONAL MOTOR OPTIONS:**

- 200 XL Pro XS® FourStroke. . \$40,700
- 225 XL Pro XS® FourStroke w/DTS... ..\$43,945

#### **STANDARD COLORS:**





#### **TOUGHNESS COMES STANDARD ON ALL** TARGA BOATS

- Heavy-duty .125 all-welded 5052 marine-grade aluminum hulls
- Extra-wide gunnels w/grip panels on top & rod/gear storage inside
- 19-gal. bow and 30-gal. aft aerated, timed, recirculated livewells w/pump-outs
- Aft deck storage for fourteen 3700-series tackle boxes











#### **FEATURES SHOWN:**

- I. **NEW** walk-thru windshields & hatch
- 2. VERSATRACK® mounting system throughout gunnels
- 3. All-welded, 2-piece .125 aluminum Deep V hull w/wide beam & stable bottom for a smoother, drier ride in rough waters
- **4. NEW** port & starboard fiberglass-reinforced acrylic consoles

# ALSO AVAILABLE IN TOURNAMENT EDITION

With these premium factory-installed upgrades:



BOW HUMMINBIRD® HELIX™ 7 G3N fishfinder w/GPS & Down Imaging



G3N fishfinder w/GPS & Side Imaging



(1.52 m) shaft trolling motor w/i-Pilot®



INTERSTATE® BATTERIES: I cranking & 2 trolling, plus 3-bank battery charger







TARGA™ V-19 COMBO \$36,995 STANDARD PACKAGE: Mercury® 150 XL FourStroke & Custom Trailer (plus freight & prep)

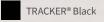
Does your family dream of a big, powerful fishing boat that's comfortable enough for everyone? If so, TARGA V-19 COMBO is the boat for you! With bow cushions, hidden jump seats, an aft deck extension and ski pylon, the creature comforts are numerous. And for you diehard anglers—it's a formidable fishing machine, with massive rod storage and 49 gallons of livewell space.

TO DIAMOND COAT

#### **ADDITIONAL MOTOR OPTIONS:**

- 200 XL Pro XS® FourStroke. ..\$41,700
- 225 XL Pro XS° FourStroke w/DTS... .\$44,945

#### **STANDARD COLORS:**





Starlite Red



#### **TOUGHNESS COMES STANDARD ON ALL** TARGA BOATS

- Heavy-duty .125 all-welded 5052 marine-grade aluminum hulls
- Extra-wide gunnels w/grip panels on top & rod/gear storage inside
- 19-gal. bow and 30-gal. aft aerated, timed, recirculated livewells w/pump-outs
- Aft deck storage for fourteen 3700-series tackle boxes











#### **FEATURES SHOWN:**

- **I. NEW** gauges shifted to the side to leave room for larger graphs, X-Grip® mobile phone holder
- 2. Bow center lockable rod box w/organizer for spinning & baitcast rods to 7' 6" (2.29 m)
- **3. NEW** aft center deck step w/lockable storage & 2 drink holders
- 4. **NEW** bow padded backrests w/front-access console storage & removable seat cushions

# ALSO AVAILABLE IN TOURNAMENT EDITION

Mercury® 150 XL FourStroke & Custom Trailer (plus freight & prep

With these premium factory-installed upgrades:



BOW HUMMINBIRD® HELIX™ 7 G3N fishfinder w/GPS & Down Imaging



G3N fishfinder w/GPS & Side Imaging




24V, 80-lb (36.29 kg) thrust, 60" (1.52 m) shaft trolling motor w/i-Pilot®









TARGA™ V-18 WT \$32,995

#### **STANDARD COLORS:**

TRACKER® Black Starlite Red

#### **STANDARD PACKAGE:**

Mercury® 150 XL FourStroke & Custom Trailer (plus freight & prep)

#### **ADDITIONAL MOTOR OPTION:**

• 200 XL Pro XS° FourStroke .... \$37,700 (plus freight & prep)

The TRACKER® TARGA V-18 WT is a superior guide or tournament boat that's ideal for Great Lakes walleye fishing. It's built on our legendary, all-welded 35° deadrise Deep V hull with reverse chines for smooth, dry and safe operation in inclement weather. 200-max horses give you plenty of power whether you're cruising across a big lake to a secret fishing hole or running back to the weigh-in.



(5.54 m)

(2.59 m)

MAXIMUM RECOMMENDED HP

200

PERSON CAP. 6/885 lbs.

(401.43 kg)

WEIGHT CAP. **1,650 lbs.** 

(748.43 kg)

FUEL CAP. 40 gal. (151.42 L)

#### **FEATURES SHOWN:**

- I. **NEW** aft deck starboard rotomolded storage for fourteen 3700-series tackle boxes
- 2. **NEW** aft center deck step w/lockable storage & 2 drink holders
- 3. Lowrance® HOOK<sup>2</sup> 7 Combo swivel color fishfinder w/TripleShot™, plus X-Grip® mobile phone holder
- **4**. **NEW** aft 30-gal. (113.56 L), 16" x 40" (40.64 x 101.6 cm) livewell w/port bait bucket holder

**TIME DIAMOND COAT** 

# TARGA™ V-18 COMBO


#### **ADDITIONAL MOTOR OPTION:**

• 200 XL Pro XS® FourStroke ...... \$38,700 (plus freight & prep)

#### STANDARD PACKAGE:

Mercury® 150 XL FourStroke & Custom Trailer (plus freight & prep)

#### **STANDARD COLORS:**





#### **JUMPIN' WAVES ON LONG SUMMER DAYS**

The TARGAV-18 Combo retains all the great fishing features—plus adds a ski tow pylon, jump seats under flip-down aft deck extensions and bow cushions.





**NEW** bow padded backrests w/front-access console storage & removable seat cushions



(2.59 m)

MAXIMUM

200

RECOMMENDED HP

PERSON CAP. 6/885 lbs.

(401.43 kg)

MAXIMUM WEIGHT CAP.

FUEL CAP.

(748.43 kg)

1.650 lbs. 40 gal. (151.42 L)

 $Boats\ may\ be\ shown\ with\ option\ al\ accessories.\ See\ pages\ 46-55\ for\ complete\ motor, feature,\ option\ and\ specification\ information.$ 



PRO GUIDE™ V-175 WT \$26,995

#### **STANDARD COLORS:**

TRACKER® Black Starlite Red

#### **STANDARD PACKAGE:**

Mercury® 115 EXLPT FourStroke & Custom Trailer (plus freight & prep)

#### **ADDITIONAL MOTOR OPTIONS:**

• 90 EXLPT FourStroke	\$25.995
• 150 XL FourStroke	
(plus freight & prep)	

The TRACKER® PRO GUIDE V-175 WT (Walk Thru) is a substantial and stable boat for all-water angling. 48 gallons of livewell space keep bait and gamefish healthy and massive storage throughout stows all the gear you need for the most arduous of fishing expeditions.



(380.11 kg)

(2.46 m)

(5.36 m)

RECOMMENDED HP 150

PERSON CAP. 6/838 lbs.

WEIGHT CAP.

**1,600 lbs. 25.5 gal.** (725.75 kg) (96.53 L)

FUEL CAP.

#### **FEATURES SHOWN:**

- I. **NEW** console w/enclosed bottom & more leg room
- 2. VERSATRACK® accessory-mounting channel
- 3. Aft 29-gal. (109.78 L) livewell—aerated, timed & recirculated, w/pump-out & bait bucket
- 4. Bow center lockable rod box w/organizer for spinning & baitcast rods to 7' 6" (2.29 m)

TIAMOND COAT

# PRO GUIDE™ V-175 SC

#### **ADDITIONAL MOTOR OPTIONS:**

• 90 EXLPT FourStroke. . \$23,795 • 150 XL FourStroke .. \$27,595 (plus freight & prep)

**STANDARD PACKAGE:** Mercury 115 EXLPT FourStroke & Custom Trailer (plus freight & prep)

#### **STANDARD COLORS:**

Starlite Charcoal Starlite Red











RECOMMENDED HP

150

PERSON CAP.

WEIGHT CAP.

FUEL CAP. **25.5** gal.

6/838 lbs. (380.11 kg)

1.600 lbs.





# **STANDARD PACKAGE:**

Mercury® 115 EXLPT FourStroke & Custom Trailer (plus freight & prep)

The PRO GUIDE V-175 Combo is our best-selling Deep V because it offers an ideal combination of fishing features and family amenities. At 17'7" long and with a generous 8'1" beam, it's solid and stable—a secure fishing platform. 48 gallons of livewells and 3 large rod storage compartments make it the ultimate fishing boat—and the bow cushions and hidden jump seats make it incredibly comfortable, too.

ADDITIONAL MOTOR OPTIONS:

• 90 EXLPT FourStroke	.\$26,795
• 150 XL FourStroke	\$30,595

#### **STANDARD COLORS:**

TRACKER® Black Starlite Red

(plus freight & prep)















#### **FEATURES SHOWN:**

- I. Stowable ski tow pylon in aft deck between jump seats
- 2. **NEW** aft deck w/split flip sections & **NEW** 18"-wide (45.72 cm) jump seats
- 3. 1 movable driver/fishing seat w/sliding base adjustment, plus 2 movable fishing seats w/7 seat bases
- 4. Bow padded backrests & protective walk-thru





## PRO GUIDE™ V-165 WT \$24,595

#### **STANDARD PACKAGE:**

Mercury® 90 EXLPT FourStroke & Custom Trailer (plus freight & prep)

The PRO GUIDE V-165 WT (Walk-Thru) is built for fishing in big water, but perfectly-sized for angling lakes or cruising waterways anywhere in the country! Families will enjoy the deep, comfortable cockpit and optional ski tow pylon and anglers will appreciate its massive tackle and rod storage.

#### **ADDITIONAL MOTOR OPTION:**

• 115 EXLPT FourStroke \$25,595 (plus freight & prep)

RECOMMENDED HP

6/1.000 lbs.

PERSON CAP.

(380.11 kg)

**1,750 lbs.** 

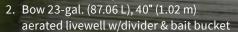
**25.5** gal.

DIAMOND COAT

FUEL CAP.

(96.53 L)

1. **NEW** aft center deck step w/lockable storage



3. Tempered safety-glass walk-thru windshield







# **PRO GUIDE™ V-16 WT** \$19,395

#### **STANDARD PACKAGE:**

Mercury® 60 ELPT FourStroke & Custom Trailer (plus freight & prep)

A compact and capable Deep V with a wrap-around, walk-thru windshield to protect you from the elements in all conditions. With three movable fishing seats and six seat locations, it's configurable for many fishing or cruising situations. And massive amounts of storage boat-wide let you haul all the gear you need.

#### **ADDITIONAL MOTOR OPTIONS:**

• 75 ELPT FourStroke.. • 90 ELPT FourStroke .. .\$21,495 (plus freight & prep)

### **STANDARD COLORS:**

THE COMPACT, ALL-WEATHER DEEP V

TRACKER® White



(2.24 m)

MAXIMUM RECOMMENDED HP

PERSON CAP. 5/655 lbs.

(297.10 kg)

MAXIMUM WEIGHT CAP.

FUEL CAP.

1.200 lbs. **25.5** gal.

**STANDARD COLORS:** 

TRACKER® Black TRACKER White



PRO GUIDE™ V-16 SC \$18,395

3) 2 deep top-loading lockable boxes in the cockpit sides for rods/gear to 8' (2.44 m)

#### **STANDARD PACKAGE:**

Mercury® 60 ELPT FourStroke & Custom Trailer (plus freight & prep)

The PRO GUIDE V-16 SC (side console) combines a wide-open cockpit layout with smooth, rugged Deep V performance—all in a compact, easy-to-own package that will please any angler from the northern wilds to the sizzling south.

#### **ADDITIONAL MOTOR OPTIONS:**

• 75 ELPT FourStroke. .\$19,995 • 90 ELPT FourStroke. .\$20,495 (plus freight & prep)

RECOMMENDED HP

(297.10 kg)

PERSON CAP. WEIGHT CAP. 5/655 lbs.

**1.200 lbs 25.5** gal. (544.31 kg)

MAXIMUM

(96.53 L)

FUEL CAP.

TO DIAMOND COAT

**SUPER GUIDE™ V-16 SC** \$13,995


#### **STANDARD PACKAGE:**

Mercury® 25 ELPT FourStroke & Custom Trailer (plus freight & prep)



#### **OUR BEST VALUE IN A SIDE CONSOLE**

The SUPER GUIDE offers a whole lot of boat for the buck, with even you need to get out and fish for multiple species in any kind of wa



w/bait bucket

(4.88 m)

(1.93 m)



#### **ADDITIONAL MOTOR OPTIONS:**

 40 ELPT FourStroke. \$15,295 • 50 ELPT FourStroke. \$15,995 (plus freight & prep)

#### **STANDARD COLOR:**

Starlite Red



MAXIMUM RECOMMENDED HP

4/650 lbs. 1,155 lbs 11.4 gal.

FUEL CAP.

(523.90 kg) (43.15 L)

## **GUIDE V-16 LAKER DLX T** \$10.995

#### **STANDARD PACKAGE:**

Mercury® 20 ELH FourStroke & Custom Trailer (plus freight & prep)







Bow 15-gal. (56.78 L) aerated livewell w/bait bucket holder & standpipe overflow

#### **ADDITIONAL MOTOR OPTIONS:**

nterior space & precision boat control

• 25 ELHPT FourStroke.. • 40 ELHPT FourStroke. ...\$13,715 (plus freight & prep)

#### **STANDARD COLOR:**

Starlite Charcoal



(4.88 m) (1.88 m)

MAXIMIIM RECOMMENDED HE

PERSON CAP

MAXIMIIM WEIGHT CAP.

FUEL CAP.

6 gal.

(22.71 L)

4/600 lbs. 1.100 lbs (272.16 kg)

**STANDARD COLORS:** 

TRACKER® Black Starlite Charcoal

# **CUSTOM TRAILERS EASY TOWING**

# WE'VE BEEN BUILDING CUSTOM-MATCHED BOAT TRAILERS FOR OVER 40 YEARS.

Every Mod V and Deep V boat comes standard with a great-looking, long-lasting, custom-matched TRACKER® trailer. Unlike some trailers, ours are welded together for maximum strength. Each features our exclusive GALVASHIELD® Impact corrosion and chip protection with a best-in-class, three-year corrosion warranty. Plus, each one is designed and built to provide maximum support for your boat and a smooth ride behind your vehicle. Carpeted bunks, load guides, a heavy-duty winch and Super Lube hubs are just a few of the built-in advantages of a TRACKER trailer.



And almost all of our trailers come standard with 13" or 14" Silver powder-coated or chrome wheels, matching hub covers and radial tires for even better on-road performance and great-looking longevity.

Every trailer frame features our exclusive 50% thicker GALVASHIELD Impact protection, providing exceptional corrosion and chip resistance and rugged good looks that will stand up to the elements for years to come.

The GALVASHIELD Impact trailer finish is a 5-mil.-thick, matte black, textured powder coat that improves corrosion-resistance while adding chip-resistance. The steel tubing is still galvanized on the outside and inside and sealed with a flexible clearcoat before it arrives at our plant in Ozark, Missouri. The trailer frame and components are put through a 5-stage wash and then thoroughly dried to ensure perfect adhesion to the metal.

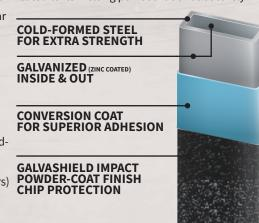
For the application of the finish, the trailer components receive an electrostatic charge, which attracts the opposite charge in the powder coat particles. This assures thorough coverage, uniform thickness and minimal waste, all while having virtually no environmental effect.

The GALVASHIELD Impact finish is then heated to its melting point as it bonds securely

to the galvanized metal at the molecular level. The result is a harder, longer-lasting and environmentally-friendly finish that protects against both corrosion and chipping.

#### **3-Year Warranty Protection**

Our GALVASHIELD tubing, with its bakedon powder-coat finish, offers industryleading warranty protection (three years) against failure due to corrosion.





# **VERSATILITY IN** YOUR HANDS VersaTrack.

**Accessories to make** every fishing task faster and easier.





#### TRACKER®-exclusive **VERSATRACK®** channels permit quick mounting and moving of optional accessories.

Rod holders, tool holders, tackle trays, cutting boards, drink holders—simply tighten or loosen the bolt and wing nut to move your accessories anywhere along the gunnels. See your local TRACKER dealer for availability. Standard on all TRACKER boats, excluding BASS TRACKER® Classic and Topper riveted jons.



The cutting board is easy to install or detach and it cleans easily after messy jobs.



**TACKLE TRAY** Store tackle trays for easy access to your favorite lures,



3- OR 4-ROD HOLDER Easily holds rods above deck for quick access when you reach your fishing hole.



**ROD HOLDER** Locks down 1 rod for trolling or traveling. Easily adjustable for casting or spinning rods.



Keep a cold beverage nearby for hydration—or even coffee or hot chocolate on cold mornings.



**TOOL HOLDER** Keeps pliers, hook-outs, knives, terminal tackle and more within reach anywhere in the boat.

## **FREIGHT & PREP**

The prices in this brochure are listed "plus freight & prep." Freight charges are the cost of shipping the boat from the factory to the dealer. TRACKER uses zoned freight rates that reflect the costs of shipping boats to each geographic area, or zone, in North America. Prep charges cover the costs the dealer incurs for labor and supplies necessary to complete a pre-delivery inspection and prepare the boat for delivery to the customer. Freight and prep charges are set by the factory and added to the price of boats shown in this brochure and on our websites, based on the dealer location selected by the customer. Not all VERSATRACK® accessories fit all models. See your dealer for details

			Zone 3	Zone 4	
Model	Zone 1	Zone 2	(Canada)	(Alaska)	Prep
CLASSIC XL, PF16, P160, P170, PT175, PT190, PT195, GV-16L, SGV-16	\$625	\$725	\$1,050	\$3,250	\$375
PGV16, PGV165 PGV-175	\$925	\$975	\$1,200	\$4,250	\$375
TV18, TV19	\$1,100	\$1,150	\$1,350	\$5,000	\$375

#### **CUSTOM-CRAFTED & MATCHED TO YOUR BOAT.**

TRACKER® factory-fit boat covers are custom-crafted for each model, ensuring a perfect, protective fit whether you're trailering your boat to the lake or storing it for the winter. The TRACKER boat covers are designed to protect your boat from the elements for years to come. Our custom Mod V and Deep V covers are crafted of ClimaShield® Plus, a 7.5-oz., 600-denier, solution-dyed polyester that's water-resistant and breathable to allow moisture to escape.







Get out of the sun and into the shade of a custommatched TRACKER Bimini top. In addition to being exceptionally long lasting, these tops are quick to put up and pull down.



#### STAND-UP CONVERTIBLE TOP

Protect yourself and your passengers from the elements with a stand-up convertible top. Roomy enough for easy movement in the cockpit. Available for all WT and Combo models.



#### **FULL ENCLOSURE**

Custom fit for the bow of WT and Combo models, these heavy-duty covers prevent water and spray from overtopping the bow and entering the cockpit.

Covers may differ from those shown. Boats shown may be from previous model years. See your authorized TRACKER dealer or call 855.580.0755 for more information.

#### BASS TRACKER® CLASSIC XL

MAX. HP MAX. PERSON CAP.

<b>16' 8</b> "	<b>6' 5</b> " (1.98 m)		<b>50</b>	3/	<b>555</b>	lbs.
(5.12 m)	(1.98 m)			(251	L.74 kg)	
Bottom width		4'6	6" (1.40 m)			
Transom heigh	t	22	.5" (57.15 cm)			
Deadrise at boy	v/transom	13	°/6°			
Average dry we	ight	78	0 lbs. (383.80 l	kg)		
Average packag	ge weight	1,7	705 lbs. (773.3	8 kg)		
Package height		6' (	(1.83 m)			
Package width		6'8	8" (2.07 m)			-4
Storage length		20	' 1" (6.13 m)			1

#### **FEATURES**

#### COMFORT, CONVENIENCE & PEACE OF MIND

- Backed by the TRACKER® PROMISE & limited lifetime hull warranty NMMA® certified
- Flotation meets or exceeds NMMA® & U.S.C.G. requirements
- Bow & stern eyes

 4 cleats · Motor-stop safety lanyard, fire extinguisher, horn & paddle

#### LIVEWELL SYSTEMS

- 9-gal. (34.07 L) aerated livewell molded into front of console
- 500 GPH (1,892.71 LPH) aerator/fill pump
- Molded 1-piece construction w/rounded corners for easy cleanup & to protect your catch

#### TROLLING MOTOR

- Minn Kota® Edge 12V, 45-lb. (20.41 kg) thrust, 45" (1.14 m) shaft, foot-control trolling motor
- Thru-bolted trolling motor mount for durability CONSOLE
- · Lowrance® HOOK-3x color fishfinder w/transducer
- Sport steering wheel
- Single-cable, no-feedback rotary steering
- · 1-piece rotomolded console w/tinted windscreen, drink holder, 12V outlet & integrated livewell
- Midnight Lazer switch panel
- Mercury® control box
- Navigation lights, aerator & bilge switches

#### INTERIOR

- Elevated bow & aft casting decks w/storage below bow deck 2 pedestal seat base locations
- 100% composite fishing seats w/contoured hinges & snap-off
- · 2 folding fishing seats
- Driver & passenger seats w/storage below Port side rod holders w/organizer for 4 rods to 7' (2.13 m)
- Aft deck storage
- · 16-oz. (.45 kg) marine-grade, fishing-friendly carpet throughout PERFORMANCE

#### Pressed-in keel & strakes for optimal performance

- Factory-matched, performance-tested aluminum propeller
- **CONSTRUCTION & EXTERIOR**
- NEW color: DIAMOND COAT™ Black Diamond or Royal Red gunnels & sides w/Starlite Gray bottom
- DIAMOND COAT™ finish features industry-exclusive powder coat
- & clearcoat for brilliant durability
- NEW graphics
- Rugged, all-welded, 1-piece aluminum hull w/pressed-in strakes
- & chines for structural strength & handling Robotically welded, all-aluminum box-beam transom w/corner
- braces welded in to unitize & strengthen the hull
- Welded-in longitudinal stringer system for full-length support
- along the running surface
- · Expanding foam injected into hull cavities for added hull
- stiffening, flotation & a quieter ride
- 2" (5.08 cm), heavy-duty extruded 1-piece gunnel for structural
- strength & rigidity Pressure-treated floor & decks w/limited lifetime warranty
- Flush-mount, carpeted, all-aluminum compartment lids for structural rigidity, tight fit & long-term durability

#### FI FCTRICAL

- 500 GPH (1,892.71 LPH) bilge pump
- Bow & console courtesy lights Stowable navigation lights w/NEW LED courtesy light at bow
- 2 battery trays
- Interstate® batteries: 1 cranking & 1 trolling
- · 12V trolling motor harness & receptacle
- Wiring system wrapped in abrasion-resistant protective conduit

#### PANFISH™ 16

	- 4
FUEL CAP.	LE
<b>6 gal.</b> (22.71 L)	(4.
	В
516	Tr
	_

MAX. WEIGHT CAP.

1.025 lbs.

(464.93 kg)

MERCURY® MOTOR OPTIONS FST SPEED MPH

· Pivot-up locking jack w/swivel wheel

Carpeted bunks to protect hull

Submersible LED lighting

**OPTIONS** 

· Brake upgrade.

Custom, single-axle trailer w/GALVASHIELD® Impact

13" (33.02 cm) chrome wheels w/matching hub covers

Super Lube hubs for quick & complete hub lubrication

Heavy-duty winch w/nylon strap & bow safety strap

· Space-saving swing-away tongue to reduce storage length

Outboard motor support to reduce hull & transom stress while

Nylon tie-down straps (supplied w/boat package) & safety cables

For complete list of features, options and specs, visit TRACKERBOATS, COM

Option price shown does not include freight & dealer installation

Heavy-duty upright load guides for easy, centered loading

30-32

30-35

\$10,995

\$11,390

40 ELPT 4STR

\*Plus freight and prep

50 ELPT 4STR

TRAIL FR

3ottom width	4' (1.22 m)
Transom height	21.4" (54.36 cm)
Deadrise at bow/transom	13°/6°
Average dry weight	766 lbs. (347.45 kg)
Average package weight	1,495 lbs. (678.12 kg)
Package height	5' 8" (1.73 m)
Package width	6' 1" (1.85 m)
Storage length	20'7" (6.27 m)

#### **FEATURES**

#### COMFORT, CONVENIENCE & PEACE OF MIND

- · Backed by the TRACKER® PROMISE & limited lifetime hull warranty
- NMMA® certified · Flotation meets or exceeds NMMA® & U.S.C.G. requirements
- · Easy-fill EPA-compliant fuel tank system Bow & stern eyes
- 4 cleats
- · 3 drink holders
- · Motor-stop safety lanyard, fire extinguisher, horn & paddle
- LIVEWELL SYSTEMS · 14-gal. (53.0 L) aerated livewell w/cushion-top seat
- Removable bait bucket
- 500 GPH (1,892.71 LPH) aerator/fill pump
- Molded 1-piece construction w/rounded corners for easy cleanup
- & to protect your catch

#### TROLLING MOTOR Minn Kota® Edge 12V, 45-lb. (20.41 kg) thrust, 45" (1.14 m) shaft,

- foot-control trolling motor Thru-bolted trolling motor mount for durability

#### CONSOLE

- Lowrance® HOOK² 4x swivel color fishfinder w/transducer ..\$515 • Stick steering for precise maneuverability
- \$445 Mercury® control box · Fuse-protected control center w/horn navigation lights, bilge,
  - aerator, 12V outlet & fuel gauge INTERIOR Elevated bow & aft casting decks w/storage below bow deck
  - · 100% composite fishing seats w/contoured hinges & snap-off 2 folding fishing chairs w/molded frames for close-to-the-action
  - floor-level fishing Deep, molded dry storage boxes below each seat
  - · Seating for 2 on midship cushion-top livewell
  - · 2 top-loading carpeted rod/gear lockers-7' (2.13 m) port, 7' (2.13 m) starboard
  - Exclusive VERSATRACK® accessory-mounting channel in gunnels · 16-oz. (.45 kg) marine-grade, fishing-friendly carpet throughout

#### · Interior color w/dark Gray tones PERFORMANCE

- · Pressed-in keel & strakes for optimal performance
- · Factory-matched, performance-tested propeller

#### **CONSTRUCTION & EXTERIOR**

- Color: DIAMOND COAT™ TRACKER® Black gunnels & sides w/
- Starlite Grav bottom DIAMOND COAT™ finish features industry-exclusive powder coat
- & clearcoat for brilliant durability Rugged, all-welded, 1-piece aluminum hull w/pressed-in strakes
- & chines for structural strength & handling Robotically welded, all-aluminum box-beam transom w/corner
- braces welded in to unitize & strengthen the hull
- Welded-in longitudinal stringer system for full-length support along the running surface
- · Expanding foam injected into hull cavities for added hull stiffening, flotation & a quieter ride
- 3" (7.62 cm), heavy-duty extruded 1-piece gunnels for structural strength & rigidity
- Pressure-treated floor & decks w/limited lifetime warranty · All compartment lids are flush-mount, carpeted & all-aluminum for structural rigidity, tight fit & long-term durability
- ELECTRICAL 500 GPH (1,892.71 LPH) bilge pump
- Stowable navigation lights w/NEW LED courtesy light at bow
- 2 battery trays
- Interstate® batteries: 1 cranking & 1 trolling
- 12V trolling motor harness & receptacle
- Wiring system wrapped in abrasion-resistant protective conduit

<b>5' 2"</b> 93 m)	<b>5' 10"</b> (1.78 m)	4	40	(2	1/465 10.92 kg)	lbs.
ttom width		4' (1.	22 m)			
ansom heigh	t	21.4'	(54.36 cm)			
adrise at bov	<i>พ</i> /transom	13°/6				
erage dry we	eight	766 l	bs. (347.45 k	kg)		-
erage packa	ge weight	1,495	lbs. (678.12	kg)		488
rckage height	t .	5'8"	(1.73 m)			20-15

MAX. HP MAX. PERSON CAP.



MAX. WEIGHT CAP.

**880** lbs.

(399.16 kg)

FUEL CAP.

(43.15 L)

11.4 gal.

\$10,915

\$11,795

\$12,735

\$14,035

#### MERCURY® MOTOR OPTIONS EST. SPEED MPH 9 9 FLPT 4STR CT ProKicker 20 FLPT 4STR 22-24

40 ELPT 4STR \*Plus freight and prep

#### TRAILER

25 ELPT 4STR

- Custom, single-axle trailer w/GALVASHIELD® Impact
- Silver Metallic powder-coat wheels w/13" (33.02 cm) radial tires Super Lube hubs for quick & complete hub lubrication

24-26

30-33

- Pivot-up locking jack w/swivel wheel
- Heavy-duty winch w/nylon strap & bow safety strap
- · Outboard motor support to reduce hull & transom stress while
- Heavy-duty upright load guides for easy, centered loading
- · Carpeted bunks to protect hull
- Submersible LED lighting
- Nylon tie-down straps (supplied w/boat package) & safety cables

#### OPTIONS

, iioi	
VERSATRACK® accessories	\$35-\$95
Vinyl floor & decks	\$250
Strap cover—Charcoal	\$395
Brake upgrade	\$445

For complete list of features, options and specs, visit TRACKERBOATS.COM Option price shown does not include freight & dealer installation

#### PRO 160°

LENGTH

(4.93 m)	(1.78 m)	40	(176
,	(1.70111)	1	(T16
Bottom width		4' (1.22 m)	
Transom heigh	t	21.4" (54.36 cm)	)
Deadrise at boy	v/transom	13°/6°	
Average dry we	ight	719 lbs. (326.13	kg)
Average packag	ge weight	1,415 lbs. (641.83	3 kg)
Package height		5' 8" (1.73 m)	
Package width		6' 1" (1.85 m)	
Storage length		20'7" (6.27 m)	

#### **FEATURES** COMFORT, CONVENIENCE & PEACE OF MIND

- · Backed by the TRACKER® PROMISE & limited lifetime hull warranty
- NMMA® certified Flotation meets or exceeds NMMA® & U.S.C.G. requirements • Bow & stern eyes
- 4 cleats, motor-stop safety lanyard, fire extinguisher, horn & paddle

#### LIVEWELL SYSTEMS • 9-gal. (34.07 L) aerated livewell molded into front of console

• 500 GPH (1,892.71 LPH) aerator/fill pump Molded 1-piece construction w/rounded corners for easy

#### cleanup & to protect your catch TROLLING MOTOR

- Minn Kota® Edge 12V, 45-lb. (20.41 kg) thrust, 45" (1.14 m) shaft, foot-control trolling moto
- Thru-bolted trolling motor mount for durability

#### CONSOLE

- Lowrance® HOOK2 4x swivel color fishfinder w/transducer
- · Sport steering wheel
- Single-cable, no-feedback rotary steering 1-piece rotomolded console w/tinted windscreen, drink holder,
- 12V outlet & integrated livewell Speedometer & tachometer
- Midnight Lazer switch panel
- Mercury® control box
- · Navigation lights, aerator & bilge switches Charcoal console color

- · Elevated bow & aft casting decks w/storage below
- 2 pedestal seat base locations 100% composite fishing seats w/contoured hinges & snap-off
- 2 folding fishing seats • Port side rod holders w/organizer for 4 rods to 7' (2.13 m)
- · Driver & passenger seats w/storage below passenger seat Exclusive VERSATRACK® accessory-mounting channel in
- 16-oz. (.45 kg) marine-grade, fishing-friendly carpet throughout • Interior color w/dark Gray tones

#### PERFORMANCE

· Pressed-in keel & strakes for optimal performance

#### · Factory-matched, performance-tested propeller **CONSTRUCTION & EXTERIOR**

- Color: DIAMOND COAT™ Starlite Red gunnels & sides w/Starlite Gray bottom
- DIAMOND COAT™ finish features industry-exclusive powder
- coat & clearcoat for brilliant durability Rugged, all-welded, 1-piece aluminum hull w/pressed-in strakes & chines for structural strength & handling
- · Robotically welded, all-aluminum box-beam transom w/corner braces welded in to unitize & strengthen the hull Welded-in longitudinal stringer system for full-length support
- along the running surface Expanding foam injected into hull cavities for added hull
- stiffening, flotation & a quieter ride • 3" (7.62 cm), heavy-duty extruded 1-piece gunnels for
- structural strength & rigidity Pressure-treated floor & decks w/limited lifetime warranty

All compartment lids are flush-mount, carpeted & all-aluminum

#### for structural rigidity, tight fit & long-term durability

2 battery trays

- 500 GPH (1,892.71 LPH) bilge pump · Bow & console courtesy lights
- Stowable navigation lights w/NEW LED courtesy light at bow
- Interstate® batteries: 1 cranking & 1 trolling
- 12V trolling motor harness & receptacle · Wiring system wrapped in abrasion-resistant protective conduit



MAX. HP MAX. PERSON CAP.

#### MERCURY® MOTOR OPTIONS EST. SPEED MPH PRICE 9.9 ELPT 4STR CT ProKicker \$9,875 20 ELPT 4STR 22-24 \$10,755 25 ELPT 4STR 22-26 \$11,695

30-32

\$12,995

MAX. WEIGHT CAP.

FUEL CAP.

#### \*Plus freight and prep

#### TRAILER

· Brake upgrade ..

40 ELPT 4STR

- Custom, single-axle trailer w/GALVASHIELD® Impact
- Silver Metallic powder-coat wheels w/13" (33.02 cm) radial tires Super Lube hubs for quick & complete hub lubrication
- · Pivot-up locking jack w/swivel wheel
- Heavy-duty winch w/nylon strap & bow safety strap Outboard motor support to reduce hull & transom stress while
- · Heavy-duty upright load guides for easy, centered loading
- · Carpeted bunks to protect hull
- Submersible LED lighting Nylon tie-down straps (supplied w/boat package) & safety cables

#### **OPTIONS**

- VFRSATRACK® accessories Vinvl floor & decks. .\$250 Rope Ratchet cover—Charcoal
- For complete list of features, options and specs, visit TRACKERBOATS,COM Option price shown does not include freight & dealer installation

#### PRO 170 LENGTH BEAM 6' 5'

16' 8" **50** 4/555 lbs.  $(5.08 \, \text{m})$ (1.96 m) (251.74 kg) 4' 6" (1.37 m) Bottom width 22.5" (57.15 cm) Transom height Deadrise at bow/transom 13°/6° 878 lbs. (398.54 kg) Average dry weight Average package weight 1,836 lbs. (832.80 kg) 6' (1.83 m) Package height Package width 6'10" (2.08 m) 20' 1" (6.12 m) Storage length

MAX. HP

MAX. PERSON CAP.

COMFORT, CONVENIENCE & PEACE OF MIND · Backed by the TRACKER® PROMISE & limited lifetime hull

Flotation meets or exceeds NMMA® & U.S.C.G. requirements

LIVEWELL SYSTEMS

**FEATURES** 

warranty

- · Easy-fill EPA-compliant fuel tank system Bow & stern eyes 4 cleats
- Bow 15-gal. (56.78 L) aerated livewell w/bait bucket holder & standpipe overfloy
- 500 GPH (1,892.71 LPH) aerator/fill pump Molded 1-piece construction w/rounded corners for easy cleanup & to protect your catch

Motor-stop safety lanyard, fire extinguisher, horn & paddle

#### TROLLING MOTOR Minn Kota® Edge 12V, 45-lb. (20.41 kg) thrust, 45" (1.14 m) shaft,

- Thru-bolted trolling motor mount for durability CONSOLE
- Lowrance® HOOK<sup>2</sup> 4x swivel color fishfinder w/transducer Sport steering wheel
- Single-cable, no-feedback rotary steering Sleek, 1-piece rotomolded console w/more leg room, NEW open storage compartment, NEW tinted windscreen, built-in drink
- holder, 12V outlet & NEW mobile phone holder & bungee cord Speedometer, tachometer & fuel gauge
- Toggle switches Mercury® control box Charcoal console color

foot-control trolling motor

- INTERIOR Elevated bow & aft casting decks w/storage below (lockable)
- storage aft) 2 pedestal seat base locations
- 100% composite fishing seats w/contoured hinges & snap-off
- · 2 folding fishing seats
- Lockable port rod box for rods up to 7' 6" (2.29 m) · Driver & passenger seats w/storage below passenger seat · Exclusive VERSATRACK® accessory-mounting channel in gunnels

#### · 16-oz. (.45 kg) marine-grade, fishing-friendly carpet throughout Interior color w/dark Gray tones

- PERFORMANCE Pressed-in keel & strakes for optimal performance · Factory-matched, performance-tested propeller
- CONSTRUCTION & EXTERIOR Color: DIAMOND COAT™ Starlite Blue or Starlite Red gunnels & sides w/Starlite Gray bottom
- DIAMOND COAT™ finish features industry-exclusive powder coat & clearcoat for brilliant durability Rugged, all-welded, 1-piece aluminum hull w/pressed-in strakes
- & chines for structural strength & handling · All-welded .100 aluminum hull
- braces welded in to unitize & strengthen the hull · Welded-in longitudinal stringer system for full-length support along the running surface

Robotically welded, all-aluminum box-beam transom w/corner

- Expanding foam injected into hull cavities for added hull stiffening, flotation & a quieter ride • 3" (7.62 cm), heavy-duty extruded 1-piece gunnels for structural strength & rigidity
- Pressure-treated floor & decks w/limited lifetime warranty All compartment lids are flush-mount, carpeted & all-aluminum for structural rigidity, tight fit & long-term durability

1		0
MERCURY® MOTOR OPTIONS	EST. SPEED MPH	PRICE
9.9 ELPT 4STR CT ProKicker	-	\$11,575

MAX. WEIGHT CAP.

980 lbs.

(398.25 kg)

FUEL CAP.

(43.15 L

11.4 gal.

MERCURY® MOTOR OPTIONS	EST. SPEED MPH	PRICE
9.9 ELPT 4STR CT ProKicker	-	\$11,575
20 ELPT 4STR	17-22	\$12,455
25 ELPT 4STR	24-25	\$13,395
40 ELPT 4STR	27-32	\$14,695
40 Jet ELPT 4STR	27-29	\$14,905
50 ELPT 4STR *Plus freight and prep	30–35	\$15,395

#### ELECTRICAL 500 GPH (1,892.71 LPH) bilge pump Bow & console courtesy lights

- Stowable navigation lights w/NEW LED courtesy light at bow 2 battery travs
- · Interstate® batteries: 1 cranking & 1 trolling 12V trolling motor harness & receptacle
- Wiring system wrapped in abrasion-resistant protective conduit TRAILER
- Custom, single-axle trailer w/GALVASHIELD® Impact Silver Metallic powder-coat wheels w/13" (33.02 cm) radial tires
- Space-saving swing-away tongue to reduce storage length · Pivot-up locking jack w/swivel wheel
- Heavy-duty winch w/nylon strap & bow safety strap · Outboard motor support to reduce hull & transom stress while
- Heavy-duty upright load guides for easy, centered loading
- Carpeted bunks to protect hull Submersible LED lighting

Super Lube hubs for quick & complete hub lubrication

#### Nylon tie-down straps (supplied w/boat package) & safety cables

UP I IUNS	
VERSATRACK® accessories	\$35-95
Vinyl floor & decks	\$250
Rope Ratchet cover—Charcoal	\$495
Brake upgrade	\$445

For complete list of features, options and specs, visit TRACKERBOATS.COM Option price shown does not include freight & dealer installation

TRACKERBOATS.COM

#### PRO TEAM 175 TXW

BEAM

(251.74 kg) Bottom width 5' (1.52 m) 22.25" (56.52 cm) Transom height Deadrise at bow/transom 16°/10' Average dry weight 1,050 lbs. (476.27 kg) Average package weight 2,233 lbs. (1,012.87 kg) Package height 6' 4" (1.93 m) Package width 7'6" (2.29 m) 20' 3" (6.17 m) Storage length

MAX. HP

MAX. PERSON CAP.

4/555 lbs.

#### **FEATURES** COMFORT, CONVENIENCE & PEACE OF MIND

- · Backed by the TRACKER® PROMISE & limited lifetime hull warranty
- NMMA® certified
- Flotation meets or exceeds NMMA® & U.S.C.G. requirements
- Easy-fill EPA-compliant fuel tank system
- Bow & stern eves 4 cleats
- · 4 drink holders-2 on bow deck, 2 in bow tackle storage
- 2 floor-mounted drink holder Motor-stop safety lanyard, fire extinguisher, horn & paddle
- LIVEWELL SYSTEMS Aft 21-gal. (79.49 L) aerated livewell w/divider, timer, recirculator,
- pump-out system & oversized overflow drain
- 500 GPH (1,892.71 LPH) aerator/fill pump & 500 GPH
- (1,892.71 LPH) recirculating pump w/times Molded 1-piece construction w/rounded corners for easy cleanup
- & to protect your catch
- Minn Kota® Edge 12V, 45-lb. (20.41 kg) thrust, 45" (1.14 m) shaft, foot-control trolling motor
- Able to accept 2nd trolling motor battery & up to a 24V trolling motor w/circuit breaker change (dealer installed
- Trolling motor pedal recess w/tool holder & drink holder
- Thru-bolted trolling motor mount for durability CONSOLE
- Lowrance® HOOK<sup>2</sup> 5 Combo fishfinder w/SplitShot™ transducer Soft touch sport steering wheel
- Single-cable, no-feedback rotary steering
- · 1-piece rotomolded console w/tinted windscreen & phone holder
- Multifunction speedometer/fuel gauge & tachometer/trim gauge Voltmeter & water pressure gauge
- Silver switch panels
- Mercury® control box
- INTERIOR

#### · Tournament-style 32-sq.-ft. (2.97-sq.-m) elevated bow deck

- w/oversized dual rod boxes & center tackle organizer 2 pedestal seat base locations
- Composite fishing seats w/contoured hinges & snap-off cushions
- · 2 folding fishing seats
- · Bow center tackle organizers & tool/tackle holder
- Port & starboard rod storage w/larger lids & rod organizers
- w/tubes-16 total rods up to 8' (2.44 m) casting/7' (2.13 m) spinning
- Bow storage ventilation to reduce con
- 30-at. (28.39 L) step cooler, box & lid
- · 3-across cockpit seating w/storage below center Removable center cushion w/back bolster
- Elevated aft casting deck
- 2 aft molded storage boxes each hold three 3700 tackle boxes
- Exclusive VERSATRACK® accessory-mounting channel in gunnels
- Rod hold-down strap
- 16-oz. (.45 kg) marine-grade, fishing-friendly carpet throughout T-handle locks on all lockable compartments
- PERFORMANCE

GUARANTEE™

- POWER-TRAC™ offset transom for fast holeshot & top performance REVOLUTION™ variable-deadrise hull w/SMOOTH RIDE
- Factory-matched, performance-tested propeller

#### **CONSTRUCTION & EXTERIOR**

- Color: DIAMOND COAT™ Starlite Red or TRACKER® Black gunnels & sides w/Starlite Gray bottom
- & clearcoat for brilliant durability
- Rugged, all-welded, 1-piece aluminum hull w/pressed-in strakes & chines for structural strength & handling
- All-welded .100 aluminum hull Robotically welded, all-aluminum box-beam transom w/corner
- braces welded in to unitize & strengthen the hull
- Welded-in longitudinal stringer system for full-length support

**17'7** 

Bottom width	5' (1.52 m)
Transom height	22.25" (56.52 cm)
Deadrise at bow/transom	16°/10°
Average dry weight	970 lbs. (439.99 kg)
Average package weight	2,153 lbs. (976.58 k
Package height	6' 2" (1.88 m)
Package width	7' 6" (2.29 m)
Storage length	20' 3" (6.17 m)



#### Backed by the TRACKER® PROMISE & limited lifetime hull

- NMMA® certified
- \$20,195

PRICE

\$14,475

\$15,355

\$18,595

FUEL CAP.

(81.39 L)

**21.5** gal

· Expanding foam injected into hull cavities for added hull

EST. SPEED MPH

35-37

40-41

stiffening, flotation & a quieter ride · 4" (10.16 cm) extruded 1-piece gunnels w/rub rail insert for

MERCURY® MOTOR OPTIONS

20 ELPT 4STR

60 ELPT 4STR

75 ELPT 4STR

\*Plus freight and prep

9.9 ELPT 4STR CT ProKicker

- structural strength, rigidity & side protection
- Pressure-treated floor & decks w/limited lifetime warranty · All compartment lids are flush-mount, carpeted & all-aluminum
- for structural rigidity, tight fit & long-term durability Weather-resistant lid design w/rubber molding for drier gear

MAX. WEIGHT CAP.

**1.100** lbs.

(498.95 kg)

- 500 GPH (1,892.71 LPH) bilge pump Bow & console courtesy light
- Stowable navigation lights w/NEW LED courtesy light at bow 2 battery trays
- · 2-bank battery charger
- Interstate® batteries: 1 cranking & 1 trolling
- · 12V trolling motor harness & receptacle Bow panel w/trolling motor receptacle & motor tilt switch
- · Wiring system wrapped in abrasion-resistant protective conduit
- · Custom, single-axle trailer w/GALVASHIELD® Impact
- Chrome wheels & matching hub covers w/13" (33.02 cm) radial tires
- Super Lube hubs for quick & complete hub lubrication
- · Space-saving swing-away tongue to reduce storage length
- Pivot-up locking jack w/swivel wheel
- · Heavy-duty winch w/nylon strap & bow safety strap
- · Outboard support to reduce hull & transom stress while towing Heavy-duty upright load guides for easy, centered loading
- · Carpeted bunks & fender boards to protect hull
- Submersible LED lighting
- Nylon tie-down straps (supplied w/boat package) & safety cables
- Tannanani Lallani 60 FLPT 4STR 35-37 \$20 595 75 ELPT 4STR 40-41 \$22,195
- \*Plus freight and prep
- Bow Lowrance® HOOK2 5 Combo swivel color fishfinder
- w/SplitShot™ transducer & GPS Console Lowrance® HOOK2 5 Combo swivel color fishfinder
- w/TripleShot™ transducer & GPS
- ournament soft touch sport steering wheel
- Minn Kota® Maxxum® 24V, 70-lb. (31.75 kg) thrust, 52" (1.32 m)
- shaft, foot-control trolling motor
- 3-bank battery charger & 3 battery trays Interstate® batteries: 1 cranking & 2 trolling
- 24V trolling motor harness & receptacle
- Upgraded trailer w/custom aluminum wheels, full-size matching
- spare, 13" (33.02 cm) radial tires & bow boarding steps/safety handle Color: DIAMOND COAT™ Starlite Red or TRACKER® White

#### **OPTIONS**

- Removable port console ... \$30-\$95 VERSATRACK® accessories . DIAMOND COAT™ finish features industry-exclusive powder coat Vinyl floor & decks. . \$15-\$28 Seat mounts & posts Bike seat ...
  - Rope ratchet cover for one console—Charcoal.

Option price shown does not include freight & dealer installation

- Rope ratchet cover for dual consoles—Charcoal Brake upgrade .
- . \$445 For complete list of features, options and specs, visit TRACKERBOATS.COM

MAX. HP	MAX. PERSON CAP.
75	<b>4/560</b> lbs. (254.01 kg)

MAX. WEIGHT CAP. **1,090** lbs.

FUEL CAP.

**21.5** gal.



#### **FEATURES**

#### COMFORT, CONVENIENCE & PEACE OF MIND

- warranty

· Bow & stern eves

- Flotation meets or exceeds NMMA® & U.S.C.G. requirements Easy-fill EPA-compliant fuel tank system
- 4 cleats · Motor-stop safety lanyard, fire extinguisher, horn & paddle
  - LIVEWELL SYSTEMS • Bow 15-gal. (56.78 L) aerated livewell w/removable bait bucket
  - & timer · Bow livewell accepts a minnow bucket
  - Aft 21-gal. (79.49 L) aerated livewell w/timer
  - Two 500 GPH (1.892 71 LPH) aerator/fill numns
  - Molded 1-piece construction w/rounded corners for easy cleanup & to protect your catch

#### TROLLING MOTOR Minn Kota® Edge 12V, 45-lb. (20.41 kg) thrust, 45" (1.14 m) shaft,

- foot-control trolling motor • Thru-bolted trolling motor mount for durability
- CONSOLE
- Lowrance® HOOK<sup>2</sup> 5 Combo fishfinder w/SplitShot™ transducer Soft touch sport steering wheel
- Single-cable no-feedback rotary steering
- 1-piece rotomolded console w/tinted windscreen & phone holder
- Multifunction speedometer/fuel gauge & tachometer/trim gauge Voltmeter & water pressure gauge
- Silver switch panels

#### Mercury® control hox INTERIOR

- Tournament-style 31-sq.-ft. (2.88-sq.-m) recessed bow deck w/oversized dual rod boxes & center tackle organizer
- 6 pedestal seat base locations
- 2 cocknit floor-level fishing seat bases
- · Large elevated aft deck fishing position Composite fishing seats w/contoured hinges & snap-off cushions
- 2 folding fishing seats
- Bow port & starboard small-item/tackle travs w/drink holders Bow center storage box
- Port & starboard rod storage w/rod organizers & tubes—10 total rods up to 7' (2.13 m)
- Bow storage ventilation to reduce condensation Driver & passenger seats w/molded dry storage boxes below
- Elevated aft casting deck
- 2 aft molded storage boxes each hold three 3700 tackle boxes. Exclusive VERSATRACK® accessory-mounting channel in gunnels
- 16-oz. (.45 kg) marine-grade, fishing-friendly carpet throughout

#### T-handle locks on all lockable compartment PERFORMANCE

- POWER-TRAC™ offset transom for fast holeshot & top performance REVOLUTION™ variable-deadrise hull w/SMOOTH RIDE
- GUARANTEE" · Factory-matched, performance-tested propeller
- CONSTRUCTION & EXTERIOR Color: DIAMOND COAT™ Starlite Blue or Starlite Charcoal gunnels
- & sides w/Starlite Grav bottom DIAMOND COAT™ finish features industry-exclusive powder coat & clearcoat for brilliant durability Rugged all-welded 1-niece aluminum hull w/nressed-in strakes
- & chines for structural strength & handling All-welded 100 aluminum hull
- Robotically welded, all-aluminum box-beam transom w/corner braces welded in to unitize & strengthen the hull
- Welded-in longitudinal stringer system for full-length support

#### MERCURY® MOTOR OPTIONS EST. SPEED MPH PRICE 9.9 ELPT 4STR CT ProKicker \$14,475 25 ELPT 4STR 23-25 \$16,295 60 ELPT 4STR \$18,595 35-37 75 ELPT 4STR 40-41 \$20,195

Expanding foam injected into hull cavities for added hull stiffening, flotation & a quieter ride

- 4" (10.16 cm) extruded 1-piece gunnels w/rub rail insert for structural strength, rigidity & side protection
- · Pressure-treated floor & decks w/limited lifetime warranty All compartment lids are flush-mount, carpeted & all-aluminum for structural rigidity, tight fit & long-term durability Weather-resistant lid design w/rubber molding for drier gear
- FI FCTRICAL • 500 GPH (1,892.71 LPH) bilge pump
- · Bow & console courtesy lights Stowable navigation lights w/NEW LED courtesy light at bow

\*Plus freight and prep

- · 2 battery trays
- · 2-bank battery charges
- Interstate® batteries: 1 cranking & 1 trolling · 12V trolling motor harness & receptacle
- · Bow panel w/trolling motor receptacle & motor tilt switch Wiring system wrapped in abrasion-resistant protective conduit
- Custom, single-axle trailer w/GALVASHIELD® Impact
- Chrome wheels & matching hub covers w/13" (33.02 cm) radial tires Super Lube hubs for quick & complete hub lubrication
- Space-saving swing-away tongue to reduce storage length · Pivot-up locking jack w/swivel wheel
- Heavy-duty winch w/nylon strap & bow safety strap Outboard support to reduce hull & transom stress while towing
- Heavy-duty upright load guides for easy, centered loading · Carpeted bunks & fender boards to protect hull
- Submersible LED lighting

#### Nylon tie-down straps (supplied w/boat package) & safety cables **OPTIONS**

TRAIL FR

VERSATRACK® accessories	\$30-\$95
Vinyl floor & decks	\$250
Seat mounts & posts	
Bike seat	
Rope ratchet cover—Charcoal	\$470
- '	

For complete list of features, ontions and specs, visit TRACKERBOATS.COM Option price shown does not include freight & dealer installation

#### PRO TEAM™ 190 TX

7' 5" **1.250** lbs. 21.5 gal (5.66 m) (260.82 kg) (566.99 kg) (81.39 L) Bottom width 5' (1.52 m) Transom height 22.25" (56.52 cm) Deadrise at bow/transom 16°/10' Average dry weight 1,048 lbs. (475.37 kg) Average package weight 2,327 lbs. (1,055.51 kg) Package height 6' 6" (1.98 m) Package width 7' 6" (2.29 m) 21' 2" (6.45 m) Storage length

MAX. PERSON CAP.

MAX. HP

#### **FEATURES**

- COMFORT, CONVENIENCE & PEACE OF MIND · Backed by the TRACKER® PROMISE & limited lifetime hull warranty
- NMMA® certified Flotation meets or exceeds NMMA® & U.S.C.G. requirements
- · Easy-fill EPA-compliant fuel tank system 4 cleats plus bow & stern eves
- · 4 drink holders-2 on bow deck, 2 in bow tackle storage · 2 floor-mounted drink holders
- · Motor-stop safety lanyard, fire extinguisher, horn & paddle LIVEWELL SYSTEMS
- · Aft 21-gal. (79.49 L) aerated livewell w/divider, timer, recirculator, pump-out system & oversized overflow drain
- 500 GPH (1,892.71 LPH) aerator/fill pump & 500 GPH (1.892.71 LPH) recirculating pump w/timer
- Molded 1-piece construction w/rounded corners for easy cleanup & to protect your catch TROLLING MOTOR
- Minn Kota® Edge 12V, 55-lb. (24.95 kg) thrust, 45" (1.14 m) shaft, foot-control trolling motor
- Able to accept 2nd trolling motor battery & up to a 24V trolling motor w/circuit breaker change (dealer installed

#### Trolling motor pedal recess w/tool holder & drink holder Thru-bolted trolling motor mount for durability

- CONSOLE Lowrance® HOOK<sup>3</sup> 5 Combo fishfinder w/SplitShot™ transducer
- Soft touch sport steering wheel · Single-cable, no-feedback rotary steering
- · 1-piece rotomolded console w/tinted windscreen & phone holder Multifunction speedometer/fuel gauge & tachometer/trim gauge
- · Voltmeter & water pressure gauge Silver switch panels

#### Mercury® control box

- Tournament-style 38-sq.-ft. (3.53-sq.-m) elevated bow deck w/oversized dual rod boxes & center tackle organizer
- 2 pedestal seat base locations Composite fishing seats w/contoured hinges & snap-off cushions · 2 folding fishing seats
- Bow center tackle organizers & tool/tackle holder Port & starboard rod storage w/larger lids & rod organizers w/tubes—16 total rods up to 8' (2.44 m) casting/7' (2.13 m) spinning
- Bow storage ventilation to reduce condensation • 30-qt. (28.39 L) step cooler, box & lid
- 3-across cockpit seating w/storage below center Removable center cushion w/back bolster
- Elevated aft casting deck 2 aft molded storage boxes each hold four 3700 tackle boxes Exclusive VERSATRACK® accessory-mounting channel in gunnels
- Rod hold-down straps
- 16-oz. (.45 kg) marine-grade, fishing-friendly carpet throughout · T-handle locks on all lockable compartment PERFORMANCE
- POWER-TRAC™ offset transom for fast holeshot & top performance REVOLUTION™ variable-deadrise hull w/SMOOTH RIDE GUARANTEE™
- · Factory-matched, performance-tested propelle **CONSTRUCTION & EXTERIOR** Color: DIAMOND COAT™ Starlite Charcoal or TRACKER® Black
- DIAMOND COAT™ finish features industry-exclusive powder coat & clearcoat for brilliant durability Rugged, all-welded, 1-piece aluminum hull w/pressed-in strakes & chines for structural strength & handling
- Robotically welded, all-aluminum box-beam transom w/corner braces welded in to unitize & strengthen the hull Welded-in longitudinal stringer system for full-length support
- Expanding foam injected into hull cavities for added hull

gunnels & sides w/Starlite Gray bottom

All-welded .100 aluminum hull

MERCURY® MOTOR OPTIONS EST, SPEED MPH PRICE 90 ELPT 4STR 43-44 \$21 995

46-47

\*Plus freight and prep stiffening, flotation & a quieter ride

115 Pro XS® 4STR

 4" (10.16 cm) extruded 1-piece gunnels w/rub rail insert for structural strength, rigidity & side protection

MAX. WEIGHT CAP.

FUEL CAP.

\$23,205

- Pressure-treated floor & decks w/limited lifetime warranty All compartment lids are flush-mount, carpeted & all-aluminum
- for structural rigidity, tight fit & long-term durability Weather-resistant lid design w/rubber molding for drier gear ELECTRICAL
- 500 GPH (1,892.71 LPH) bilge pump Bow & console courtesy lights
- Stowable navigation lights w/NEW LED courtesy light at bow 2 battery travs
- 2-bank battery charge Interstate® batteries: 1 cranking & 1 trolling
- · 12V trolling motor harness & receptacle Bow panel w/trolling motor receptacle & motor tilt switch
- Wiring system wrapped in abrasion-resistant protective conduit TRAILER
- Custom, single-axle trailer w/GALVASHIELD® Impact Chrome wheels & matching hub covers w/13" (33.02 cm) radial tires. Super Lube hubs for quick & complete hub lubrication.
- Space-saving swing-away tongue to reduce storage length · Pivot-up locking jack w/swivel wheel Heavy-duty winch w/nylon stran & how safety stran
- Extended rear diamond-plate step pads to access boat while on
- Outboard support to reduce hull & transom stress while towing · Heavy-duty upright load guides for easy, centered loading

Carneted bunks & fender boards to protect hull

- Submersible LED lighting Nylon tie-down straps (supplied w/boat package) & safety cables Tannament Lathlino
- 90 ELPT 4STR 43-44 \$23,395 115 Pro XS® 4STR 46-47 \*Plus freight and prep
- Bow Lowrance® HOOK <sup>2</sup> 5 Combo swivel color fishfinder w/SplitShot™ transducer & GPS
- Console Lowrance® HOOK 5 Combo swivel color fishfinder w/TripleShot™ transducer & GPS Tournament soft touch sport steering wheel
- shaft, foot-control trolling motor 3-bank battery charger
- 3 battery travs Interstate® batteries: 1 cranking & 2 trolling.
- 24V trolling motor harness & receptacle Ungraded trailer w/custom aluminum wheels full-size matching spare, 13" (33.02 cm) radial tires & bow boarding steps/safety handle

Minn Kota® Maxxum® 24V, 70-lb. (31.75 kg) thrust, 52" (1.32 m)

#### Color: DIAMOND COAT™ Starlite Red or TRACKER® White **OPTIONS** Removable port console VERSATRACK® accessories

Brake upgrade .

 Vinvl floor & decks \$250 Power-Pole® mounting kit for Sportsman Series, Pro Series or Blade Series . Seat mounts & posts . \$15-\$28 Bike seat ...

Rone ratchet cover for one console—Charcoal

Rope ratchet cover for dual consoles—Charcoal.

For complete list of features, options and specs, visit TRACKERBOATS.COM Option price shown does not include freight & dealer installation

#### PRO TEAM" 195 TXW

8' 2" 150 4/575 lbs. (5.66 m) (2.49 m) (260.82 kg) Bottom width 5' 6" (1.68 m) Transom height 23" (58.42 cm) Deadrise at bow/transom 16°/10° Average dry weight 1,302 lbs. (590.58 kg) Average package weight 2,628 lbs. (1,192.04 kg) Package height 6' 6" (1.98 m) Package width 8' 2" (2.49 m)

MAX. HP

21' 2" (6.45 m)

MAX. PERSON CAP.

MAX. WEIGHT CAP.

1.250 lbs.

(566.99 kg)

#### **FEATURES**

Storage length

- COMFORT, CONVENIENCE & PEACE OF MIND · Backed by the TRACKER® PROMISE & limited lifetime hull
- NMMA® certified

6 drink holders

TROLLING MOTOR

CONSOLE

INTERIOR

- Flotation meets or exceeds NMMA® & U.S.C.G. requirements
- Easy-fill EPA-compliant fuel tank system 4 cleats plus bow & stern eyes
- · 2 floor-mounted drink holders Motor-stop safety lanyard, fire extinguisher, horn & paddle LIVEWELL SYSTEMS
- · Lighted aft 27-gal. (102.21 L) aerated livewell w/divider, timer, recirculator, pump-out system & dual overflow drain 750 GPH (2,839.06 LPH) aerator/fill pump & 750 GPH
- Molded 1-piece construction w/rounded corners for easy cleanup & to protect your catch

Voltmeter & water pressure gauge

2 pedestal seat base locations

Mercury® control box

(2,839.06 LPH) recirculating pump w/timer

- 12V trolling motor harness & receptacle Minn Kota® Edge 12V, 55-lb. (24.95 kg) thrust, 45" (1.14 m) shaft, foot-control trolling motor
- Able to accept 2nd trolling motor battery & up to a 24V trolling motor w/circuit breaker change (dealer insta Trolling motor pedal recess w/tool holder & drink holder

Multifunction speedometer/fuel gauge & tachometer/trim gauge

Thru-bolted trolling motor mount for durability Super Lube hubs for quick & complete hub lubrication Lowrance® HOOK<sup>3</sup> 5 Combo fishfinder w/SplitShot™ transducer

TRAIL FR

- Soft touch sport steering wheel w/BayStar™ hydraulic tilt steering
- Tournament-style 39-sq.-ft. (3.62-sq.-m) elevated bow deck w/oversized dual rod boxes & center tackle organizer
- Composite fishing seats w/contoured hinges & snap-off cushions 2 folding fishing seats
- Port & starboard rod storage w/larger lids & rod organizers w/tubes-24 total rods up to 9' (2.74 m) casting/8' (2.44 m) spinning Bow storage ventilation to reduce condensation
- 30-qt. (28.39 L) step cooler, box & lid Passenger rod storage & footrest in cockpit w/rod handle organizer & rod holder strap for 6 rods
- 3-across cockpit seating w/storage below center Removable center cushion w/back bolster Elevated aft casting deck w/large deck storage

· 2 aft molded storage boxes each hold six 3700 tackle boxes

Exclusive VERSATRACK® accessory-mounting channel in gunnels Rod hold-down straps

GUARANTEE™

.. \$30-\$95

\$520

**CONSTRUCTION & EXTERIOR** 

T-handle locks on all lockable compartment PERFORMANCE POWER-TRAC™ offset transom for fast holeshot & top performance REVOLUTION™ variable-deadrise hull w/SMOOTH RIDE

• 16-oz. (.45 kg) marine-grade, fishing-friendly carpet throughout

 Color: DIAMOND COAT™ Starlite Red or TRACKER® Black gunnels & sides w/Starlite Gray bottom DIAMOND COAT™ finish features industry-exclusive powder coat

Robotically welded, all-aluminum box-beam transom w/corner

& clearcoat for brilliant durability Rugged, all-welded, 2-piece aluminum hull w/heavy-duty extruded keel & chines for structural strength & handling All-welded .100 aluminum hull

· Factory-matched, performance-tested propeller

braces welded in to unitize & strengthen the hull Welded-in longitudinal stringer system for full-length support Expanding foam injected into hull cavities for added hull

stiffening, flotation & a quieter ride

MERCURY® MOTOR OPTIONS	EST. SPEED MPH	PRICE
115 Pro XS® 4STR	41-51	\$25,795
150 L 4STR	52-60	\$28,385
150 L Pro XS® 4STR	-	\$29,295
*Plus freight and prep		

- 4" (10.16 cm) extruded 1-piece gunnels w/rub rail insert for
- Pressure-treated floor & decks w/limited lifetime warranty · All compartment lids are flush-mount, carpeted & all-aluminum for structural rigidity, tight fit & long-term durability
- 750 GPH (2,839.06 LPH) bilge pump · Bow & console courtesy light
- 2-bank battery charge Interstate® batteries: 1 cranking & 1 trolling w/2 battery trays
- Bow panel w/trolling motor receptacle & motor tilt switch
- Custom, single-axle trailer w/GALVASHIELD® Impact . Chrome wheels & matching hub covers w/13" (33.02 cm) tires
- Space-saving swing-away tongue to reduce storage length Pivot-up locking iack w/swivel wheel
- Extended rear diamond-plate step pads to access boat on trailer
- Carpeted bunks & fender boards to protect hull
- Tammand Lalland
- \$26.805 \$29,395 150 L 4STR 52-60
- \*Plus freight and prep Bow Lowrance® HOOK<sup>2</sup> 5x Combo swivel color fishfinder

Tournament soft touch sport steering wheel

- Console Lowrance® HOOK2 5x Combo swivel color fishfinder w/TripleShot™ & GPS
- trolling motor 3-bank battery charger
- 24V trolling motor harness & receptacle Upgraded trailer w/custom aluminum wheels, full-size matching spare, 13" (33.02 cm) radial tires & bow boarding steps/safety handle Color: DIAMOND COAT™ Starlite Red or TRACKER® White

#### OPTIONS .. \$30-\$95 Power-Pole® mounting kit for Sportsman Series, Pro Series

For complete list of features, options and specs, visit TRACKERBOATS.COM Option price shown does not include freight & dealer installation

.... \$535

... \$250

. \$15-\$28

FUEL CAP.

(113.56 L)

- structural strength, rigidity & side protection
- Weather-resistant lid design w/rubber molding for drier gear ELECTRICAL
- Stowable navigation lights w/**NEW** LED courtesy light at bow
- Wiring system wrapped in abrasion-resistant protective conduit
- Heavy-duty winch w/nylon strap & bow safety strap · 1-piece rotomolded console w/tinted windscreen & phone holder
  - · Outhoard support to reduce hull & transom stress while towing Heavy-duty upright load guides for easy, centered loading
  - Submersible LED lighting Nylon tie-down straps (supplied w/boat package) & safety cables
- 115 Pro XS® 4STR 41-51 Bow center tackle organizers & tool/tackle holder
  - 150 L Pro XS® 4STR \$30,305
  - w/SplitShot™ & GPS
  - Minn Kota® Maxxum® 24V, 70-lb. (31.8 kg) thrust, 52" (1.32 m)

3 battery trays

or Blade Series.

· Seat mounts & posts .

Interstate® batteries: 1 cranking & 2 trolling,

UP I IUNS
Removable port console
VERSATRACK® accessories
Vinyl floor & decks
- Power Pole® mounting kit for Sportsman Series Pro Serie

· Rope ratchet cover for one console—Charcoal. Rope ratchet cover for dual consoles—Charcoal

TRACKERBOATS.COM

Brake upgrade

#### **GUIDE V-16 LAKER DLX T**

LENGTH BEAM (4.88 m) (1.88 m) Bottom width

MAX. HP MAX. PERSON CAP. 4/600 lbs. (272.16 kg)

MAX. WEIGHT CAP. **1.100** lbs. (498.95 kg)

\_

28-31

For complete list of features, options and specs, visit TRACKERBOATS.COM

Option price shown does not include freight & dealer installation

MERCURY® MOTOR OPTIONS EST. SPEED MPH

9.9 ELH 4STR

20 ELH 4STR

25 ELHPT 4STR

40 ELHPT 4STR

**OPTIONS** 

Brake upgrade .

\*Plus freight and prep

VERSATRACK® accessories

| FUEL CAP. 6 gal. (22.71 L)

PRICE

\$9.930

\$10.995

\$12,315

\$13,715

...\$35-\$90

..\$445

5' (1.52 m) 21" (53.34 cm) Transom height Deadrise at bow/transom 12°/8° Average dry weight 708 lbs. (321.14 kg) Average package weight 1,484 lbs. (673.13 kg) Package height 5' 8" (1.73 m) Package width 6' 10" (2.08 m) Storage length 21' 2" (6.45 m)

#### **FEATURES** COMFORT, CONVENIENCE & PEACE OF MIND

· Backed by the TRACKER® PROMISE & limited lifetime hull

 NMMA® certified Flotation meets or exceeds NMMA® & U.S.C.G. requirements

 Bow & stern eyes · 6 cleats including 2 midship cleats

 Motor-stop safety lanyard, fire extinguisher, horn & paddle LIVEWELL SYSTEMS

· Bow 15-gal. (56.78 L) aerated livewell w/bait bucket holder & standpipe overflow

 500 GPH (1,892.71 LPH) aerator/fill pump Molded 1-piece construction w/rounded corners for easy cleanup

& to protect your catch Adjustable aerator heads for maximum water control INTERIOR

#### · Oversized raised bow deck w/port & starboard storage

Bow & cockpit pedestal base locations

Fixed-position driver's chair

 Movable 360°-swivel & lock, folding fishing seat w/sturdy 2-3/8" (6.03 cm) seat pedestal

Carpeted trolling motor deck w/drink holder

Top-loading lockable port side rod box for rods to 7' 6" (2.29 m) Exclusive VERSATRACK® accessory-mounting channel in gunnels

· Low-maintenance commercial-grade, chemical-resistant vinyl floors/decks

#### PERFORMANCE

 Deep deadrise & reversed chines for a smoother, drier ride & better overall performance

 Pressed-in strakes for optimal performance · Factory-matched, performance-tested propeller

#### **CONSTRUCTION & EXTERIOR**

 Color: DIAMOND COAT™ Starlite Charcoal gunnels & sides w/Cool Grav bottom

 DIAMOND COAT™ finish features industry-exclusive powder coat & clearcoat for brilliant durability

All-welded, 2-piece .100 aluminum Deep V hull w/wide beam

& stable bottom for a smoother, drier ride in rough waters Robotically welded, all-aluminum box-beam transom w/corner

braces welded in to unitize & strengthen the hull · Expanding foam injected into hull cavities for added hull

stiffening, flotation & a quieter ride

Pressed-in hull strakes for enhanced performance Reverse chine hull design for drier ride & better handling

Transom motor-mounting plate for increased strength

& durability Welded-in longitudinal stringer system for full-length support

along the running surface

Pressure-treated floor & deck(s) w/limited lifetime warranty All compartment lids are flush-mount, carpeted & all-aluminum

#### for structural rigidity, tight fit & long-term durability

• 500 GPH (1,892.71 LPH) bilge pump

Bow courtesy light

 Stowable navigation lights w/NEW LED courtesy light at bow · 2 battery trays

1 Interstate® cranking battery

· Wiring system wrapped in abrasion-resistant protective conduit

Pre-wired for optional trolling motor

• Custom, single-axle trailer w/GALVASHIELD® Impact

 Silver Metallic powder-coat wheels w/13" (33.02 cm) radial tires Super Lube hubs for quick & complete hub lubrication

Pivot-up locking jack w/swivel wheel

Heavy-duty winch w/nylon strap & bow safety strap

Outboard motor support to reduce hull & transom stress while towing

 Heavy-duty upright load guides for easy, centered loading Carpeted bunks to protect hull

Submersible LED lighting

Nylon tie-down straps (supplied w/boat package) & safety cables

#### SUPER GUIDE™ V-16 SC BEAM

6' 4"

LENGTH

(4.88 m) (1.93 m) (294.84 kg) Bottom width 5' (1.52 m) 21" (53.34 cm) Transom height Deadrise at bow/transom 12°/8° Average dry weight 875 lbs. (396.89 kg) Average package weight 1,773 lbs. (804.22 kg) Package height 5' 10" (1.78 m) Package width 7' (2.39 m)

MAX. HP

21' 9" (6.63 m)

MAX. PERSON CAP.

4/650 lbs.



#### **FEATURES**

COMFORT, CONVENIENCE & PEACE OF MIND · Backed by the TRACKER® PROMISE & limited lifetime hull warranty

 NMMA® certified • Flotation meets or exceeds NMMA® & U.S.C.G. requirements

Storage length

· Bow & stern eyes

· 6 cleats including 2 midship cleats · Motor-stop safety lanyard, fire extinguisher, horn & paddle

LIVEWELL SYSTEMS • Bow 23-gal. (87.06 L), 40" (1.02 m) aerated livewell w/divider,

removable bait bucket, timer, recirculator & pump-out system 500 GPH (1,892.71 LPH) aerator/fill pump

Molded 1-piece construction w/rounded corners for easy cleanup & to protect your catch Adjustable aerator heads for maximum water control

TROLLING MOTOR

 Minn Kota® PowerDrive™ 12V, 42-lb. (19.05 kg) thrust, 54" (1.37 m) shaft, foot-control trolling motor · Thru-bolted trolling motor mount for extra strength

CONSOLE • Lowrance® HOOK<sup>2</sup> 4x swivel color fishfinder w/Bullet transducer

· Single-cable, no-feedback rotary steering · Sleek fiberglass-reinforced console top w/tinted windscreen

& built-in drink holder · Illuminated multifunction tachometer/trim gauge

& speedometer/fuel gauge

Toggle switches

· Black Metallic instrument & switch panel · Mercury® control box

• NEW Charcoal console color

INTERIOR

· Elevated bow & aft fishing decks w/large bow storage lids for easier access

· 6 pedestal seat base locations 1 movable driver/fishing seat w/sliding base adjustment plus 2

movable fishing seats, all w/360°-swivel & lock, folding w/sturdy 2-3/8" (6.03 cm) seat pedestals · Carpeted trolling motor deck w/drink holder

· 2 bow storage compartments

 Starboard below-console storage w/NEW lockable angled footrest • 2 deep top-loading lockable boxes in the cockpit sides for rods/ gear to 8' (2.44 m)

• NEW aft center deck step w/lockable storage · Exclusive VERSATRACK® accessory-mounting channel in gunnels

· Rod hold-down straps • 16-oz. (.45 kg) marine-grade, fishing-friendly carpet on decks

· Low-maintenance commercial-grade, chemical-resistant vinyl cockpit floor

#### PERFORMANCE

• Deep deadrise & reversed chines for a smoother, drier ride & better overall performance

· Pressed-in strakes for optimal performance

Factory-matched, performance-tested propeller

CONSTRUCTION & EXTERIOR • Color: DIAMOND COAT™ Starlite Charcoal or TRACKER® Black gunnels & hull sides w/Starlite Gray bottom

 DIAMOND COAT™ finish features industry-exclusive powder coat & clearcoat for brilliant durability

· NEW graphics

· All-welded, 2-piece .100 aluminum Deep V hull w/wide beam & stable bottom for a smoother, drier ride in rough waters

· Robotically welded, all-aluminum box-beam transom w/corner braces welded in to unitize & strengthen the hull

· Expanding foam injected into hull cavities for added hull stiffening, flotation & a quieter ride

· Pressed-in hull strakes for enhanced performance

· Reverse chine hull design for drier ride & better handling · Transom motor-mounting plate for increased strength

FUEL CAP.

11.4 gal.

MAX. WEIGHT CAP.

**1.155** lbs.

(523.90 kg) (43.15 L)

#### MERCURY® MOTOR OPTIONS EST. SPEED MPH PRICE 25 ELPT 4STR 19-24 \$13,995 40 ELPT 4STR \$15,295 25-29 50 ELPT 4STR 28-32 \$15,995 \*Plus freight and prep

· Welded-in longitudinal stringer system for full-length support

along the running surface

Pressure-treated floor & deck(s) w/limited lifetime warranty · All compartment lids are flush-mount, carpeted & all-aluminum for structural rigidity, tight fit & long-term durability

**ELECTRICAL** · 500 GPH (1,892.71 LPH) bilge pump

· Bow & console courtesy lights Stowable navigation lights w/NEW LED courtesy light at bow

· Interstate® batteries: 1 cranking & 1 trolling

 Console-mounted 12V outle · Wiring system wrapped in abrasion-resistant protective conduit

TRAILER

· Custom, single-axle trailer w/GALVASHIELD® Impact • Chrome wheels & matching hub covers w/13" (33.02 cm) radial tires

· Super Lube hubs for quick & complete hub lubrication Space-saving swing-away tongue to reduce storage length

 Pivot-up locking jack w/swivel wheel · Heavy-duty winch w/nylon strap & bow safety strap

 Outboard motor support to reduce hull & transom stress while towing Heavy-duty upright load guides for easy, centered loading

Carpeted bunks & fender boards to protect hull

 Submersible LED lighting Nylon tie-down straps (supplied w/boat package) & safety cables

#### **OPTIONS**

٩		
,	VERSATRACK® accessories	\$35-\$90
	Vinyl upgrade	\$250
	Seat caddy	\$80
	Rope ratchet cover—Charcoal	\$545
	Brake upgrade	\$445

For complete list of features, options and specs, visit TRACKERBOATS.COM Option price shown does not include freight & dealer installation

#### PRO GUIDE™ V-16 SC

(5.03 m)

Bottom width

90 5/655 lbs. (297.10 kg) 5' 10" (1.78 m) 20.88" (53.04 cm)

MAX. PERSON CAP.

MAX. HP

Transom height Deadrise at bow/transom 35°/20° Average dry weight 1,169 lbs. (530.25 kg) Average package weight 2,533 lbs. (1,148.50 kg) Package height 6' 8" (2.03 m) Package width 7' 6" (2.29 m) Storage length

22' 1" (6.70 m) **FEATURES** 

· Backed by the TRACKER® PROMISE & limited lifetime hull warranty NMMA® certified

· Flotation meets or exceeds NMMA® & U.S.C.G. requirements · Easy-fill EPA-compliant fuel tank

COMFORT, CONVENIENCE & PEACE OF MIND

 Bow & stern eyes • 6 cleats including 2 midship cleats

 Motor-stop safety lanyard, fire extinguisher, horn & paddle LIVEWELL SYSTEMS

• Bow 23-gal. (87.06 L), 40" (1.02 m) aerated livewell w/divider, removable bait bucket, timer, recirculator & pump-out system

 500 GPH (1,892.71 LPH) aerator/fill pump • 500 GPH (1,892.71 LPH) recirculating pump

 Molded 1-piece construction w/rounded corners for easy cleanup & to protect your catch Adjustable aerator heads for maximum water control

TROLLING MOTOR

Stowable navigation lights w/NEW LED courtesy light at bow Minn Kota® PowerDrive™ 12V, 42-lb. (19.05 kg) thrust, 54" (1.37 m) 2 battery trays shaft, foot-control trolling motor Interstate® batteries: 1 cranking & 1 trolling

Thru-bolted trolling motor mount for extra strength CONSOLE

• Lowrance® HOOK 4x swivel color fishfinder w/Bullet transducer · Single-cable, no-feedback rotary steering

 Sleek fiberglass-reinforced console top w/tinted windscreen & built-in drink holder Illuminated multifunction tachometer/trim gauge

& speedometer/fuel gauge Toggle switches Mercury® control box

cockpit floor

Black Metallic instrument & switch panel

 NEW Charcoal console color INTERIOR

· Elevated bow & aft fishing decks w/large bow storage lids for easier access · 6 pedestal seat base locations 1 movable driver/fishing seat w/sliding base adjustment plus 2

movable fishing seats, all w/360°-swivel & lock, folding w/sturdy 2-3/8" (6.03 cm) seat pedestals · Carpeted trolling motor deck w/drink holder · 2 bow storage compartments

 Starboard below-console storage w/NEW lockable angled footrest • 2 deep top-loading lockable boxes in the cockpit sides for rods/

 NEW aft center deck step w/lockable storage Exclusive VERSATRACK® accessory-mounting channel in gunnels Rod hold-down straps

• 16-oz. (.45 kg) marine-grade, fishing-friendly carpet on decks · Low-maintenance commercial-grade, chemical-resistant vinyl

PERFORMANCE Deep deadrise & reversed chines for a smoother, drier ride & better overall performance

 Pressed-in strakes for optimal performance · Factory-matched, performance-tested propeller

CONSTRUCTION & EXTERIOR Color: DIAMOND COAT™ Starlite Charcoal or TRACKER® Black gunnels & hull sides w/Starlite Gray bottom

 DIAMOND COAT™ finish features industry-exclusive powder coat & clearcoat for brilliant durability • NEW graphics

stiffening, flotation & a quieter ride

 All-welded, 2-piece .100 aluminum Deep V hull w/wide beam & stable bottom for a smoother, drier ride in rough waters

 Robotically welded, all-aluminum box-beam transom w/corner braces welded in to unitize & strengthen the hull Expanding foam injected into hull cavities for added hull

Pressed-in hull strakes for enhanced performance Reverse chine hull design for drier ride & better handling MAX. WEIGHT CAP. FUEL CAP. LENGTH

PRICE

\$18,395

\$19,995

\$20,495

25.5 gal.



EST SPEED MPH

28-30

37-39

39-41

· Transom motor-mounting plate for increased strength

for structural rigidity, tight fit & long-term durability

• Custom, single-axle trailer w/GALVASHIELD® Impact

· Super Lube hubs for quick & complete hub lubrication

Heavy-duty winch w/nylon strap & bow safety strap

· Carpeted bunks & fender boards to protect hull

· Space-saving swing-away tongue to reduce storage length

· Heavy-duty upright load guides for easy, centered loading

Nylon tie-down straps (supplied w/boat package) & safety cables

Bimini top w/boot, frame & NEW VERSATRACK® attachment

Front curtain set for optional Bimini top w/front curtain & walk-

Full enclosure curtain set for optional Bimini top w/front, walk-

Option price shown does not include freight & dealer installation

· Welded-in longitudinal stringer system for full-length support

Pressure-treated floor & deck(s) w/limited lifetime warranty

· All compartment lids are flush-mount, carpeted & all-aluminum

Wiring system wrapped in abrasion-resistant protective conduit

Chrome wheels & matching hub covers w/13" (33.02 cm) radial tires

1.200 lbs.

MERCURY® MOTOR OPTIONS

60 ELPT 4STR

75 ELPT 4STR

90 ELPT 4STR

ELECTRICAL

TRAILER

\*Plus freight and prep

along the running surface

500 GPH (1,892.71 LPH) bilge pump

Pivot-up locking jack w/swivel wheel

Bow & console courtesy lights

Console-mounted 12V outle

· Submersible LED lighting

VERSATRACK® accessories

ardware—Charcoal

thru curtain—Charcoal

Brake upgrade .

Rope ratchet cover-Charcoal .

thru, side & aft curtains-Charcoal ...

**OPTIONS** 

Seat caddy ...

#### Storage length **FEATURES** COMFORT, CONVENIENCE & PEACE OF MIND

Package height

Package width

· Backed by the TRACKER® PROMISE & limited lifetime hull warranty

Average dry weight 1,194 lbs. (541.59 kg)

Average package weight 2,558 lbs. (1,159.84 kg)

NMMA® certified

• Flotation meets or exceeds NMMA® & U.S.C.G. requirements · Easy-fill EPA-compliant fuel tank

BEAM

(2.24 m)

Deadrise at bow/transom 35°/20°

5' 10" (1.78 m)

6' 8" (2.03 m)

7' 6" (2.29 m)

19 10" (6.05 m)

20.88" (53.04 cm)

 Bow & stern eves 6 cleats including 2 midship cleats Motor-stop safety lanyard, fire extinguisher, horn & paddle LIVEWELL SYSTEMS

 Bow 23-gal. (87.06 L), 40" (1.02 m) aerated livewell w/divider, removable bait bucket, timer, recirculator & pump-out system

500 GPH (1,892.71 LPH) aerator/fill pump 500 GPH (1,892.71 LPH) recirculating pump Molded 1-piece construction w/rounded corners for easy cleanup

& to protect your catch Adjustable aerator heads for maximum water control TROLLING MOTOR

shaft, foot-control trolling motor Thru-bolted trolling motor mount for extra strength

CONSOLE Lowrance® HOOK² 4x swivel color fishfinder w/Bullet transducer Single-cable, no-feedback rotary steering

· Port & starboard fiberglass-reinforced composite consoles w/tempered safety-glass walk-thru windshield Passenger console w/glovebox & built-in drink holder

 Driver side drink holder Illuminated multifunction tachometer/trim gauge & speedometer/fuel gauge

 Outboard motor support to reduce hull & transom stress while towing Toggle switches Black Metallic instrument & switch panel

 Mercury® control box . NEW Charcoal console color

INTERIOR · Elevated bow & aft fishing decks w/large bow storage lids for easier access

\$35-\$90 6 pedestal seat base locations 1 movable driver/fishing seat w/sliding base adjustment plus 2 movable fishing seats, all w/360°-swivel & lock, folding w/sturdy

2-3/8" (6.03 cm) seat pedestals Carpeted trolling motor deck w/drink holder

2 bow storage compartments Port & starboard below-console storage w/NEW lockable angled footrests

· 2 deep top-loading lockable boxes in the cockpit sides for rods/ gear to 8' (2.44 m) NEW aft center deck step w/lockable storage For complete list of features, options and specs, visit TRACKERBOATS.COM Exclusive VERSATRACK® accessory-mounting channel in gunnels

 Rod hold-down straps · 16-oz. (.45 kg) marine-grade, fishing-friendly carpet on decks

• Deep deadrise & reversed chines for a smoother, drier ride

· Low-maintenance commercial-grade, chemical-resistant vinyl cockpit floor PERFORMANCE

& better overall performance · Pressed-in strakes for optimal performance

· Factory-matched, performance-tested propeller CONSTRUCTION & EXTERIOR

 Color: DIAMOND COAT™ Starlite Blue or TRACKER® White gunnels & hull sides w/Starlite Gray bottom

 DIAMOND COAT™ finish features industry-exclusive powder coat & clearcoat for brilliant durability

NEW graphics

· All-welded, 2-piece .100 aluminum Deep V hull w/wide beam & stable bottom for a smoother, drier ride in rough waters

Robotically welded, all-aluminum box-beam transom w/corner braces welded in to unitize & strengthen the hull



MAX. WEIGHT CAP.

(96.53 L

FUEL CAP.



#### MERCURY® MOTOR OPTIONS EST. SPEED MPH

\*Plus freight and prep

MAX. HP MAX. PERSON CAP.

PRICE 60 ELPT 4STR 28-30 \$19,395 \$20,995 75 ELPT 4STR 37-39 90 ELPT 4STR \$21,495 39-41

· Expanding foam injected into hull cavities for added hull

stiffening, flotation & a quieter ride Pressed-in hull strakes for enhanced performance Reverse chine hull design for drier ride & better handling

Transom motor-mounting plate for increased strength

· Welded-in longitudinal stringer system for full-length support along the running surface Pressure-treated floor & deck(s) w/limited lifetime warranty

· All compartment lids are flush-mount, carpeted & all-aluminum

for structural rigidity, tight fit & long-term durability Minn Kota® PowerDrive™ 12V, 42-lb. (19.05 kg) thrust, 54" (1.37 m) ELECTRICAL

> · 500 GPH (1,892.71 LPH) bilge pump · Bow & console courtesy lights Stowable navigation lights w/**NEW** LED courtesy light at bow

· 2 battery trays · Interstate® batteries: 1 cranking & 1 trolling

· Console-mounted 12V outlet · Wiring system wrapped in abrasion-resistant protective conduit TRAILER Custom, single-axle trailer w/GALVASHIELD® Impact

• Chrome wheels & matching hub covers w/13" (33.02 cm) radial

• Super Lube hubs for quick & complete hub lubrication Pivot-up locking jack w/swivel wheel

 Space-saving swing-away tongue to reduce storage length Heavy-duty winch w/nylon strap & bow safety strap • Outboard motor support to reduce hull & transom stress while

 Heavy-duty upright load guides for easy, centered loading · Carpeted bunks & fender boards to protect hull

hardware—Charcoal.

thru curtain—Charcoal ......

 Submersible LED lighting Nylon tie-down straps (supplied w/boat package) & safety cables

**OPTIONS**  VERSATRACK® accessorie ..\$35-\$90 · Vinyl floor & decks. ...\$300 Seat caddy . Rope ratchet cover—Charcoal

· Bimini top w/boot, frame & **NEW** VERSATRACK® attachment

Front curtain set for optional Bimini top w/front curtain & walk

For complete list of features, options and specs, visit TRACKERBOATS.COM

Full enclosure curtain set for optional Bimini top w/front, walkthru, side & aft curtains-Charcoal ....... Brake upgrade.

Option price shown does not include freight & dealer installation

TRACKERBOATS.COM

#### PRO GUIDE™ V-165 WT

8'1" (2.46 m) Bottom width 6' 10" (2.08 m) 25.5" (53.04 cm) Transom height Deadrise at bow/transom 35°/20

MAX. PERSON CAP.

(453.59 kg)

**6/1,000** lbs.

MAX. WEIGHT CAP.

**1.750** lbs.

(793.79 kg)

MERCURY® MOTOR OPTIONS EST. SPEED MPH

Pressed-in strakes for optimal performance

gunnels & hull sides w/Starlite Gray bottom

& clearcoat for brilliant durability

stiffening, flotation & a quieter ride

• 500 GPH (1,892.71 LPH) bilge pump

Interstate® batteries: 1 cranking & 1 trolling

Bow & console courtesy lights

· Port console-mounted 12V outlet

along the running surface

· Factory-matched, performance-tested propeller

· Deep deadrise & reversed chines for a smoother, drier ride

Color: DIAMOND COAT™ TRACKER® Black or TRACKER® White

All-welded, 2-piece .100 aluminum Deep V hull w/wide beam

· Robotically welded, all-aluminum box-beam transom w/corner

& stable bottom for a smoother, drier ride in rough waters

Expanding foam injected into hull cavities for added hull

Reverse chine hull design for drier ride & better handling

· Welded-in longitudinal stringer system for full-length support

· All compartment lids are flush-mount, carpeted & all-aluminum

· Pressure-treated floor & deck(s) w/limited lifetime warranty

Molded bow storage box/cooler w/raised lip for drier storage

Stowable navigation lights w/NEW LED courtesy light at bow

· Bow panel w/trolling motor receptacle, 12V outlet & tilt switch

· Transom motor-mounting plate for increased strength

for structural rigidity, tight fit & long-term durability

braces welded in to unitize & strengthen the hull

· Pressed-in hull strakes for enhanced performance

DIAMOND COAT™ finish features industry-exclusive powder coat

90 EXLPT 4STR

115 EXLPT 4STR

PERFORMANCE

NEW graphics

FI FCTRICAL

\*Plus freight and prep

& better overall performance

CONSTRUCTION & EXTERIOR

Average dry weight 1,516 lbs. (687.65 kg) Average package weight 2,884 lbs. (1,290.02 kg) Package height 6' 8" (2.03 m) Package width 8'2" (2.49 m) Storage length 21' (6.40 m)

#### **FEATURES** COMFORT, CONVENIENCE & PEACE OF MIND

· Backed by the TRACKER® PROMISE & limited lifetime hull warranty

 NMMA® certified Flotation meets or exceeds NMMA® & U.S.C.G. requirements

· Easy-fill EPA-compliant fuel tank

Aft swim platform w/boarding ladder

 Ski tow pylon receptacle Bow & stern eyes

· 6 cleats including 2 midship cleats

 Motor-stop safety lanyard, fire extinguisher, horn & paddle LIVEWELL SYSTEMS

 Bow 19-gal. (71.92 L) aerated livewell w/timer, recirculator & pump-out system Aft 29-gal. (109.78 L), 50" (1.27 m) aerated livewell w/removable

bait bucket, timer, recirculator & pump-out system Dual 500 GPH (1,892.71 LPH) aerator/fill pumps

 Dual 500 GPH (1,892.71 LPH) recirculating/pump-out pumps Molded 1-piece construction w/rounded corners for easy cleanup

& to protect your catch Adjustable aerator heads for maximum water control

TROLLING MOTOR

 Minn Kota® PowerDrive™ 12V, 55-lb. (24.95 kg) thrust, 54" (1.37 m) shaft, foot-control trolling motor

Thru-bolted trolling motor mount for extra strength

CONSOLE

 Lowrance® HOOK<sup>2</sup> 5x swivel color fishfinder w/SplitShot™ transducer & GPS

· Soft-touch sport steering wheel

Single-cable, no-feedback rotary steering

 NEW port & starboard fiberglass-reinforced acrylic consoles w/tempered safety-glass walk-thru windshields & hatch Passenger console w/storage compartment, drink holder & small

items trav NEW enclosed console bottom(s) w/removable panel

 Starboard weather-protected AM/FM Bluetooth®-capable stereo Strategically placed instruments w/recessed gauges for easy visibility & reduced glare

Illuminated speedometer, tachometer, voltmeter, fuel gauge,

water pressure gauge & trim gauge Toggle switches

Black Metallic instrument & switch panel

 Mercury® control box NEW Charcoal console color

INTERIOR

· Elevated bow & aft fishing decks w/large bow storage lids for easier access

5 pedestal seat base locations

 100% composite seating • 1 movable driver/fishing seat w/sliding base adjustment plus 2

movable fishing seats, all w/360°-swivel & lock, folding w/sturdy 2-3/8" (6.03 cm) seat pedestals

Carpeted trolling motor deck w/drink holder

**NEW** larger bow storage area w/larger lids & cable door restraints

 NEW bow starboard compartment box w/larger, carpeted storage Port & starboard below-console storage w/NEW lockable angled

 Bow center lockable rod box w/organizer for spinning & baitcast rods to 7' 6" (2.29 m)

Top-loading lockable port side rod box for rods to 7' (2.13 m)

Top-loading lockable starboard side rod box for rods to 8' (2.44 m)

In-floor center gear storage compartment

 NEW aft center deck step w/lockable storage & 2 drink holders Exclusive VERSATRACK® accessory-mounting channel in gunnels

Rod hold-down straps

• 16-oz. marine-grade, fishing-friendly carpet on decks & trim Low-maintenance commercial-grade, chemical-resistant vinvl cockpit floor

#### PRO GUIDE™ V-175 SC

8' 1"

(2.46 m)

FUEL CAP. LENGTH 25.5 gal 17' 7"

(96.53 L)

PRICE

\$24,595

\$25,595

(380.11 kg) Bottom width 6' 10" (2.08 m) 25.5" (53.04 cm) Transom height Deadrise at bow/transom 35°/20 Average dry weight 1,500 lbs. (680.39 kg) Average package weight 2,960 lbs. (1,342.63 kg) Package height 7' 3" (2.08 m) Package width 8' (2.44 m) Storage length 21' 4" (6.50 m)

MAX. HP

150

MAX. PERSON CAP.

6/838 lbs.



MAX. WEIGHT CAP.

**1.600** lbs.

(725.75 kg)

FUEL CAP.

(96.53 L)

\$23,795

\$24,795

**25.5** gal.

#### **FEATURES**

COMFORT, CONVENIENCE & PEACE OF MIND

warranty

· Easy-fill EPA-compliant fuel tank

· Ski tow pylon receptacle

6 cleats including 2 midship cleats

LIVEWELL SYSTEMS

& pump-out system

bait bucket, timer, recirculator & pump-out system

· Dual 500 GPH (1,892.71 LPH) recirculating/pump-out pumps

Molded 1-piece construction w/rounded corners for easy cleanup

TROLLING MOTOR Minn Kota® PowerDrive™ 12V, 55-lb. (24.95 kg) thrust, 54" (1.37 m)

Lowrance® HOOK<sup>2</sup> 5x swivel color fishfinder w/SplitShot™

Soft-touch sport steering whee

Sleek fiberglass-reinforced console top w/NEW tinted windscreen

& built-in drink holder

Strategically placed instruments w/recessed gauges for easy

· Black Metallic instrument & switch panel

PERFORMANCE

· Wiring system wrapped in abrasion-resistant protective conduit

TRAIL FR · Custom, single-axle trailer w/GALVASHIELD® Impact

· Chrome wheels & matching hub covers w/14" (35.56 cm) radial

 Super Lube hubs for quick & complete hub lubrication · Space-saving swing-away tongue to reduce storage length

Pivot-up locking jack w/swivel wheel

Heavy-duty winch w/nylon strap & bow safety strap

Outboard motor support to reduce hull & transom stress

Heavy-duty upright load guides for easy, centered loading

Carpeted bunks & fender boards to protect hull

Submersible LED lighting Nylon tie-down straps (supplied w/boat package) & safety cables

**OPTIONS** 

 VERSATRACK® accessories ..\$35-\$230 Vinyl upgrade Rope ratchet cover—Charcoal

Premium poleless rope ratchet cover-Black... Birmini top w/boot & NEW VERSATRACK® hardware—Charcoal.... Front curtain set for optional Bimini top—Charcoal .. \$300

For complete list of features, options and specs, visit TRACKERBOATS.COM

Full enclosure curtain set for optional Bimini top w/front, walkthru, side & aft curtains-Charcoal

Option price shown does not include freight & dealer installation

· Backed by the TRACKER® PROMISE & limited lifetime hull

NMMA® certified

• Flotation meets or exceeds NMMA® & U.S.C.G. requirements

· Aft swim platform w/boarding ladder

· Bow & stern eyes

· Motor-stop safety lanyard, fire extinguisher, horn & paddle

· Bow 19-gal. (71.92 L) aerated livewell w/timer, recirculator

Aft 29-gal. (109.78 L), 50" (1.27 m) aerated livewell w/removable

• Dual 500 GPH (1,892.71 LPH) aerator/fill pumps

& to protect your catch

· Adjustable aerator heads for maximum water control

shaft, foot-control trolling motor

 Thru-bolted trolling motor mount for extra strength CONSOLE

transducer & GPS

BayStar<sup>™</sup> hydraulic steering w/tilt

• NEW enclosed console bottom(s) w/removable panel

visibility & reduced glare Illuminated speedometer, tachometer, voltmeter, fuel gauge water pressure gauge & trim gauge

Toggle switches

 Mercury® control box . NEW Charcoal console color

· Elevated bow & aft fishing decks w/larger bow storage lids

 7 pedestal seat base locations 100% composite seating

· 1 movable driver/fishing seat w/sliding base adjustment plus 2

movable fishing seats, all w/360°-swivel & lock, folding w/sturdy 2-3/8" (6.03 cm) seat pedestals

· Carpeted trolling motor deck w/drink holder • NEW larger bow storage area w/larger lids & cable door restraints

• NEW bow starboard compartment box w/larger, carpeted storage Starboard below-console storage w/lockable angled footrest • Bow center lockable rod box w/organizer for spinning & baitcast

rods to 7' 6" (2.29 m) Top-loading lockable port side rod box for rods to 7' 6" (2.29 m)

Top-loading lockable starboard side rod box for rods to 8' (2.44 m) In-floor center gear storage compartmen • NEW aft center deck step w/lockable storage & 2 drink holders

 Exclusive VERSATRACK® accessory-mounting channel in gunnels Rod hold-down straps • 16-oz.marine-grade, fishing-friendly carpet on decks & trim Low-maintenance commercial-grade vinvl cockpit floor

· Deep deadrise & reversed chines for a smoother, drier ride & better overall performance Pressed-in strakes for optimal performance

Factory-matched, performance-tested propeller

115 EXLPT Pro XS° 4STR \$25,190 150 XI 4STR \$27,595 \*Plus freight and prep **CONSTRUCTION & EXTERIOR**  Color: DIAMOND COAT™ Starlite Charcoal or Starlite Red gunnels & hull sides w/Starlite Gray bottom

MERCURY® MOTOR OPTIONS FST SPEED MPH

 DIAMOND COAT™ finish features industry-exclusive powder coat & clearcoat for brilliant durability

34-37

43-45

NEW graphics

90 EXLPT 4STR

115 EXLPT 4STR

 All-welded, 2-piece .100 aluminum Deep V hull w/wide beam & stable bottom for a smoother, drier ride in rough waters

· Robotically welded, all-aluminum box-beam transom w/corner braces welded in to unitize & strengthen the hull Expanding foam injected into hull cavities for added hull

stiffening, flotation & a quieter ride Pressed-in hull strakes for enhanced performance

 Reverse chine hull design for drier ride & better handling Transom motor-mounting plate for increased strength

· Welded-in longitudinal stringer system for full-length support along the running surface · Pressure-treated floor & deck(s) w/limited lifetime warranty

· All compartment lids are flush-mount, carpeted & all-aluminum for structural rigidity, tight fit & long-term durability

 Molded bow storage box/cooler w/raised lip for drier storage ELECTRICAL • 500 GPH (1,892.71 LPH) bilge pump

· Bow & console courtesy lights Stowable navigation lights w/NEW LED courtesy light at bow

2 battery trays

Interstate® batteries: 1 cranking & 1 trolling

· Bow panel w/trolling motor receptacle, 12V outlet & tilt switch Wiring system wrapped in abrasion-resistant protective conduit

· Custom, single-axle trailer w/GALVASHIELD® Impact

 Chrome wheels & matching hub covers w/14" (35.56 cm) radial · Super Lube hubs for quick & complete hub lubrication

· Space-saving swing-away tongue to reduce storage length · Pivot-up locking jack w/swivel wheel

 Heavy-duty winch w/nylon strap & bow safety strap · Outboard motor support to reduce hull & transom stress while

· Heavy-duty upright load guides for easy, centered loading

· Carpeted bunks & fender boards to protect hull Submersible LED lighting

 Nylon tie-down straps (supplied w/boat package) & safety cables **OPTIONS** 

Ski tow pylo VERSATRACK® accessories ..\$35-\$230 Seat caddy Rope ratchet cover—Charcoal ... ....\$750 Bimini top w/boot & NEW VERSATRACK® attachment ..\$870 hardware-Charcoal.. Brake upgrade . · Tandem-axle trailer upgrade w/2 brakes .. ..\$1.050

For complete list of features, options and specs, visit TRACKERBOATS.COM Option price shown does not include freight & dealer installation

#### PRO GUIDE™ V-175 WT

MAX. HP

MAX. PERSON CAP.

8' 1" 6/838 lbs.  $(5.36 \, \text{m})$ (380.11 kg) Bottom width 6' 10" (2.08 m) 25.5" (53.04 cm) Transom height Deadrise at bow/transom 35°/20 Average dry weight 1,525 lbs. (691.73 kg) Average package weight 2,985 lbs. (1,353.97 kg) Package height 7' 3" (2.21 m) Package width 8' (2.44 m) Storage length 21' 4" (6.50 m)

#### **FEATURES** COMFORT, CONVENIENCE & PEACE OF MIND · Backed by the TRACKER® PROMISE & limited lifetime hull

warranty NMMA® certified

 Flotation meets or exceeds NMMA® & U.S.C.G. requirements · Easy-fill EPA-compliant fuel tank · Aft swim platform w/boarding ladder

· Ski tow pylon receptacle · Bow & stern eyes

· 6 cleats including 2 midship cleats · Motor-stop safety lanyard, fire extinguisher, horn & paddle LIVEWELL SYSTEMS

· Bow 19-gal. (71.92 L) aerated livewell w/timer, recirculator & pump-out system Aft 29-gal. (109.78 L), 50" (1.27 m) aerated livewell w/removable

bait bucket, timer, recirculator & pump-out system Dual 500 GPH (1,892.71 LPH) aerator/fill pumps

 Dual 500 GPH (1,892.71 LPH) recirculating/pump-out pumps Molded 1-piece construction w/rounded corners for easy cleanup & to protect your catch

Adjustable aerator heads for maximum water control TROLLING MOTOR Minn Kota® PowerDrive™ 12V, 55-lb. (24.95 kg) thrust, 54" (1.37 m)

shaft, foot-control trolling motor Thru-bolted trolling motor mount for extra strength

 Lowrance® HOOK<sup>2</sup> 5x swivel color fishfinder w/SplitShot™ transducer & GPS

CONSOLE

· Soft-touch sport steering wheel BayStar<sup>™</sup> hydraulic steering w/tilt NEW port & starboard fiberglass-reinforced acrylic consoles

w/tempered safety-glass walk-thru windshields & hatch Passenger console w/storage, drink holder & small items tray NEW enclosed console bottom(s) w/removable panel

 Starboard weather-protected AM/FM Bluetooth®-capable stereo · Recessed gauges for easy visibility & reduced glare Illuminated speedometer, tachometer, voltmeter, fuel gauge.

water pressure gauge & trim gauge Toggle switches Black Metallic instrument & switch panel

 Mercury® control box NEW Charcoal console color

INTERIOR Sport package option available: bow backrests, flip-up aft fishing deck extension w/2 folding jump seats & a ski tow pylon

 Elevated bow & aft fishing decks w/larger bow storage lids 7 pedestal seat base locations

· 100% composite seating • 1 movable driver/fishing seat w/sliding base adjustment plus 2 movable fishing seats, all w/360°-swivel & lock, folding w/sturdy

2-3/8" (6.03 cm) seat pedestals Carpeted trolling motor deck w/drink holder NEW larger bow storage area w/larger lids & cable door restraints

 NEW bow starboard compartment box w/larger, carpeted storage Port & starboard below-console storage w/NEW lockable angled footrests · Bow lockable rod box for spinning & baitcast rods to 7' 6" (2.29 m) Top-loading lockable port side rod box for rods to 7' 6" (2.29 m) Top-loading lockable starboard side rod box for rods to 8' (2.44 m)

 In-floor center gear storage compartment NEW aft center deck step w/lockable storage & 2 drink holders Exclusive VERSATRACK® accessory-mounting channel in gunnels Rod hold-down straps

& better overall performance

• 16-oz. marine-grade, fishing-friendly carpet on decks & trim Low-maintenance commercial-grade vinyl cockpit floor PERFORMANCE · Deep deadrise & reversed chines for a smoother, drier ride

Pressed-in strakes for optimal performance Factory-matched, performance-tested propelle MERCURY® MOTOR OPTIONS EST SPEED MPH PRICE 90 EXLPT 4STR 34-37 \$25,995 115 EXLPT 4STR 43-45 \$26,995 115 EXLPT Pro XS® 4STR \$27,390

MAX. WEIGHT CAP.

1.600 lbs.

(725.75 kg)

FUEL CAP.

(96.53 L)

25.5 gal.

\$29,795

\*Plus freight and prep

150 XI 4STR

CONSTRUCTION & EXTERIOR Color: DIAMOND COAT™ Starlite Red or TRACKER® Black gunnels & hull sides w/Starlite Gray bottom

 DIAMOND COAT™ finish w/industry-exclusive powder coat & clearcoat NEW graphics

 All-welded, 2-piece .100 aluminum Deep V hull w/wide beam & stable bottom for a smoother, drier ride in rough waters Robotically welded, all-aluminum box-beam transom w/corner

· Expanding foam injected into hull cavities for added hull stiffening, flotation & a quieter ride

braces welded in to unitize & strengthen the hull

Pressed-in hull strakes for enhanced performance

· Reverse chine hull design for drier ride & better handling Transom motor-mounting plate for increased strength · Welded-in longitudinal stringer system for full-length support

· Pressure-treated floor & deck(s) w/limited lifetime warranty All compartment lids are flush-mount, carpeted & all-aluminum for structural rigidity, tight fit & long-term durability

 Molded bow storage box/cooler w/raised lip for drier storage transducer & GPS Soft-touch sport steering wheel · 500 GPH (1,892.71 LPH) bilge pump BayStar<sup>™</sup> hydraulic steering w/tilt

· Bow & console courtesy lights Stowable navigation lights w/NEW LED courtesy light at bow Interstate® batteries: 1 cranking & 1 trolling, plus 2 battery trays

 Bow panel w/trolling motor receptacle, 12V outlet & tilt switch Port console-mounted 12V outlet • Wiring system wrapped in abrasion-resistant protective conduit

TRAILER Custom, single-axle trailer w/GALVASHIELD® Impact • Chrome wheels & matching hub covers w/14" (35.56 cm) radial tires Super Lube hubs for quick & complete hub lubrication

 Space-saving swing-away tongue to reduce storage length Pivot-up locking jack w/swivel wheel · Heavy-duty winch w/nylon strap & bow safety strap Outboard motor support to reduce hull & transom stress

· Heavy-duty upright load guides for easy, centered loading · Carpeted bunks & fender boards to protect hull Submersible LED lighting Nylon tie-down straps (supplied w/boat package) & safety cables

**OPTIONS**  Ski tow pylor · VERSATRACK® accessories .. ..\$35-\$230 · Low-maintenance, chemical-resistant vinyl floors/decks ...... \$300 Cushions & Seating Seat caddy . 2-tone port bow cushion—Black & Charcoal . ..\$225 Port & starboard below-console storage w/NEW lockable angled 2-tone starboard bow cushion—Black & Charcoal ... ...\$225 Rope ratchet cover—Charcoal .. Premium poleless rope ratchet cover—Black . ....\$1.005 Bimini top w/boot, frame & NEW VERSATRACK® attachment hardware—Charcoal .

For complete list of features, options and specs, visit TRACKERBOATS.COM Option price shown does not include freight & dealer installation

Front curtain set for optional Bimini top w/front curtain & walk-

Full enclosure curtain set for optional Bimini top w/front, walk-

thru curtain-Charcoal.

Brake upgrade .

thru, side & aft curtains-Charcoal ...

· Tandem-axle trailer upgrade w/2 brakes ...

#### PRO GUIDE<sup>™</sup> V-175 COMBO

8' 1"

(2.46 m) (380.11 kg) Bottom width 6' 10" (2.08 m) Transom height 25.5" (53.04 cm) Deadrise at bow/transom 35°/20 Average dry weight 1,525 lbs. (691.73 kg) Average package weight 2,985 lbs. (1,353.97 kg) Package height 7' 3" (2.21 m) Package width 8' (2.44 m)

MAX. HP

21' 4" (6.50 m)

MAX. PERSON CAP.

6/838 lbs.



MAX. WEIGHT CAP.

**1.600** lbs.

(725.75 kg)

FUEL CAP.

\$27,795

(96.53 L

#### **FEATURES**

Storage length

LENGTH

**17' 7'** 

· Backed by the TRACKER® PROMISE & limited lifetime hull warranty

COMFORT, CONVENIENCE & PEACE OF MIND

NMMA® certified

Bow & stern eyes

LIVEWELL SYSTEMS

CONSOLE

items tray

visibility & reduced glare

Toggle switches

INTERIOR

footrests

...\$1,050

Mercury® control box

NEW Charcoal console color

7 pedestal seat base locations

2-3/8" (6.03 cm) seat pedestals

Bow padded backrests

Carpeted trolling motor deck w/drink holder

water pressure gauge & trim gauge

Black Metallic instrument & switch panel

Flotation meets or exceeds NMMA® & U.S.C.G. requirements Easy-fill EPA-compliant fuel tank

Aft swim platform w/boarding ladder Removable ski tow pylon

 6 cleats including 2 midship cleats Motor-stop safety lanyard, fire extinguisher, horn & paddle

Bow 19-gal. (71.92 L) aerated livewell w/timer, recirculator & pump-out system Aft 29-gal. (109.78 L), 50" (1.27 m) aerated livewell w/removable

bait bucket, timer, recirculator & pump-out system Dual 500 GPH (1,892.71 LPH) aerator/fill pumps Dual 500 GPH (1,892.71 LPH) recirculating/pump-out pumps

**NEW** port & starboard fiberglass-reinforced acrylic consoles

Strategically placed instruments w/recessed gauges for easy

· Elevated bow & aft fishing decks w/larger bow storage lids

**NEW** larger bow storage area w/larger lids & cable door restraints

**NEW** bow starboard compartment box w/larger, carpeted storage

w/tempered safety-glass walk-thru windshields & hatch

**NEW** enclosed console bottom(s) w/removable panel

Molded 1-piece construction w/rounded corners for easy cleanup & to protect your catch Adjustable aerator heads for maximum water control

TROLLING MOTOR Minn Kota® PowerDrive™ 12V, 55-lb. (24.95 kg) thrust, 54" (1.37 m) Pressed-in hull strakes for enhanced performance shaft, foot-control trolling motor

Thru-bolted trolling motor mount for extra strength Lowrance® HOOK<sup>2</sup> 5x swivel color fishfinder w/SplitShot™ · Pressure-treated floor & deck(s) w/limited lifetime warranty

· All compartment lids are flush-mount, carpeted & all-aluminum for structural rigidity, tight fit & long-term durability

**ELECTRICAL** • 500 GPH (1,892.71 LPH) bilge pump

 Stowable navigation lights w/NEW LED courtesy light at bow Interstate® batteries: 1 cranking & 1 trolling, plus 2 battery trays Starboard weather-protected AM/FM Bluetooth®-capable stereo

· Port console-mounted 12V outlet · Wiring system wrapped in abrasion-resistant protective conduit

Illuminated speedometer, tachometer, voltmeter, fuel gauge, Custom, single-axle trailer w/GALVASHIELD® Impact

> · Space-saving swing-away tongue to reduce storage length Pivot-up locking jack w/swivel wheel

 Outboard motor support to reduce hull & transom stress 1 movable driver/fishing seat w/sliding base adjustment plus 2

Tandem-axle trailer upgrade w/2 brakes ..

**OPTIONS** 

 Submersible LED lighting Nylon tie-down straps (supplied w/boat package) & safety cables

..\$35-\$230 Rope ratchet cover-Charcoal .... Premium poleless rope ratchet cover—Black . ...\$1.005 hardware—Charcoal . · Front curtain set for optional Bimini top w/front curtain & walkthru curtain-Charcoal.

For complete list of features, options and specs, visit TRACKERBOATS.COM Option price shown does not include freight & dealer installation

TRACKERBOATS.COM

..\$1.050

#### MFRCLIRY® MOTOR OPTIONS EST SPEED MPH 90 EXLPT 4STR 34-37 \$26,795

43-45

115 EXLPT Pro XS® 4STR \$28,190 150 XI 4STR \$30,595 \*Plus freight and prep

· Pressed-in strakes for optimal performance

 Factory-matched, performance-tested propeller **CONSTRUCTION & EXTERIOR**  Color: DIAMOND COAT™ Starlite Blue or TRACKER® Black gunnels & hull sides w/Starlite Gray bottom

 DIAMOND COAT™ finish features industry-exclusive powder coat & clearcoat for brilliant durability NEW graphics

115 EXLPT 4STR

· All-welded, 2-piece .100 aluminum Deep V hull w/wide beam & stable bottom for a smoother, drier ride in rough waters Robotically welded, all-aluminum box-beam transom w/corner braces welded in to unitize & strengthen the hull

· Expanding foam injected into hull cavities for added hull stiffening, flotation & a quieter ride

· Reverse chine hull design for drier ride & better handling Transom motor-mounting plate for increased strength · Welded-in longitudinal stringer system for full-length support

Molded bow storage box/cooler w/raised lip for drier storage

Passenger console w/storage compartment, drink holder & small · Bow & console courtesy lights

Bow panel w/trolling motor receptacle, 12V outlet & tilt switch

• Chrome wheels & matching hub covers w/14" (35.56 cm) tires Super Lube hubs for quick & complete hub lubrication

Heavy-duty winch w/nylon strap & bow safety strap

· Heavy-duty upright load guides for easy, centered loading · Carpeted bunks & fender boards to protect hull movable fishing seats, all w/360°-swivel & lock, folding w/sturdy

> VERSATRACK® accessories Seat caddy · 2-tone port bow cushion—Black & Charcoal . · 2-tone starboard bow cushion-Black & Charcoal . Bimini top w/boot, frame & NEW VERSATRACK® attachment

Full enclosure curtain set for optional Bimini top w/front, walkthru, side & aft curtains-Charcoal .... Brake upgrade .

PERFORMANCE

& better overall performance

 Bow center lockable rod box w/organizer for spinning & baitcast rods to 7' 6" (2.29 m) Top-loading lockable port side rod box for rods to 7' 6" (2.29 m) Top-loading lockable starboard side rod box for rods to 8' (2.44 m) In-floor center gear storage compartment NEW aft center deck step w/lockable storage & 2 drink holders

 NEW aft deck w/split sections & NEW 18" (45.72 cm) jump seats Exclusive VERSATRACK® accessory-mounting channel in gunnels Rod hold-down straps

• 16-oz. marine-grade, fishing-friendly carpet on decks & trim Low-maintenance commercial-grade vinvl cockpit floor

Deep deadrise & reversed chines for a smoother, drier ride

LENGTH

8'6"

MAX. HP | MAX. PERSON CAP. 6/885 lbs. (401.43 kg)

MAX. WEIGHT CAP. **.650** lbs. (748.43 kg)

FUEL CAP. **40** gal (151.42 L)

PRICE

\$32,995

\$37,700

Bottom width 7' 4" (2.24 m) 23" (58.42 cm) Transom height Deadrise at bow/transom 35°/20 Average dry weight 2,227 lbs. (1,010.15 kg) Average package weight 3,871 lbs. (1,755.86 kg) Package height 7' (2.13 m) Package width 8'6" (2.59 m) Storage length 22' 3" (6.78 m)

#### **FEATURES** COMFORT, CONVENIENCE & PEACE OF MIND

- · Backed by the TRACKER® PROMISE & limited lifetime hull warranty
- NMMA® certified
- · Easy-fill EPA-compliant fuel tank
- Aft swim platform w/boarding ladder
- Removable ski tow pylon
- Bow & stern eyes
- NEW 6 flip-up cleats including 2 midship cleats Motor-stop safety lanyard, fire extinguisher, horn & paddle
- LIVEWELL SYSTEMS · Lighted bow 19-gal. (71.92 L) aerated livewell w/timer,
- recirculator & pump-out syster
- NEW aft 30-gal. (113.56 L), 16" x 40" (40.64 x 101.6 cm) livewell w/port bait bucket holder, timer, recirculator & pump-out system Large livewell lid(s) for easy access
- Dual 500 GPH (1,892.71 LPH) recirculating/pump-out pumps
- Dual 750 GPH (2,839.06 LPH) aerator/fill pumps w/timers Molded 1-piece construction w/rounded corners
- Adjustable aerator heads for maximum water control TROLLING MOTOR
- Minn Kota® PowerDrive™ 24V, 70-lb. (31.75 kg) thrust, 60" (1.52 m) shaft, foot-control trolling motor
- Thru-bolted trolling motor mount for extra strength CONSOLE

- Lowrance® HOOK<sup>2</sup> 7 Combo swivel color fishfinder w/TripleShot™ transducer & GPS
- Padded sport steering whee
- SeaStar<sup>™</sup> hydraulic steering w/tilt NEW port & starboard fiberglass-reinforced acrylic consoles
- w/NEW walk-thru windshields & hatch
- Passenger console w/**NEW** larger lockable storage, drink holders & small items tray NEW integrated tackle storage in consoles
- NEW enclosed console bottom(s) w/removable panel
- Dash layout w/enough space to accept large fishfinders
- NEW X-Grip® mobile phone holder
- Starboard weather-protected AM/FM Bluetooth®-capable stereo Illuminated multifunction tach/trim gauge & speed/fuel gauge
- Voltmeter & water pressure gauge, Illuminated rocker switches
- Mercury® control box
- NEW Charcoal console color

removable seat cushions

#### INTERIOR

- Elevated bow & aft fishing decks w/larger bow storage lids
- 5 pedestal seat base locations
- Fixed deluxe helm seat w/sliding base & fixed passenger seat • 2 movable, 360°-swivel, folding fishing seats w/2-3/8" pedestals
- Carpeted trolling motor deck w/drink holder
- Open storage compartment in bow panel
- NEW bow starboard compartment box w/larger, carpeted storage NEW bow padded backrests w/front-access console storage &
- Starboard below-console storage w/lockable angled footrest Bow center lockable rod box w/organizer for rods to 7' 6" (2.29 m)
- 2 top-loading rod boxes in the gunnels for rods to 9' (2.74 m)
- Lockable closed side storage w/composite doors below gunnels
- In-floor center trolling battery storage for up to 3 batteries NEW rotomolded, removable storage tray for in-floor storage
- NEW aft center deck step w/lockable storage & 2 drink holders
- NEW aft deck port removable rotomolded storage box NEW aft deck starboard storage for fourteen 3700-series boxes
- Exclusive VERSATRACK® accessory-mounting channel in gunnels
- · 16-oz. (.45 kg) marine-grade, fishing-friendly carpet
- · Commercial-grade, chemical-resistant vinyl cockpit floor Aft cranking battery & rigging lockable access hatch

- Deep deadrise & reversed chines for a smoother, drier ride Set-back transom designed to deliver undisturbed water to the prop for faster, smoother takeoff & better overall performance

- Flotation meets or exceeds NMMA® & U.S.C.G. requirements
  - \*Plus freight and prep · Pressed-in strakes for optimal performance
    - Factory-matched, performance-tested propeller **CONSTRUCTION & EXTERIOR**

150 XL 4STR

Color: DIAMOND COAT™ Starlite Red or TRACKER® Black

MERCURY® MOTOR OPTIONS

200 XL Pro XS® 4STR

- DIAMOND COAT™ finish features exclusive powder coat & clearcoa
- Robotically welded, all-aluminum box-beam transom w/corne
- braces welded in to unitize & strengthen the hull
- Expanding foam injected into hull cavities for added hull
- Pressed-in hull strakes for enhanced performance
- Transom motor-mounting plate for increased strength
- · 11" (27.94 cm) gunnels for strength & rigidity w/integrated storage
- Full-length non-skid grip mats on top of gunnels
- All compartment lids are flush-mount, insulated, carpeted & allaluminum for structural rigidity, tight fit & long-term durability

#### ELECTRICAL

- 500 GPH (1,892.71 LPH) bilge pump
- Stowable navigation lights w/**NEW** LED courtesy light at bow
- Interstate® batteries: 1 cranking & 2 trolling
- · Bow panel w/trolling receptacle, 12V outlet, bow aerator & trim
- Port Console 12V outlet & 2 NEW 12V outlets on side panels
- TRAILER
- Inside-the-frame-brake line system w/1-point bleed
- Hydraulic drum brakes on both axles
- Chrome wheels & hub covers w/13" (33.02 cm) radial tires
- Super Lube hubs for quick & complete hub lubrication
- Space-saving swing-away tongue to reduce storage length

- Outboard motor support to reduce transom stress while towing
- Carpeted bunks & fender boards to protect hull

- Nylon tie-down straps (supplied w/boat package) & safety cables

- Ski tow pylon. Commercial-grade vinyl floors/decks. VERSATRACK® accessories .
- Mercury® 9.9 EXLPT FourStroke Command Thrust ProKicker Seat caddy ... · 2-tone port bow cushion-Black & Charcoal .
- Rope ratchet cover—Charcoal Premium rope ratchet cover-Black Bimini top w/boot, frame & **NEW** VERSATRACK® attachment
- Front curtain set for Bimini top w/front & WT curtain—Black: \$300
- Enclosure set for Bimini top w/front, WT, side & aft curtains—Black: \$870
- For complete list of features, options and specs, visit TRACKERBOATS.COM Option price shown does not include freight & dealer installation

LENGTH  $(5.54 \, \text{m})$ 

(2.00)	1 (.03
ottom width	7' 4" (2.24 m)
ansom height	23" (58.42 cm)
eadrise at bow/transom	35°/20°
verage dry weight	2,227 lbs. (1,010.15 kg)
verage package weight	3,871 lbs. (1,755.86 kg)
ackage height	7' (2.13 m)
ackage width	8' 6" (2.59 m)
torage length	22' 3" (6 78 m)

#### **FEATURES**

- COMFORT, CONVENIENCE & PEACE OF MIND Backed by the TRACKER® PROMISE & limited lifetime hull warranty
- Flotation meets or exceeds NMMA® & U.S.C.G. requirements
- · Aft swim platform w/boarding ladder
- · Removable ski tow pylon

- NEW all-welded, 2-piece .125 Deep V hull, transom & stringer

EST. SPEED MPH

46-47

- stiffening, flotation & a quieter ride
- Reverse chine hull design for drier ride & better handling
- · Welded-in longitudinal stringer system for full-length support
- Pressure-treated floor & deck(s) w/limited lifetime warranty

#### Molded bow storage box/cooler w/raised lip for drier storage

- Bow, console & interior courtesy lights
- . NEW 3-bank battery charger plus 3 battery trays
- · Wiring system wrapped in abrasion-resistant protective conduit

- · Custom, tandem-axle trailer w/GALVASHIELD® Impact

- Pivot-up locking jack w/swivel wheel
- · Heavy-duty winch w/nylon strap & bow safety strap
- Integrated boarding steps & handle for boarding trailered boat
- · Heavy-duty upright load guides for easy, centered loading
- Submersible LED lighting

#### **OPTIONS**

- Remote Kicker motor shifter w/MCMS rigging ..
- 2-tone starboard bow cushion—Black & Charcoal ..
  - NEW aft deck port removable rotomolded storage box ...\$1.100 • NEW aft deck starboard storage for fourteen 3700-series boxes
    - Commercial-grade, chemical-resistant vinyl cockpit floor Aft cranking battery & rigging lockable access hatch
      - Deep deadrise & reversed chines for a smoother, drier ride & better overall performance

8'6'

MAX. HP MAX. PERSON CAP. 200

6/885 lbs. (401.43 kg)

MAX. WEIGHT CAP. **1.650** lbs. (748.43 kg)

FUEL CAP. **40** gal (151.42 L)

\$33,995

\$38,700



- NMMA® certified
- · Easy-fill EPA-compliant fuel tank
- · Bow & stern eyes • NEW 6 flip-up cleats including 2 midship cleats
- · Motor-stop safety lanyard, fire extinguisher, horn & paddle
- LIVEWELL SYSTEMS · Lighted bow 19-gal. (71.92 L) aerated livewell w/timer,
- recirculator & pump-out syster • NEW aft 30-gal. (113.56 L), 16" x 40" (40.64 x 101.6 cm) livewell w/port bait bucket holder, timer, recirculator & pump-out system
- Large livewell lid(s) for easy access · Dual 500 GPH (1,892.71 LPH) recirculating/pump-out pumps
- Dual 750 GPH (2,839.06 LPH) aerator/fill pumps w/timers Molded 1-piece construction w/rounded corners • Adjustable aerator heads for maximum water control
- TROLLING MOTOR Minn Kota® PowerDrive™ 24V, 70-lb. (31.75 kg) thrust, 60" (1.52 m) shaft, foot-control trolling motor Thru-bolted trolling motor mount for extra strength
- CONSOLE Lowrance® HOOK<sup>2</sup> 7 Combo swivel color fishfinder w/TripleShot™
- transducer & GPS
- · Padded sport steering wheel SeaStar<sup>™</sup> hydraulic steering w/tilt
- **NEW** port & starboard fiberglass-reinforced acrylic consoles w/NEW walk-thru windshields & hatch Passenger console w/NEW larger lockable storage, drink holders
- & small items trav . NEW integrated tackle storage in consoles
- NEW enclosed console bottom(s) w/removable panel Dash layout w/enough space to accept large fishfinders
- NEW X-Grip® mobile phone holder · Starboard weather-protected AM/FM Bluetooth®-capable stereo Illuminated multifunction tach/trim gauge & speed/fuel gauge
- Voltmeter & water pressure gauge, Illuminated rocker switches · Mercury® control box

#### . NEW Charcoal console color

- Elevated bow & aft fishing decks w/larger bow storage lids
- 5 pedestal seat base locations Fixed deluxe helm seat w/sliding base & fixed passenger seat
- 2 movable, 360°-swivel, folding fishing seats w/2-3/8" pedestals · Carpeted trolling motor deck w/drink holder
- Open storage compartment in bow panel • NEW bow starboard compartment box w/larger, carpeted storage • NEW bow padded backrests w/front-access console storage &
- removable seat cushions Starboard below-console storage w/lockable angled footrest Bow center lockable rod box w/organizer for rods to 7' 6" (2.29 m)
- 2 top-loading rod boxes in the gunnels for rods to 9' (2.74 m) Lockable closed side storage w/composite doors below gunnels In-floor center trolling battery storage for up to 3 batteries
- · NEW rotomolded, removable storage tray for in-floor storage NEW aft center deck step w/lockable storage & 2 drink holders • NEW aft deck w/split sections & NEW 18" (45.72 cm) jump seats
- Exclusive VERSATRACK® accessory-mounting channel in gunnels 16-oz. (.45 kg) marine-grade, fishing-friendly carpet
- PERFORMANCE

#### MERCURY® MOTOR OPTIONS EST. SPEED MPH PRICE

46-47

- \*Plus freight and prep · Set-back transom designed to deliver undisturbed water to the
- prop for faster, smoother takeoff & better overall performance Pressed-in strakes for optimal performance

#### Factory-matched, performance-tested propelle CONSTRUCTION & EXTERIOR

150 XL 4STR

200 XL Pro XS® 4STR

- Color: DIAMOND COAT™ Starlite Red or TRACKER® Black gunnels & hull sides w/Starlite Gray bottom DIAMOND COAT™ finish features exclusive powder coat & clearcoat
- NEW all-welded, 2-piece .125 Deep V hull, transom & stringer Robotically welded, all-aluminum box-beam transom w/corner
- braces welded in to unitize & strengthen the hull Expanding foam injected into hull cavities for added hull
- stiffening, flotation & a quieter ride · Pressed-in hull strakes for enhanced performance
- · Reverse chine hull design for drier ride & better handling · Transom motor-mounting plate for increased strength
- Welded-in longitudinal stringer system for full-length support · 11" (27.94 cm) gunnels for strength & rigidity w/integrated storage
- Full-length non-skid grip mats on top of gunnels · Pressure-treated floor & deck(s) w/limited lifetime warranty · All compartment lids are flush-mount, insulated, carpeted & all-

#### aluminum for structural rigidity, tight fit & long-term durability

- Molded bow storage box/cooler w/raised lip for drier storage
- 500 GPH (1,892.71 LPH) bilge pump · Bow, console & interior courtesy lights
- Stowable navigation lights w/NEW LED courtesy light at bow • NEW 3-bank battery charger & 3 battery trays\
- Interstate® batteries: 1 cranking & 2 trolling Bow panel w/trolling receptacle, 12V outlet, bow aerator & switch

#### Port Console 12V outlet & 2 NEW 12V outlets on side panels · Wiring system wrapped in abrasion-resistant protective conduit

- TRAILER · Custom, tandem-axle trailer w/GALVASHIELD® Impact
- Inside-the-frame-brake line system w/1-point bleed · Hydraulic drum brakes on both axles
- · Chrome wheels & hub covers w/13" (33.02 cm) radial tires · Super Lube hubs for quick & complete hub lubrication
- Space-saving swing-away tongue to reduce storage length Pivot-up locking jack w/swivel wheel
- Heavy-duty winch w/nylon strap & bow safety strap Integrated boarding steps & handle for boarding trailered boat Outboard motor support to reduce transom stress while towing

Bimini top w/**NEW** VERSATRACK® hardware—Black ....

Option price shown does not include freight & dealer installation

· Heavy-duty upright load guides for easy, centered loading

#### · Carpeted bunks & fender boards to protect hull Submersible LED lighting

- Nylon tie-down straps (supplied w/boat package) & safety cables **OPTIONS**  VERSATRACK® accessories Remote Kicker motor shifter w/DTS rigging ....
- Mercury® 9.9 EXLPT FourStroke Command Thrust ProKicker Seat caddy . Rope ratchet cover—Charcoal Premium rope ratchet cover—Black .... ..\$1.100
- Front curtain set for optional Bimini top w/front curtain & walkthru curtain—Black Full enclosure curtain set for optional Bimini top w/front, walkthru, side & aft curtains-Black

For complete list of features, options and specs, visit TRACKERBOATS.COM

#### TARGA™ V-19 WT

LENGTH

(5.79 m)

Bottom width

Transom height

Storage length

BEAM 8'6'



23" (58.42 cm)

Deadrise at bow/transom 35°/20 Average dry weight 2,001 lbs. (998.36 kg) Average package weight 4,219 lbs. (1,913.71 kg) Package height 7' (2.13 m) Package width 8'6" (2.59 m)

7' 4" (2.24 m)

22' 8" (6.91 m)



- COMFORT, CONVENIENCE & PEACE OF MIND Backed by the TRACKER® PROMISE & limited lifetime hull warrants
- Flotation meets or exceeds NMMA® & U.S. C.G. requirements · Easy-fill EPA-compliant fuel tank
- Aft swim platform w/boarding ladder Ski tow pylon receptacle Bow & stern eyes, 6 flip-up cleats incl. 2 midship cleats.
- Motor-stop safety lanyard, fire extinguisher, horn & paddle LIVEWELL SYSTEMS Lighted bow 19-gal. (71.92 L) livewell w/timer, recirculator & pump-out NEW aft 30-gal. (113.56 L), 16" x 40" (40.64 x 101.6 cm) livewell
- w/port bait bucket holder, timer, recirculator & pump-out system Dual 750 GPH (2,839.06 LPH) aerator/fill pumps & dual 500 GPH (1,892.71 LPH) recirculating/pump-out pumps Molded 1-piece construction w/rounded corners for easy cleanup
- Adjustable aerator heads for maximum water control TROLLING MOTOR Minn Kota® PowerDrive™ 24V, 70-lb. (31.75 kg) thrust, 60" (1.52 m)

shaft, foot-control trolling motor

NEW X-Grip® mobile phone holder

- Thru-bolted trolling motor mount for extra strength CONSOLE Lowrance® HOOK<sup>2</sup> 7 Combo fishfinder w/TripleShot™ & GPS
- SeaStar<sup>™</sup> hydraulic steering w/tilt NEW port & starboard fiberglass-reinforced acrylic consoles NEW walk-thru windshields & hatch
- Passenger console w/NEW larger lockable storage, drink holders & trav NEW integrated tackle storage in console NEW enclosed console bottom(s) w/removable panel · Dash layout w/enough space to accept large fishfinders

Starboard weather-protected AM/FM Bluetooth®-capable stered

#### • Illuminated multifunction tach/trim gauge & speed/fuel gauge Voltmeter & water pressure gauge

- Illuminated rocker switches INTERIOR Elevated bow & aft fishing decks w/larger bow storage lids
- · 6 pedestal seat base locations & 100% composite seating Fixed-position, sliding driver seat w/air-powered height adjustment & air-ride shock absorption
- 3 movable, 360°-swivel & lock, folding fishing seats w/air-powered height adjustment & air-ride shock absorption seat pedestals Carpeted trolling motor deck w/drink holder NEW bow starboard compartment box w/larger, carpeted storage
- NFW how padded backrests w/front-access console storage Starboard below-console storage w/lockable angled footrest Bow lockable rod box for spinning & baitcast rods to 7' 6" (2.29 m)
- 2 top-loading rod boxes in the gunnels for rods to 9' (2.74 m) · Lockable closed side storage w/composite door below port gunnel · In-floor center trolling battery storage compartment for up to 3 batteries
- NEW removable storage tray for in-floor storage compartment NEW aft center deck step w/lockable storage & 2 drink holders NEW aft deck port removable rotomolded storage box NEW aft deck starboard storage for fourteen 3700-series boxes Exclusive VERSATRACK® accessory-mounting channel in gunnels
- 16-oz. (.45 kg) marine-grade, fishing-friendly carpet on decks & trim Low-maintenance commercial-grade vinyl cocknit floor Aft cranking battery & rigging lockable access hatch PERFORMANCE
- prop for faster, smoother takeoff & better overall performance Pressed-in strakes for optimal performance Factory-matched, performance-tested propeller

· Deep deadrise & reversed chines for smooth, dry ride

• Color: DIAMOND COAT™ Starlite Charcoal or TRACKER® Black gunnels & sides w/Starlite Grav bottom DIAMOND COAT™ finish w/powder coat & clearcoa All-welded 2-piece 125 aluminum Deen V hull

CONSTRUCTION & EXTERIOR

 Robotically welded, all-aluminum box-beam transom w/corner braces welded in to unitize & strengthen the hull Expanding foam injected into hull cavities for flotation & a quiet ride



| FUEL CAP.

**47** gal.



#### MERCURY® MOTOR OPTIONS EST SPEED MPH PRICE 150 XL 4STR \$35,995 40-43 200 XL Pro XS® 4STR \$40,700 200 XL Pro XS® 4STR w/DTS -\$42,025 225 XL Pro XS® 4STR w/DTS \$43.945

- \*Plus freight and prep
- Pressed-in hull strakes for enhanced performance Reverse chine hull design for drier ride & better handling Welded-in longitudinal stringer system for full-length support
- 11" (27.94 cm) gunnels for strength & rigidity w/storage below Full-length non-skid grip mats on top of gunnels · Pressure-treated floor & deck(s) w/limited lifetime warranty All compartment lids are flush-mount, insulated, carpeted
- & all-aluminum for structural rigidity, tight fit & long-term durability Molded bow storage box/cooler w/raised lip for drier storage ELECTRICAL
- · 1,000 GPH (3,785.41 LPH) bilge pump Bow. console & interior courtesy light
- Stowable navigation lights w/NEW LED courtesy light at bow Interstate® batteries: 1 cranking & 2 trolling plus 4 battery trays Bow panel w/trolling motor receptacle, 12V outlet, bow aerator & trim
- Port Console 12V outlet & 2 NEW 12V outlets on side panels Wiring system wrapped in abrasion-resistant protective conduit TRAILER Custom, tandem-axle trailer w/GALVASHIELD® Impact
- · Inside-the-frame-brake line system w/1-point bleed Hydraulic drum brakes on both axles. Chrome wheels & matching hub covers w/13" (33.02 cm) radial tires
- Super Lube hubs for quick & complete hub lubrication Spare tire carrier w/matching spare tire Space-saving swing-away tongue to reduce storage length Pivot-up locking jack w/swivel wheel & heavy-duty winch
- Integrated trailer boarding steps & safety handle for bow boarding Outboard support to reduce hull & transom stress while towing Heavy-duty upright load guides for easy, centered loading Submersible LED lighting Nylon tie-down straps (supplied w/boat package) & safety cables
- TOMMAMAND LEMMAN 200 XL Pro XS® 4STF \$43,700
- 200 XL Pro XS® 4STR w/DTS \$45,025 225 XL Pro XS® 4STR w/DTS \$46,945 Plus freight and prep Bow Humminbird® HELIX™ 7 DI G3N fishfinder w/GPS

Minn Kota® Terrova® 24V, 80-lb. (36.29 kg) thrust, 60" (1.52 m) shaft,

Console Humminbird® HELIX™ 7 SI G3N fishfinder w/GPS

foot-control trolling motor w/i-Pilot®

· Commercial-grade vinyl floors/decks..

Premium poleless rope ratchet cover—Black ...

· Ski tow pylon

- Upgraded trailer w/custom aluminum wheels, matching custom aluminum spare & 13" (33.02 cm) radial tires Color: DIAMOND COAT™ Starlite Red or TRACKER® Black **OPTIONS**
- VERSATRACK® accessories . \$35-\$230 Remote Kicker motor shifter w/MCMS rigging .... Remote Kicker motor shifter w/DTS rigging & power steering: \$1,835 Set-back transom designed to deliver undisturbed water to the Mercury® 9.9 EXLPT FourStroke Command Thrust ProKicker .. \$3,370 Seat caddy. 2-tone port or starboard bow cushion—Black & Charcoal ... Power steering upgrade for DTS motor .. Rope ratchet cover—Charcoal ..

For complete list of features, options and specs, visit **TRACKERBOATS.COM** Option price shown does not include freight & dealer installation

Front curtain set for Bimini top w/front & WT curtain—Black: \$300

Birmini top w/boot, frame & VERSATRACK® hardware—Black: \$915

Enclosure set for Rimini ton w/front WT side & aft curtains—Black: \$870.

LENGTH

8/1.100 lbs. 19' 8'6" 225 (5.79 m) (2.59 m) Bottom width 7' 4" (2.24 m) Transom height 23" (58.42 cm) Deadrise at bow/transom 35°/20° Average dry weight 2,001 lbs. (998.36 kg)

BEAM



EST. SPEED MPH

40-43

\_

Stowable navigation lights w/NEW LED courtesy light at bow

MAX. WEIGHT CAP.

2.000 lbs.

(907.18 kg)

MERCURY® MOTOR OPTIONS

200 XI Pro XS® 4STR

200 XL Pro XS® 4STR w/DTS

225 XL Pro XS® 4STR w/DTS

150 XL 4STR

FUEL CAP.

**47** gal.

PRICE

\$36,995

\$41 700

\$43,025

\$44,945

#### **FEATURES**

Package height

Package width

Storage length

LIVEWELL SYSTEMS

CONSOLE

INTERIOR

PERFORMANCE

.. \$350

COMFORT, CONVENIENCE & PEACE OF MIND

Average package weight 4,219 lbs. (1,913.71 kg)

- Backed by the TRACKER® PROMISE & limited lifetime hull warranty NMMA® certified
- Flotation meets or exceeds NMMA® & U.S.C.G. requirements
- Easy-fill EPA-compliant fuel tank Aft swim platform w/boarding ladder Removable ski tow pylon

w/port bait bucket holder, timer, recirculator & pump-out system

Passenger console w/NEW larger lockable storage, drink holders & tray

Adjustable aerator heads for maximum water control

Thru-bolted trolling motor mount for extra strength

SeaStar™ hydraulic steering w/tilt

\*Plus freight and prep Bow & stern eyes, 6 flip-up cleats incl. 2 midship cleats · Full-length non-skid grip mats on top of gunnels Motor-stop safety lanyard fire extinguisher horn & paddle Pressure-treated floor & deck(s) w/limited lifetime warranty

7' (2.13 m)

8'6" (2.59 m)

22' 8" (6.91 m)

- All compartment lids are flush-mount, insulated, carpeted. Lighted bow 19-gal. (71.92 L) livewell w/timer, recirc. & pump-ou & all-aluminum for structural rigidity, tight fit & durability NEW aft 30-gal. (113.56 L), 16" x 40" (40.64 x 101.6 cm) livewell Molded bow storage box/cooler w/raised lip for drier storage
- Dual 750 GPH (2,839.06 LPH) aerator/fill pumps & dual 500 GPH • 1,000 GPH (3,785.41 LPH) bilge pump (1,892.71 LPH) recirculating/pump-out pumps · Bow, console & interior courtesy light Molded 1-piece construction w/rounded corners for easy cleanu
- Interstate® batteries: 1 cranking & 2 trolling plus 4 battery trays TROLLING MOTOR Bow panel w/trolling motor receptacle, 12V outlet, bow aerator & trim Minn Kota® PowerDrive™ 24V, 70-lb, thrust, 60" shaft trolling motor Port console-mounted 12V outlet

| MAX. HP | MAX. PERSON CAP.

- 2 NFW additional 12V outlets on side panels. • Wiring system wrapped in abrasion-resistant protective conduit Lowrance® HOOK<sup>2</sup> 7 Combo fishfinder w/TripleShot™ & GPS TRAILER
- Custom, tandem-axle trailer w/GALVASHIELD® Impact • NEW port & starboard fiberglass-reinforced acrylic consoles · Inside-the-frame-brake line system w/1-point bleed NEW walk-thru windshields & hatch
- Chrome wheels & matching hub covers w/13" (33.02 cm) radial tires **NEW** integrated tackle storage in consoles Super Lube hubs for quick & complete hub lubrication NEW enclosed console bottom(s) w/removable panel Spare tire carrier w/matching spare tire NEW X-Grip® mobile phone holder
- Space-saving swing-away tongue to reduce storage length Starboard weather-protected AM/FM Bluetooth®-capable stereo Pivot-up locking jack w/swivel wheel Illuminated multifunction tach/trim gauge & speed/fuel gauge Heavy-duty winch w/nylon strap & bow safety strap Voltmeter & water pressure gauge &Illuminated rocker switches
- Integrated trailer boarding steps & safety handle for bow boarding NEW Charcoal console color Outboard support to reduce hull & transom stress while towing · Heavy-duty upright load guides for easy, centered loading · Elevated bow & aft fishing decks w/larger bow storage lids
- Submersible LED lighting 6 pedestal seat base locations · Nylon tie-down straps (supplied w/boat package) & safety cables Fixed-position, sliding driver seat w/air-powered height adjustment & air-ride shock absorption 3 movable, 360°-swivel & lock, folding fishing seats w/air-powered
- neight adjustment & air-ride shock absorption seat pedestals 150 XI 4STR Carpeted trolling motor deck w/drink holder 200 XI Pro XS® 4STR NEW bow starboard compartment box w/larger, carpeted storage • NEW bow backrests w/front-access storage & removable seats 200 XL Pro XS® 4STR w/DTS
- Bow lockable rod box for spinning & baitcast rods to 7' 6" (2.29 m) \*Plus freight and prep 2 top-loading rod boxes in the gunnels for rods to 9' (2.74 m) Bow Humminbird® HELIX™ 7 DI G3N fishfinder w/GPS Lockable closed side storage w/composite door below port gunne Console Humminbird® HELIX™ 7 SI G3N fishfinder w/GPS

225 XL Pro XS® 4STR w/DTS

Hydraulic drum brakes on both axles

Minn Kota® Terrova® 24V, 80-lb. (36.29 kg) thrust, 60" (1.52 m) shaft, NEW removable storage tray for in-floor storage compartment foot-control trolling motor w/i-Pilot® NEW aft center deck step w/lockable storage & 2 drink holders Upgraded trailer w/custom aluminum wheels, matching custom **NEW** aft deck w/split flip sections & **NEW** 18" jump seats

#### · 16-oz. (.45 kg) marine-grade, fishing-friendly carpet on decks & trim Low-maintenance commercial-grade vinyl cockpit floor Aft cranking battery & rigging lockable access hatch

• NEW aft deck port removable rotomolded storage box

Starboard below-console storage w/lockable angled footrest

In-floor center trolling battery storage compartment for up to 3 batteries

• NEW aft deck starboard storage for fourteen 3700-series boxes

Exclusive VERSATRACK® accessory-mounting channel in gunnels

Deep deadrise & reversed chines for smooth, dry ride Set-back transom for fast, smooth takeoff & better performance Pressed-in strakes for optimal performance

Factory-matched, performance-tested propelle

CONSTRUCTION & EXTERIOR

- Color: DIAMOND COAT™ Starlite Red or TRACKER® Black DIAMOND COAT™ finish w/industry-exclusive powder coat & clearcoat All-welded, 2-piece .125 aluminum Deep V hull Robotically welded, all-aluminum box-beam transom
- Pressed-in hull strakes for enhanced performance Reverse chine hull design for drier ride & better handling Welded-in longitudinal stringer system for full-length support

Expanding foam injected into hull cavities for flotation & a quiet ride

11" (27.94 cm) gunnels for strength & rigidity w/storage below

- **OPTIONS**  VERSATRACK® accessories Remote Kicker motor shifter w/MCMS rigging. Remote Kicker motor shifter w/DTS rigging & power steering . \$1,835
- · Premium poleless rope ratchet cover-Black ... Bimini top w/boot, frame & VERSATRACK® hardware—Black . \$915 Front curtain set for Bimini top w/front & walk-thru curtain—Black . \$300 · Full enclosure curtain set for optional Bimini top w/front, walk-

inum spare & 13" (33.02 cm) radial tires Color: DIAMOND COAT™ Starlite Red or TRACKER® Black \$35-\$230

\$39,995

\$44 700

\$46,025

\$47,945

· Seat caddy ... · Power steering upgrade for DTS motor ... · Rope ratchet cover-Charcoal ....

Mercury® 9.9 EXLPT FourStroke Command Thrust ProKicker . \$3.370

Low-maintenance, chemical-resistant vinvl floors/decks .... \$350

For complete list of features, options and specs, visit TRACKERBOATS.COM Option price shown does not include freight & dealer installation

thru, side & aft curtains-Black ...

TRACKERBOATS.COM





# US OPEN BOWFISHING

BIG CEDAR LODGE • TABLE ROCK LAKE, MO APRIL 24–26, 2020 1<sup>ST</sup> PLACE PRIZE OF \$25,000!

> "TRACKER GRIZZLY Sportsman series boats are built with the total sportsman in mind. Whether you are bowfishing, hunting or fishing, you won't find a tougher boat or a better value for you and your family. Bowfishing is one of the fastest growing sports in the outdoors, so don't miss out on the action—check out the GRIZZLY Sportsman series boats today."

> > **John Paul Morris** Founder, **US Open Bowfishing Championship**



