



TITANIUM

TRAVEL TRAILERS and 5TH WHEELS

Designed For Mountain Tough Four Seasons Camping

WHERE IS YOUR NEXT CAMPING ADVENTURE?

26KVS

MOUNTAIN



The Mountain Series is our most versatile series! Designed for camping adventures in all climates and terrain (We combined our most popular features into this one series). These people love camping in all areas. (State & National Parks, National Forest, RV Resorts, KOA, BLM, Off-Grid, etc.)

Available in CreekSide, TimberRidge, & BlackStone Classes. Class names denote size and weight. Glacier Peak Class - 5th Wheel

HIGHLIGHTED FEATURES:

Climate Designed 4 Seasons

Mountain Extreme Thermal Pane Windows Norcold Cold Weather Kit to -0 F Triple Layered Four Seasons Roof Insulation I" Thick Exterior Shower/Luggage Doors Thermal Insulated Skylights & Bedroom Vent XL Furnace (Extreme Camping Heat System) Unique Heated, Insulated Holding Tank Design

Built Tough Off Road Performance

1.2.3 Built Outdoors Tough Warranty Rugged 2" Bonded Aluminum Frame Walls (Every Wall) All Slide-Out Walls Bonded Aluminum Frame (Including Roof) Laminated Fiberglass Slide-Out Floor Custom Built Off Road Chassis Rugged Integrated A-Frame for Strength & Ground Clearance Protected Junction Box Behind Front Cross Member HD KYB Gas Shock Absorbers w/ XL Shock Plate Angle Iron Frame Shackle Supports Rugged Goodyear E Range 10 Ply Tires XL Armor Guard Protected Bumper Metal Weather Guard Awning Shield Marine Grade Aluminum Entry Steps HD Big Tube Rear Ladder Rugged Rubber Diamond Plate Luggage Compartment Flooring Friction Hinge Wind Resistant Entry Door Metal Designed Slam Latch Luggage Doors

autocars a

22FQS

Off Grid Camping Features

Progressive Dynamics 4 Stage Converter W/ Built-In Charge Wizard 80 Gallon Fresh Water Capacity (Most Models) Battery Disconnect Switch Protected Inside Front Luggage Compartment No Boundaries Off Grid Solar Ready Roof Port for Up To 510 Watts Door Side Portable Solar Port for up to 200 Watts Interior & Exterior Energy Saving LED Lights "Outdoors Style" BBQ Hookup Bib & 12' Hose 2 XL 301b Propane Tanks



MOUNTAIN SERIES

0

HIGHLIGHTED FEATURES:

Kitchen

Single Basin Farm Sink w/ Protective Metal Basin Grid LG Solid Surface Countertops Sunken Range w/ Glass Front & Sealed Burners Glass Top Range, Knife Rack & Granite Designed Backsplash Bottom Mount Metal Sink w/ High Rise Pull Out Faucet Pot & Pan Drawer (Most Models) Residential Height Countertops Full Extension 1001b Metal Drawer Guides

Living Room / Slide-Out / Dinette

Vaulted Radius Ceiling Providing Approx. 5" of Addl Headroom Dual Pane Living Room Skylight w/ Shade Outdoors RV Hardwood Plaque Ultra Leather Furniture & Dinette Seats 12V Triple Charge Station (Charges ipads & Cell Phones) Mountain Dinette w/ Family XL Table XL Dinette Drawers XL Panoramic Slide-Out Windows 12V LED Living Room TV HDMI Bluetooth DVD Sound System

Bedroom

Mountain Comfort Premium Mattress 12V USB Ports by Both Night Stands Drawers Underneath Both Sides of Bed XL Bed Night Stands Plywood Bed Support W/ Bed Storage



WHERE IS YOUR NEXT CAMPING ADVENTURE?



TITANIUM

The Titanium Series is our Premium Trim Package that can be applied to all of the floorplans offered in the Mountain Series. If You are the person that loves the features of the premium trim levels in today's trucks (King Ranch, Denali, Laramie Longhorn, High Country, 1794) – then the Titanium Series is definitely for you.

Available in Creekside, TimberRidge, & BlackStone Classes. Class names denote size & weight. Glacier Peak Class - 5th Wheel

Premium Exterior Features

OUTDOORS

MUINATIT

Ground Control TT Auto Leveling System Lamilux HD 4000 High Gloss Silver Fiberglass Silver Fiberglass Front Cap Sleek Design Frameless Thermal Pane Windows Frameless Window Entry Door W/ Black Out Privacy Shade Wireless Rear Observation Camera Slide Topper Awnings - Where Applicable Chrome Door Locks

TITANIUM

Front Automotive Windshield (Select Floorplans) Brushed Aluminum Grab Bar Handle Chrome Luggage Door Handles 15K A/C Rear Back Up Lights Remote Camping Package (Inc: Slideouts, Awning, Outside Lights)



Buckskin Canyon BlackStone 250RDS

TITANIUM

PREMIUM FEATURES:

Interior Features

Hardwood Window Valances Privacy Black Out Roll Shades Hardwood Slide Out Fascia(s) LG Solid Surface Tops (Galley, Lavy, Entertainment Center & Bed Nightstands) Hardwood Raised Panel Knotty Alder Cabinet Doors Digital Thermostat Mountain Lodge Interiors (Hardwood Throughout & All Leather Design) Living Room Coat Hooks on Hardwood (Select Models) Outdoors RV Hardwood Plaque

Mountain Lodge Inspired Kitchen

Stainless Steel Sunken Range, Microwave & Range Hood Upgraded High Rise Kitchen Faucet Hardwood Raised Panel Fridge Insert

Mountain Lodge Bedroom

Yacht Style Window w/ Hardwood Valance (Most Models) Premium Gel Infused Cooling Memory Foam Mattress Mountain Luxury Bedding (Plush Suede Bedspread w/ Accent Pillows) Individual Bedroom Reading Lights (Most Models) Underneath Cabinet Lighting (Most Models) Bedroom TV w/ DVD Dual Pane Skylight w/ Shade (Most Models) 280KVS & 270RLS - Bedroom HDMI Bluetooth Stereo & Ceiling Speakers

Mountain Lodge Bathroom

Undermount Metal Sink LG Solid Surface Top Upgraded Shower Head and Toilet Paper Holder Towel Hooks on Hardwood Lighted Makeup Mirror (Select Models) High Rise Metal Sinlk Faucet



111111

--



Here at the factory in the mountains of Eastern Oregon we know what its like to camp 15 miles down the back-country dirt road as we are surrounded by mountains on all sides! Some of the most pristine / secluded camp sites are in places just like this! We wanted our customers to be able to enjoy these places just like we do, that's why we spend so much effort in design underneath the RV looking at the dirt!

- w/ XL Shock Plate
- MorRyde CRE 3000 Suspension (3" additional Vertical Travel)
- -MorRyde Shackle Kit (Upgraded Bronze Bushings & 7 Grease Fittings)



STANDARD!



"Mountain Extreme" Thermal Pane Windows

OUTDOORS RV MOUNTAIN TOUGH CAMPING

Designed for Mountain States & Western Canada



Thermal Insulated Bedroom Ceiling Vent

Triple Layered Four Seasons

Roof Insulation

50-

30-

Norcld Cold Weather Kits

now come standard on all

refrigerators installed at Outdoors RV Mfg.

enabling them to operate in ambient temperatures

down to 0°.



EQUIPPED FOR EXTREMES

Exterior Shower Insulated by 17 Thick Thermal Insulated Luggage Door



15% Larger XL Furnace (Extreme Camping Heat System)



Fully Enclosed Front to Back Heated & Insulated Underbelly / Mountain Floor Insulation



¹¹" Thick Thermal Insulated Luggage Door Compartments

Reflective Insulation Blanket Applied to Roof, Slide-Out Floor, Entire Underbelly, Additional Wrap Around Holding Tanks

"materials, designs, and specifications are subject to change without notice





COMPACT DESIGN FOR LIGHT-DUTY TOW VEHICLES & SMALLER CAMPSITES. FIBERGLASS FRONT CAP



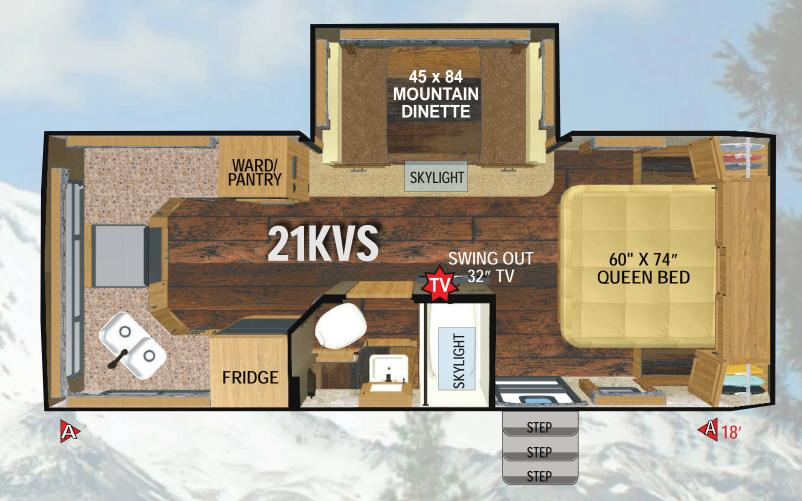


ALL MODELS AVAILABLE IN BOTH MOUNTAIN AND TITANIUM SERIES


DRY WEIGHTS UNDER 6,000 LBS



FLOOR LENGTH FROM 18FT TO 21FT



DRY WEIGHT: 5920 ~ FLOOR LENGTH: 21'



TIMBER RIDGE Class

DESIGNED w/ RUGGED 8" CHASSIS, 5100 LB AXLES, XL GROUND CLEARANCE, FIBERGLASS FRONT CAP, 10 GALLON WATER HEATER, & XL (8 Cu FT) FRIDGE.



DRY WEIGHT: 6150 ~ FLOOR LENGTH:22'



DRY WEIGHT: 6350 ~ FLOOR LENGTH:23'





ALL MODELS AVAILABLE IN BOTH MOUNTAIN AND TITANIUM SERIES

DRY WEIGHTS FROM 6000 TO 7750 LBS

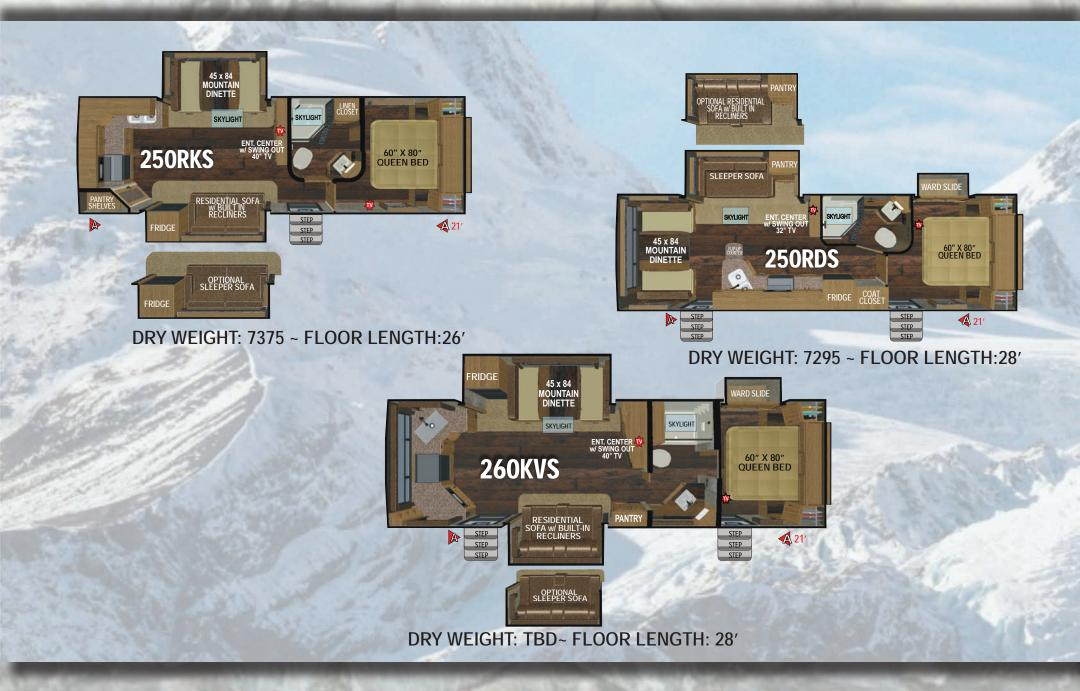
FLOOR LENGTH FROM 22ft TO 28FT



BLACK STONE

DRY WEIGHTS OVER 7000 LBS

FLOOR LENGTH FROM 26FT TO 31FT



MULTIPLE SLIDE-OUTS. DESIGNED w/ RUGGED 8" CHASSIS, 5200 LB AXLES, XL GROUND CLEARANCE, FIBERGLASS FRONT CAP, 10 GALLON WATER HEATER, XL (8 CU FT) FRIDGE, & 16" TIRES STANDARD

AVAILABLE IN BOTH MOUNTAIN SERIES & TITANIUM SERIES



DRY WEIGHT: 8400~ FLOOR LENGTH: 31'

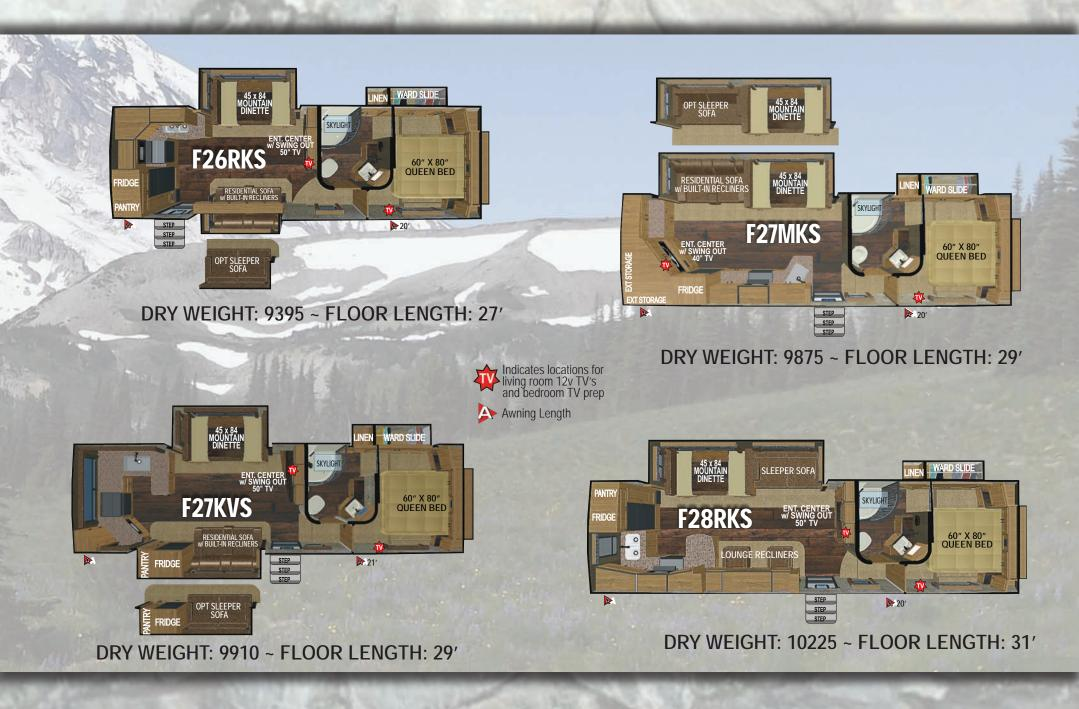


GLACIER PEAK 5th Wheel Class

AVAILABLE IN BOTH MOUNTAIN SERIES AND TITANIUM SERIES

Titanium Series Buckskin Canyon Interior Color

Glacier Peak F26RKS Mountain Series DESIGNED W/ RUGGED 8" CHASSIS, 6000 LB AXLES, XL GROUND CLEARANCE, 16" E RATED TIRES, 50 AMP SERVICE, AUTO LEVELING SYSTEM 10 GALLON WATER HEATER, XL FRIDGE (8 CU FT) & 15K A/C





MOUNTAIN & TITANIUM SERIES

	COMPAC CREEKSII Compact Design Tow Vehicles & S	DE CLASS	SINGLE SLIDE OUTS - 6,000-7,750 LBS TIMBERRIDGE CLASS Designed With Rugged 8" Chassis, 5100 Lb Axles, XL Ground Clearance, Fiberglass Front Cap							MULTIPLE SLIDE OUTS OVER 7,000 LBS BLACKSTONE CLASS Designed With Rugged 8" Chassis, 5200 Lb Axles, XL Ground Clearance, Fiberglass Front Cap						5TH WHEEL CLASS Designed With 16" Goodyear Tires. Auto-Leveling / 50 Amp			
Model	21RBS	21KVS	22FQS	23DBS	24RLS	24RKS	25RDS	26KVS	28BKS	250RKS	250RDS	260KVS	280RKS	280KVS		F26RKS	F27MKS	F27KVS	F28RKS
Full Featured Dry Weight (Ibs)***	5540	5920	6150	6350	6650	6600	7080	7295	7495	7375	7295	7698	8210	8400		9395	9875	9910	10225
Length (Hitch to Back of Ladder)	24'10"	25'10"	26'8"	27'9"	28'8"	28'8"	31'2"	31'2"	32'8"	31'2"	32'3"	32'2"	34'11"	34'11"		30'6"	32'0"	32'9"	34'8"
Fresh Water Capacity (gal)	78	78	80	80	80	80	80	80	80	80	80	80	80	80		80	80	80	80
Water Heater Capacity (gal)	6	6	10	10	10	10	10	10	10	10	10	10	10	10		10	10	10	10
Goodyear Tire Size (load range)	ST225	ST225	ST225/	ST225/	ST225/	ST225/	ST225/	ST225/	ST225/	ST235	ST235	ST235	ST235	ST235		ST235	ST235	ST235	ST235
	75 15E	75 15E	75 15E	75 15E	75 15E	75 15E	75 15E	75 15E	75 15E	80 16E	80 16E	80 16E	80 16E	80 16E		80 16E	80 16E	80 16E	80 16E
Heavy Duty 5 Lug Axles (lbs)	4000 (2)	4000 (2)								-									
Heavy Duty 6 Lug Axles (lbs)	(5100 (2)	5100 (2)	5100 (2)	5100 (2)	5100 (2)	5100 (2)	5100 (2)	5200 (2)	5200 (2)	5200 (2)	5200 (2)	5200 (2)		6000 (2)	6000 (2)	6000 (2)	6000 (2)
Zamp Roof Solar Ready - 8 Gauge Wiring (Watt)	Up To 510	Up To 510	Up To 510	Up To 510	Up To 510	Up To 510	Up To 510	Up To 510	Up To 510	Up To 510	Up To 510	Up To 510	Up To 510	Up To 510		Up To 510	Up To 510	Up To 510	Up To 510
Zamp Exterior Portable Solar Port (Watts)	Up To 200	Up To 200	Up To 200	Up To 200	Up To 200	Up To 200	Up To 200	Up To 200	Up To 200	Up To 200	Up To 200	Up To 200	Up To 200	Up To 200		Up To 200	Up To 200	Up To 200	Up To 200
Climate Designed Furnace	25K	25K	35K	35K	35K	35K	35K	35K	35K	35K	35K	35K	35K	35K		35K	35K	35K	35K
Norcold Fridge Size	L (7)	L (7)	XL (8)	XL (8)	XL (8)	XL (8)	XL (8)	XL (8)	XL (8)	XL (8)	XL (8)	XL (8)	XL (8)	XL (8)		XL (8)	XL (8)	XL (8)	XL (8)
Height (including A/C)	11'3"	11'3"	11'5"	11'5"	11'5"	11'5"	11'5"	11'5"	11'5"	11'6"	11'6"	11'6"	11'6"	11'6"		12'11"	12'11"	12'11"	12'11"
Interior Height	6'11"	6'11"	6'11"	6'11"	6'11"	6'11"	6'11"	6'11"	6'11"	6'11"	6'11"	6'11"	6'11"	6'11"		8'3"	8'3"	8'3"	8'3"
50 Amp Service	NA	NA	NA	NA	NA	NA	NA	NA	NA	OPT.	OPT.	OPT.	OPT.	STD.		STD.	STD.	STD.	STD.
Propane Capacity (ibs)	60	60	60	60	60	60	60	60	60	60	60	60	60	60		60	60	60	60
Grey Water Holding Tank (gal)	50	50	50	50	50	40/40	50	40/40	40/40	40/40	50	40/40	40/40	40/40		40/40	40/40	40/40	40/40
Black Water Holding Tank (gal)	40	40	40	40	40	40	40	40	40	50	50	50	50	50		50	50	50	50
Cargo Carrying Capacity (lbs)***	2710	2330	3845	3645	3345	3395	2915	2700	2500	3625	3705	3302	2790	2600		3600	3120	3085	2770
Hitch Dry Weight (lbs)***	650	695	635	695	795	695	720	760	875	780	775	905	805	995		1995	2135	2150	2375
Maximum Trailer Weight (lbs)	8250	8250	9995	9995	9995	9995	9995	9995	9995	11000	11000	11000	11000	11000		12995	12995	12995	12995
Titanium Series																			
Full Featured Dry Weight (Approx. lbs)	6020	6400	6630	6830	7130	7080	7560	7775	7975	7855	7775	8178	8690	8880		9670	10150	10185	10500

*Optional Goodyear 16" 235 80 16E Tires Available on TimberRidge Class (Will Add 1" to Overall Height) **Prices, materials, designs and specifications are subject to change without notice.

***The posted weights above do not account for water, propane, batteries or factory installed options

****All Mountain & Titanium floorplans are 96" in width

Please check out our website, www.outdoorsrvmfg.com for standard/optoional features, product videos, photo galleries & the most current product information







Your Local Outdoors RV Dealer is:

COFF ROAD COFF CO

Jan 2021 - Product information is accurate as of the date of publication of this brochure. Outdoors RV is continuously improving product design features, materials, components and these items are subject to change without notice or obligation to Outdoors RV.