





Tasteful design, combined with a unique combination of style, value and preferred amenities make travel in the Sunseeker comfortable and loads of fun. Sunseeker's unique split level design provides maximum headroom in the living area, while still offering pass-through storage on every floorplan. Plus, all Sunseekers are "Certified Green" by TRA Certification.

### **LE TOP FEATURES**

- Crowned, laminated fiberglass roof
- One-piece seamless fiberglass cap
- Two cab-over windows (Bunk area)
- Slide out awning toppers
- Heated enclosed tanks (N/A 2250SLE, 2550DSLE)
- Enclosed dump station (N/A 2250SLE, 2550DSLE)
- 40" 12V LED TV
- Integrated entry step
- Two large storage drawers in dinette
- Black-out roller shades
- 2" Thick gel coat sidewalls with lightweight composite waterproof material
- Upgraded appliances with 1.3 cu. ft. convection microwave
- Overhead bunk ladder
- Side view and back-up cameras
- Maxx Air multi-speed power fan with cover (Kitchen)
- High pressure oxygen infused shower head
- Optional solar powered 12V charging system







### LE PREMIER PACKAGE

Every LE model includes this package.

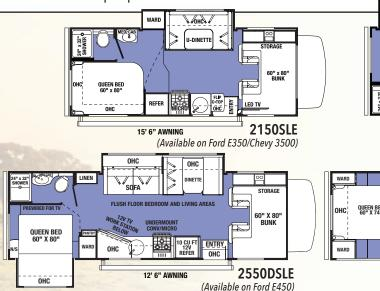
- Back-up camera/side view cameras with rear view mirror monitor
- Fiberglass front cap
- In-dash premium sound system with Bluetooth
- Undermount 1.3 cu. ft. stainless steel convection microwave
- 10.7 Cu. ft. 12V refrigerator
- Winegard Air 360+ antenna with Gateway 4G WiFi prep
- Slideroom toppers
- •15,000 BTU ceiling ducted, ultra quiet roof air with heat pump

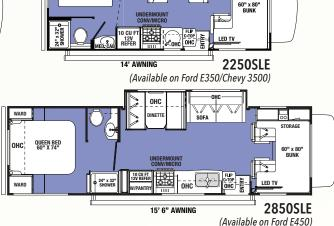


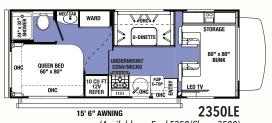
QUEEN BED 60" x 80" 3250DSLE kid's zone with fold-down bunk, sofa sleeper, seat belts and an entertainment center, included on all LE models. Black Diamond Walnut cabinetry and Platinum decor shown.

## **EXPERIENCE MORE**

FORD / CHEVY	2150SLE	2250SLE	2350LE	2550DSLE	2850SLE	3250DSLE
Wheelbase	158" • 159"	158" • 159"	158" • 159"	190"	220"	220"
GVWR	12500 • 12300	12500 • 12300	12500 • 12300	14500	14500	14500
GAWRR	8500 • 9600	8500 • 9600	8500 • 9600	9600	9600	9600
GAWRF	5000 • 4600	5000 • 4600	5000 • 4600	5000	5000	5000
UVW	10280 • 10050	9769 • 10590	10050 • 10130	11443	11742	12580
GCWR	18000 • 20000	18000 • 20000	18000 • 20000	22000	22000	22000
CCC	2327 • 3748	2695 • 3610	2656 • 4070	3057	2758	1920
Fuel Capacity (Gal)	55 ● 57	55 ● 57	55 <b>•</b> 57	55	55	55
Hitch Rating/Tongue Weight	5000/500 5000/500	5000/500 5000/500	5000/500 5000/500	7500/750	7500/750	7500/750
Length - Bumper To Bumper	24'-6" • 25'	23'-10" • 24'-4"	24'-6" • 25'	29'-4"	31′-5″	32'-3"
Exterior Height With A/C	11′-3″	11′-3″	11′-3″	11′-4″	11′-3″	11'-3"
Exterior Width	101"	101"	101"	101"	101"	101"
Interior Width	95.5"	95.5"	95.5"	95.5"	95.5"	95.5"
Interior Height Front/Rear	84"/77"	84"/77"	84"/77"	84"	84"/77"	84"/77"
Fresh/Grey/Black Water (Gal)	44/39/39	35/32/27	44/39/39	44/33/32	44/39/39	44/39/39
L.P. Capacity (Lbs.)	41	41	41	41	41	41
Awning Length	15′-6″	14′	15′-6″	12'-6"	15′-6″	11′
Water Heater (Gal)	6	6	6	6	6	6
Exterior Storage (Cu. Ft.)	61	32	61	45.9	102	80







(Available on Ford E350/Chevy 3500)



(Available on Ford E450)



3010DS shown with Black Diamond Walnut cabinetry and Platinum decor.

### **CLASSIC TOP FEATURES**

- Lane detection monitoring system
- 7' Ceiling height
- Crowned, laminated fiberglass roof
- Trekker cap option with built-in entertainment center and storage IPO overhead bunk
- 2" Thick gel coat sidewalls with lightweight composite waterproof material
- EZ Ryde premium suspension Slide out awning toppers system includes Bilstein shocks, Firestone Ride-Rite™ air springs and Hellwig sway bar
- Heated enclosed tanks
- Water filtration system
- Electric awning with LED lights
- Integrated entry step
- Valve extensions for rear tires Optional 12V theater seating

- 7,500 Lb. tow rating (Ford only)
- Two cab-over windows (Bunk area)
- Upgraded appliances with 1.3 cu. ft. convection microwave
- 10.7 Cu. Ft. 12V refrigerator
- 40" 12V LED TV (32" on 3010DS)
- Standard side view and back-up cameras
- Premium in-dash CarPlay/ Android Play stereo
- Maxx Air multi-speed power fan with cover
- Solar prep
- Optional solar powered 12V charging system (Additional panels can be easily added)



Classic shown with seamless front cap for enhanced aerodynamics, two large overhead bunk windows for pass-through ventilation, and Carbon full body paint.



### CLASSIC PREMIUM CAMPING PACKAGE

Every Classic model includes this package.

- System (N/A Chevy)
- Lane detection monitoring system
- Undermount stainless steel 1.3 cu. ft. convection microwave
- 10.7 Cu. ft. 12V refrigerator
- Heated remote exterior mirrors
- Back-up camera/side view cameras with monitor
- 12V bedroom TV

- EZ Ryde premium Suspension In-dash CarPlay/Android Play radio
  - Winegard Air 360+ antenna with Gateway 4G WiFi capability
  - Slide room toppers
  - Ultra leather driver/ passenger seating
  - Fiberglass running boards
  - LP Quick connect
  - 15,000 BTU ceiling ducted, ultra quiet roof air with heat pump



2440DS the optional Trekker cap includes a storage-friendly entertainment center. Shown in Vermont Oak.



### **ENJOY MORE**



2440DS spacious rear bath with a glass door and integrated shelving in the shower surround, plus exceptional closet storage.

All Classic floorplans are available with the B+ Trekker cap option that eliminates the overhead bunk for improved performance.



### SAFE, COMFORTABLE DRIVING FEATURES

### LANE DETECTION MONITORING SYSTEM

(N/A on LE and Transit models)

- NEW Voyager® VBSD1 Blind Spot Detection System
- Specifically engineered to enhance Class C motorhome safety
- Visual and audible alerts warn drivers of obstacles not visible in the rear view mirror
- Uses radar detecting sensors on the rear corners of the motorhome that communicate with LED beacons in the cab
- Beacons remain lit until the blind spot is clear
- Beacon flashes with an audible alert when turn signal is engaged



Our upgraded suspension system enhances comfort and performance for a more enjoyable drive. The system includes: Bilstein® Shocks, Hellwig RV Sway Bars and Firestone Ride-Rite Air Springs Available on Classic models, built on Ford E-450. (N/A on Chevy)



#### Hellwig RV Sway Bar Advantages

- Increase driving stability at highway speeds and reduce the effects of crosswind
- Improve traction and cornering abilities for safer driving
- No more white knuckle driving
- Most effective handling upgrade available for RVs
- Lifetime warranty

#### Firestone Ride-Rite Advantages

 Adjustable air springs provide an improved ride, and a better way to balance loads



# BILSTEIN

#### Bilstein® Shock Advantages

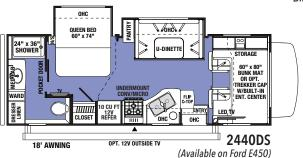
- Monotube gas pressure shock absorbers virtually eliminate excessive sway and bounce
- Tested and tuned for your specific motorhome, for a safe and enjoyable ride
- Improved handling and consistent performance
- 228% Larger piston creates greater sensitivity and tighter vehicle control
- Lifetime warranty







3010DS shown with Black Diamond Walnut cabinetry and Platinum decor.





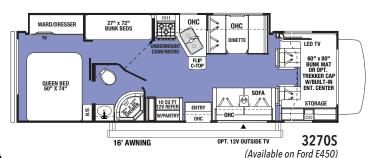
OPT. 12V OUTSIDE TV

18' AWNING

60" x 80" BUNK MAT OR OPT TREKKER CAP W/BUILT-IN ENT. CENTER QUEEN BED 60" x 74" 3010DS OPT. 12V OUTSIDE TV 15" 6" AWNING (Available on Ford E450)

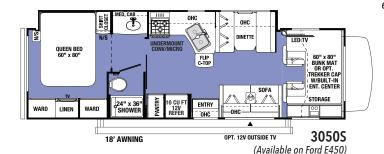
2500TS

(Available on Ford E450)



QUEEN BED 60" x 74" TREKKER CAL 2860DS

16' AWNING



2860DS Shown with outside kitchen, including an

electric induction cooktop.

OPTION



12V POWER THEATER SEATING



Optional 12V power theater seating with adjustable foot rests. (Classic, MBS)

GVWR (Gross Vehicle Weight Rating) - is the maximum permissible weight of the unit when fully loaded. It includes all weights, inclusive of all fluids, occupants, cargo, optional equipment and accessories. For safety and product performance do NOT exceed the GVWR.

GCWR (Gross Combined Weight Rating) - Is the maximum permissible loaded weight of your motor home and any towed trailer or towed vehicle. Actual GCWR of this vehicle may be limited by the sum of the GVWR and the installed hitch receiver maximum capacity rating; see hitch rating label for detail.

GAWR (Gross Axle Weight Rating) - is the maximum permissible weight, including cargo, fluids, optional equipment and accessories that can be safely supported by each axle.

(Available on Ford E450)

UVW (Unloaded Vehicle Weight)\* - is the typical weight of the unit as manufactured at the factory. It includes all weight at the unit's axle(s), including full fuel, all fluids and LP Gas. The UVW does not include cargo, fresh potable water, additional optional equipment or dealer installed accessories.

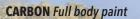
\*Estimated Average based on standard build optional equipment.

CCC (Cargo Carrying Capacity)\*\* - is the amount of weight available for fresh potable water, cargo, passengers, additional optional equipment and accessories. CCC is equal to GVWR minus UVW. Available CCC should accommodate fresh potable water (8.3 lbs per gallon). Before filling the fresh water tank, empty the black and gray tanks to provide for more cargo capacity. \*\*Estimated average based on standard build optional equipment.

Each Forest River RV is weighed at the manufacturing facility prior to shipping. A label identifying the unloaded vehicle weight of the actual unit and the cargo carrying capacity is applied to every Forest River RV prior to leaving our facilities. The load capacity of your unit is designated by weight, not by volume, so you cannot necessarily use all available space when loading your unit. Actual towing capacity is dependent upon your particular loading and towing circumstances, which includes the GVWR, GAWR and GCWR as well as adequate trailer brakes. Please refer to the Operator's Manual of your vehicle for further towing information.

### PAINT OPTIONS

**STANDARD** Exterior graphics



#### **CANYON RED** Full body paint







	The second second	The second secon	The state of the s		Total Control of the	
FORD CLASSIC	2440DS	2500TS	2860DS	3010DS	3050S	3270S
Wheelbase	182"	182"	202"	220"	220"	220"
GVWR	14500	14500	14500	14500	14500	14500
GAWRR	9600	9600	9600	9600	9600	9600
GAWRF	5000	5000	5000	5000	5000	5000
UVW	11690	11873	12500	12780	12910	12917
GCWR	22000	22000	22000	22000	22000	22000
CCC	2810	2627	2000	1720	1590	1583
Fuel Capacity (Gal.)	55	55	55	55	55	55
Hitch Rating/Tongue Weight	7500/750	7500/750	7500/750	7500/750	7500/750	7500/750
Length - Bumper To Bumper	27'-1"	27′-1″	30′-9″	32'-3"	31′-11″	31' - 11"
Exterior Height With A/C	11′-3″	11′-3″	11′-3″	11′-3″	11′-3″	11′-3″
Exterior Width	101"	101"	101"	101"	101"	101"
Interior Width	95.5"	95.5"	95.5"	95.5"	95.5"	95.5"
Interior Height Front/Rear	84"/77"	84"/77"	84"/77"	84"/77"	84"/77"	84"/77"
Fresh/Grey/Black Water (Gal.)	44/39/39	44/39/39	44/39/39	44/39/39	44/39/39	44/39/39
L.P. Capacity (Lbs.)	41	41	41	41	41	41
Awning Length	18′	18′	14′	15' - 6"	18′	16′
Water Heater (Gal.)	6	6	6	6	6	6
Exterior Storage (Cu. Ft.)	50	50	62.5	101.7	81.8	81.8

### **CABINETRY**

**VERMONT OAK** 



### DECOR PLATINUM



#### SLATE



### ALL NEW FROM FORD

- Ford 7.3L V8 premium engine
- 6-Speed Ford TorgShift® automatic transmission
- 350 HP with 468 lb.-ft. of torque



OPTIONAL DUAL AIR CONDITIONING SYSTEM

(Available on 2860DS, 3010DS, 3050S, 3270S)

• Power shedding system allows smooth operation on a 30 AMP service



### OPTIONAL ROOF-MOUNT **SOLAR CHARGING SYSTEM UPGRADE AVAILABLE**

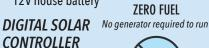


• Freedom to explore off-grid locations

 High-efficiency monocrystalline solar panel

• Easily expandable

 Includes additional 12V house battery



 Produces more charging power

• Displays solar charge and battery capacity

**WHY ADD** 

SOLAR?

**SAVINGS** 

Extends battery life by 50%

QUIET Alternative to generators





Large panoramic windows with black-out shades for plenty of fresh air and natural light.



12V 4-Port USB charging station (Living room/bedroom, N/A LE)



Cordless charging plate





LED lights generate almost no heat compared to incandescent lights and use substantially



Winterizing tube provides easy access for quick maintenance includes bypass valve. (N/A 2250SLE, 2550DSLE)



Sunseeker is equipped with a residential mattress for a good night's sleep.



Outside speakers

This compact unit filters water for the entire coach, eliminating unwanted contaminants and odors, ensuring safe drinking water for you and your family. (N/A LE)



7,500 Lb. Tow capacity (Ford £450)



Sunseeker is appointed with rich residential style cabinetry with soft touch self-closing



Winegard Air 360+ amplified omni antenna with Gateway 4G WiFi capability can be used while in motion or parked.



Two batteries in a single housing for easy access. (One battery in LE and Transit)



High pressure, oxygen infused shower head conserves water, energy and tank life.



Optional 12V power theater seating with adjustable foot rests (Classic, MBS).



Durable, easy to clean (R-18) crowned fiberglass roof sheds water and doesn't cause black streaks like a rubber roof.



Sunseeker's entry step is integrated into the sidewall. No more slippery, or damaged power steps. (N/A MBS)



Built-in step well lock box adds security. (N/A Transit)



Maxx Air multi-speed power fan recirculates air throughout the entire coach.

Progressive Dynamics patented 4-stage Charge Wizard® converter system has been shown to increase battery life by 2 to 3 times or more. It constantly monitors

or more. It constantly monitors battery usage and voltage, then selects one of four operating modes to properly charge and maintain the battery. Boost, Normal, Storage and Equalization.



Heated/enclosed holding tanks use warm air from the furnace to protect tanks and valves. (N/A 2250SLE, 2550DSLE, MBS and Transit)



Comfortable sofa with a drink tray converts to a convenient sleeping area.



The 9" touch screen in-dash stereo system pairs up with your smart phone for access to Apple CarPlay/Android Play GPS and other applications. (N/A on LE, MBS and Transit)



This holding tank vent cap eliminates odors and gases from the holding tanks and exhausts them out the roof, without the use of costly chemicals.



15,000 BTU ceiling ducted, ultra quiet roof air conditioner with heat pump (Heat pump N/A – Dual AC option, Transit Series)



Extend and retract the power awning with LED lights at just the push of a button. Both arms are adjustable to get just the right angle.



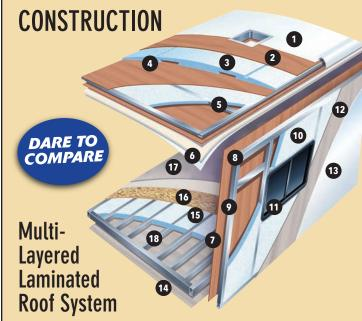
Optional exterior entertainment center (NA LE and Transit)



#### **INTERACTIVE MOBILE MANUALS**

Download our mobile app or visit our dynamic online manual to enhance your ownership experience. These interactive options provide incredible ease and insight into use, maintenance and enjoyment of your Sunseeker product. Ranging from "How-To" videos, pictures and illustrations of various components, systems and features, to fully searchable content and downloadable PDFs for

individual component owner's manuals, answers are always just a click away. View the online manual at www.forestriverinc.com/ownersmanuals, or download our FREE app from the App Store or GooglePlay!



- 1. Crowned Fiberglass Roof
- 2. Lauan Decking
- **3.** Block Foam Insulation
- 4. A/C Ducts
- 5. Tubular Aluminum Framing
- f. Interior Ceiling Material

#### **Vacuum-Bond Laminated Sidewalls**

- 7. Decorative Interior Wall Board
- **8.** Tubular Aluminum Framing
- 9. EGS Metal Backers
- **10.** Block Foam Insulation
- 11. Opening Framed In Aluminum
- **12.** Lightweight Composite Waterproof Material
- **13.** Gelcoat Fiberglass Exterior

#### Vacuum-Bond Laminated Floor System

- **14.** Fiberglass Bottom Board
- **15.** Block Foam Insulation
- **16.** Seamless Floor Decking
- **17.** Resilient Cold-crack Resistant Floors Throughout
- 18. Aluminum Framing



#### Strong, SuperLite Walls

All Sunseeker models use SuperLite composite instead of a wood substrate on the sidewalls. It is lightweight, formaldehyde free and is not affected by moisture.



SUNSEEKER 2" Wall with Block Foam and SuperLite (R-10) (Ford & Chevy only)



### MERCEDES-BENZ® SERIES

The quality you've come to expect, paired with a fuel efficient diesel platform.

#### MBS TOP FEATURES

- Lane detection monitoring system
- Multiplex smart phone remote and monitor system
- Trekker cap option with built-in entertainment center and storage IPO overhead bunk
- Swivel driver and passenger seats with removable table
- 10.7 Cu. ft. 12V refrigerator
- Upgraded appliances with 1.3 cu. ft. convection microwave
- Adjustable, electric awning with LED light strip
- Crowned, laminated fiberglass roof
- Standard side view and back-up camera
- Water filtration system
- TruTank accurate tank level monitoring system
- Programmable automatic generator start
- Gel coat sidewalls with "Superlight" composite
- Standard rear stabilizer jacks
- Slide out awning toppers
- Optional 3.2KW diesel generator
- Optional 4-Point hydraulic auto-leveling system

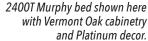


2400Q shown with standard power leather swivel seats and booster cushions.











(Available on Sprinter 3500)



**BLUETEC DIESEL ENGINE** 

BlueTec SCR Technology is one of the world's

cleanest diesel engines, delivering more power,

while producing fewer

emissions. The 3.01 V-6

engine boasts 188 hp and

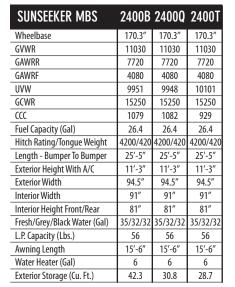
325 lb-ft of rated torque.

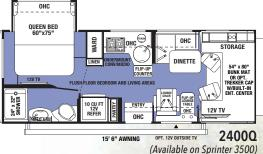
### Optional solar powered 12V charging system

### MBS PREMIUM CAMPING PACKAGE

Every MBS model includes this package.

- Undermount 1.3 cu. ft. stainless steel convection microwave
- Lane detection monitoring system
- Smart phone in-coach remote system
- 10.7 Cu. ft. 12V refrigerator
- Back-up camera/side view cameras with overhead rear view mirror monitor
- Winegard Air 360+ antenna with Gateway 4G WiFi capability
- 12V bedroom TV
- Slide room toppers
- Rear stabilizer jacks
- Leather driver/passenger swivel seating with boosters
- Solid surface kitchen countertops
- Fiberglass running boards
- LP Quick connect
- 15,000 BTU ceiling ducted, ultra quiet roof air with heat pump







Both MBS and Transit models are available with standard graphics and a choice of two full body paint schemes.



METALLIC Full body paint - MBS Shown with the Optional B+ Trekker Cap, available on all MBS Floorplans

**GRAPHITE** Full body paint - MBS Shown with the standard cabover bunk





#### TRANSIT SERIES

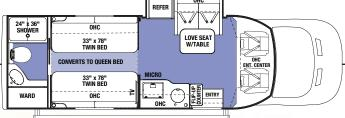
The ultra-light Sunseeker TS is engineered for fuel efficiency with eco-friendly building materials

- Engineered for fuel efficiency
- Ford EcoBoost 3.5L V6
   EcoBoost gas engine
   with Ford port fuel/direct injection (PFDI)
- 275 HP with 262 lb.-ft. of torque
- 10 Speed automatic transmission



TS2380 shown in Black Diamond Walnut cabinetry with Slate decor.







ALL-WHEEL
DRIVE
AVAILABLE

TS2380 (Ford EcoBoost 3.5L gas engine)

TS2370 (Ford EcoBoost 3.5L gas engine)



STANDARD Exterior graphics - Transit

### TRANSIT TOP FEATURES

- Ultra-light, eco-friendly building materials
- Frameless windows
- Class-leading, pass-through storage
- Residential style cabinetry
- 12V LED TV
- 5.3 Cu. ft. Eurostyle refrigerator operates on 12V/110/LP
- Undermount .9 cu. ft. convection microwave
- 8" Touch screen Ford Sync radio
- All enclosed bathrooms with privacy door (No wet baths)
- Passenger swivel seat
- Back-up and side view cameras
- Power awning with LED light strip

- Exterior speakers
- Interior surround sound entertainment system
- Truma Combi electric heat and high efficiency water heater
- TS2370 includes power twin beds that convert into a queen size bed
- Optional all wheel drive



SLATE DECOR

TS2370	TS2380
178	178
10360	10360
7275	7275
4130	4130
8714	8145
13500	13500
1646	2215
25	25
26'-1"	25'-6
10'-5"	10'-5"
87"	87"
84"	84"
78"	78"
35/30/28	35/30/30
41	41
15′	15′
2.5	2.5
30.5	29
	178 10360 7275 4130 8714 13500 1646 25 26'-1" 10'-5" 87" 84" 78" 35/30/28 41 15' 2.5

#### STANDARD FEATURES & OPTIONS

12 Months/12,000 mile basic limited warranty   S	WARRANTY	LE	CL	MBS	TS
SYSTEMS	12 Months/12,000 mile basic limited warranty	S	S	S	S
Battery disconnect	Chassis warranty (see owners manual)				
Water heater bypass         S         S         S         S         S         S         S         C         Deep cycle coach batteries         O         S         S         -         -         S         C         -         -         S         C         -         -         S         C         -         S         S         S         L         C         10 per cycle coach battery         S <t< td=""><td>SYSTEMS</td><td>LE</td><td>CL</td><td>MBS</td><td>TS</td></t<>	SYSTEMS	LE	CL	MBS	TS
2) Deep cycle coach batteries	Battery disconnect	S	S	S	S
1)   Deep cycle coach battery   S	Water heater bypass	S	S	S	S
LED lighting	(2) Deep cycle coach batteries	0	S	S	-
Easy Access battery in step-well	(1) Deep cycle coach battery	S	-	-	S
Built-in step well lock box adds security   S   S   S   S   S   S   S   S   S	LED lighting	S	S	S	S
30 Amp service with power cord	Easy Access battery in step-well	S	S	S	S
60 Amp Progressive Dynamics converter         S         S         S           6 Gallon DSI gas/electric water heater         S         S         S         -           30,000 BTU furnace         S         S         S         -           Truma Combi water heater/furnace         -         -         -         S         S         S           Emergency start switch         S	Built-in step well lock box adds security	S	S	S	-
6 Gallon DSI gas/electric water heater  8 S S S - 30,000 BTU furnace  8 S S S - Truma Combi water heater/furnace  8 S S S - Truma Combi water heater/furnace  8 S S S - Satellite/cable connection  8 S S S S S Satellite/cable connection  8 S	30 Amp service with power cord	S	S	S	S
30,000 BTU furnace	60 Amp Progressive Dynamics converter	S	S	S	S
Truma Combi water heater/furnace	6 Gallon DSI gas/electric water heater	S	S	S	-
Emergency start switch  Satellite/cable connection  Satell	30,000 BTU furnace	S	S	S	-
Satellite/cable connection  S S S S S S S S S S S S S S S S S S S	Truma Combi water heater/furnace	-	-	-	S
13,500 BTU ceiling ducted high efficiency roof air 15,000 BTU ceiling ducted, ultra quiet roof air with heat pump (N/A w/dual AC option) 4.0 KW Gas generator (Ford only) 5 S S 3.6 KW LP generator (Mercedes only) 7.8 KW Gas generator (Mercedes only) 7.8 KW Gas generator (Only available on gasoline model) 7.9 S C S 7.0 S C C S 7.0 Water filtration system 7.0 S S S S 7.0 Water filtration system 8.1 S S S S 8.2 S S S S S S S S S S S S S S S S S S S	Emergency start switch	S	S	-	S
15,000 BTU ceiling ducted, ultra quiet roof air with heat pump (N/A w/dual AC option)  4.0 KW Gas generator (Ford only)  5	Satellite/cable connection	S	S	S	S
(N/A w/dual AC option) 4.0 KW Gas generator (Ford only) 5 S 3.6 KW LP generator (Mercedes only) S - 2.8 KW Gas generator (Only available on gasoline model) S EZ Ryde upgraded suspension system (Ford only) - S Water filtration system - S S Heated, enclosed holding tanks and valves (N/A 2250SLE, 2550DSLE) - Arctic Package (12V tank heaters) - O O S Optional dual A/C with power shedding system (Most models) - O O S Optional dual A/C with power shedding system (Most models) - O O S G Winegard Air 360+ digital antenna - S S S S Gateway 4G WiFi capability - S S S Firefly multiplex monitoring system with smart phone remote - S S S 190 Watt roof-mounted solar powered 12V charging system (IPO side-mounted charger prep) - S S S S S S S S S S S S S S S S S S S	13,500 BTU ceiling ducted high efficiency roof air	_	-	-	S
3.6 KW LP generator (Mercedes only) 2.8 KW Gas generator (Only available on gasoline model) 5. FZ Ryde upgraded suspension system (Ford only) 7. S - S S - S S - S S - S S - S S - S S - S S - S S - S S - S S - S S - S - S S		S	S	S	-
2.8 KW Gas generator (Only available on gasoline model)  EZ Ryde upgraded suspension system (Ford only)  Water filtration system  - S S S  Heated, enclosed holding tanks and valves (N/A 2250SLE, 2550DSLE)  S S  Arctic Package (12V tank heaters)  Optional dual A/C with power shedding system (Most models)  - O  CO, LP and smoke detector  Winegard Air 360+ digital antenna  Gateway 4G WiFi capability  - S S S  Firefly multiplex monitoring system with smart phone remote  - S S S  S  190 Watt roof-mounted solar prep connection (N/A with roof-mounted solar)  S S S S  190 Watt roof-mounted solar powered 12V charging system (IPO side-mounted charger prep)  EXTERIOR  LE CL MBS TS  2" Aluminum framed laminated sidewalls  5 S S S  S  Gel Coat exterior fiberglass  Block foam insulation  S S S S  S  S  Cone-piece fiberglass front cap  Roto-cast storage compartments  Driver side security light  Fiberglass running boards  Aluminum running boards	4.0 KW Gas generator (Ford only)	S	S	-	-
EZ Ryde upgraded suspension system (Ford only)  Water filtration system  - S S S  Heated, enclosed holding tanks and valves (N/A 2250SLE, 2550DSLE)  S S  Arctic Package (12V tank heaters)  O Dytional dual A/C with power shedding system (Most models)  - O  CO, LP and smoke detector  S S S S  Winegard Air 360+ digital antenna  S S S S S  Gateway 4G WiFi capability  - S S S  Firefly multiplex monitoring system with smart phone remote  - S -  TruTank tank level monitoring system (I/A with roof-mounted solar)  Side-mounted solar prep connection (N/A with roof-mounted solar)  S S S S  190 Watt roof-mounted solar powered 12V charging system (I/PO side-mounted charger prep)  EXTERIOR  LE CL MBS TS  2" Aluminum framed laminated sidewalls  5 S S S  Gel Coat exterior fiberglass  Block foam insulation  S S S S  S  S  S  S  S  S  S  S  S  S	3.6 KW LP generator (Mercedes only)	-	-	S	-
Water filtration system  Heated, enclosed holding tanks and valves (N/A 2250SLE, 2550DSLE)  Firefly a monitoring system (Most models)  Optional dual A/C with power shedding system (Most models)  Optional dual A/C with power shedical system (Most models)  Optional dual A/C with power shedding system (Most models)  Optional dual A/C with power shedding system (Most models)  Optional dual A/C with power shedding system (Most models)  Optional dual A/C with power shedding system (Most models)  Optional dual A/C with power shedding system (Most	2.8 KW Gas generator (Only available on gasoline model)	-	-	-	S
Heated, enclosed holding tanks and valves (N/A 2250SLE, 2550DSLE)  Arctic Package (12V tank heaters)  Optional dual A/C with power shedding system (Most models)  - O	EZ Ryde upgraded suspension system (Ford only)	-	S	-	-
Arctic Package (12V tank heaters)  Optional dual A/C with power shedding system (Most models)  - 0	Water filtration system	-	S	S	S
Optional dual A/C with power shedding system (Most models)  - 0	Heated, enclosed holding tanks and valves (N/A 2250SLE, 2550DSLE)	S	S	-	-
CO, LP and smoke detector  Winegard Air 360+ digital antenna Gateway 4G WiFi capability Firefly multiplex monitoring system with smart phone remote Firefly multiplex monitoring system with smart phone remote Firefly multiplex monitoring system Firefly multiplex monitoring system Firefly multiplex monitoring system with smart phone remote Firefly multiplex monitoring system Firefly multip	Arctic Package (12V tank heaters)	0	0	S	0
Winegard Air 360+ digital antenna  Gateway 4G WiFi capability  Firefly multiplex monitoring system with smart phone remote  TruTank tank level monitoring system  Firefly multiplex monitoring system  Capability  Firefly multiplex monitoring system with smart phone remote  TruTank tank level monitoring system  Capability  Firefly multiplex monitoring system with smart phone remote  Capability  Capabil	Optional dual A/C with power shedding system (Most models)	-	0	-	-
Gateway 4G WiFi capability  Firefly multiplex monitoring system with smart phone remote  TruTank tank level monitoring system  Side-mounted solar prep connection (N/A with roof-mounted solar)  Side-mounted solar powered 12V charging system (IPO side-mounted charger prep)  EXTERIOR  LE CL MBS TS  "Aluminum framed laminated sidewalls  Signaria S	CO, LP and smoke detector	S	S	S	S
Firefly multiplex monitoring system with smart phone remote	Winegard Air 360+ digital antenna	S	S	S	S
TruTank tank level monitoring system  Side-mounted solar prep connection (N/A with roof-mounted solar)  Side-mounted solar prep connection (N/A with roof-mounted solar)  Side-mounted solar powered 12V charging system (IPO side-mounted charger prep)  Catherina	Gateway 4G WiFi capability	-	S	S	S
Side-mounted solar prep connection (N/A with roof-mounted solar)  190 Watt roof-mounted solar powered 12V charging system (IPO side-mounted charger prep)  EXTERIOR  1.5" Aluminum framed laminated sidewalls  1.5" Aluminum framed laminated sidewalls  5 5  5 5 5 5 5 5 5 5 5 5 5 5 5 5	Firefly multiplex monitoring system with smart phone remote	-	-	S	-
190 Watt roof-mounted solar powered 12V charging system (IPO side-mounted charger prep)  EXTERIOR  2" Aluminum framed laminated sidewalls  5	TruTank tank level monitoring system	-	-	S	-
(IPO side-mounted charger prep)         0         0         0         0           EXTERIOR         LE         CL         MBS         TS           2" Aluminum framed laminated sidewalls         5         5         -         -           1.5" Aluminum framed laminated sidewalls         -         -         5         S           Superlite composite substrate         5         5         S         S           Gel Coat exterior fiberglass         5         5         S         S           Block foam insulation         5         5         S         S           Power patio awnings with LED light strip         5         5         S         S           Slide-out awnings         5         5         S         S         S           Fiberglass roof         5         5         S	Side-mounted solar prep connection (N/A with roof-mounted solar)	S	S	S	S
2" Aluminum framed laminated sidewalls  1.5" Aluminum framed laminated sidewalls  5 S S  Superlite composite substrate  6 S S S  Gel Coat exterior fiberglass  8 S S S  Block foam insulation  7 S S S  Power patio awning with LED light strip  8 S S S  Slide-out awnings  8 S S S  Fiberglass roof  9 S S S  Cone-piece fiberglass front cap  Roto-cast storage compartments  9 S S S  Priver side security light  1 S S S  Aluminum running boards  1 S S S  Aluminum running boards  1 S S S  Aluminum running boards  2 S S S  S		0	0	0	0
1.5" Aluminum framed laminated sidewalls  S S Superlite composite substrate S S S S Gel Coat exterior fiberglass S S S S Block foam insulation S S S S S Power patio awning with LED light strip S S S S Slide-out awnings S S S S Fiberglass roof S S S S S One-piece fiberglass front cap S S S S S Roto-cast storage compartments S S S S S Driver side security light Fiberglass running boards Aluminum running boards O	EXTERIOR	LE	CL	MBS	TS
Superlite composite substrate  Gel Coat exterior fiberglass  Block foam insulation  S S S S  Power patio awning with LED light strip  S S S S  Slide-out awnings  S S S S  Slide-out awnings  S S S S S  Fiberglass roof  S S S S S  One-piece fiberglass front cap  Roto-cast storage compartments  S S S S  Driver side security light  Fiberglass running boards  Aluminum running boards  O	2" Aluminum framed laminated sidewalls	S	S	-	-
Gel Coat exterior fiberglass  Block foam insulation  S S S S  Power patio awning with LED light strip  S S S S  Slide-out awnings  S S S S  Slide-out awnings  S S S S S  Fiberglass roof  One-piece fiberglass front cap  S S S S S  Roto-cast storage compartments  S S S S S  Driver side security light  - S S -  Fiberglass running boards  Aluminum running boards  O	1.5" Aluminum framed laminated sidewalls	-	-	S	S
Block foam insulation SSSSSS  Power patio awning with LED light strip SSIde-out awnings SSSSS  Slide-out awnings SSSSSS  Slide-out awnings SSSSSSSSS  One-piece fiberglass front cap SSSSSSSSSSSSSSSSSSSSSSSSSSSSSSSSSSS	Superlite composite substrate	S	S	S	S
Power patio awning with LED light strip  S S S S Slide-out awnings  S S S S Fiberglass roof  One-piece fiberglass front cap  S S S S Roto-cast storage compartments  S S S S Driver side security light  - S S - Fiberglass running boards  Aluminum running boards  O	Gel Coat exterior fiberglass	S	S	S	S
Slide-out awnings Slide-out aw	Block foam insulation	S	S	S	S
Fiberglass roof SSSSS One-piece fiberglass front cap SSSSS Roto-cast storage compartments SSSSS Driver side security light - SSS- Fiberglass running boards - SSSS Aluminum running boards O	Power patio awning with LED light strip	S	S	S	S
One-piece fiberglass front cap     S     S     S       Roto-cast storage compartments     S     S     S       Driver side security light     -     S     S       Fiberglass running boards     -     S     S       Aluminum running boards     0     -     -	Slide-out awnings	S	S	S	S
Roto-cast storage compartments     S     S     S       Driver side security light     -     S     S       Fiberglass running boards     -     S     S       Aluminum running boards     0     -     -	Fiberglass roof	S	S	S	S
Driver side security light - S S - Fiberglass running boards - S S S Aluminum running boards 0	One-piece fiberglass front cap	S	S	S	S
Fiberglass running boards - S S S Aluminum running boards 0	Roto-cast storage compartments	S	S	S	S
Aluminum running boards 0	Driver side security light	-	S	S	-
	Fiberglass running boards	-	S	S	S
Tinted sliding windows SSS	Aluminum running boards	0	-	-	-
	Tinted sliding windows	S	S	-	-

O: OPTION • S: STANDA	O: OPTION • S: STANDARD • -: NOT APPLICABLE					
EXTERIOR	LE	CL	MBS	TS		
Tinted frameless windows	-	-	S	S		
Heated, remote exterior mirrors	-	S	S	-		
7,500 Lbs. hitch, 7-pin connector (E450)	S	S	-	-		
5,000 Lbs. hitch, 7-pin connector (Chevy/E350)	S	S	-	-		
4,200 Lbs. hitch, 7-pin connector	-	-	S	-		
Spare tire	_	S	-	S		
Integrated entry step	S	S	-	S		
Power entry step	-	-	S	-		
Automatic leveling system (4-point) (N/A on Chevy 2500TS only)	0	0	0	-		
Stabilizer jacks (2-point)	_	-	S	-		
LP quick connect	_	S	S	S		
Full body paint	_	0	0	0		
Outside shower	_	S	S	S		
Outside 12V LED TV (See floorplans)	_	0	0	-		
Black tank flush	S	S	S	S		
CAB AREA	LE	CL	MBS	TS		
9" Touch screen CarPlay/Android radio with USB and Bluetooth (MBS - 10")	-	S	S	S		
Power windows and door locks	S	S	S	S		
Keyless entry (N/A Chevy)	S	S	S	S		
Color back-up camera with rear view monitor	S	S	S	S		
Side view cameras	S	S	S	S		
Swivel driver seat (Ford only)		0	-	S		
Power driver seat (Ford only, N/A with swivel option)		0	_	_		
Swivel passenger seat (Ford only)	_	0	_	S		
Ultra leather driver and passenger seats (N/A Chevy)		S	_	_		
Power leather swivel driver and passenger seats	_	_	S	_		
KITCHEN	LE	CL	MBS	TS		
Recessed 3-burner range with flush glass cover	S	S	_	-		
Recessed 2-burner range with flush glass cover	_	_	S	S		
1.3 Cu. ft. convection microwave (Transit9 cu. ft. )	S	S	S	S		
10.7 Cu. ft. 12V refrigerator	S	S	S			
5.3 Cu. ft. lightweight LP/Electric 110V refrigerator		_	_	S		
Soft touch self-closing drawer guides	S	S	S	S		
Cordless 12V charging plate	S	S	S	-		
BATHROOM	LE	CL	MBS	TS		
Electric roof fan	S	S	S	S		
Oxygen-infused shower head with flexible extension	S	S	S	S		
Motion sensor light		S	S			
Shower skylight	S	S	S	S		
BEDROOM	LE	CL	MBS	TS		
Black-out roller shades	S	S	S	S		
12V Bedroom TV		_	-			
	-	S	S	S		
LIVING ROOM	LE	CL	MBS	TS		
Convertible dinette for additional sleeping capacity	S	S	S			
Theater seats (Standard on 2400T MBS)	-	0	0	-		
Black out roller shades	S	S	S	S		
12V LED flat panel adjustable side TV	S	S	S	S		
Child seat head tethers in dinette	S	S	S	-		
Maxx Air multi-speed power fan with cover	S	S	S	S		
12V USB charging station	-	S	S	S		



#### PRE-DELIVERY INSPECTION FACILITY

20,000 square feet of quality assurance. The bare essentials for a premium product. This state-of-the-art facility gives immediate daily feedback to production for quality assurance in every unit built.



#### 24/7 EMERGENCY **ROADSIDE ASSISTANCE** WITH VEHICLE PURCHASE\*

TOWING JUMP-STARTS TIRE CHANGES FLUID DELIVERY LOCKOUT SERVICE

WINCH-OUT MOBILE MECHANIC **TECHNICAL** SUPPORT DEALER LOCATOR SERVICES



**\*VALID FOR 1 YEAR FROM DATE OF PURCHASE** 



smart phone to learn more about Forest Riv more about Forest River.



A Berkshire Hathaway company

All information contained in this brochure is believed to be accurate at the time of publication. However, during the model year, it may be necessary to make revisions and Forest River, Inc., reserves the right to make all such changes without notice, including prices, colors, materials, equipment and specifications as well as the addition of new models and the discontinuance of models shown in this brochure. Therefore, please consult with your Forest River dealer and confirm the existence of any materials, design or specifications that are material to your purchase decision.



©2021 Sunseeker - a Division of Forest River, Inc. - a Berkshire Hathaway Company 10/21







914 CR 1 • Elkhart, In 46514 • 574.262.2212 • 800.445.2825

Your Local Sunseeker Dealer