

Comfort from the word go.

ADIANCE

1

R









Radiance: Ultra-Lite

If your idea of roughing it involves king-size beds, cushy sofas and a fully decked out kitchen, Cruiser RV has the trailer for you. The Radiance blends the luxury your crazy heart desires with the affordability your practical side demands. Available in 12 diverse floorplans – from twoperson coaches to double-slide bunkhouse models – this stunner outshines everything in its class. Inside, you'll find niceties like solid hardwoods, an airy domed ceiling, and decorative lighting.







Strong Foundation

- Oversized I-beam frame
- Heavy-duty axles
- · Heavy-duty tires with aluminum rims
- 5/8" tongue and groove plywood flooring



Construction

- · Lightweight but strong · Azdel composite wall
- High-density block foam
- Fully walkable roof



(patent pending)

heights

Industry-leading ceiling

- panels
- insulation



Camping Conveniences

- King bed slide system · Industry-leading passthrough storage Dual ducted A/C system
 - Full Belly Storage (patent pending)
 - More drawers, cabinets and cubbies
 - Power stabilizer jacks • 30" wide entry door
- Extended Season RVing Package



Top 5 Exterior Radiance Features

- 1. Azdel Composite Laminated Walls
- 2. Patent Pending Fully Belly Storage
- 3. 6' 11" Barrel Roof
- Painted, Fully Molded, Fiberglass Cap 4.
- 5. 5-Sided Aluminum Construction

- **Top 5 Interior Radiance Features**
- 1. Patent Pending King Slide System
- 2. NO Carpet Throughout
- 3. Black-Out Roller Shades in Living Area
- 4. Plywood Flooring
- 5. Seamless Countertops Throughout



- Employee pride
- · 100% pre-delivery testing

Care

- State-of-the-art production & warehouse facilities
- 1-year limited factory warranty

• 3-year limited structural

warranty · Multi-year supplier warranties



Length 25' 11" Dry 5,346 lbs. Hitch 702 lbs. Height 11' 1"



Length 30'11" Dry 5,856 lbs. Hitch 644 lbs. Height 11'1"




Length 31' 11" Dry TBD





Length 32'11" Dry 6,938 lbs. Hitch 1,108 lbs. Height 11'3"





Length 36'5" Dry 7,160 lbs. Hitch 940 lbs. Height 11'5"









and full technical specifications, visit our website at cruiserrv.com

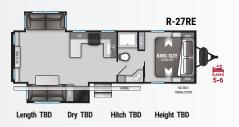


Length 29' 11" Dry 5,727 lbs. Hitch 736 lbs. Height 11' 1"



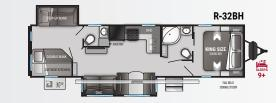
Length 30' 8" Dry 6,080 lbs Hitch 780 lbs. Height 11' 3"

Hitch TBD Height 11´3″





Length 32'11" Dry 6,242 lbs Hitch 754 lbs. Height 11'3"



Length 36'7" Dry 7.532 lbs. Hitch 1.042 lbs Height 11'5"



A Great American Trailer Company.

Since 1988, Cruiser RV has built lightweight, high-quality trailers for people who love the great outdoors. Here at Cruiser, we take the time to construct solid, hard-working trailers and toy haulers that *last*. These are the towables that help you feel safe, comfortable and free to enjoy the great American RV lifestyle. Ultra lightweight, easy to tow, and loaded with the kind of luxury and high-end features our customers expect, Cruiser RVs are easily the best value on the road. No matter what new adventure lies ahead, you'll find freedom at every turn with a Cruiser RV.

Your Local Cruiser RV Dealer:



WE'RE BEHIND YOU ALL THE WAY.

With state-of-the-art factory service facilities and more than 400 dealers across the U.S. and Canada, you're never far from an authorized Cruiser RV dealer.



CRUISERRV.com

7805 North SR 9 • Howe, IN 46746 • 866-277-5630

MADE IN THE U.S.A.

Product information is as accurate as possible as of the date of publication of this brochure. Due to Cruiser's commitment to continuous product improvement, floorplans, materials, components, features, measurements, specifications, options, etc. are subject to change at any time without notice or obligation. In certain conditions some additional equipment may be needed. Photos may show optional equipment or props used for photography purposes only. Cruiser has listed the approximate base weight of the trailer without the optional equipment included. Optional equipment will impact the weight of the trailer. Please locate the weight sticker attached to the trailer you are considering for the most accurate trailer weight. Tow Vehicle Caution: Owners of Cruiser recreational vehicles are solely responsible for the selection and proper use of tow vehicles. All customers should consult with the motor vehicle manufacturer or their dealer concerning the purchase and use of suitable tow vehicles for Cruiser products. Cruiser disclaims any liability or damages suffered as a result of the selection, operation, use or misuse of a tow vehicle. Cruiser's limited warranty does not cover damage to the recreational vehicle or the tow vehicle as a result of the selection of the trailer of the trailer including hitch, meaning bumper to hitch/pin). It does not include rear ladder of spare tire. Optional pin boxes will affect overall length.