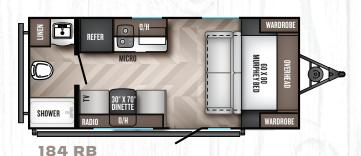
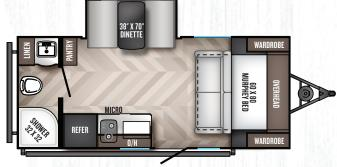
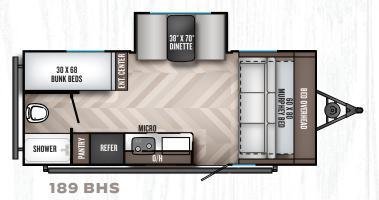
PALONINI





186 RBS





	184 RB	186 RBS	188 BH	189 BHS
Hitch Dry Weight	505	505	505	545
Dry Axle Weight	3230	3450	3060	3285
Total Dry Weight	3735	3955	3565	3830
GVWR	4905	4905	4905	4945
Unloaded Vehicle Weight	3754	3974	3584	3849
Interior Height	6'-6"	6'-6"	6'-6"	6'-6"
*Exterior Height (W/ A/C)	10'3"	10'3"	10'3"	10'3"
Exterior Width	7'-6"	7'-6"	7'-6"	7'-6"
Travel Length	21'-9"	21'-9"	22'-11"	22'-11"
Fresh Water Capacity	44 Gal.	44 Gal.	44 Gal.	44 Gal.
Gray Water Capacity	30 Gal.	30 Gal.	30 Gal.	30 Gal.
Black Water Capacity	38 Gal.	38 Gal.	38 Gal.	38 Gal.
Cargo Capacity	1151	931	1321	1096
Awning size	14'	14'	15'	15'

WELCOME TO THE ALL-NEW PALOMINI!

A brand new product by Palomino, the PaloMini is sure to amaze. The PaloMini has many standard features including laminated roof, accessory hitch receiver, LED interior lighting, ball bearing drawer guides and much more. Find the one that is right for you!

PALONINI



SUPERIOR FEATURES.

TOP TEN REASONS TO BUY

- Light weight construction to promote better fuel efficiency
- 2. Vacuum bonded construction
- 3. Gel coat exterior fiberglass for easy cleaning and maintenance
- 4. 11 cubic ft electric refrigerator
- 5. LED interior lights allow for more light and less power usage
- 6. Murphy Bed Standard
- 7. Fully walkable roofs

- 8. Dexter Torsion Axle
- 9. Azdel (R) construction
- Linex® front cap with windshield - Standard

SPECIFICATION DEFINITIONS

GVWR (Gross Vehicle Weight Rating) - is the maximum permissible weight of the unit when fully loaded. It includes all weights, inclusive of all fluids, cargo, optional equipment and accessories. For safety and product performance do NOT exceed the GVWR.

GAWR (Gross Axle Weight Rating) - is the maximum permissible weight, including cargo, fluids, optional equipment and accessories that can be safely supported by a combination of all axles.

UVW (Unloaded Vehicle Weight)* - is the typical weight of the unit as manufactured at the factory. It includes all weight at the unit's axle(s) and tongue or pin and LP Gas. The UVW does not include cargo, fresh potable water, additional optional equipment or dealer installed accessories.

*Estimated average based on standard build optional equipment.

CCC (Cargo Carrying Capacity)**- is the amount of weight available for fresh potable water, cargo, additional optional equipment and accessories. CCC is equal to GVWR minus UVW. Available CCC should accommodate fresh potable water (8.3 lbs per gallon). Before filling the fresh water tank, empty the black and gray tanks to provide for more cargo capacity.

** Estimated average based on standard build optional equipment

Each Forest River RV is weighed at the manufacturing facility prior to shipping. A label identifying the unloaded vehicle weight of the actual unit and the cargo carrying capacity is applied to every Forest River RV prior to leaving our facilities.

The load capacity of your unit is designated by weight, not by volume, so you cannot necessarily use all available space when loading your unit.



Learn More

Scan this barcode using a QR Reader on your smart phone to learn more about Forest River.



A Berkshire Hathaway company.







All information contained in this brochure is believed to be accurate at the time of publication. However, during the model year, it may be necessary to make revisions and Forest River, Inc., reserves the right to make all such changes without notice, including prices, colors, materials, equipment and specifications as well as the addition of new models and the discontinuance of models shown in this brochure. Therefore, please consult with your Forest River, Inc., dealer and confirm the existence of any materials, design or specifications that are material to your purchase decision. Litho. U.S.A. FOR 1801 PVW: 2021.03.03