

LIGHTWEIGHTS



FIFTH WHEELS



GO EXPLORE.

WHETHER YOU'RE TREKKING ACROSS THIS GREAT LAND OR SIMPLY ON A WEEKEND GETAWAY, THE CHEROKEE ARCTIC WOLF WILL PROVIDE THE COMFORT AND CONVENIENCE YOU NEED TO RELAX AND SIMPLY ENJOY LIFE'S JOURNEY.

Combining the two most powerful names in the RV industry We would love to show you how different your camping today, Forest River and Cherokee have assembled a product experience can be with us at your side. Never feel alone on team that thrives on modern manufacturing processes, quality, seamless customer service, efficient floor plan designs and the integration of modern household amenities all in a gamut of size ranges.

the road again. Join The Pack today and let Arctic Wolf show you the outdoors you've been missing.









OUR MOST POPULAR MULTI-SLEEPER AND FAMILY FUN COACH!

Interior highlights include an oversized u-dinette seating surface for all the kids, dual pots and pans drawers, oversized double bunk beds, farm-style sink and 6'4" tall slide rooms, electric fireplace and an 80" queen size bed. Some exterior refinements include an oversized 20' exterior awning, 15,000 BTU A/C, basement storage, Cherokee "Step Above" entry step, one-touch auto leveling and a deluxe outside kitchen for the camp chef!





Q



FLOORPLAN SHEET 360 VIRTUAL TOUR WALK-THROUGH 5 / ARCTIC WOLF







Interior highlights include a deluxe trifold sofa, plush theatre seats with heatlight-massage, stylish free-standing table with four seats, panoramic rear window for a view of the lake, farm style sink, and 6'4" tall slide rooms, electric fireplace, two spare sleeping/storage areas, washer/dryer prep and a king bed. Some exterior refinements include, 15,000 BTU A/C, double basement storage, outside fridge/freezer combo and one-touch auto leveling.





3660 SUITE

FLOORPLAN SHEET

360 VIRTUAL TOUR

7 / ARCTIC WOLF



UNIQUELY DESIGNED MULTI-SLEEPER!

BUNK ROOM

SVI LB

Interior highlights include a plush, full slide theatre seat with heat-light-massage, distressed wood island w/ four stools, panoramic rear and slide windows for a view of the lake, farm style sink, 6'4" tall slide rooms, electric fireplace, 48"x74" slide out bunk beds, washer/dryer prep and a king master bed. Some exterior refinements include, 15,000 BTU A/C, double basement storage, and one-touch auto leveling.

WEINER

3880 SUITE

FLOORPLAN SHEET

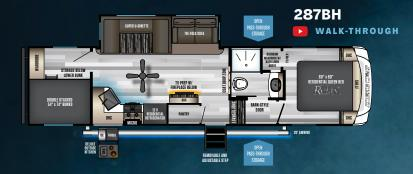
MODEL GALLERY

9 / ARCTIC WOLF

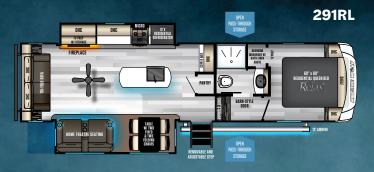


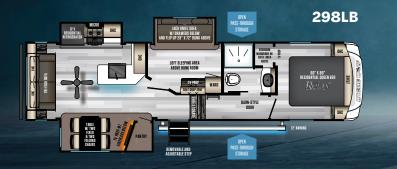
FIFTH WHEELS

CLICK A FLOORPLAN TO ADDITIONAL DETAILS









10



	271RK	287BH	291RL	298LB	321BH	3550SUITE	3660SUITE	3770SUITE	3880SUITE	3990SUITE
HITCH (LBS)	1,185	1,325	1,255	1,620	1,615	1,445	2,015	2,260	2,325	2,085
UVW (LBS)	7,808	8,368	8,358	9,048	9,288	9,568	10,790	10,855	10,678	11,315
CCC (LBS)	3,577	3,157	3,097	2,772	2,527	2,077	3,225	3,367	3,647	2,732
EXT LENGTH (FT/IN)	31' 5"	34' 10"	34' 2"	34' 6"	36' 9"	38' 1"	43' 3"	43' 2"	43' 2"	42'9"
EXT HEIGHT W/STD AC (FT/IN)	12' 11"	12' 11"	12' 11"	12' 11"	12' 11"				and the states	
EXT HEIGHT W/2ND AC (FT/IN)	< STD	13' 3"	13' 2"	13' 2"	13' 2"	13' 2"				
EXT WIDTH (FT)	8'	8'	8'	8'	8'	8'	8'	8'	8'	8'
FRESH WATER TANK (GAL)	49	49	49	49	49	49	49	49	49	49
BLACK WATER TANK (GAL)	35	35	35	35	70	35	35	70	35	35
GREY WATER TANK (GAL)	70	70	70	70	70	70	70	70	70	70
	18'	20'	12'	12'	18'	15'	20'	15'/12'	20'	20'











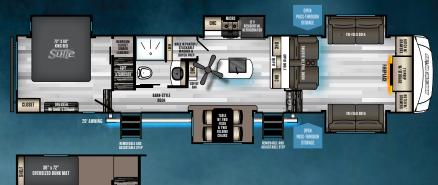


3770 SUITE





3990 SUITE



ABENDE DISPLE "TWELVE PACK" FEATURES

- \$ Ground Control 3.0® Automatic Electric Leveling System
- \$ Arctic "Step Above" Entry Step
- \$ Upgraded, 2" Thick, Aluminum \$ Cannon™ 12v High Efficiency Framed, Laminated, Block Foam Insulated Exterior Walls
- \$ 100% Dark Tinted Safety Glass Entry Door(s) With Friction Hinge, Viewing Window And Shade Prep

- \$ Wireless Rear Observation Camera With Microphone/ Speaker And Night Mode Operation
- \$ Tufflex™ PVC Roof Membrane
- 11 Cu. Ft. Residential Refrigerator
- \$ Total Control[®] Smart RV Technology

- \$ 6'4" Slide Room Height (Main Level Floor Slides)
- \$ Zebra Shades In Main Living Area
- \$ 80" Residential Length Mattress (60" X 80" Non-Bed Slides) and (72" X 80" Bed-Slides)
- \$ 50 Amp Service With 15k AC And 2nd AC Prep

LIMITED PACKAGE

* OPTIONAL PACKAGE. NOT ALL ITEMS AVAILABLE ON ALL MODELS. SEE PARTICIPATING DEALERS FOR DETAILS.



Quick Clean Waste Tank Spraver



"Total Control" Wireless Operation of Auto Leveling, Multiple Light Zones, Awning[s], Monitor Panel and All Slides

Automatic Leveling and Stabilization System with Hitch Memory and Dual

Control Accessibility



"Zebra Shades" In Main Living Area (Light Filtering with Blackout Capability)



Rear Observation Camera with Bluetooth Connectivity and Operation



Power Gear™ Frame Technology and Space Saver Rail Design



Residential, Oversized Farm Style Kitchen Sink with Flush Mount Cover



6'4" Slide Room Height with Oversized Panoramic Windows (Main Level Floor Slides)

"Clean Sweep" Floor Design

(No Heat Vents)



Cherokee Exclusive Exterior Step[s] with Oversized Landing, 600LB. Capacity, Quick Release and Kick Plate



Cannon[™] 12V, High Efficiency, 11 Cubic Foot Residential Refrigerator with Travel Lock

- All Holding Tanks

- + Insulator Series (Non-Conductive Material) Wood Roof and Floor Superstructure
- + Oversized Bathroom Attic Fan for Increased Interior Air Flow + High Efficiency "Super H" Duct Pattern and Cooling System + Seamless Roofing Membrane with Heat Reflectivity
- Power Cord
- Insulation

- Refrigerator with Travel Lock
- Main Living Area Operation

- Sprayer
- + Power Gear[™] Frame Technology and Space Saver Rail Design + 8" Ceiling Mounted, 200W Subwoofer with Accent Lighting + Quick Clean Waste Tank Spraver
- + Residential. Oversized Farm Style Kitchen Sink with Flush Mount Cover



Tire Pressure Safety Sensors

Seamless Counter Tops Throughout



Dual Port USB Charging Stations (Multiple Locations in Living, Kitchen, Bed and Bunk Area)





8" Ceiling Mounted, 200W Subwoofer with Accent Lighting



100% Safety Glass Entry Door with Dark Tint, Friction Hinge, Viewing Window and Shade Prep





ARCTIC W&LF STANDARDS & OPTIONS

ELEMENTAL PROTECTION PACKAGE

(Not all items available on all models)

- + Best In Class Size, High Efficiency Furnace (35,000 BTU's) + Armored Underbelly Tank Enclosure and Forced Air Heat to
- + High Capacity Electric Fireplace (5200 BTU's) with Multiple
- Heat and Fan Settings (Comes with Remote)
- + High Circulation Interior Ceiling Fan
- + 50AMP Electrical Service and Marine Style Detachable
- + Supersized, Central Air Conditioning Unit (15,000 BTU) with Quick Cool Air Dump Feature
- + Upgraded 2" Thick Laminated Exterior Walls with Block Foam

LIMITED PACKAGE

(Not all items available on all models)

- + Cannon[™] 12V, High Efficiency, 11 Cubic Foot Residential
- + "Total Control" Wireless Operation of Auto Leveling, Multiple Light Zones, Awning(s), Monitor Panel and All Slides
- + "Zebra Shades" (Light Filtering with Blackout Capability) In
- + Rear Observation Camera with Bluetooth Connectivity and
- + 6'4" Slide Room Height (Main Level Floor Slides) with
- Oversized Panoramic Windows
- + Automatic Leveling and Stabilization System with Hitch
- Memory and Dual Control Accessibility
- + Commercial Grade Spring Spout Kitchen Faucet with Pull-out
- + Cherokee Exclusive Exterior Step(s) with Oversized Landing, 600LB. Capacity, Quick Release and Kick Plate

- + 100% Safety Glass Entry Door with Dark Tint, Friction Hinge, Viewing Window and Shade Prep
- + Seamless Counter Tops Throughout
- + Slam Latch Compartment Doors with "Safety Stay" Magnet Technology
- + Tire Pressure Safety Sensors.
- + Dual Port USB Charging Stations (Multiple Locations in Living, Kitchen, Bed and Bunk Area)
- + "Clean Sweep" Floor Design (No Heat Vents)

STANDARDS

- + 60"X80" Residential Queen-Sized Mattress (Non-Bed Slide Models)
- + 72"X80" Residential King-Sized Mattress (Bed Slide Models)
- + Individual Reading Lights at Bed
- + Night Stand Drawers (Non-Bed Slide Models)
- + Full Walk Around space in Bedroom
- + Full Width Front Bedroom Closet with Built In's and Sliding Doors (Bed Slide Models)
- + Full Under Bed Storage with Strut Lift Assist
- + Pleated Shades in Bedroom and Bunkroom
- + Oversized Bedroom Dresser with Shoe Nook (Bed Slide Models)
- + "Super-Stor" Bedroom Closet with Full Depth Hanging Space and Built In's (Includes Washer/Dryer Prep for Bed Slide Models)
- + Bedroom TV Prep
- + Full Lino Bedroom Floor Covering
- + Nautilus Style Shower with Retractable Splash Proof Door
- + Shower Skylight
- + Porcelain Stool with Water Jet Assist and Foot Flush
- + Oversized Lav Sink, Countertop, Base Cabinet and Medicine Cabinet
- + Motion Sensing Night Light in Bathroom
- + Space Saver Sliding Door in Bathroom
- + Full Bath Linen with Toiletry Shelf (Non-Bed Slide Models)
- + Motion Sensing Safety Light at Hall Steps
- + Interior Mounted "My RV" Control Pad Diagnostic and Auto Level Control Pad
- + Pots and Pans Drawer Under Oven
- + Hand Sanitizer Station at Kitchen Sink
- + "Blackout" Kitchen Appliance and Hardware Package

- + Butcher Block Style Cutting Board and Backsplash in Kitchen
- + "Home Spa" Theatre Seat with Heat, Massage and Ambient Lighting (Where Applicable)
- + Deluxe Tri-Fold Sofa Sleeper (Where Applicable)
- + (2) Fixed and (2) Foldable Free Standing Dinette Chairs with Seat Storage (Where Applicable)
- + Dual Zone Bluetooth Stereo Optimized for USB Flash Drives. iPods and Other MP3 Players
- + 2nd Oversized 15.000 BTU Ducted Air Conditioner (Bed Slide Models)
- + Prepped for 2nd Air Conditioner (Non-Bed Slide Models)
- + Aluminum Rims
- + "ToughBend" Rigid Skirt Metal Design
- + Outside TV Prep in Pass Thru
- + Leash Latch Pet Safety Technology
- + Motion Sensing Lights in Pass Thru
- + "SuperStor" Dual Cavern Basement Storage Compartment (Bed Slide Models)
- + Convenience Light at Utility Center
- + Large Exterior Folding Entry Assist Grab Handle (All Entries)
- + 5/8" Tongue and Groove Plywood Floor Decking
- + Prepped for Rear Ladder
- + 1x Engineered Wood "SuperTruss" Roof Structure with 3/8" Decking (Fully Walkable)
- + Battery Disconnect
- + Bumper Mount Swing Arm Grill Prep
- + LED Interior/Exterior Lighting Package
- + Outside Shower with Hot and Cold Water
- + Water Source and Sink for All Outside Kitchens

OPTIONS

- + 2nd Supersized Air Conditioning Unit (15,000 BTU) with Immediate Quick Cool Dump Feature (STD SUITE Models)
- + Arctic Wolf Swing Arm Style Bumper Mount Grill
- + Large Residential Size LED TV
- + Rear Storage Travel Rack
- + 8 cu. ft. Gas / Electric RV Refrigerator ILO 11 cu. ft. 12V Residential Refrigerator
- + Juice Pack 50W Roof Mount Solar Panel (Expandable to 100W), Series 27 Battery, Volt Meter and 10 AMP Solar Charger)

WE BUILD VACATIONS ONE ARCTIC WOLF AT A TIME.

We would love to show you how different your camping experience can be with us at your side. Never feel alone on the road again. Join the pack today and let Arctic Wolf show you the outdoors you've been missing.





24/7 EMERGENCY ROADSIDE ASSISTANCE WITH VEHICLE PURCHASE

TOWING JUMP-STARTS TIRE CHANGES FLUID DELIVERY LOCKOUT SERVICE WINCH-OUT MOBILE MECHANIC TECHNICAL SUPPORT DEALER LOCATOR SERVICES



***VALID FOR 1 YEAR FROM DATE OF PURCHASE**

Arctic Wolf Warranty. **Our promise** to you.

FOR DETAILS ON ARCTIC WOLF'S COMPLETE WARRANTY PROGRAM, SEE YOUR ARCTIC WOLF DEALER. When it comes to backing products with the same quality and commitment it does when it begins the manufacturing process, the only name you have to remember when you're looking for a recreational vehicle is Arctic Wolf. Arctic Wolf offers the following additional limited warranties to the original purchasers. Consult written warranty for details.



PRE-DELIVERY INSPECTION FACILITY

20,000 square feet of quality assurance. The bare essentials for a premium product. This state-of-the-art facility gives immediate daily feedback to production for quality assurance in every unit built.

Specification Definitions :: GVWR (Gross Vehicle Weight Rating) - is the maximum permissible weight of the unit when fully loaded. It Includes all weights, inclusive of all fluids, cargo, optional equipment and accessories. For safety and product performance do NOT exceed the GWWR. // GAWR (Gross Axle Weight Rating) - is the maximum permissible weight, including cargo, fluids, optional equipment and accessories that can be safely supported by a combination of all axles. // UVW (Unloaded Vehicle Weight)* - is the typical weight of the unit as manufactured at the factory. It includes all weight at the unit's axle(s) and tongue or pin and LP Gas. The UVW does not include cargo, fresh potable water, additional optional equipment or dealer installed accessories. *Estimated average based on standard build optional equipment. // CCC (Cargo Carrying Capacity)** - is the amount of weight available for fresh potable water, cargo, additional optional equipment and accessories. CCC is equal to GVWR minus UVW. Available CCC should accommodate fresh potable water (8.3 lbs per gallon). Before filling the fresh water tank, empty the black and gray tanks to provide for more cargo capacity. ** Estimated average based on standard build optional equipment // Each Forest River RV is weighed at the manufacturing facility prior to shipping. A label identifying the unloaded vehicle weight of the actual unit and the cargo carrying capacity is applied to every Forest River RV prior to leaving our facilities. The load capacity of your unit is des mated by weight, not by volume, so you cannot necessarily use all available space when loading your unit, // All information contained in this be accurate at the time of publication. However, during the model year, it may be necessary to make revisions and Forest right to make all such changes without notice, including prices, colors, materials, equipment and specifications as well as River Inc. reserves t the addition of new models and the discontinuance of models shown in this brochure. Therefore, please consult with your Forest River dealer and confirm the existence of any materials, design or specifications that are material to your purchase decision. Litho. U.S.A. FOR 1758 P&W: 2020.12.09

CUSTOMER SATISFACTION



www.ForestRiverBuyLocal.com





WHETHER YOU'RE TREKKING ACROSS THIS GREAT LAND OR SIMPLY ON A WEEKEND GETAWAY, THE CHEROKEE ARCTIC WOLF WILL PROVIDE THE COMFORT AND CONVENIENCE YOU NEED TO RELAX AND SIMPLY ENJOY LIFE'S JOURNEY.

Combining the two most powerful names in the RV industry today, Forest River and Cherokee have assembled a product team that thrives on modern manufacturing processes, quality, seamless customer service, efficient floor plan designs and the integration of modern household amenities all in a gamut of size ranges. We would love to show you how different your camping experience can be with us at your side. Never feel alone on the road again. Join The Pack today and let Arctic Wolf show you the outdoors you've been missing.

YOUR ARCTIC WOLF DEALER



Learn More Scan this barcode using a QR Reader on your smart phone to learn more about Forest River.



WWW.FORESTRIVERINC.COM