



JOIN THE PACK.

TRAVEL TRAILERS

LIGHT & EASY.




















14CC

BEST OF BOTH WORLDS

INTERIOR / GLACIER

Weighing in under 3,000 pounds this 19' travel trailer packs a lot of features in a small space. The rear entry design creates a split bath that allows you to use bath facilities simultaneously. Despite the trailers size nothing is lost in the kitchen which features a flush mount glass cook top, huge sink, ample counter space, and a segment leading 10.3 cu.ft. double door refrigerator.





16FQ

PERFECT FOR TWO

INTERIOR / GLACIER

The Cherokee Sleep System allows you to convert your bed to a comfortable sofa in seconds. The large kitchen boasts a flush mount glass cook top, huge sink, ample counter space, and 10.3 cu.ft. double door refrigerator. The rear bathroom showcases a large sink area with cabinet storage below. Exterior features include a full size power awning, outside mini kitchen, MORryde stable step, RVQ quick connect system, standard coach stabilizing system, and LED lighting.





















16HE

REAR GALLEY KITCHEN

INTERIOR / GLACIER

Plenty of storage space in this easy-to-tow travel trailer. The large rear galley kitchen at the entry of the trailer opens into a living area with overhead storage, dinette space for two, and jack-knife sofa. The dinette sits comfortably next to the large panoramic window looking onto your patio. A queen bed at the front of trailer features a full set of cabinets above. The exterior of the trailer has a full size power awning, RV quick connect, MORryde stable step, LED lighting, and much more.







17JG

THE FAMILY CAMPER

INTERIOR / GLACIER

The 17JG is the embodiment of the family camper. The large U-shaped dinette offers great seating, full-size pull-out drawers, as well as additional sleeping for two adults. The master queen bed offers comfort, while housing huge under bed storage. A functional modern chef's kitchen, and bathroom round out the interior of this class leading unit. The exterior under awning space provides ample entertaining space with the exclusive Pup kitchen, LED Power awning, exterior speakers, and TV bracket.





















18TO

THE HIDDEN BUNK PLAN

INTERIOR / GLACIER

The 18TO features a full slide-out with queen bed, dinette and sofa with hidden bunk functioning as a great camper for both couples and families sleeping up to six. Enjoy full under bed storage, large dinette drawers and overhead cabinetry. The rear TV placement provides viewing from the entire interior. Coupled with the gourmet kitchen, and functional bath, you have everything you need to enjoy a rainy day. Outside includes under awning entertainment with Pup Kitchen, and LP quick connect!



ADVANTAGE PACKAGE

* Optional package. Not all items available on all models. See participating dealers for details.



14" Tires for improved towing in place of 13"



Outside Storage Door



Aerodynamic Smooth Radius Front Profile



Safe Ride Roadside Assistance



26" Wide Door IPO 22" Door



Exterior IIOV Recept



High Impact Front metal IPO corregated metal



Monitor Panel for Tanks and Battery Levels



Large Exterior Folding Assist Handle



Solar Prep and Wiring



TV Antenna with Hookups

CAMPING PACKAGE









55 AMP Converter



Large High Output Microwave



High Output Cooktop



Bathroom Fan



Full Length Awning



High Flo Water Pump



High Rise Faucet



Nitro Filled Tires



One-piece, Walkable Decked Roof



Oversized Dinette with Removable Table

SAFETY PACKAGE

 st Optional package. Not all items available on all models. See participating dealers for details











Carbon Monoxide Detector


Emergency Exit Windows

Fire Extinguisher

GFI Protective Outlet







LP Gas Detector

Safety Glass Windows

Smoke Detector

LIMITED PACKAGE

* Optional package. Not all items available on all models. See participating dealers for details





Cannon™ 12V, High Efficiency, II Cubic Foot Residential Refrigerator with Travel Lock



13,500 BTU Air Conditioner



14" Premium Wheel Package



20,000 BTU Furnace



6 Gallon Gas/Electric DSI Water Heater



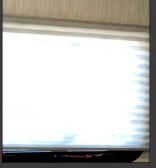
8" Ceiling Mounted, 200W Subwoofer with Accent Lighting



Four Stabilizer Jacks



LED Interior Lights



Night Shades



Upgraded Stainless Range Hood with Light and Fan



Power Awning



Cherokee Sanitizer



Cherokee Total Control App & Remote Control System



Detachable Power Cord



Entertainment System



Exterior LED Light Strip at Awning



External Porch Scare Light

LIMITED PACKAGE

Optional package. Not all items available on all models. See participating dealers for details Optional

YouTube



Real Blackout Glass, Safety Slam, Friction Hinge Entry Door with Window and Shade Prep




Cherokee Back up Camera System



Cherokee Exclusive Stable Step with Oversized Landing, GOOLB. Capacity, Quick Release and Kick Plate



Stereo with Inside and Outside Speakers




Tire Pressure Monitors



Outside Shower with Hot and Cold Water



Seamless Countertop



Seamless Roofing Membrane with Heat Reflectivity



Shower Tub Surround



Spare Tire



Wolf Pup Quick Jack



Tongue and Groove Plywood Flooring



Upgraded Evergreen Mattress



Flushmount Range with Cover



USB charging stations (Beds, Bunks, Table where Applicable)



Power Gear™ Frame Technology and Space Saver Rail Design




BLACK LABEL EDITION

* Optional package. Not all items available on all models. See participating dealers for details.

The Cherokee is proud to offer the Black Label Edition as an optional upgrade to the brand. The Black Label Edition includes all the regular standard Cherokee features along these additional highlights shown.



Gel Coated Fiberglass - Power Tongue Jack - Aluminum Rims LED Exterior Clearance and Taillights



Automotive Frameless Windows Package



Hands Free Baggage Door Catch



LG Solid Surface Countertop



Deep Stainless Steel Sink



Residential Pullout Faucet



Pillowtop Mattress



Oversized Bunk Pads



Thermo-Foil Arctic Insulation



Battery Disconnect



Battery Minder



Solid Wood Cabinet Doors



Designer Fabric











► YouTube









■ YouTube





16HE

TRAVEL TRAILERS

DRY HITCH WEIGHT	TR14CC 400-lbs	TR16BHS 377-LBS.	TR16FQ 444-LBS.	TR16HE 420-LBS.	TR16PF 335-LBS.
SHIP WEIGHT	2865-LBS.	3078-LBS.	3012-LBS.	3290-LBS	3565-LBS.
UNLOADED VEHICLE WEIGHT	2884-LBS.	3097-LBS.	3031-LBS.	3309-LBS.	3584-LBS.
CARGO CARRYING CAPACITY	1016-LBS.	780LBS.	913-LBS.	611-LBS.	1851-LBS.
AXLE WEIGHT	2465-LBS.	2701-LBS.	2568-LBS.	2870-LBS.	3230-LBS.
EXTERIOR LENGTH	19'1"	21' 5"	21'-6"	22'-4"	22'-4"
EXTERIOR HEIGHT W/A/C	10'-6"	10'-6"	10'-6"	10'-6"	10'-6"
EXTÉRIOR WIDTH	85"	85"	85"	85"	85"
GREY CAPACITY	23-GAL.	23-GAL.	23-GAL.	23-GAL.	23-GAL.
BLACK CAPACITY	23-GAL.	23-GAL.	23-GAL.	23-GAL.	23-GAL.
FRESH CAPACITY	26-GAL.	26-GAL.	26-GAL.	26-GAL.	26-GAL.

16TS









18RJB





A STANDARD CONTROL OF THE STAN	26-LBS
SHIP WEIGHT 3185-LBS. 3860-LBS 3778-LBS. 34	10 100
	16-LBS.
UNLOADED VEHICLE WEIGHT 3204-LBS. 3879-LBS. 3797-LBS. 349	35-LBS.
CARGO CARRYING CAPACITY 766-LBS. 1120-LBS. 1201-LBS. 156	34-LBS.
AXLE WEIGHT 2715-LBS. 3430-LBS. 3341-LBS. 291	90-LBS.
EXTERIOR LENGTH 21'-7"-LBS. 23'-2" 23'-0" 2	22'-7"
EXTERIOR HEIGHT W/A/C 10'-6" 10'-6" 10'-6" 1	0'-6"
EXTERIOR WIDTH 85" 85"	85"
GREY CAPACITY 23-GAL. 23-GAL. 23-GAL. 23-GAL.	3-GAL.
BLACK CAPACITY 28-GAL. 23-GAL. 23-GAL. 23-GAL.	3-GAL.
FRESH CAPACITY 26-GAL. 26-GAL. 26-GAL. 21	G-GAL.

TRAVEL TRAILERS

COWLESTED OF

CUSTOMER SATISFACTION



www.Forest River Buy Local.com



CENTRE DE VÉRIFICATION AVANT LIVRAISON

Voici 20,000 pieds carrés qui vous offrent une assurance de qualité. La base essentielle d'un produit de haute qualité. Cette installation de pointe fait ses commentaires de façon quotidienne et immédiate à la production afin de s' assurer de la qualité de construction de chaque unité.



24/7 EMERGENCY **ROADSIDE ASSISTANCE** WITH VEHICLE PURCHASE*

TOWING JUMP-STARTS TIRE CHANGES FLUID DELIVERY LOCKOUT **SERVICE**

WINCH-OUT MOBILE MECHANIC **TECHNICAL** SUPPORT DEALER LOCATOR SERVICES



*VALID FOR 1 YEAR FROM DATE OF PURCHASE



Learn More

Scan this barcode using a QR Reader on your smart phone to learn more about Forest River.



A Berkshire Hathaway company.



FREE MEMBERSHIP to Forest River Owners' Group

www.forestriverfrog.com

WWW.FORESTRIVERING.COM

YOUR WOLF PUP DEALER

All information contained in this brochure is believed to be accurate at the time of publication. However, during the model year, it may be necessary to make revisions and Forest River. Inc., reserves the right to make all such changes without notice, including prices, colors, materials, equipment and specifications as well as the addition of new models and the discontinuance of models shown in this brochure. Therefore, please consult with your Forest River. Inc., dealer and confirm the existence of any materials, design or specifications that are material to your purchase decision, Litho, U.S.A. FOR 1754 W: 2021.03.09

Specification Definitions

GVWR (Gross Vehicle Weight Rating) - is the maximum permissible weight of the unit when fully loaded. It includes all weights, inclusive of all fluids, cargo, optional equipment and accessories. For safety and product performance do NOT exceed the GVWR.

GAWR (Gross Axle Weight Rating) - is the maximum permissible weight. including cargo, fluids, optional equipment and accessories that can be safely supported by a combination of all axles.

UVW (Unloaded Vehicle Weight)* - is the typical weight of the unit as manufactured at the factory. It includes all weight at the unit's axle(s) and tongue or pin and LP Gas. The UVW does not include cargo, fresh potable water. additional optional equipment or dealer installed accessories.

*Estimated average based on standard build optional equipment.

CCC (Cargo Carrying Capacity)** - is the amount of weight available for fresh potable water, cargo, additional optional equipment and accessories. CCC is equal to GVWR minus UVW. Available CCC should accommodate fresh potable water (8.3 lbs per gallon). Before filling the fresh water tank, empty the black and gray tanks to provide for more cargo capacity.

** Estimated average based on standard build optional equipment

Each Forest River RV is weighed at the manufacturing facility prior to shipping. A label identifying the unloaded vehicle weight of the actual unit and the cargo carrying capacity is applied to every Forest River RV prior to leaving our facilities.

The load capacity of your unit is designated by weight, not by volume, so you cannot necessarily use all available space when loading your unit.