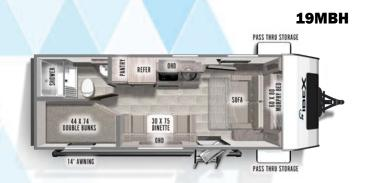



# **IBEX 7' WIDE TRAVEL TRAILERS**



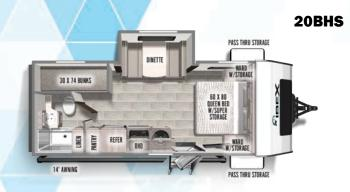






**COMING SOON!** 

# **IBEX 8' WIDE TRAVEL TRAILERS**









**COMING SOON!** 

#### PREMIUM CONSTRUCTION

- Azdel Construction
- One-Piece PVC Roof Material w/Industry-Best 15 Year Warranty
- 5 Side Aluminum Construction: All Major Openings Framed

### CAMP FRIENDLY FEATURES

- Optional Outside Bush Kitchen w/Prep Table & High Pressure Spray Port
- Large 18" Stainless Steel Kitchen Sink
- Seamless Countertops
- Secure Lock Box for Valuables
- MORryde Entry Steps
- Convection Microwave
- Roof Ladder

## **EXCLUSIVE PARTNERSHIPS**

- JBL Flip 5 Portable Bluetooth Speaker
- RoadVac Central Vacuum System
- Exclusive Roof Rack System with Hundreds of Customizable Components

### GO MORE PLACES!

- · Large Standard Solar Panel with 1000 W Inverter & 10AMP Controller
- All-Terrain Tires
- Minimum 13" Ground Clearance on all Floorplans
- Shower Miser
- Extended Season Camping Package:
  - Enclosed Underbelly
  - Enclosed Termination System
  - 12V heat pads on black, grey, and fresh water tanks
  - 15K A/C Standard on all Floorplans


















# IBEX MODEL SPECIFICATIONS



SPECS	19 MBH	19QBS	19QTH	20BHS	23RLDS	24MTH
LENGTH	24' 4"	23' 0"	24' 11"	25' 0"	TBD	TBD
HEIGHT*	9' 11"	9' 11"	9' 11"	11' 3"	TBD	TBD
HITCH WEIGHT	465 LB.	395 LB.	790 LB.	510 LB.	TBD	TBD
UVW	4,134 LB.	3,774 LB.	4,489 LB.	4,613 LB.	TBD	TBD
CCC	3,331 LB.	1,021 LB.	3,301 LB.	2,897 LB.	TBD	TBD
FRESH WATER	30 GAL.	30 GAL.	30 GAL.	40 GAL.	TBD	TBD
GREY WATER	30 GAL.	30 GAL.	30 GAL.	40 GAL.	TBD	TBD
BLACK WATER	30 GAL.	30 GAL.	30 GAL.	30 GAL.	TBD	TBD
AWNING	16'	14'	16'	16'	TBD	TBD



#### PRE-DELIVERY INSPECTION FACILITY

20,000 square feet of quality assurance. The bare essentials for a premium product. This state-of-the-art facility gives immediate daily feedback to production for quality assurance in every unit built.

#### **CUSTOMER SATISFACTION**



www.Forest River Buy Local.com

Download our Forest River mobile app or visit our dynamic online manual to enhance your ownership experience. These interactive options provide incredible ease and insight into use, maintenance and enjoyment of your Forest River product.

Ranging from "How-To" videos, pictures and illustrations of various components, systems and features,to fully searchable content and downloadable PDFs for individual component owner's manuals, answers are always just a click away. View the online manual at www.forestriverinc.com/OnlineManual or download our FREE app from the App Store or Google Play!





GVWR (Gross Vehicle Weight Rating) - is the maximum permissible weight of the unit when fully loaded. It includes all weights, inclusive of all fluids, cargo, optional equipment and accessories. For safety and product performance do NOT exceed the GVWR.

GAWR (Gross Axle Weight Rating) - is the maximum permissible weight, including cargo, fluids, optional equipment and accessories that can be safely supported by a combination of all axles.

UVW (Unloaded Vehicle Weight)\* - is the typical weight of the unit as manufactured at the factory. It includes all weight at the unit's axle(s) and tongue or pin and LP Gas. The UVW does not include cargo, fresh potable water, additional optional equipment or dealer installed accessories.

CCC (Cargo Carrying Capacity)\*\* - is the amount of weight available for fresh potable water, cargo, additional optional equipment and accessories. CCC is equal to GVWR minus UVW. Available CCC should accommodate fresh potable water (8.3 lbs per gallon). Before filling the fresh water tank, empty black and gray tanks for more cargo capacity.

\*Estimated Average based on standard build optional equipment. \*\* Estimated average based on standard build optional equipment. Values estimated at time of printing.

Each Forest River RV is weighed at the manufacturing facility prior to shipping. A label identifying the unloaded vehicle weight of the actual unit and the cargo carrying capacity is applied to every Forest River RV prior to leaving our facilities. The load capacity of your unit is designated by weight, not by volume, so you cannot necessarily use all available space when loading your unit.

All information contained in this brochure is believed to be accurate at the time of publication. However, during the model year, it may be necessary to make revisions and Forest River, Inc., reserves the right to make all such changes without notice, including prices, colors, materials, equipment and specifications as well as the addition of new models and the discontinuance of models shown in this brochure. Therefore, please consult with your Forest River, Inc., dealer and confirm the existence of any materials, design or specifications that are material to your purchase decision. ©2020 lbex, a division of Forest River Inc., a Berkshire Hathaway company.



## Learn More

Scan this barcode using a QR Reader on your smart phone to learn more about Forest River.





## 24/7 EMERGENCY ROADSIDE ASSISTANCE WITH VEHICLE PURCHASE

TOWING
JUMP-STARTS
TIRE CHANGES
FLUID DELIVERY
LOCKOUT
SERVICE

WINCH-OUT MOBILE MECHANIC TECHNICAL SUPPORT DEALER LOCATOR SERVICES



\*VALID FOR 1 YEAR FROM DATE OF PURCHASE