

### 2021 East and West Coast Travel Trailers



# NORTH TRAIL





### **TOP 5 INTERIOR FEATURES**

- 1. EZ Sweep carpet free slideroom floor
- 2. Value Hide E-center with hidden valuable storage area
- **3. Select a Style** –Reversible booth cushions We pick the comfort, you pick the color!
- 4. Comfort select 72" x 80" residential king bed mattress
- 5. Soft Glow backlit Fascia

### **TOP 5 EXTERIOR FEATURES**

- 1. All New Super King Kong sized storage
- 2. "Rock Block" Galvanized metal under wheel wells
- 3. 4" thick vacuum bond laminated roof
- 4. 2"Azdel fortified sidewalls with "stay cool technology"
- **5. Wide Traxx** Suspension



The Azdel and aluminum components of our laminated sidewall that others are sacrificing by using heavy and less durable mater



All bedrooms come standard with a residential headboard, under-bed storage and outlets on both nightstands.



Our kitchens are equipped with Infinity edge countertops, stainless steel sink and top of the line appliances.







veigh less than wood. This process adds strength and durability ials.

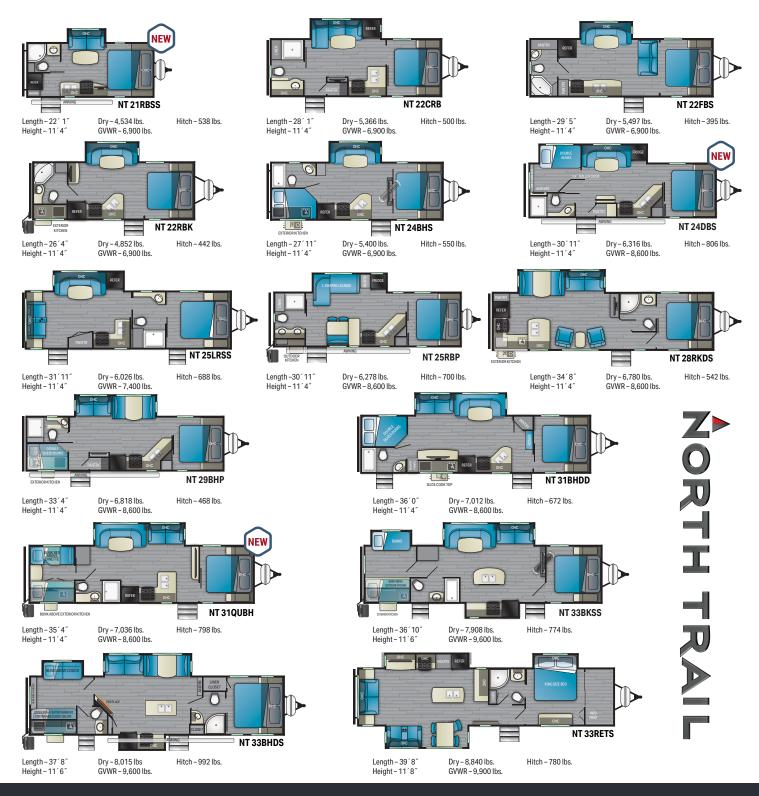


When it comes to RVing, storage is at a premium. Our King Kong sized pass through storage provides you with up to 67.5 cubic feet of storage.



Fresh new interior with lighter floors and cabinets, designer accent walls, upgraded furniture and additional lighting features.










Product information is as accurate as possible as of the date of publication of this brochure. Due to Heartland's commitment to continuous product improvement, floorplans, materials, components, features, measurements, specifications, options, etc. are subject to change at any time without notice or obligation. In certain conditions some additional equipment may be needed. Photos may show optional equipment or props used for photography purposes only. Heartland has listed the approximate base weight of the trailer without the optional equipment included. Optional equipment will impact the weight of the trailer. Please locate the weight sticker attached to the trailer you are considering for the most accurate trailer weight. Tow Vehicle Caution: Owners of Heartland recreational vehicles are solely responsible for the selection and proper use of tow vehicles. All customers should consult with the motor vehicle manufacturer or their dealer concerning the purchase and use of suitable tow vehicles for Heartland products. Heartland disclaims any liability or damages suffered as a result of the selection, operation, use or misuse of a tow vehicle. Heartland's limited warranty does not cover damage to the recreational vehicle or the tow vehicle as a result of the selection of the tow vehicle. Overall length defined as the body length of the trailer excluding hitch meaning bumper to cap. It does not include rear ladder or spare tire. Optional pin boxes will affect overall length.

## NORTH TRAIL

WEST COAST





### **TOP 5 INTERIOR FEATURES**

- 1. EZ Sweep carpet free slideroom floor
- **2.** Value Hide E-center with hidden valuable storage area (most models)
- **3. Select a Style** –Reversible booth cushions We pick the comfort, you pick the color!
- **4. Comfort select** 72" x 80" residential king bed mattress (most models)
- 5. Soft Glow backlit fascia

### **TOP 5 EXTERIOR FEATURES**

- 1. All New Super King Kong sized storage
- 2. "Rock Block" Galvanized metal under wheel wells
- 3. 4" Thick fully walkable aluminum trussed roof
- 4. 2"Azdel fortified sidewalls with "stay cool technology"
- **5. Wide Traxx** Suspension



The Azdel and aluminum components of our laminated sidewall vacrificing by using heavy and less durable materials.



All bedrooms come standard with a residential headboard, under-bed storage and outlets on both nightstands.



Our kitchens are equipped with Infinity edge countertops, stainless steel sink and top of the line appliances.







veigh less than wood. This process adds strength that others are




When it comes to RVing, storage is at a premium. Our King Kong sized pass through storage provides you with up to 67.5 cubic feet of storage.



Fresh new interior with lighter floors and cabinets, designer accent walls, upgraded furniture and additional lighting features.





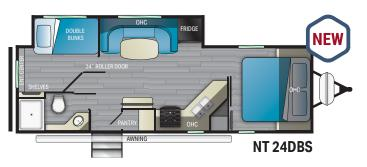
Length - 22´1" Height - 11´4"

Dry - 4,534 lbs. GVWR - 6,900 lbs. Hitch - 538 lbs.



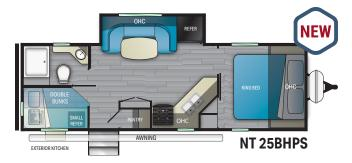
Length - 26 '6" Height - 11 '4"

Dry - 5,260 lbs. GVWR - 7,500 lbs. Hitch - 700 lbs.



Length - 30´11″ Height - 11´4″

Dry - 6,316 lbs. GVWR - 8,600 lbs. Hitch - 806 lbs.



Length - 29 '5" Height - 11 '4"

Dry - 5,240 lbs. GVWR - 7,800 lbs. Hitch - 800 lbs.



Length -30´11″ Height - 11´4″ Dry - 6,278 lbs. GVWR - 8,600 lbs. Hitch - 700 lbs.





WWW.HEARTLANDRVS.COM









Product information is as accurate as possible as of the date of publication of this brochure. Due to Heartland's commitment to continuous product improvement, floorplans, materials, components, features, measurements, specifications, options, etc. are subject to change at any time without notice or obligation. In certain conditions some additional equipment may be needed. Photos may show optional equipment or props used for photography purposes only. Heartland has listed the approximate base weight of the trailer without the optional equipment included. Optional equipment will impact the weight of the trailer. Please locate the weight sticker attached to the trailer you are considering for the most accurate trailer weight. Tow Vehicle Caution: Owners of Heartland recreational vehicles are solely responsible for the selection and proper use of tow vehicles. All customers should consult with the motor vehicle manufacturer or their dealer concerning the purchase and use of suitable tow vehicles for Heartland products. Heartland disclaims any liability or damages suffered as a result of the selection, operation, use or misuse of a tow vehicle. Heartland's limited warranty does not cover damage to the recreational vehicle or the tow vehicle as a result of the selection of the tow vehicle. Overall length defined as the body length of the trailer excluding hitch meaning bumper to cap. It does not include rear ladder or spare tire. Optional pin boxes will affect overall length.