WIIFUP






	TR14CC	TR16BHS	TR16FQ	TR16TS	TR16PF	TR16HE	TR17JG	TR18RJB	TR18TO
Dry Hitch Weight	400-LBS	377-LBS.	444-LBS.	470-LBS.	335-LBS.	420-LBS.	430-LBS.	426-LBS	437-LBS.
Ship Weight	2865-LBS.	3078-LBS.	3012-LBS.	3185-LBS.	3565-LBS.	3290-LBS	3860-LBS	3416-LBS.	3778-LBS.
Unloaded Vehicle Weight	2884-LBS.	3097-LBS.	3031-LBS.	3204-LBS.	3584-LBS.	3309-LBS.	3879-LBS.	3435-LBS.	3797-LBS.
Cargo Carrying Capacity	1016-LBS.	780LBS.	913-LBS.	766-LBS.	1851-LBS.	611-LBS.	1120-LBS.	1564-LBS.	1201-LBS.
Axle Weight	2465-LBS.	2701-LBS.	2568-LBS.	2715-LBS.	3230-LBS.	2870-LBS.	3430-LBS.	2990-LBS.	3341-LBS.
Exterior Length	19'1"	21' 5"	21'-6"	21'-7"-LBS.	22'-4"	22'-4"	23'-2"	22'-7"	23'-0''
Exterior Height w/A/C	10'-6"	10'-6"	10'-6"	10'-6"	10'-6"	10'-6"	10'-6"	10'-6"	10'-6"
Exterior Width	85"	85"	85"	85"	85"	85"	85"	85"	85"
Grey Capacity	23-GAL.	23-GAL.	23-GAL.	23-GAL.	23-GAL.	23-GAL.	23-GAL.	23-GAL.	23-GAL.
Black Capacity	23-GAL.	23-GAL.	23-GAL.	28-GAL.	23-GAL.	23-GAL.	23-GAL.	23-GAL.	23-GAL.
Fresh Capacity	26-GAL.	26-GAL.	26-GAL.	26-GAL.	26-GAL.	26-GAL.	26-GAL.	26-GAL.	26-GAL.


BL/CK L/BEL

* Optional. Not all items available on all models. See participating dealers for details.

The Wolf Pup is proud to offer the Black Label Edition as an optional upgrade to the brand. The Black Label Edition includes all the regular standard Wolf Pup features along these additional highlights shown blelow.




Automotive Frameless Windows Package



Pillowtop Mattress



Hands Free Baggage Door Catch



Oversized Bunk Pads



LG Solid Surface Countertop



Thermo-Foil Arctic Insulation





Solid Wood Cabinet Doors



Residential Pullout Faucet



Designer Fabric







Battery Disconnect



Battery Minder



Limited Package

- 13.500 BTU Air Conditioner
- 14" Premium Wheel Package
- · 20.000 BTU Furnace
- · 6 Gallon Gas/Flec DSI Water Heater
- 8" Ceiling Mounted, 200W Subwoofer with Accent Lighting
- · Cannon™ 12V, High Efficiency, 11 Cubic Foot Residential **Refrigerator with Travel Lock**
- Cherokee Back up Camera System
- Cherokee Exclusive Stable Step with Oversized Landing
- Cherokee Sanitizer
- Cherokee Total Control App & Remote Control System
- Detachable Power Cord
- Entertainment System

- · External Porch Scare Light Flushmount Range with Cover
 - Four Stabilizer Jacks
 - I FD Interior Lights
 - · Night Shades
 - Outside Shower with Hot and Cold Water

Exterior LED Light Strip at Awning

- Power Awning
 - Power Gear[™] Frame Technology and Space Saver Rail Design
 - Real Blackout Glass, Safety Slam, Friction Hinge Entry Door with Window and Shade Pren
 - Seamless Countertop
 - Seamless Roofing Membrane with Heat Reflectivity
 - Shower Tub Surround



PRE-DELIVERY INSPECTION FACILITY

20,000 square feet of quality assurance. The bare essentials for a premium product. This state-of-the-art facility gives immediate daily feedback to production for quality assurance in every unit built.



24/7 EMERGENCY **ROADSIDE ASSISTANCE** WITH VEHICLE PURCHASE*

TOWING WINCH-OUT MOBILE MECHANIC JUMP-STARTS TIRE CHANGES TECHNICAL FLUID DELIVERY SUPPORT LOCKOUT DEALER LOCATOR SERVICE SERVICES



***VALID FOR 1 YEAR FROM DATE OF PURCHASE**

- Spare Tire
- Steren with Inside and Outside Sneakers
- Tire Pressure Monitors
- Tongue and Groove Plywood Flooring
- Upgraded Stainless Range Hood with Light and Fan USB charging stations (Beds, Bunks, Table where
- Applicable) Wolf Pun Quick Jack

Advantage Package

- 14" Tires for improved towing in place of 13"
- · 26" Wide Door IPO 22" Door
- Aerodynamic Smooth Radius Front Profile
- Safe Ride Roadside Assistance
- Exterior 110V Recept

- High Impact Front metal IPO corregated metal
- Large Exterior Folding Assist Handle
- Monitor Panel for Tanks and Battery Levels
- Outside Storage Door
- Solar Pren and Wiring
- TV Antenna with Hookups

Camping Package

- 55 Amp Converter
- · 6 Gallon Water Heater
- · Rathroom Fan Fiberglass Entry Door
- Foot Flush Toilet
- Full Length Awning
- High Flo Water Pump

DIVER

- High Output Cooktop
- High Rise Faucet
- Large High Output Microwave
- Nitrogen Filled Tires
- One Piece, Walkahle Decked Boof
- Oversized Dinette with Removable Table

www.forestriverfrog.com

Safety Package

- · Carbon Monoxide Detector
- Emergency Exit Windows
- Fire Extinguisher
- GEL Protective Outlet · LP Gas Detector
- Safety Glass Windows
- Smoke Detector

FREE MEMBERSHIP to Forest River Owners' Group

YOUR WOLF PUP DEALER

Learn More Scan this barcode using a QR Reader on your smart phone to learn more about Forest River.





www.ForestRiverBuyLocal.com

Specification Definitions

UVW (Unloaded Vehicle Weight)* - is the typical weight of the unit as manufactured at the factory. It includes all weight at the unit's axle(s) and tongue or pin and LP Gas. The UVW does not include cargo, fresh potable water, additional optional equipment or dealer installed accessories.

*Estimated average based on standard build optional equipment.

CCC (Cargo Carrying Capacity)** - is the amount of weight available for fresh potable water, cargo, additional optional equipment and accessories. CCC is equal to GVWR minus UVW. Available CCC should accommodate fresh potable water (8.3 lbs per gallon). Before filling the fresh water tank, empty the black and grav tanks to provide for more cargo capacity.

** Estimated average based on standard build optional equipment

Each Forest River RV is weighed at the manufacturing facility prior to shipping. A label identifying the unloaded vehicle weight of the actual unit and the cargo carrying capacity is applied to every Forest River RV prior to leaving our facilities.

The load capacity of your unit is designated by weight, not by volume, so you cannot necessarily use all available space when loading your unit.

All information contained in this brochure is believed to be accurate at the time of publication. However, during the model year, it may be necessary to make revisions and Forest River, Inc., reserves the right to make all such changes without notice, including prices, colors, materials, equipment and specifications as well as the addition of new models and the discontinuance of models shown in this brochure. Therefore, please consult with your Forest River, Inc., dealer and confirm the existence of any materials, design or specifications that are material to your purchase decision, Litho, U.S.A. FOR 1738 P/W: 2020,11,10

A Berkshire Hathaway company.