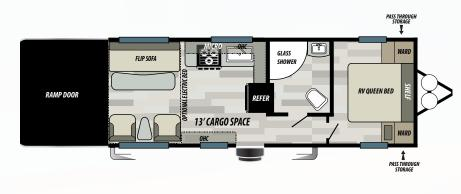







清万

NER:







SPORT SERIES STANDARDS

HEATED & ENCLOSED TANKS WATER HEATER BYPASS RV OUEEN MATTRESS (24FS MAIN BED) **86 GAL FRESH WATER DUCTED 13.5 BTU AIR CONDITIONER 3 BURNER COOK TOP WITH GLASS FRONT 17" OVEN** 2 CHAIRS WITH 1 SOFA & TABLE 6 GAL G/E DSI WATER HEATER POWER AWNING W/ LED LIGHT STRIP FULL LENGTH WALK ON ROOF ONE PIECE SEAMLESS PVC ROOF DRIVE ON WHEEL WELL (DOORSIDE) 102" WIDE BODY CONTRUCTION W/ 8" I-BEAM 3.000 LB GREY RADIUS RAMP DOOR 1.200 LB TIE DOWNS MOUNTED TO STEEL 5,100 LB AXLES W/ SELF ADJUSTING BRAKES

2-20 LB LPG BOTTLES W/ COVER **BLACK STEEL WHEELS** COLORED METAL FRONT WRAP LED INTERIOR LIGHTS **BLACK CHEF'S HIGH-RISE SPRING FAUCET 30.000 BTU DUCTED FURNACE** FOOT FLUSH TOILET SAFETY GLASS WINDOWS CONTROL PANEL RADIUS GLASS SHOWER WITH SURROUND (24FS) BATTERY DISCONNECT STORAGE SHELF OVER PRIMARY BED **REAR SPOILER** MIRRORED MEDICINE CABINET DESIGNER SPORT SERIES FURNITURE RADIUS EDGE THERMO FOIL COUNTERTOPS **8 CU FT DOUBLE DOOR REFER**

SPORT SERIES OPTIONS

RAMP DOOR PATIO CABLE KIT DUAL 30 LB LP BOTTLES (IPO 20 LB) A/C 15,000 BTU UPGRADE RETRACTABLE ROOF LADDER ARCTIC PACKAGE - RADIANT FOIL INSULATION FLOOR & ROOF 170W SOLAR PANEL W/REGULATOR

SPORT SERIES ENTERTAINMENT PACK

BLUETOOTH STEREO W/ INTERIOR & EXTERIOR SPEAKERS TV ANTENNA W/ BOOSTER Electric charging stations

		18FS	24FS
HITCH W	EIGHT (LBS.)	760	871
GROSS V	EHICLE WEIGHT RATING (LBS.)	9,999	9,999
UNLOADE	D VEHICLE WEIGHT (LBS.)	5,850	6,251
CARGO C	ARRYING CAPACITY (LBS.)	4,149	3,748
EXTERIO	R LENGTH (FT.)	25' 10"	29' 10"
EXTERIO	R HEIGHT (FT.)	12' 1"	12' 1"
FRESH W	ATER (GAL.)	80	80
GREY WA	TER (GAL.)	40	40
BLACK W	ATER (GAL.)	35	40

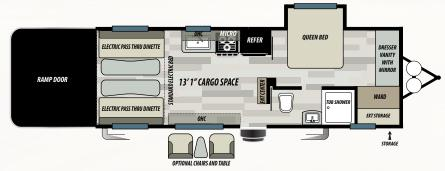
TRAVEL TRAILERS

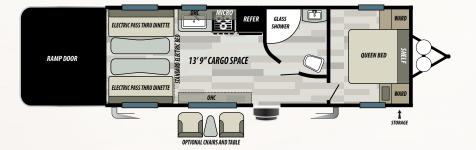
SHOEKWAVE

UNIVERSION





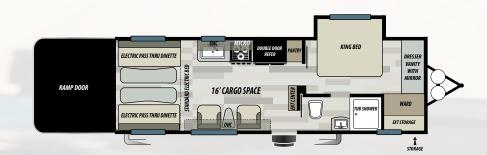


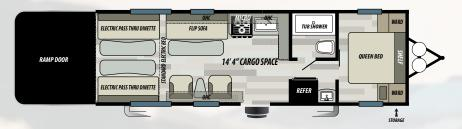


24RQMX/24RQGMX



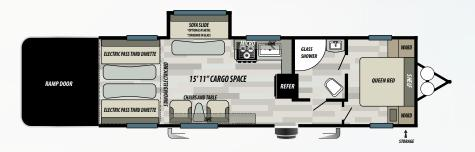
26QSGDX





25RQMX/25RQGMX

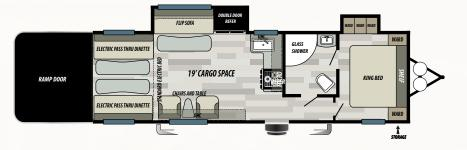




29RQMX/29KSGDX

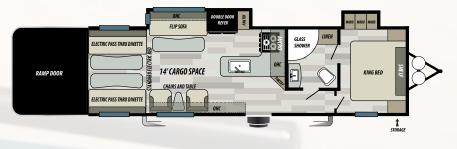
27RQMX/27RQGDX





30DSGDX

30FKGDX



31KSGDX

an al tott 63 SHUCKNOW

EMBROIDERED CHAIRS

THITEKHOVE

26QSGDX FEATURING 12.3 CU FT G/E REFRIGERATOR

MX SERIES STANDARDS

HEATED & ENCLOSED TANKS 80 GALLON FRESH WATER (140 GALLON 24, 25, 27 & 29) GREY RAMP DOOR W/BLACK REAR SPOILER SLIDE FASCIA FRICTION HINDGED ENTRY DOOR 1,200 I B BLACK TIF DOWNS 17" OVEN W/GLASS FRONT **3 BURNER COOKTOP W/COVER** 20# LP BOTTLES W/COVER 5100# AXLES (6K AXLES ON 29) BLUETOOTH AM/FM, W/SPEAKERS & MP3 BATHROOM DUCTED HEAT & A/C (PER F/P) BATHROOM SKYLIGHT (PER F/P) **BEAVER TAIL FLOOR (PER F/P)** BLACK FRAME TINTED SAFETY GLASS WINDOWS WOOD COLOR SHAKER STYLE DOORS & HARDWARE UNDERMOUNT SINGLE BOWL CHEIFS SINK W/LIDS BLACK CHEFS HIGH RISE SPRINGS FAUCET

13.5 BTU DUCTED AIR CONDITIONER LED BRAKE LIGHTS DRIVE ON WHEEL WELL (DOORSIDE) DUCTED HEAT THROUGHOUT MARINE GRADE EXTERIOR SPEAKERS 15" RADIAL TIRES (4) (16" ON 29) 2 CHAIRS & FOLD DOWN SOFA W/TABLE (OPT 24) FRONT GRAVEL GUARD 4.0 ONAN GEN & FUEL STATION (35 GALLONS) 6 GALLON OLIICK RECOVERY G/F DSI WATER HEATER LARGE BLACK MEDICINE CABINET FULLY INSULATED 2" FLOOR W/ 5/8" T&G **8 CU FT DOUBLE DOOR REFER** WAINESCOTING W/TRIM IN CARGO 1.6 CU FT STAINLESS MICROWAVE (27RO & 29RO ONLY) SEWER CARRIER 7 WAY POWER CORD STORAGE HOLSTER DOUBLE ROW LED CEILING LIGHTS LED EXTERIORACCENT & DUMP STATION LIGHTS

DX SERIES STANDARDS

WAINESCOTING IN CARGO AREA WARDROBE SLIDEOUT (29RQ, 30DS, 31KS ONLY) 60" X 29" BAY WINDOW W/CHAIRS WOODGRAIN & SHAKERSTYLE CABINET DOORS SOFA SLIDE (27RO, 28RO, 29RO) PAINTED TWO TONE FIBERGI ASS FRONT CAP 15" OR 16" RADIAL TIRES W/ALUMINUM RIMS (PER F/P) 17" OVEN W/GLASS FRONT DUEL 30# LP BOTTLES W/COVER **3 BURNER COOK TOP W/COVER** 6.000# SUPER LUBE AXLES (5.100 # ON 260S & 27RO) **BEAVER TAIL FLOOR & WIDE BODY CONSTRUCTION BATTERY DISCONNECT & USB PORTS** BATHROOM SKY LIGHT, DUCTED HEAT AND A/C SEWER HOSE CARRIER BLAKE FRAME SAFETY GLASS WINDOWS SEAMLESS THERMA FOIL TABLE & LAVY TOPS CAPTAINS CHAIRS WITH PEDESTAL TABLE UNDERMOUNT SINGLE BOWL CHEFS SINK W/LIDS **BLACK CHEES HIGH RISE SPRING FAUCET** POWER AWNING W/ADJUSTABLE LEGS

DUCTED HEAT THROUGHOUT KENWOOD EXTERIOR SPEAKER PKG FAMILY MESSAGE CENTER & USB CHARGING STATIONS FOLD DOWN SOFA W/TABLE (PER F/P) **GREY FIBERGLASS EXTERIOR** OVERSIZED BLACK MEDICINE CABINET KENWOOD AUDIO W/DVD. AMP & 6 SPEAKERS WIFI PREP & 7 WAY POWER CORD HOLSTER HEATED & ENCLOSED TANKS 146 GALLONS FRESH WATER (86 ON 260SG) 5.5 KW ONAN GEN W/50 AMP & 2ND A/C PREP (N/A 260SG 27ROG) LED EXTERIOR DUMP STATION LIGHT **GALLEY & LAVY BACKSPLASH** DIRECTIONAL BULLET LIGHTS IN BEDROOM LINDER BED STORAGE POWER TONGUE JACK 12.3 CU FT REFER (8 CU FT ON 27RQG) **KITCHEN & BATH CROWN MOLDING** RADIUS GLASS SHOWFR DOOR LED INTERIOR & ACCENT LIGHTING LED CLEARANCE & BREAK LIGHTS

1.6 CI JFT MICROWAVE OUTSIDE SHOWER EXTRA LARGE KITCHEN WINDOW 80" RESIDENTIAL QUEEN BED (27RQ, 28RQ & 29KS) 72" BY 80" KING BED (260S, 29RO, 30DS & 31KS) GREY 3000# RAMP DOOR W/BACK SPOILER DRIVE ON WHEEL WELL (DOORSIDE) BAR RAMP. ROAD & PORCH LIGHT ONE PIECE SEAMLESS WALK ON PVC ROOF GALLEY GLASS OHC DOORS STAB JACKS (4) OMNI DIRECTIONAL TV ANTENNA 13.5 BTU DUCTED AIR CONDITIONER EXTERIOR TV BACKER DOORSIDE FUEL STATION (35 GALLONS) **CEILING FAN W/MEDALLION** BLACK NIGHT SHADES THROUGHOUT 10 GAL G/E WATER HEATER RADIUS AUTO MOLD W/FENDER SKIRTS FLECTRIC PASS THROUGH DINETTE FULLY INSULATED 2" FLOOR W/5/8" T&G 4.0 ONAN GEN (26QS. 27RQG)

COMFORT AND CONVENIENCE Package

ADD-A-WALL Black Tank Flush Entry Swing Away Handle Matching Aluminum Spare Tire Retractable Roof Ladder BbQ Hook UP Connection Water Heater Bypass

MX SERIES OPTIONS

2 CHAIRS W/ TABLE (24 ONLY) TORKLIFT GLOW ENTRY STEPS (PRIMARY ENTRY) 30 LB LP BOTTLES (IPO 20 LB) 1,500 WATT "GO POWER" INVERTER 39" LED TV IN LR (N/A 24QS) & EXT MOUNT EXTRA LARGE 28" LED TV (BEDROOM PER F/P) A/C 15,000 BTU UPGRADE CARPET KIT ADDITIONAL 220W SOLAR PANEL PAINTED TWO TONE FRONT CAP (G SERIES)

RAMP DOOR PLAYPEN Toylok door side Power Stabilizer Jacks Tough Ply Flooring in Cargo Extra Large 28° Led TV Living Area Kenwood Judio Sound System Arctic Package - Radiant Foil Insulation Floor & Roof

VAI ANCES

OUTSIDE SHOWER

WIFI PRFP

ACCENT TABLE TOPS

LED MARKER LIGHTS

TRASH CAN STORAGE

STANDARD GLASS SHOWER

WIDE BODY CONDTRUCTION

BATTERY DISCONNECT & USB PORTS

STAB JACKS (4)

POWER AWNING W/ADJUSTABLE LEGS

BLACK NIGHT SHADES THROUGHOUT

1.0 CU FT MICROWAVE (N/A 27RO & 29RO)

ONE PIECE SEAMLESS PVC WALK ON ROOF

RAMP DOOR SCARE & PORCH LED BAR LIGHTS

REAR RADIUS CARGO DOOR W/3.000 LB RATING

RESIDENTIAL 80" PILLOW TOP QUEEN BED (N/A 18)

ELECTRIC PASS THROUGH DINETTE & ELECTRIC BED

SUPER LUBE AXLES & SELF ADJUSTING BRAKES

OMINI DIRECTIONAL TV ANTENNA

COMFORT AND CONVENIENCE PACKAGE

ADD-A-WALL Black Tank Flush Entry Swing Away Handle Matching Aluminum Spare Tire Retractable Roof Ladder BBQ Hook UP Connection Water Heater ByPass 15,000 BTU Air Conditioner

DX SERIES OPTIONS

13.5K BEDROOM A/C (N/A 260S, 27R06) 1,500 WATT "GO POWER" INVERTER CARPET KIT TORKLIFT GLOW ENTRY STEPS (PRIMARY ENTRY) EXTRA LARGE 28" LED TV (IN BEDROOM) 39" LED TV IN LIVING AREA (N/A 260S) EXTRA LARGE 28" LED TV LIVING AREA ADDITIONAL 220W SOLAR PANEL 3 SEASON GLASS PATIO DOOR RAMP DOOR PLAYPEN Tough Ply Flooring Toylok door side Arctic Package - Radiant foil insulation floor & Roof Power Stabilizer Jacks

	18CBMX	21RQMX	24RQMX	24QSGMX	25RQMX	26QSGDX	27RQGDX	27RQMX	29KSGDX	29KSMX	30FKGDX	30DSGDX	31KSGDX
HITCH WEIGHT (LBS.)	853	922	1,087	1,080	1,055	1,270	1,092	1,092	1,360	1,341	1,385	1,555	1,655
GROSS VEHICLE WEIGHT RATING (LBS.)	9,999	9,999	9,999	9,999	9,999	10,995	10,955	9,999	13,000	13,341	13,385	13,000	13,630
UNLOADED VEHICLE WEIGHT (LBS.)	6,399	6,648	6,821	7,247	7,499	8,318	7,847	7,750	9,108	8,957	9,819	9,867	9,883
CARGO CARRYING CAPACITY (LBS.)	3,600	3,313	3,140	2,725	2,500	2,677	3,121	2,249	3,892	4,384	3,566	3,095	3,747
EXTERIOR LENGTH (FT.)	25' 7"	27' 11"	30' 4"	26' 11"	30' 7"	30' 6"	33' 6"	33' 6"	35' 10"	35' 10"	37' 6''	36' 8"	36' 10"
EXTERIOR HEIGHT (FT.)	12' 1"	12' 1"	12' 1"	12' 1"	12' 1"	12' 1"	12' 7"	12' 7"	12' 9"	12' 9"	13' 1"	13' 1"	13' 1"
FRESH WATER (GAL.)	80	80	140	80	140	80	140	140	140	140	140	140	140
GREY WATER (GAL.)	65	65	65	80	65	80	65	65	80	80	65	80	65
BLACK WATER (GAL.)	35	40	40	40	40	40	40	40	40	40	40	40	40

FIFTH WHEELS

FIFTH WHEEL STANDARDS

WAINESCOTING IN CARGO AREA **RESIDENTIAL 72"X 80" KING BED W-DRAWER BLACK CABINET & DOOR HARDWARE** FRICTIONHINGE ENTRY DOOR **REAR SPOILER W/LED LIGHT** 60" X 29" BAY WINDOW DOUBLE ROW LED INTERIOR CARGO LIGHTS PAINTED TWO TONE FIBERGLASS FRONT CAP **GREY FIBERGLASS EXTERIOR GLASS CABINET DOOR IN GALLEY & BEDROOM** ALUMINUM WALL CONDTRUCTION W/FIBEREGLASS EXTERIOR **BATHROOM DUCTED HEAT & A/C BATHROOM SKYLIGHT BEAVER TAIL I-BEAM CHASSIS BLACK FRAME TINTED SAFETY GLASS WINDOWS BLACK TANK FLUSH & OUTSIDE SHOWER** ELECTRIC PASS THROUGH DINETTE CONVENIENCE CENTER IN BASEMENT UNDERMOUNT SINGLE BOWL CHEFS SINK W/LIDS BLACK CHEFS HIGH RISE SPRING FAUCET ELECTRIC 40" OR 54" SPORT BED KENWOOD TOUCH DVD PLAYER W/BLUETOOTH KENWOOD INTERIOR SPEAKERS (4) W/AMP PKG

COMFORT AND CONVENIENCE PACKAGE

ADD-A-WALL ENTRY SWING AWAY HANDLE MATCHING ALUMINUM SPARE TIRE RETRACTABLE ROOF LADDER WATER HEATER BYPASS

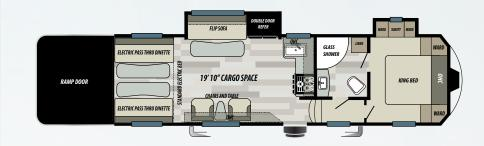
KENWOOD MARINE GRADE EXT SPEAKERS (2) FAMILY MESSAGE CENTER **3 BURNER COOK TOP W/GLASS COVER** FLIPPED 6K OR 7K LB SUPER AXLES (PER F/P) 2 CAPTAINS CHAIRS & 1 FOLD DOWN SOFA W/TABLE FRONT GRAVEL GUARD **HEATED & ENCLOSED TANKS** 146 GALLONS FRESH WATER WIFI PREP & 7 WAY POWER CORD HOLSTER **15K BTU DUCTED AIR CONDITIONER** 16" RADIAL TIRES (4) **CEILING FAN WITH MEDALLION** 12.3 CU FT REFER (30, 32, & 34) BLACK ABS FENDER SKIRTS ELECTRIC BED STILE W/RECESSED LED LIGHTING 8 CU FT REFER WITH O/H STORAGE CABINET (28 & 33) DIRECTIONAL BULLET LIGHTS IN BEDROOM **GALLEY & LAVY BACKSPLASH** LED EXTERIOR DUMPSTATION LIGHT WINDOW VALANCE MULTIBLE USB CHARGING STATIONS FLIP FLOOR CARGO SLIDE LIGHTED STORAGE COMPARTMENT LP OUICK CONNECT & DUEL 30# LP BOTTLES

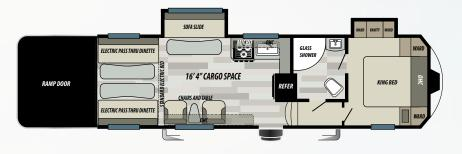
1.6 CU FT MICROWAVE W/CAROUSEL BLACK NIGHT SHADES THROUGHOUT ONE PIECE SEAMLESS PVC WALK ON ROOF PORCELAIN FOOT FLUSH TOILET POWER AWNING POWER FRONT STAB JACKS GREY REAR RADIUS CARGO DOOR W/3,000 LB RATING **RAMP DOOR SCARE LIGHTS & PORCH LIGHT** 22" GLASS FRONT OVEN Andre Andres STAINLESS STEEL APPEARANCE PACKAGE EXTERIOR TV OUTLET TRASH CAN STORAGE 5.5 KW ONAN GEN W/50 AMP SERVICE & 2ND A/C PREP 6 GAL OUICK RECOVERY G/E DSI WATER HEATER WARDROBE SLIDEOUT WIDE BODY CONSTRUCTION SEAMLESS TABLE AND LAVY TOPS LARGE BLACK MEDICINE CABINET FUEL STATION (35 GALLONS) FULLY INSULATED 2" FLOOR W/ 5/8" T&G TRANSFER SWITCH & BATTERY DISCONNECT RADIUS GLASS SHOWER OMNI DIRECTIONAL TV ANTENNA **KITCHEN & BATH CROWN MOLDING** SEWER HOSE CARRIER

FIFTH WHEEL OPTIONS

BEDROOM A/C 1,500 WATT "GO POWER" INVERTER EXTRA LARGE 28" LED TV (IN BEDROOM) 39" LED TV IN LIVING AREA W/EXT MOUNT CARPET KIT TORKLIFT GLOW ENTRY STEPS (PRIMARY ENTRY) 3 SEASON GLASS PATIO DOOR (30, 32, 34) RAMP DOOR PLAYPEN TOUGH PLY FLOORING TOYLOK DOOR SIDE ADDITIONAL 220W SOLAR PANEL ARCTIC PACKAGE - RADIANT FOIL INSULATION FLOOR & ROOF CREATE A BREEZE FAN (KITCHEN)

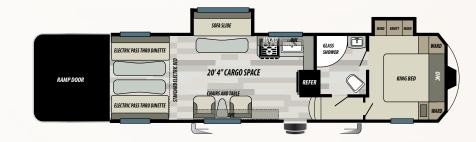
	28FWGDX	30FWGDX	32FWGDX	33FWGDX	34FWGDX
HITCH WEIGHT (LBS.)	2,210	2,416	2,616	2.458	2,604
GROSS VEHICLE WEIGHT RATING (LBS.)	14,210	14,999	14,999	14,999	14,999
UNLOADED VEHICLE WEIGHT (LBS.)	9,602	10,894	11,032	9,916	11,016
CARGO CARRYING CAPACITY (LBS.)	4,570	4,105	3,967	50,045	3,983
EXTERIOR LENGTH (FT.)	32' 6"	36' 5"	37' 10"	36' 6"	39' 3"
EXTERIOR HEIGHT (FT.)	13' 4"	13' 4"	13' 4"	13' 4"	13' 4"
FRESH WATER (GAL.)	140	140	140	140	140
GREY WATER (GAL.)	65	65	65	65	65
BLACK WATER (GAL.)	40	40	40	40	40

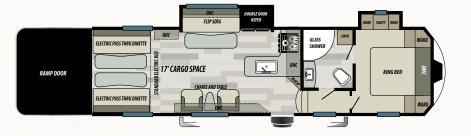




30FWGDX

28FWGDX





33FWGDX

32FWGDX



34FWGDX





Learn More Scan this barcode using a QR Reader on your smart phone to learn more about Forest River.



A Berkshire Hathaway company.

FOREST RIVER INC., 255 S PEPPER AVE RIALTO, CA 92376 I (909) 873-3777 WWW.FORESTRIVERINC.COM/SHOCKWAVE I WWW.FORESTRIVERACCESSORIES.COM EFFECTIVE UNITS BUILT AFTER 3/1/2020

CUSTOMER SATISFACTION

YOUR SHOCKWAVE DEALER



www.ForestRiverBuyLocal.com

Specification Definitions

GVWR (Gross Vehicle Weight Rating) iS the maximum permissible weight of the unit when fully loaded. It includes all weights, inclusive of all fluids, cargo, optional equipment and accessories. For safety and product performance do NOT exceed the GVWR.

GAWR (Gross Axle Weight Rating) - is the maximum permissible weight, including cargo, fluids, optional equipment and accessories that can be safely supported by a combination of all axles.

UVW (Unloaded Vehicle Weight)* - is the typical weight of the unit as manufactured at the factory. It includes all weight at the unit's axle(s) and tongue or pin and LP Gas. The UVW does not include cargo, fresh potable water, additional optional equipment or dealer installed accessories. *Estimated average based on

standard build optional equipment.

CCC (Cargo Carrying Capacity)** - is the amount of weight available for fresh potable water, cargo, additional optional equipment and accessories. CCC is equal to GVWR minus UVW. Available CCC should accommodate fresh potable water (8.3 lbs per gallon). Before filling the fresh water tank, empty the black and gray tanks to provide for more cargo capacity. ** Estimated average based on standard buildoptional equipment

Each Forest River RV is weighed at the manufacturing facility prior to shipping. A label identifying the unloaded vehicle weight of the actual unit and the cargo carrying capacity is applied to every Forest River RV prior to leaving our facilities. The load capacity of your unit is designated by weight, not by volume, so you cannot necessarily use all available space when loading your unit.

All information contained in this brochure is believed to be accurate at the time of publication. However, during the model year, it may be necessary to make revisions and Forest River, Inc., reserves the right to make all such changes without notice, including prices, colors, materials, equipment and specifications as well as the addition of new models and the discontinuance of models shown in this brochure. Therefore, please consult with your Forest River dealer and confirm the existence of any materials, design or specifications that are material to your purchase decision. Litho. U.S.A. FOR 1420 P/W: 2020.3.1

Desert photo by KAL VISUALS. Cover Photo by Spencer Davis.