



PERFECT PAIRING WITH YOUR RV

# 2020





Trail Wagon 18TFE in "Sand"


# PERFECT PAIRING WITH YOUR RV.



AFE (Automotive Front End)



TFE (Trailer Front End)



Trail Wagon 21AFE in "Platinum"

## **INNOVATIVE TECHNOLOGY**



Industry 1st Remote Controlled, Electric Rear Ramp Door. No more heavy lifting up and down of your toy hauler ramp door. Now you can lower the door hands-free!



Industry Leading Tie-Down System located in both the floor and sidewalls ensures maximum safety of your toys and load.



Automotive Full Body Paint. Trail Wagon's distinctive exterior comes with a fully painted, front to rear paint coverage; complete with a 5 year Diamond Shield warranty.



Industry 1st Electric Drop-Down Queen Bed that drops down to perfect height sofa seating. Entertain family and friends with a bed that lowers to a cozy lounge area with extra seating.



Wireless Camera System both exterior and interior. Back up with ease and monitor your interior load while driving down the road.



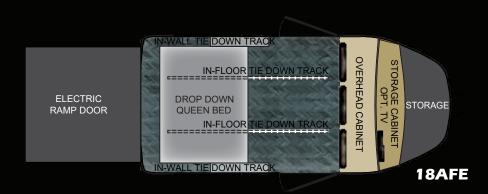
30 amp detachable power cord. Power your Trail Wagon with electric power directly from your RV/Van.



Trail Wagon 21AFE in "Platinum"

## AUTOMOTIVE STYLE CONSTRUCTION

## MODELS

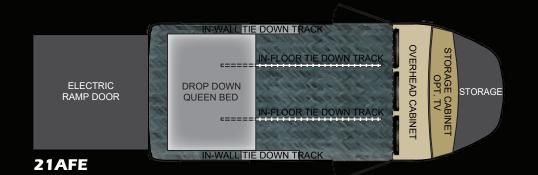





- with Sika<sup>®</sup> Structural Adhesive<sup>\*</sup>
- •
- Full Automotive G-Load Tires 85R16
- with 25 year warranty
- EPS Foam Insulation in Walls & Roof











• .055 in. Aluminum Sidewall and Roof Skins Bonded • 6 in. Steel, I-beam Frame with Outriggers 7,000 lb Axle, 8 lug with Torsion Suspension 3/4 in. OSB Hi-Density Flooring with Moisture Barrier

• PVC Matt Square Coin Floor Covering with Texture

PERFECT PAIRING WITH YOUR RV.

\*Sika is not owned or licensed by Chinook Motor Coach and is the sole property of its respective owner

#### **EXTERIOR**

Fully Bonded Aluminum Construction Front Fiberglass Cap (AFE only)\* Chrome Steel Grill (AFE only)\* Rear Fiberglass Cap Full Body Paint Electric Tongue Jack Electric Rear Stabilizing Jacks Front Fiberglass, hinged Hood Storage (AFE only)\* Traditional Travel Trailer Front (TFE only)\*\* Automotive Tail Lights Easy Access, Side Entry Door Solar Prep for Two, 110 watt Solar Panels Frameless Windows Fuel Exhaust Ventilation Wireless Camera System - Exterior Camera Side & Rear LED Lighting over Entry Ways Detachable, 30 Amp Umbilical Power Cord for Drawing Power from Van/RV to Trail Suite

#### **TRAIL SUITE INTERIOR**

Industry 1st Electric, Remote Controlled Rear Ramp Door Industry 1st Electric Drop-Down Queen Bed, lowers to perfect height sofa seating Industry Leading Tie-Down System - Dual In-floor Flush Track Tie-down System, Dual In-wall Surface Tie-down System Four. 6.000 lb. D-Rings in Floor Remote Battery Posts for Auxiliary Jump Starting Power Distribution Center - Converter, Fuse Panel, Charger Powered Fantastic Fan with Rain Sensor Multi-plex, ASA In-Command System with 7 in. display and Mini Switch on Roadside Overhead Cabinetry with Storage Window Shades LED Dimmable Ceiling Lights Wireless Camera System - Interior Camera



## **SPECIFICATIONS**

### **OPTIONS**

Industry Leading Remote Controlled Winch - 4,500 lb. Capacity Metal Diamond Plate Full Floor Coverage Four, 6v House Batteries provide over 440 amp hours Battery Disconnect Two, 110 amp Roof Mounted Solar Panels Carefree 8 ft. Legless Awning, Freedom Series with LED Lights **Curbside Mounted Spare Tire** 15K BTU A/C with Heat Pump Rear Deck Railing & Steps - Rear Ramp Door converts to Outdoor Deck Area Rear, Trail Suite 3-Season Vista View Wall Front, A-Frame Bike Rack On-board ARB High Performance Air Compressor\*\*\* & Air Tank Air Compressor Accessory Kit - ARB "Pump-up Kit"\*\*\* 6-drawer, Built-in Tool Box 3 cu. ft. Wine Refrigerator (not available with Tool Box option) 30 gal. On-board Fuel Tank with Pump Station **Exterior Jump Station** ASA Electronics Color Changing, Under-Frame App Controlled LED Lighting\*\*\* Jensen Slimline 3-Zone Source Stereo\*\*\* Soundbar, Non-Amplified, Jensen 40W **Rear Marine Grade Speakers** Magnetic Entry Door Screens Adjustable Gear Satchels Easy Access, Dual Entry Doors Dual Entry Steps

Entertainment Center Package -

Jensen LCD AC TV\*\*\* Electric TV Lift Xantrex 1000W Electric Inverter\*\*\* WiFi & OTA On Board Kit: includes Winegard ConnecT 2.0\*\*\* Solid Surface Countertop Entertainment Center Cabinet in Black Burl with Clear Coat Finish

	18AFE	21AFE	18TFE	21TFE
Exterior Length	18'9"	21'3"	18'9"	21'3"
Exterior Height	10'8"	10'8"	10'8"	10'8"
Exterior Width	88"	88"	88"	88"
GVWR (lbs)	6,750	6,750	6,750	6,750
Dry Weight (lbs)	TBD	4,698	3,750	TBD
Hitch Weight (lbs)	TBD	492	480	TBD
Carrying Capacity (lbs)	TBD	2,052	TBD	TBD
Interior Height	83.5"	83.5"	83.5"	83.5"
Interior Height below bed	73.5"	73.5"	73.5"	73.5"
Interior Cargo Length	12'2"	14'8"	12'2"	14'8"
Interior Cargo Width	73"	73"	73"	73"
Sleep Capacity	2	2	2	2

#### **UPHOLSTERY OPTIONS**



#### **CABINETRY OPTIONS**



Custom cabinetry color options available. Please see your local Chinook dealer for details.

\*AFE - Automotive Front End \*\*TFE - Trailer Front End \*\*\*Jensen, ARB, ASA Electronics, Xantrex, Winegard are not owned or licensed by Chinook Motor Coach and is the sole property of its respective owner



Platinum





info@chinookrv.com

All specifications contained herein are based on the latest production information at the time of printing. Chinook Motor Coach and subsidiaries reserve the right to make changes and specifications at any time without notice. Chinook Motor Coach and subsidiaries assume no responsibility for errors in this brochure. TRAIL WAGON 201910