

OUT IS IN. OUR NATURAL STATE IS TO BE OUT IN IT. Who decided our lives needed to be insulated from the natural world? That the best way for us to experience nature was by putting our homes on wheels and then luring us to stay inside them with flat screen TVs, air conditioning and microwaves? Isn't the point of journeying into the outdoors to leave the inside far behind? At TAXA we think so. MOBILE HUMAN HABITATS







FINNEY PHILOSOPHY

WHY WE CAMP.

We believe there are path people and there are map people.

Path people never veer off it, that's why it's so beaten down.

Map people might get lost now and again, but they know how to find their way, and find themselves along with it.

Our habitats are built for map people or path people who get lost.

We design our habitats for people who believe it is the journey towards nature and what it teaches us about ourselves that is as important as where we camp.

To us, what we bring along on the journey should be grounded in intent and purpose. Because getting out and exploring the world shouldn't feel like being at home. It should feel like being not at home. Therein lies the adventure.

Outwards and onwards, Garrett Finney Founder and CEO

PESIGN

THE CHOREOGRAPHY OF LIFE IN SPACE.

Working for the Habitatability Design Center at NASA taught us to think about space and how it is used it in very human terms. Every TAXA habitat design begins with an outline of all the things we imagine people need to do with it. We think about everywhere they will take it and everyone who will be using it.

Tall, short, thick, thin, young and old. We think about all of us and how we fit and move. We build full scale mock ups of cardboard and 2x4s and get our biggest and smallest into the mock up to observe them and ask them questions. We talk about cooking and sleeping and weather and fishing and hunting and watching shooting stars and parents staying up later than their kids (or the other way around). We talk about bathroom use and lovemaking and muddy dogs and bed wetting kids and reading glasses. We talk about safety and security. We talk about blending in to the eco-system of parks and campgrounds and highways and Forest Service roads and garages. We talk about solar power and camping under a forest canopy.


We talk about not making a disposable product. And then we stop talking and start making.











BUILD

ALL THE INSIDE YOU NEED TO ENJOY OUTSIDE.

We build every TAXA habitat to put you right where nature intended, outside.

Every TAXA product is made with proven, durable materials that last. And drawing on our NASA roots, we're proud to manufacture exclusively in our home city, Houston, Texas and employ our neighbors in the community.

The result is high performance, robust habitats that allows you to make it your own in imaginative ways. Inspired by space stations and bikes and boats, we're big believers in multi-purpose functionality that allows you to adapt them as you see fit.

It's why TAXA structures are exposed and little is hidden. We want you to be able to take your imagination along for the journey and innovate along the way.





TABLE OF CONTENTS





EVERYTHING YOU NEED, NOTHING YOU DON'T.



LIGHTWEIGHT, BUT RUGGED ENOUGH TO GO BIG.



OUR GO-ANYWHERE BASECAMP AND HAULER.



Whether you need a little more space for the family, pets or adventure toys, Mantis is the outdoor habitat for you. We've designed in additional features like interior two-burner stove, water heater, 20 gallon fresh water capacity, wet bath, and cassette toilet. With Mantis, you can hitch up and ditch the everyday in design, style and go-anywhere durability.

























19' LENGTH: STORABLE IN A STANDARD GARAGE

DRY WEIGHT: 2,882 LBS

SLEEPS 4 ADULTS+

SECURE, POP-UP ROOF FOR OPTIMIZED VENTILATION

EASILY TO TOW, EASY TO STOW


Mantis is our rugged 19 foot long habitat that comfortably sleeps four adults, weighs approximately 2,900 pounds and can be stored in most garages.

THOUGHTFUL ELBOW ROOM

The Mantis camper sleeps up to four adults, with innovative and purposeful design and enough space that even with the roof down and secure you can sit up and relax together.

PREMIUM, LIVE-ABLE ACCESSORIES

Mantis features a collection of premium accessories to make those long-haul trips as comfortable as you need them to be. From integrated twelve volt electrical system, cassette toilet, hot water system, furnace, cookstove, sink and shower unit. Mantis goes the distance.





STANDARD FEATURES -

- 1" Plywood Deck with ABS Laminate
- Non-Slip Seamless Nickel Patterned Flooring
- Acrylic, Insulated Windows w/ Screens and Shades
- Kynar-Painted Aluminum Composite Panels
- Laser Cut, Powder-Coated Steel Skeleton
- Powder-Coated Steel Chassis
- Pop-Up Roof with Scissor Hinge and Welded Assembly (New)
- 15" Alloy Wheel with All-Terrain Tires (5 year manufacturer warranty)
- 2000 lb Tongue Jack
- Powder-Coated Gravel Guards
- Quad Stabilizer Jacks
- Rear Door Hatch for Access and Ventilation (New)
- Ladder Steps to Roof Storage (New)
- Roof Tracks for Rack Options
- Torsion Axle Suspension with Electric Brakes
- Wireless Brake Controller
- 20 gal Fresh and 22 gal Grey Water Tanks
- 6000 BTU Air Conditioner (110V)
- · Adjustable Roof Load Bars
- Large 8' Patio Awning
- Mesh Screen Door Curtain
- Dometic® Combo 2-Burner Stove and Sink
- Truma® Combo Furnace and Water Heater System
- Exterior Shower with Hot and Cold Water
- Liquid Propane (2 x 20 lb) Tanks with Cover
- Birch Plywood Kitchen with Modular Storage
- Child Safety Net
- Dining/Study Counter (33"x19")
- Full Size Bed
- Milk Crate Drawers
- LED Interior Lighting with Reading Light
- LED Exterior Light
- LED Red Interior Light
- Solar Input Pre-Wired
- Underbed Storage (12.7 cu. ft.)
- 12V Accessory Outlets Inside and Out
- 12V Digital Voltmeter
- 12V USB Outlets

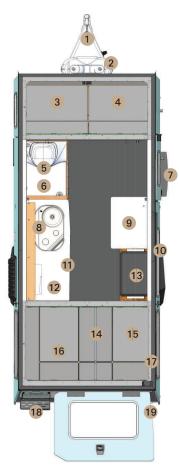
OPTIONAL FEATURES —

- Folding Couch/Bunk Bed System
- Dometic® 12V, 50 L Refrigerator/Freezer
- 15" Steel Spare Wheel and All-Terrain Tire
- Bathroom Shower + Cassette Toilet and Shower Curtain
- 2- to 3-Person Rooftop Tent (RTT)



OUR MOST SPACIOUS HABITAT YET.





- **1** TONGUE
- **PROPANE TANKS**
- **(3) UNDER-BED STORAGE**
- 4 COUCH/BUNK BED*
- CASSETTE TOILET
- **6** SHOWER*
- DOOR
- SINK/STOVE
- STORAGE
- **10 PASS THRU WINDOW**

- **11** STORAGE
- **12** AIR CONDITIONER
- **®** COOLER*
- **IDINING TABLE** 4 adults
- 1 UNDER-BED STORAGE
- 1 FULL SIZE BED/DINETTE
- ROOF TOP CARGO STORAGE
- **® REAR LADDER**
- **19 REAR DOOR**

EXTENDED LENGTH DOUBLE BED

Spacious primary bed with easy-to-access under storage, integrated lighting and more.

COMFORTABLE SEATING FOR 6

Convert the bed to seating, with an adjacent lounge area, with room for the whole family to kick back when the weather calls for indoor time.

FULL INTERIOR KITCHEN

Durable birch-wood kitchen with sink, fridge, stove, hot water system and more.

SPECIFICATIONS -

Exterior Length	19'	Grey Water Tank	22 gal
Exterior Width (fender to fender)	7′6″	Tires	235/75R15
Exterior Height (closed)	6′10″	Ground Clearance	12"
Exterior Height (open)	10'	Tongue Height	20"
Interior Width (max)	6′10″	Tongue Weight**	440 lbs
Interior Height (closed)	4′7″	Dry Weight***	2,882 lbs
Interior Height (open)	5'11" to 7'10"	GVWR	3,970 lbs
Bed Dimensions (max width)	80"x54"	GAWR	3,970 lbs
Bunk Bed (top)	76"x22"	Cargo Capacity	1,088 lbs
Bunk Bed (bottom)	77"x26"	Habitat Capacity	4 Adults(+RTT)
Fresh Water Tank	20 gal		

^{*}plan view shows standard features and options

^{**}depends on loading of trailer

^{***}dry weight includes standard features only



EVERYTHING YOU NEED, NOTHING YOU DON'T.

Lightweight and rugged, Cricket is the perfect blend of sophisticated design and purpose that's towable by many four cylinder engines. With sleeping room for two adults and two children. TAXA's NASA-inspired design and integrated plumbing and electrical systems prepare you for excitement wherever the journey takes you.






























15' LENGTH: EASILY NESTS IN A STANDARD GARAGE

DRY WEIGHT: 1,733 LBS

SLEEPS 2 ADULTS + 2 KIDS

POP-UP ROOF FOR OPTIMIZED VENTILATION AND PROTECTION

EASILY TOWABLE

Both lightweight and rugged, Cricket is towable by many four cylinder vehicles. With a length of only 15 foot and dry weight of 1,733 pounds, you can tow it almost anywhere.

ROOM TO EAT, SLEEP AND RELAX

Cricket has sleeping room for two adults and up to two children, along with TAXA's NASA-inspired design. With comfortable and secure interior space, integrated plumbing and electrical systems, and other thoughtful refined design elements, it's ready for wherever the road may lead.

SUPERIOR CROSS VENTILATION

Four swing windows with shades and screens and five mesh windows in the upper tent panels allow wide-open views and fresh breeze from every angle. It's the perfect habitat for where the indoors and the outdoors converge.





STANDARD FEATURES —

- 1" Plywood Deck with ABS Laminate
- Non-slip seamless Nickel Patterned Flooring
- Acrylic, Insulated Windows with Screens & Shades
- Kynar-Painted Aluminum Composite Panels (Aluminum alloy ASTM B 209)
- Laser Cut Aluminum Skeleton
- Powder-Coated Steel Chassis
- Preinstalled Pop-Up Roof
- 15" Alloy Wheels with All Terrain Tires
 (5 year manufacturer warranty)
- 2000 lb Tongue Jack
- Powder-Coated Gravel Guards
- Quad Stabilizer Jacks
- Roof Tracks for Rack Options
- Torsion Axle Suspension with Electric Brakes
- Wireless Brake Controller
- 15 gal Fresh and 16 gal Grey Water Tanks
- Dometic® Combo Two Burner Stove and Sink
- Truma® Combo Furnace and Water Heater System
- Exterior Shower with Hot and Cold Water
- Liquid Propane (2 x 20 lb) Tanks with Cover
- Birch Plywood Kitchen with Modular Storage
- Facing Seats and Larger Cafe Table
- Full Size Bed
- Underbed Storage (16.3 cu. ft.)
- LED Interior Lighting with Reading Light
- LED Exterior Light
- Solar Input Pre-Wired with SAE Light
- 12V Roof Exhaust Fan
- 12V Accessory Outlets Inside and Out
- 12V Digital Voltmeter
- 12V USB Outlets

OPTIONAL FEATURES -

- Dometic (R) 12V Refrigerator/Freezer
- 15" Steel Spare Wheel and All-Terrain Tire
- 5000 BTU Driver-Side Window AC
- Adjustable Roof Load Bars
- Hanging Kid's Berth(s) (130 lb max capacity)
- Mesh Screen Door for Side
- Portable Shower Tent
- Bathroom
- Soft Good Package 1: Awning, Screen for Entry Door, Shower Tent
- THULE® Adjustable Roof Load Bars
- TEPUI® 6' Awning



BRING THE OUTDOORS IN.





- **11** STOVE/SINK
- DOOR
- REFRIGERATOR*
- CAFE TABLE
- FACING SEATS
- **(i)** UNDERBED STORAGE
- FULL SIZE BED

V-BERTH BED, LOUNGE, STORAGE SYSTEM

Access under-bed storage and use the pop-up table while maintaining use of the bed.

PICTURE WINDOW

Special 32" x 20" window frames a panoramic view from Cricket's interior lounge.

KITCHEN

Large counter with covered sink and 6 large cubbies for prepping, cooking and storage.

INTERIOR LED LIGHTING

Our low-voltage lighting sips power so you can count on the right light for any time of day or night throughout the cabin.

SPECIFICATIONS -

Exterior Length	15′	Grey Water Tank	16 gal
Exterior Width	6′7″	Tires	235/75R15
Exterior Height (closed)	6′11″	Ground Clearance	14"
Exterior Height (open)	9'2"	Tongue Height	20"
Interior Width (max)	5′3″	Tongue Weight**	*170+ lbs
Interior Height (closed)	4'2"	Dry Weight***	1,733 lbs
Interior Height (open)	4'2" to 6'10"	GVWR	2,500 lbs
Bed Dimensions (max width)	75"x59"	GAWR	2,500 lbs
Kids Berth(s)	60"x22"(130 lbs)	Cargo Capacity	700 lbs
Fresh Water Tank	15 gal	Habitat Capacity	2 Adults & 2 Kids (<5')

^{*}plan view shows standard features and options

^{**}depends on loading of trailer

^{***}dry weight includes standard features only



Tiger LIGHTWEIGHT, BUT RUGGED ENOUGH TO GO BIG.

Our most rugged human habitat, Tiger Moth has sleeping room for two adults, plus two to three more with an optional rooftop tent. Perfect for those who venture to the further reaches of nature. Whether you seek darker night skies, remote camping spots or just value the elegance of well-designed simplicity, see what unfolds.























12' LENGTH: STORABLE IN A STANDARD GARAGE

DRY WEIGHT: 1,359 LBS

SLEEPS 2 ADULTS + OPTIONAL ROOFTOP TENT SLEEPS 2 TO 3 ADULTS

OPEN DESIGN OFFERS OPTIMAL VENTILATION AND VIEWS

INCREDIBLY VERSATILE CAMPER


Lightweight and rugged, Tiger Moth was built for distant travel and is towable by many four cylinder vehicles. Innovative doors and hatches unfold to offer incomparable ventilation and views. Elegant simplicity in rugged form.

7+ DAYS OFF THE GRID

With built-in electrical system, LED lights, 12V outlets, water system and optional solar panels, exist off the grid in comfort with Tiger Moth.

LARGE SIDE HATCH

Large side hatch allows for easy access for loading/unloading, amazing views and breeze from all angles.





STANDARD FEATURES -

- 3/4" Plywood Deck with ABS Laminate
- Acrylic, Insulated Windows with Screens and Shades
- Kynar-Painted Aluminum Composite Panels
- Laser Cut. Powder-Coated Aluminum Skeleton
- Powder-Coated Steel Chassis
- 15" Steel Wheel with All-Terrain Tires (5 year manufacturer warranty)
- 2000 lb Tongue Jack
- 200 lb Weight Capacity Cargo Deck
- Front Cargo Step
- Stabilizer Jacks
- Roof Tracks for Rack Options
- Torsion Axle Suspension with Electric Brakes
- Wireless Brake Controller
- Birch Plywood Cabinetry
- Cafe Table (21" x 17")
- Full Size Bed and Couch
- Underbed Storage (19.7 cu. ft.)
- LED Interior Lighting with Reading Light
- LED Exterior Light
- Solar Input Pre-Wired
- NATO Can + Holder
- 4' Exterior Drawer with Locking Slides
- 12V Roof Exhaust Fan
- 12V Accessory Outlets Inside and Out
- 12V Digital Voltmeter
- 12V USB Outlets

OPTIONAL FEATURES —

- 15" Steel Spare Wheel and All-Terrain Tire
- 2- to 3-Person Rooftop Tent (RTT)
- 5000 BTU Driver-Side Window AC
- Marine-Grade Birch Plywood Camp Kitchen with Portable Two Burner Stove
- Powder-Coated Gravel Guard
- Soft Good Package 2: Large 6' Rear Awning with Mosquito Netting, Mesh Screen Door for Side and Rear
- THULE® Adjustable Roof Load Bars
- Tongue Tool Box



THE ULTIMATE ADVENTURE TRAILER.





- SPARE TIRE*
- 2 TOOL BOX*
- FRONT CARGO STEP
- **4** UNDERBED STORAGE
- FOLDING SEAT
- **6** FULL SIZE BED
- **DEPOSITE OF THE PROPERTY OF T**
- **8 NATO CAN**
- REAR DOOR
- **10** SIDE DOAOR
- **11** SIDE DOOR

V-BERTH BED, LOUNGE, STORAGE SYSTEM

Access under-bed storage and use the pop-up table while maintaining use of the bed.

PICTURE WINDOW

Special 32" x 20" window frames a panoramic view from Cricket's interior lounge.

KITCHEN

Large counter with covered sink and 6 large cubbies for prepping, cooking and storage.

INTERIOR LED LIGHTING

Our low-voltage lighting uses minimal power so you can count on the right light for any time of day or night throughout the cabin.

SPECIFICATIONS -

Exterior Length	12'	Ground Clearance	15"
Exterior Width	6′7″	Tongue Height	20"
Exterior Heigh	6'8"(7'1" with Awning)	Tongue Weight**	110 lbs
Interior Width	4'7"	Dry Weight***	1,359 lbs
Interior Height	4'7" to 3'9"	GVWR	2,200 lbs
Bed Dimensions	80"x54"	GAWR	2,200 lbs
Fresh Water Tank	5 gal	Cargo Capacity	841 lbs
Tires	235/75R15	Habitat Capacity	2 Adults(+RTT)

^{*}plan view shows standard features and options


^{**}depends on loading of trailer

^{***}dry weight includes standard features only



OUR GO-ANYWHERE BASECAMP FOR WHEREVER THE TRAIL.

More than just a gear hauler, Woolly Bear is the basecamp you've always dreamed of. Features include a full-size outdoor kitchen, storage systems, pull-out area for coolers and an elevated platform that accommodates most two to three person tents. It's trail-ready and packed full of innovation.























OVERVIEW FEATURES

10' LENGTH: STORABLE IN A STANDARD GARAGE

DRY WEIGHT: 990 LBS

2-3 ADULTS WITH ROOFTOP TENT

OUR GO-ANYWHERE BASECAMP FOR WHEREVER THE TRAIL LEADS.

LIGHTWEIGHT & VERSATILE TRAILER

Lightweight and incredibly versatile, Woolly Bear is easily towable by four cylinder vehicles, so you can take it almost anywhere you drive.

STOWAGE FOR GEAR & GRUB

With a full-size camping kitchen, logical stowage for gear and food and a pull-out drawer that fits most large coolers, Woolly Bear is a camper's dream.

LARGE CARGO CAPACITY

Woolly Bear's large cargo deck holds bikes, boards, and boats and/or a spacious rooftop tent. And the rear accessory hitch lets you carry even more.





STANDARD FEATURES -

- Laser Cut Steel Cargo Decks
- Powder-Coated Steel Cabinets
- Powder-Coated Steel Chassis
- 5" Steel Wheel with All-Terrain Tires (5 year manufacturer warranty)
- 800 lb Swing Away Front Jack
- 600 lb Weight Capacity Cargo Deck
- Powder-Coated Gravel Guards
- Quad Stabilizer Jacks
- Torsion Axle Suspension
- Birch Plywood Kitchen Organizer
- Open Stowage Sized for Nato Cans
- Powder-Coated Lockable Storage Drawer (sized for 45-quart cooler)
- Powder-Coated Lockable Storage Lockers (on driver and passenger side)
- Set of Risers
- Stainless Steel Countertop
- Battery Box
- LED Underbody Light
- LED Cargo Area Lights
- LED Kitchen Lights
- 12V Accessory Outlets
- 12V Digital Voltmeter
- 12V USB Outlets

OPTIONAL FEATURES

- 15" Steel Spare Wheel and All Terrain Tire
- 2- to 3-Person Rooftop Tent and 6'Awning
- Accessory Rear Hitch
- Adjustable Load Bars
- NATO Can(s)
- Portable 2 Burner Stove



RUGGED ADVENTURE TRAILER + BASECAMP.



CARGO DECK

Provides significant rack and stowage area for gear, bikes and boats.

STURDY ELEVATED PLATFORM

Fits a 2- to 3-person rooftop tent and still has room for other supplies.

INTEGRATED CAMP KITCHEN

Stowage for all your gear, it transforms any location into the perfect backroad campsite.



- STABILIZERS
- 2 COOLER DRAWER
- **3 OUTDOOR BIN**
- 4 LOAD BARS*
- **5** SPARE TIRE
- **(6)** CARGO DECK

CDECIEIC ATIONS

ROOFTOP TENT*

- 6' AWNING*
- KITCHEN/STORAGE
- **10** BATTERY BOX
- **111** PASSENGER SIDE STORAGE LOCKER
- **(D)** DRIVE SIDE STORAGE
- **(R) ACCESSORY REAR HITCH**
- **(12)** SET OF RISERS

*side view shows standard features and options **depends on loading of trailer ***dry weight includes standard features only

SPECIFICATIONS			
Exterior Length	10'7"	Tongue Height	18"
Exterior Width	5'3"	Tongue Weight**	140 lbs
Exterior Height	4'9" (7'6" with risers and tent)	Dry Weight***	990 lbs
Interior Width	N/A	GVWR	1,700 lbs
Tires	235/75R15	GAWR	1,700 lbs
Ground Clearance	13"	Cargo Capacity	710 lbs





CALL FOR PRICING -

(713) 861-2540

CONNECT ON SOCIAL-

facebook.com/TaxaOutdoors

o instagram.com/taxaoutdoors

TAXAOUTDOORS.COM







MOBILE HUMAN HABITATS BUILT FOR ADVENTURING.

