

LUXURY FIFTH WHEELS








THIS MOUNTAIN IS MADE TO MOVE.

321RL

Featuring Graphite Decor

THOUGHTFUL DESIGN

Although small in stature, this 321RL floorplan packs a major punch. Boasting a king size bed, full walk in shower and spacious floor to ceiling pantry, this floorplan offers multiple luxurious amenities for any couple looking to hit the road.







39BARK

CREATURE COMFORTS

This rear kitchen floorplan does not leave anything to the imagination. Whether it's entertaining guests in the spacious open concept kitchen area, or lounging in the six person living room, the 39BARK has something for everyone. This feature packed floorplan is the pick of the litter, and it won't take a bite out of your wallet.









368FBDS

AT HOME ON THE ROAD

With a bathroom built for royalty, this 368FBDS boasts unique blend of livability and a full walk around closet with dual vanity sinks. An ample amount of living space but this can be optioned and an oversized island

kitchen, this floorplan has a luxury. A half bath comes standard on the main level, for a full walk in pantry.





379FLOK

Featuring Graphite Decor

RESIDENTIAL STYLING

With six slides, this front living room layout boasts substantial real estate for entertaining. The innovative front windshield allows natural light to flow into the coach. With a push of a button, raise up a 50" flatscreen LED TV in the front living area, perfect for watching the

game or relaxing. Enjoy ample headroom with the master bedroom suite and bathroom being on the main deck. Keep the party going outside, using the 379FLOK's innovative outside kitchen that comes standard.













INTERIOR FEATURES

- **A** The Sierra Signature package includes stainless steel appliances
- **B** Porcelain foot flush toilet, easy to use, easy to clean
- **c** LED accent lighting at toe kick for increased visibility at night
- **D** Pot and pan rack style lighting in kitchen
- **E** LED HDTV with premium soundbar and DVD player
- **F** Mocha accented crown molding gives the Sierra kitchen a truly residential finish

- **G** Upgraded master bedroom headboard with integrated LED lighting
- **H** Contemporary ceiling fan
- Enjoy the warmth and comfort of the electric fireplace
- J Handcrafted fascia gives the slide-out a distinguished look
- **K** Real wood drawers on soft close, full extension, ball bearing drawer guides
- L Interior handrail to upper deck for added saftey



























EXTERIOR FEATURES

- A Oversized grab handle at main entry door
- **B** Newly designed front cap, featuring 3 LED light strips, select models feature a tinted window.
- c Hydraulic, wide stance landing gear
- **D** MOR/ryde low rise fold in entry steps (Optional)
- **E** 30# LP tanks
- F 16" Radial tires F Rated
- **G** Command center control panel for operating slides, monitoring tank levels and controlling lighting
- **H** Sierra's lighted docking station

- I 110v outlet and cable outlet conveniently located in the pass-thru storage area
- J Gel coat fiberglass protects from UV rays and prevents yellowing and cracking prevent black streaking
- **K** Drip rail with extra long drip spouts help prevent black streaking
- L Underbelly Armour full coach underbelly protection with removable 4 foot sections for maintenance access.













STANDARDS, PACKAGES, & OPTIONAL FEATURES



*EXTERIOR KITCHEN

(available on select models)



EXTERIOR FEATURES

- Color match high gloss gel coat colored exterior fiberglass
- Painted two-tone aerodynamic fiberglass front cap with improved turning radius
- Docking station: Easy winterization, hot and cold spray port, black tank flush, pull valves for tanks
- Enclosed and heated dump valves
- Underbelly Armor
- Large tinted windows with 80/20 UV prohibiter
- Aluminum radius quad entry steps
- "One Touch" Dometic® electric awning with LED light strip
- 16" Radial tires F Rated
- Automotive-style fender skirts
- Hitch light
- Exterior kitchen (per floorplan)*
- Porch light with interior switch
- 30 lb. double LP tanks on slide tray with auto change over
- Roof ladder
- 2 LED lighted exterior speakers
- Rain gutters with extra long drip spouts (prevents black streaking)
- Insulated heavy duty slam lock baggage doors
- Exterior foldable grab handle
- Unobstructed drop frame pass through storage area with cable jacks and 110V outlet
- 2 spray ports with 25' hose (one on each side)
- · Upgraded aluminum rims
- 7,000 lb. axles w/ auto adjust brakes
- · Friction hinge entry door
- Hydraulic front jacks

INTERIOR FEATURES

- 84" Interior height with 6'4" slide heights
- Hardwood slide-out fascia
- Stainless steel appliances
- Rustic wood plank

- no-wax vinyl flooring
- Decorative backsplash
- Two color coordinated interiors (Graphite, Umber)
- Soft close full extension drawer glides
- Hidden hinged cabinet doors with soft close full extension drawer glides
- extension drawer glides
 Stainless steel under
 mounted kitchen sink
- Washer/Dryer prep
- Handmade cabinetry with screwed lumber core stile construction
- LED lighting throughout
- Residential countertops
- Recessed residential lighting
- Colored shower surround
- Upgraded adjustable shower head with shelf
- Theater seating with LED lighting
- · Accent lighting over dinette
- LED lighting at islands
- Night lights on fifth wheel steps
- Walk-in shower with seat (most models)
- Mocha accent crown molding over kitchen cabinets
- Extra large picture windows throughout
- Vented side windows in slide-outs
- TV antenna with booster
- Solid wood drawer fronts with birch sides
- Upgraded raised panel cabinet doors with designer rails
- Bedroom slideout fascia
- · LED lighted headboard
- Teddy Bear® bunk mats
- 50" flat screen LED HD TV
- Premium soundbar with built in flush mounted DVD player
- Designer window treatment accented per decor
- Ceiling fan
- Tri-fold hide-a-bed sofa
- Glider sofa with USB/110 outputs (standard in all off door bunk slides, per floorplan)
- Residential stain resistant carpet
- Quilted bedspread
- · Trash receptacle in kitchen

APPLIANCES & SYSTEMS

- (2) 15K A/C with Quick Cool
- 22 cu. ft. residential refrigerator w/ice maker
- Floor ducted 35,000 BTU furnace
- 30" OTR Stainless microwave
- Four burner high output free standing range
- Interior monitor panel for holding tanks
- Flush floor hydraulic slide-outs (per floorplan)
- Dual battery prep
- Satellite and cable hookup with RG-6 cable for high quality picture
- Porcelain foot flush toilets
- 10 Gal. DSI water heater
- 65 Amp converter
- Power fan in bathroom

CONSTRUCTION

- Welded aluminumframed, vacuum bonded laminated superstructure
- 2" x 3" floor joists
 12" on center
- 5/8" tongue & groove plywood floor decking
- 3/8" roof decking (full walk-on roof)
- Cambered powder coated frame with rust prohibitor
- Fully enclosed underbelly
- 5" truss roof rafters
- R-10E sidewall construction
- Laminated sidewalls
- Laminated slide-out walls

FOR YOUR SAFETY

- Smoke alarm
- Fire extinguisher
- Breakaway switch (battery hook-up required)
- Dead-bolt lock on entry door
- LP/CO2 gas detector
- · Fire escape windows

POPULAR OPTIONS

- MOR/ryde "Step Above" entry step
- Tri-fold hide-a-bed with hinged bunk overhead (bunk slides)
- Free-standing dinette with 4 chairs (per floorplan)

- 18 cu. ft. gas/electric refer
- Washer and dryer (per floorplan)
- Generator prep
- Zamp® roof mounted solar prep
- Fantastic fan with rain sensor
- 32" bedroom TV
- 12 Volt heated holding tanks
- Central vacuum
- Slide room awnings (all slides)

POLAR TECH PACKAGE (Optional)

- Thermal pane windows
- Heated holding tanks
- 40K BTU furnace

SIGNATURE PACKAGE (Standard)

- Stainless appliance package
- Slam lock baggage doors
- 30" OTR Stainless microwave
- (2) 15K Air conditioner
- Backsplash
- 10 Gal. G/E water heater w/DSI
- Soft close residential drawers and cabinet doors
- 16" spare tire kit
- Docking stationAluminum wheels
- with 7K axles

 High gloss gelcoat
- fiberglass exterior
- Washer/dryer prep 50" Flat screen television
- (most models)
- Water filter systemPremium sound
- bar with DVD2 folding dinette chairs (n/a with booths)
- Power fan in bathroom(s)
- 22 cu. ft. refer w/1000 watt inverter
- Dometic electric awning
- w/ LED light strip
- Backup camera prep LED interior lighting
- throughout

 LP quick disconnect
- Quad aluminum entry steps
- Shaw linoleum and carpetRoller shades
- Underbelly armor

PLATINUM PACKAGE

(Standard - Limited Time Offer)

- Solid surface countertops
- 6 point hydraulic leveling system
- High efficiency radiant foil (roof and floor)
- King pillowtop mattress (where available)
- 4 Burner stainless range (n/a 38FKOK)
- 2nd 15K A/C
- King Wi-Fi extender system
- 3 camera security prep

ULTIMATE KITCHEN PACKAGE (Standard)

- 22 Cu. Ft. Stainless refer with 1000 watt inverter
- 4 Burner high output stainless free standing range (n/a 38FKOK)
- 30" OTR Stainless microwave
- Solid surface countertops
- Stainless steel sink
- Soft close doors and drawers.

COMFORT PACKAGE (Standard)

- (2) 15K A/C's on thermostats
- Electric fireplace with 5,200 BTU space heater
- 35K BTU furnace High efficiency radiant foil (roof and floor)

ULTIMATE ENTERTAINMENT

- PACKAGE (Standard)
- 50" Flatscreen TV's Soundbar with DVD player

Built to Last

SOLID CONSTRUCTION

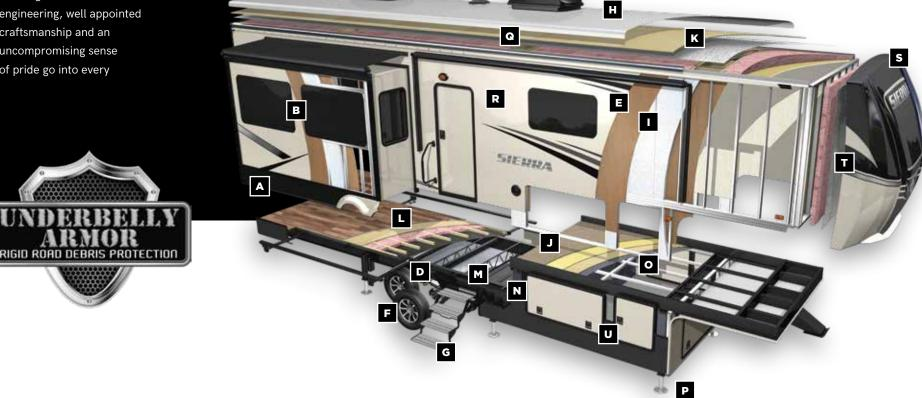
The Sierra is built to last using only the best materials to ensure that your coach is in it for the long haul. Careful engineering, well appointed craftsmanship and an uncompromising sense of pride go into every

fifth wheel that we produce. Rest assured that your Sierra is built for luxury living.

- A Rolled Aluminum Side Skirting
- **B** Tinted Safety Glass Windows (80%)
- C Dual Zone Ducted 15K BTU Air Conditioning
- **D** 7,000 Lb. Axles with Auto Adjust Brakes
- E Laminated Vacuum Bonded Aluminum Sidewalls
- **F** 16" F-rated Radial Tires (standard)
- **G** Aluminum Quad Entry Steps

- H Color Matched Seamless Rubber Roof (12-yr. Warranty)
- 2" Block Foam Insulation
- J Deluxe Stain Resistant Carpet with Padding
- **K** 3/8" Roof decking (Full Walk-on Roof)
- 5/8" Tongue and Groove Plywood Flooring
- M Underbelly Armor full length underbelly protection
- N I-Beam Powder-Coated Frame with Rust Inhibitor
- Aluminum Insulated Bath Deck

- P Hydraulic 6-Point Level Up System
- **Q** Sleek Radius Roof
- R Painted Color Matched High Gloss Gel-Coated Fiberglass Exterior
- **S** Two-tone Painted Gelcoated Fiberglass Front Cap (Standard)
- T Improved Front Cap for Sharper Turning Radius
- U Insulated Slam Lock Baggage Doors



Something for Everyone

FLOORPLANS

Sierra's mission is to combine luxury and comfort, with ease and such as rear living/entertainment, outside kitchen, front living, or bunkhouse, a Sierra is certain

to stand out among the rest. An exclusive stainless free standing options. Offering creative floorplans range, 22 cu. ft. refer and premium solid countertops are just a few of the residential features that are captured in this luxury fifth wheel.



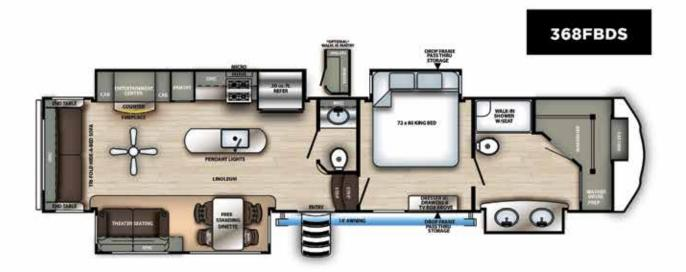
321RL



372LOK







373BH







379FLOK



38FKOK







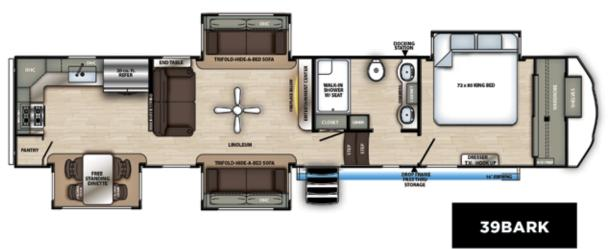
321RL 368FBDS 372LOK 373BH 379FLOK 38FKOK 383RBLOK 384QBOK 39BARK

SPECIFICATIONS

нітсн	1,710	2,173	2,474	2,275	2,495	2,256	2,184	2,261	2,105	
uvw	10,669	11,892	12,962	12,759	12,819	12,823	13,469	13,132	12,079	
GVWR	15,500	15,500	15,500	15,500	15,500	15,500	15,500	15,500	15,500	
CARGO	3,000	3,000	3,000	3,000	3,000	3.000	2,715	3,000	3,000	
LENGTH	35' 0"	41' 3"	41' 9"	41' 8"	42' 9"	41' 8"	42' 2"	41' 8"	41' 0"	
HEIGHT	13' 5"	13' 5"	13' 5"	13' 5"	13' 5"	13' 5"	13' 5 "	13' 5"	13' 5"	
AWNING	16'	12'	20'	16'	20'	20'	15'	15'	16'	
GRAY	52	104	134	97	134	134	127	134	104	
BLACK	52	104	52	104	52	52	82	104	52	
*FRESH	60	60	60	60	60	60	60	60	60	

^{*} Fresh Water Capacity Includes 10 Gal Water Heater







Learn More

Scan this barcode using a OR Reader on your smart phone to learn more about Forest River.



A Berkshire Hathaway company.

Forest River, Inc. 55470 C.R. 1, Elkhart, IN 46515 (574) 389-4600 www.forestriverinc.com/Sierra www.forestriveraccessories.com

GVWR (Gross Vehicle Weight Rating) - is the maximum permissible weight of the unit when fully loaded. It includes all weights, inclusive of all fluids, cargo, optional equipment and accessories. For safety and product performance do NOT exceed the GVWR.

GAWR (Gross Axle Weight Rating) - is the maximum permissible weight, including cargo, fluids, optional equipment and accessories that can be safely supported by a combination of all axles.

UVW (Unloaded Vehicle Weight)* - is the typical weight of the unit as manufactured at the factory. It includes all weight at the unit's axle(s) and tongue or pin and LP Gas. The UVW does not include cargo, fresh potable water, additional optional equipment or dealer installed accessories.

*Estimated Average based on standard build optional equipment.

CCC (Cargo Carrying Capacity)** - is the amount of weight available for fresh potable water, cargo, additional optional equipment and accessories, CCC is equal to GVWR minus UVW. Available CCC should accommodate fresh potable water (8.3 lbs per gallon). Before filling the fresh water tank, empty the black and gray tanks to provide for more cargo capacity.

** Estimated average based on standard build optional equipment

Each Forest River RV is weighed at the manufacturing facility prior to shipping. A label identifying the unloaded vehicle weight of the actual unit and the cargo carrying capacity is applied to every Forest River RV prior to leaving our facilities.

The load capacity of your unit is designated by weight, not by volume, so you cannot necessarily use all available space when loading your unit.

All information contained in this brochure is believed to be accurate at the time of publication. However, during the model year, it may be necessary to make revisions and Forest River, Inc., reserves the right to make all such changes without notice, including prices, colors, materials, equipment and specifications as well as the addition of new models and the discontinuance of models shown in this brochure. Therefore, please consult with your Forest River dealer and confirm the existence of any materials, design or specifications that are material to your purchase decision.





PRE-DELIVERY INSPECTION FACILITY

20,000 square feet of quality assurance. The bare essentials for a premium product. This state-of-the-art facility gives immediate daily feedback to production for quality assurance in every unit built.

WWW.KOACARECAMPS.ORG



CUSTOMER SATISFACTION



www.ForestRiverBuyLocal.com



For more information about Care Gamps risk www.kom/arcatego.org



