


LUXURY DESTINATION TRAILERS







Featuring Graphite Decor

## **ROOM TO ROAM**

The 399LOFT is the ultimate package for destination living.
Whether you have a full crew or just visitors on the weekends, this floorplan has what you need for all occasions. A residential 22 cubic foot refrigerator,

four burner cooktop and floor to ceiling pantry are just a few of the amenities that this floorplan offers. The winding staircase takes you to the top loft where extra space for sleeping or storage awaits.










# 403RD

### **DESTINATION LIVING**

The 403RD is a lakeside paradise. This floorplan offers two separate sliding glass patio doors to invite mother nature inside.

Natural light will pour in, making you feel right at home. The rear den arrangement allows ample space for entertaining. Two hide-a-beds and theater seating offer plenty of

sitting space. The kitchen is equipped with an island, a full pantry and buffet style solid surface countertops. Along with a full walk in shower this unit offers a wardrobe slide for hanging clothes. This model is also prepped for a separate washer and dryer unit for those long stays. The 403RD is truly one of a kind.















# INTERIOR FEATURES

- A The Sierra Destination package includes stainless steel appliances
- **B** Porcelain foot flush toilet, easy to use, easy to clean
- c LED accent lighting at toe kick for increased visibility at night
- **D** Designer sink faucet with pull-out sprayer and stainless undermount sink
- **E** LED HDTV with premium soundbar and DVD player
- **F** Mocha accented crown molding gives the Sierra kitchen a truly residential finish

- **G** Upgraded master bedroom headboard with integrated LED lighting
- **H** Contemporary ceiling fan
- Enjoy the warmth and comfort of the electric fireplace
- J Handcrafted fascia gives the slide-out a distinguished look
- **K** Real wood drawers on soft close, full extension, ball bearing drawer guides
- Free standing stainless steel gas range

























# **EXTERIOR FEATURES**

- A Oversized grab handle at main entry door
- **B** Radius roof allows for 99" interior height
- **C** Lippert auto adjust brakes
- D ABS Tank cover and 2-30 Lb. LP tanks
- E Radius triple entrty step
- F 16" Radial tires E Rated
- **G** Command center control panel for operating slides, monitoring tank levels and controlling lighting
- H Sierra's 60" patio door

- I Gel coat fiberglass protects from UV rays and prevents yellowing and cracking prevent black streaking
- **J** Drip rail with extra long drip spouts help prevent black streaking black streaking
- **K** Underbelly Armour full coach underbelly protection













### STANDARDS, PACKAGES, & OPTIONAL FEATURES



## EXTERIOR FEATURES

- Gel coated color matched exterior fiberglass
- Enclosed and heated dump valves
- Large tinted windows with 80/20 UV prohibitor
- Detachable hitch
- Lippert auto adjust brakes
- Radius triple steps with 9" riser (no pinched fingers)
- · Underbelly Armor
- Dometic™ "One-Touch" electric awning with adjustable arms, and integrated LED light
- · 16" Radial tires-E Rated
- Automotive-style fender skirts
- Hitch light
- Porch light with interior switch
- 30 lb. double LP tanks with auto change over
- 2 exterior speakers
- Rain gutters with extra long drip spouts (prevents black streaking)
- Exterior folding grab handle
- 60" Dual pane patio door

## INTERIOR FEATURES

- 99" interior height with 6'4"slide heights
- Premium mattress
- Residential stain resistant carpet
- Rustic Plank pattern linoleum
- Swivel glider recliners (where applicable)

- Two color coordinated interiors (Graphite, Umber)
- Full extension ball bearing drawer glides
- Stainless steel under mounted kitchen sink
- Washer/dryer prep (select floorplans)
- Handmade cabinetry with screwed lumber core stile construction
- Residential countertops flu
- Recessed residential LED lighting throughout
- Colored shower surround with etched tile pattern
- Upgraded adjustable shower head with shelfs
- Accent lighting over dinette
- Walk-in shower (select models)
- Crown molding over kitchen cabinets
- Extra large picture windows throughout
- Vented side windows in slideouts
- TV antenna with booster
- Solid wood drawer fronts with birch sides
- Upgraded raised panel cabinet doors with designer rails
- Bedroom slideout fascia
- 22 cu. ft. stainless steel
- refrigeratorStainless steel kitchen package
- 50" LED HDTV
- Residential carpeting
- Trash receptacle in kitchen
- · Ceiling fan
- Hide-a-bed sofa with tri-fold
- Designer window treatments

## APPLIANCES & SYSTEMS

- Ducted 15K A/C
- Interior thermostat for heating and cooling
- Flush floor hydraulic per floorplan)
- Satellite and cable hookup with RG-6 cable for high quality picture
- Porcelain foot flush toilets
- Full coach water filtration ystem
- 10 Gal. DSI water heater
- 65 Amp converter

#### CONSTRUCTION

- Welded aluminumframed, vacuum bonded laminated superstructure
- 2" x 3" floor joists 12" on center
- 5/8" tongue & groove plywood floor decking
- 3/8" roof decking (full walk-on roof)
- Cambered powder coated frame with rust prohibitor
- Underbelly Armor
- 5" truss roof rafters
- R-10 sidewall construction

#### **FOR YOUR SAFETY**

- Smoke alarm
- Fire extinguisher
- Breakaway switch (battery hookup required)
- Dead-bolt lock on entry door
- Liquid propane (LP) gas detector
- · Fire escape windows

#### POPULAR OPTIONS

- Second 15K A/C
- Hide a bed IPO glide sofa
- Fantastic fan w/ rain sensor
- Ceiling paddle fan w/wall switch 12V (bedroom only) (n/a 399LOFT)
- Heated holding tanks (12v)
- Stab jacks (4)
- Roof ladder
- Slide room awnings (all slides)
- Theater seating IPO recliners (where available)
- Non self contained (no holding tanks w/ house type toilet)
- · Central vacuum

## POLAR TECH PACKAGE (Optional)

- Thermal pane windows
- Heated holding tanks
- 40K BTU furnace

#### PLATINUM PACKAGE

(Standard -Limited Time Offer)

- Premium Corian solid surface kitchen countertops
- Roller shades throughout
- Gas cooktop with stainless steel oven
- King Wifi Extender System
- High efficiency radiant foil (roof + floor)
- · 3 Camera security prep
- · Backup camera prept

# SIERRA DESTINATION SIGNATURE PACKAGE (Standard)

- LED lighting throughout
- 50 Amp service
- "One Touch"

  Dometic® electric

  awning w/LED lights
- Stainless steel kitchen package
- (1) 15K BTU air conditioner
- Ceiling fan in living room
- Gel coated fiberglass exterior
- 10 gal. G/E water heater w/DSI
- Residential pullout kitchen faucet
- 22 cu. ft. stainless steel refrigerator
- Tinted dual paned patio door
- 50" LED HDTV (most models)
- Premium soundbar with DVD
- Washer/dryer prep (where available)
- Power fan in bathroom(s)
- Tri-fold hide-a-bed sofa
- Wood plank pattern linoleum

Built to Last

### **SOLID CONSTRUCTION**

The Sierra is built to last using only the best materials to ensure that your coach is in it for the long haul. Careful engineering, well appointed craftsmanship and an uncompromising sense of pride go into every

fifth wheel that we produce. Rest assured that your Sierra is built for luxury living.

- A Rolled Aluminum Side Skirting
- **B** Tinted Safety Glass Windows (80%)
- C Dual Zone Ducted 15K BTU Air Conditioning
- D Lippert Auto Adjust Brakes
- E Laminated Vacuum Bonded Aluminum Sidewalls
- **F** 16" E-rated Radial Tires (standard)
- **G** Triple Radiused Entry Steps

- **H** Seamless Rubber Roof (12-yr. Warranty)
- 2" Block Foam Insulation
- J Deluxe Stain Resistant Carpet with Padding
- **K** 3/8" Roof decking (Full Walk-on Roof)
- L 5/8" Tongue and Groove Plywood Flooring
- M Underbelly Armor full length underbelly protection
- N I-Beam Powder-Coated Frame with Rust Inhibitor

- 60" Dual Paned Patio Door with Tinted Glass and Vertical Blinds
- P Radius Roof
- Q Painted Color Matched High Gloss Gel-coated Fiberglass Exterior
- R Two (2) 30 Lb. LP Tanks With Abs Cover



#### 393RL

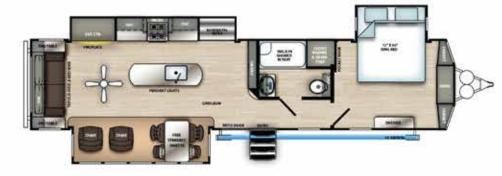


Something for Everyone

## **FLOORPLANS**

options. Offering creative floorplans steel appliances, and patent such as rear living/entertainment, outside kitchen, front living, or to stand out among the rest.

Luxurious features like premium hardwood accents, stainless pending Underbelly Armor give and outstanding quality.











### 399LOFT



#### Specifications

Hitch	1,379	1,619	1,841	1,268
UVW	10,726	10,998	10,830	11,009
GVWR	13,379	13,619	13,841	13,268
Cargo	2,653	2,621	3,011	2,259
Length (Burper is Not), e85 16" for overall length)	41' 4"	40' 11"	40' 7'	42' 3"
Height	13' 4'	13' 4"	13' 4'	13' 4"
Awning	19"	19'	17'	20"
Gray	104	104	156	104
Black	52	52	52	52
*Fresh	50	50	50	50

<sup>\*</sup> Additional 10 Gallons of Fresh Water For Water Heater

### 403RD







#### Learn More

Scan this barcode using a QR Reader on your smart phone to learn more about Forest River.



A Berkshire Hathaway company.

Forest River, Inc. 55470 C.R. 1, Elkhart, IN 46515 (574) 389-4600 www.forestriverinc.com/Sierra www.forestriveraccessories.com

GVWR (Gross Vehicle Weight Rating) - is the maximum permissible weight of the unit when fully loaded. It includes all weights, inclusive of all fluids, cargo, optional equipment and accessories. For safety and product per

GAWR (Gross Axle Weight Rating) - is the maximum permissible weight, including cargo, fluids, optional equipment and accessories that can be safely supported by a combination of all axles.

UVW (Unloaded Vehicle Weight)\* - is the typical weight of the unit as manufactured at the factory. It includes all weight at the unit's axle(s) and tongue or pin and LP Gas. The UVW does not include cargo, fresh potable water, additional optional equipment or dealer installed accessories.

\*Estimated Average based on standard build optional equipment.

CCC (Cargo Carrying Capacity)\*\* - is the amount of weight available for fresh potable water, cargo, additional optional equipment and accessories. CCC is equal to GVWR minus UVW. Available CCC should accommodate fresh potable water (8.3 lbs per gallon). Before filling the fresh water tank, empty the black and gray tanks to provide for more cargo capacity.

SIERRA

\*\* Estimated average based on standard build optional equipment

Each Forest River RV is weighed at the manufacturing facility prior to shipping. A label identifying the unloaded vehicle weight of the actual unit and the cargo carrying capacity is applied to every Forest River RV prior to leaving our facilities.

The load capacity of your unit is designated by weight, not by volume, so you cannot necessarily use all available space when loading your unit.

at the time of publication. However, during the model year, it may be necessary to make revisions and Forest River, Inc., reserves the right to make all such changes without notice, including prices, colors, materials, equipment and specifications as well as the addition of new models and the discontinuance of models shown in this brochure. Therefore, please consult with your Forest River dealer and confirm the existence of any materials, design or specifications that are material to your purchase decision.





#### PRE-DELIVERY INSPECTION FACILITY

20,000 square feet of quality assurance. The bare essentials for a premium product. This state-of-the-art facility gives immediate daily feedback to production for quality assurance in every unit built.



**CUSTOMER SATISFACTION** 



www.ForestRiverBuyLocal.com



When a Forest Kiver product is purchased a docustion is made to Koa Care Camps. Care Camps supports more than EIO specialized summer camps throughout North America that provide a true camping experience to children with cancer and their sibilings. These camps are provided at no charge to the affected families. Thank you for considering Forest River.

For more information about Care Camps visit www.kom/artestrops.org

