

PHOENI)

Shasta

AN AMERICAN ORIGINAL, STILL GOING STRONG!



LUXURY FIFTH WHEELS

WWW.SHASTARVING.COM/PHOENIX

LITE SERIES FIFTH WHEEL FLOORPLANS



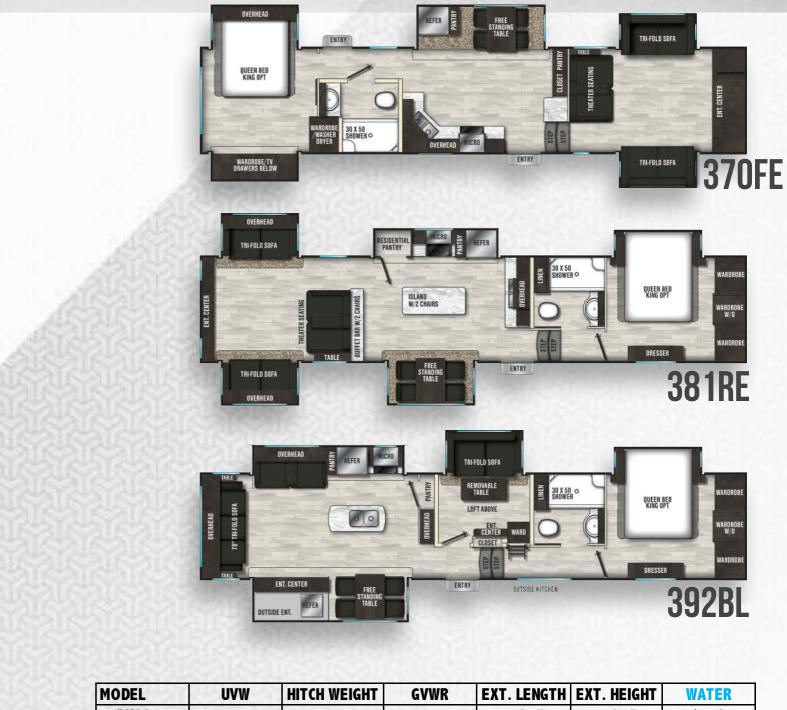







MODEL	UVW	HITCH WEIGHT	GVWR	EXT. LENGTH	EXT. HEIGHT	WATER
25RE	7,200	1,251	9,800	29' 3"	11' 10"	40 33 33
284RL	9,455	1,693	11,500	33' 7"	11' 10"	40 66 33
30RLS	9,167	1,729	11,000	33' 7"	11' 10"	40 66 33
274BH	8,996	1,464	11,000	35' 4"	11' 10"	<mark>40</mark> 66 33
30BH	9,667	1,631	11,500	36' 5"	11' 10"	40 66 33

MID PROFILE SERIES FIFTH WHEEL FLOORPLANS







EXTERIOR FEATURES

VACUUM BONDED & ALUMINUM FRAMED SIDEWALLS W/ AZDEL® SOLID STEP® ENTRY PAINTED FRONT CAP TURN POINT™ ENGINEERING ELECTRIC AWNING W/ LED STRIP LIGHTING ELECTRIC FRONT JACKS & REAR STABILIZER JACKS ALL EXTERIOR LED LIGHTING UV RESISTANT GEL COAT EXTERIOR SIDEWALL PANELS ACCESSORY RECEIVER PREP TPO ROOF W/ 12 YEAR WARRANTY MARINE SPEAKERS WITH LED LIGHTING TV HOOKUP & MOUNTING BRACKETS BACKUP CAMERA PREP SOLAR PANEL PREP

LIVING ROOM FEATURES

ENTERTAINMENT CENTER PREPPED FOR 50-55" TV SOLID HARDWOOD SLIDE FASCIA FREE STANDING TABLE & CHAIRS W/ LEAF & STORAGE DECORATIVE, MODERN WINDOW BOX VALANCES THOMAS PAYNE® THEATRE SEATING W/ MASSAGE, HEAT, & LED THOMAS PAYNE® TRI-FOLD SOFA *WHERE APPLICABLE CONGOLEUM® CAREFREE FLOOR W/ 3Y COLD CRACK WARRANTY DUAL USB CHARGING PORTS* CEILING FAN IN LIVING ROOM (MIDS) ALL LED LIGHTING LED MOTION SENSOR LIGHTING *WHERE APPLICABLE ROLLER NIGHT SHADES AM/FM/DVD PLAYER W/ BLUETOOTH

KITCHEN FEATURES

LARGE TRANSOM WINDOW AT COOKTOP BACKSPLASH LOCATION SOLID HARDWOOD DRAWER & CABINET FACES SOLID LUMBER CORE CABINET STILES PRE-DRILLED & SCREWED CABINETRY FULL-EXTEND BALL BEARING DRAWER GUIDES STAINLESS STEEL 8 CU. FT. GAS/ELECTRIC REFER. STAINLESS STEEL 30" RES. MICROWAVE (MIDS) 21" STAIN. STEEL OVEN W/ RES. COOKTOP, GLASS & IGNITION EXTRA DEEP STAINLESS STEEL SINK W/ FLUSH SINK COVERS SEAMLESS THERMOFOIL, GRANITE/MARBLE STYLE COUNTERS

EXPLORE THE DIFFERENCE

★ OPTIONS

50" LED TV (27RKSS, 336RL, 360BH, 370FE, 367BH & 381RE) 55" LED TV (298RLS & 392BL) 50" LED TV IN OUTDOOR KITCHEN (298RLS, 284RL & 392BL) BOOTH DINIETTE IPO FREESTANDING (N/A 370FE & 381RE) 36" WIDE ELECTRIC FIREPLACE (5,200 BTU) LG® SOLID SURFACE COUNTERTOPS (STD. 370FE & 367BH) KING BED IPO QUEEN (N/A LITES, 27RKSS, 298RLS & 360BH) 10 CU. FT. SS REFER. IPO 8 CU. FT. (12V) 12 CU. FT. SS REFER. IPO 8 CU. FT. (N/A 360BH & LITES) 14.7 CU. FT. SS REFER IPO 8 CU. FT. (N/A 360BH & LITES) 2ND 13,500 BTU A/C IN FRONT BEDROOM 4-POINT ELECTRIC AUTO LEVEL (LITES, 27RKSS & 298RLS) 6-POINT ELECTRIC AUTO LEVEL (336RL & LARGER) ELECTRIC HEATED HOLDING TANKS & JT STRONG ARMS 2" ACCESSORY RECEIVER (OPT. LITES)

CONSTRUCTION FEATURES

RESIDENTIAL 5" TRUSS RAFTERS (16" ON CENTER) FULL WALK ON 3/8" ROOF DECKING VACUUM BONDED ALUMINUM FRAMED SIDEWALLS W/ AZDEL® 6-LAYER LAMINATED & ALUMINUM FRAMED FLOOR STRUCTURE WEATHER SHIELD+™ 0° TESTED & 110° HEAT TEST SPACE AGE REFLECTION TECHNOLOGY (RADIANT BARRIER) UNOBSTRUCTED & INSULATED PASS THROUGH STORAGE DUCTED, ENCLOSED, INSULATED, & HEATED UNDERBELLY HEATED & ENCLOSED GATE VALVES R38+ ROOF, R30+ FLOOR, & R11 SIDEWALLS ROAD ARMOR™ SUSPENSION BY TRAIL AIR® DEXTER® E-Z LUBE AXLES 16" RADIAL ALUMINUM WHEELS (N/A 360BH)

UTILITIES

HOT/COLD OUTSIDE SHOWER BLACK TANK FLUSH DUCTED 2ND AIR CONDITIONER WIRE, FRAME, & PREP 50 AMP SERVICE W/ MARINE CORD 15,000 BTU DUCTED MAIN AIR CONDITIONER DUAL ZONE THERMOSTAT/CONTROLLER QUICK RECOVERY 10 GAL. GAS/ELEC. HOT WATER HEATER (MIDS) QR 6 GAL. GAS/ELEC. HOT WATER HEATER (LITES) 12V BATTERY DISCONNECT SWITCH WINEGARD® AIR 360° HDTV/RADIO DOME ATTENNA PREWIRED FOR WINEGARD® CONNECT 2.0 WIFI DOME INT. & EXT. SATELITTLE & CABLE HOOKUP DUAL 30# SADDLE STORAGE LP BOTTLES W/ AUTO CHANGE WASHER/DRYER PREP & WATER FILTRATION PREP (MIDS ONLY)

BEDROOM FEATURES

LARGE WARDROBE W/ STORAGE & DRAWERS RESIDENTIAL 60 X 80 BLACK LABEL PILLOW TOP MATTRESS & DESIGNER BEDSPREAD SATELLITE & CABLE TV HOOKUP W/ REMOVABLE BRACKET BEDSIDE NIGHTSTANDS W/ CUP HOLDERS &110V (N/A QUEEN-SIZE SLIDE ROOMS) DUAL USB CHARGING PORTS OVERSIZED UNDERBED STORAGE BEDROOM HEAT REGISTERS FULL BEDROOM LINO FLOORING (MIDS ONLY) PADDED SOFT HEADBOARD DUCTED A/C VENTS W/ ROTATOR & CLOSING LOUVERS

BATHROOM FEATURES

FULL-SIZE SHOWER W/ SLIDING GLASS DOOR & SEATS (MIDS) LARGE RADIUS SHOWER W/ SLDING GLASS DOORS (LITES) POWER CEILING VENT FAN (12 VOLT) HEAT DUCT & A/C VENTING W/ ROTATING & CLOSING LOUVERS LARGE WOOD MEDICINE CABINET W/ MIRROR LARGE LINEN CLOSET DECORATIVE WOOD PLANK W/ METAL TOWEL HOOKS LED MOTION SENSOR LIGHTS



*WHERE APPLICABLE

27RKSS IN RICH COCOA DECOR

AMAZING OUTSIDE KITCHENS*

THEATRE SEATING (DRIFTWOOD TAUPE DECOR)


.

THEN THEN THEN THEN THEN T

= 11/









.





INCREDIBLY STRONG FLOOR

INSULATION & WEATHER SHIELD+™

◆WEATHER SHIELD +[™] SHIELDING PHOENIX FROM THE EXTREME

- **RADIANT BARRIER® {97.1% REFLECTIVITY} LOCATED IN:**
 - ★ROOF, FRONT CAP, REAR WALL, PASS-THRU {UPPER DECK}, MAIN SLIDE ROOM FLOORS, SLIDE ROOM END PANELS, SLIDE ROOM ROOF, & LAMINATED TO THE TOP OF OUR UNDERBELLY UNDERLAYMENT
 - ★ RADIANT BARRIER[®] IMPROVES BOTH HEATING & COOLING EFFICIENCIES By reflecting heat out in the summer while reflecting heat back in during the winter
 - ★ RADIANT BARRIER® HELPS TO PROVIDE A HEATING FLOOR EFFECT BY Maintaining an average 2°F variance between floor & ceiling Batten insulation located in-

BATTEN INSULATION LOCATED IN:

- ★ ROOF, FRONT CAP, REAR WALL, & SLIDE ROOM END PANELS
 ★ CAN BE USED IN COMBINATION WITH RADIANT BARRIER[®] WITHOUT FEAR OF CONDENSATION BUILD UP SINCE RADIANT BARRIER[®] IS PERFORATED
- ▶ 2 LB., CLOSED CELL BLOCK FOAM LOCATED IN FLOORS & SIDEWALLS
 ★ CLOSED CELL FOAM KEEPS MOISTURE OUT
 - ★2 LB. FOAM PROVIDES IMPROVED STRUCTURAL INTEGRITY
- ► <u>FULLY DUCTED HEAT TO SEALED, ENCLOSED, & INSULATED UNDERBELLY,</u> <u>TANKS, & REMOTE DUMP VALVES</u>
- ➡ PHOENIX HAS BEEN 3RD PARTY 110 °F & 0 °F TESTED
- → AT 0 °F, THE INTERIOR MAINTAINED AN AVERAGE OF 70 °F
- → AT 110 °F, THE UNIT REMAINED AN AVERAGE OF 76 °F
- ➡ AT O °F, THE TANK AREA MAINTAINED AN AVERAGE OF 56 °F



WARRANTY

- ✦ VALID TO ORIGINAL CONSUMER
- VALID FOR ONE YEAR FROM DATE OF PURCHASE +
- MANY COMPONENTS FEATURE A LONGER (SEPARATE) WARRANTY FROM THE ORIGINAL MANUFACTURER/SUPPLIER:
 - **DOMETIC® REFRIGERATOR** LIMITED 2 YEAR WARRANTY
 - NORCOLD® REFRIGERATOR LIMITED 2 YEAR WARRANTY
 - > <u>Coleman Mach Air® A/C</u> Limited 2 Year Warranty
 - > <u>ATWOOD®/DOMETIC® APPLIANCES</u> LIMITED 1 YEAR WARRANTY
 - **CONVERTER LIMITED 2 YEAR WARRANTY**
 - <u>Congoleum Care Free® Vinyl Flooring</u> Limited 3 year cold Crack Warranty
 - **<u>TPO ROOF MEMBRANE</u> LIMITED 12 YEAR WARRANTY {MEMBRANE}**
 - DEXTER® AXLES LIMITED 5 YEARS/LIFETIME WELD WARRANTY *= EEEECTIVE SEDTEMBER 1 2016
 - *= EFFECTIVE SEPTEMBER 1, 2016
 - LIONSHEAD® ST TIRES LIMITED 12 MONTH/5 YEAR
 - ★ 12 MONTH LIONSHEAD "NO EXCUSES GUARANTEE"*

★5 YEAR ST LIONSHEAD MANUFACTURER'S DEFECT WARRANTY* *= EFFECTIVE WITH MANUFACTURER'S DATE CODE STARTING IN 2016/ SEPT. 2016







all fluids, cargo, optional equipment and accessories. For safety and product performance do NOT exceed the GVRW.

GAWR (Gross Axle Weight Rating) - is the maximum permissible weight, including cargo, fluids, optional equipment and accessories that can be safety accommodated by the axles.

(Cargo Carrying Capacity) - is the amount of weight available for fresh potable water, cargo, additional optional equipment and accessories. CCC is equal to GVWR minus UVW. Available CCC should accommodate fresh potable water. Before filling the fresh water tank, empty the black and grey thanks to provide for more cargo capacity.

UVW (Unloaded Vehicle Weight) - is the typical weight of the unit as manufactured at the facility. It includes all weight at the unit's axles and pin box and LP Gas. The UVW does not include cargo, fresh potable water, additional optional equipment or dealer installed accessories.





Learn More Scan this barcode using a QR Reader on your smart phone to learn more about Forest River.



YOUR LOCAL DEALER

All information contained in this brochure is believed to be accurate at the time of print. However, during the model year it may be necessary to make revisions, & Shasta reserves the right to make all such changes without notice; including prices, colors, materials, equipment, & specifications, as well as the addition of new models & the discontinuance of models shown. Therefore, please consult with your Shasta dealer & confirm the existence of any materials, design or specifications that are material to your purchase decision. Some items shown for demonstration use only. *=Where Applicable. Standards, options, & specifications based on models built after 10/25/2019. Revision 1/05/2020.

@2019 PHOENIX a Division of Forest River a Berkshire Hathaway Company. All Rights Reserved. Rev 1/05/2020

