



Over 40 Years of Excellence

FROM HUMBLE BEGINNINGS, FLAGSTAFF HAS EMERGED AS AN INDUSTRY LEADER IN THE MANUFACTURING OF LIGHT WEIGHT TRAVEL TRAILERS. FIFTH WHEELS AND CAMPING TRAILERS.

Located in Millersburg, IN since 1974, Flagstaff has been supported by this community and the local families residing there. These families have helped provide the hundreds of workers that have brought their dedication to quality workmanship, respect for their fellow workers and a commitment to an uncompromising work ethic to make a major contribution to this company's success. Founded on the principle of providing superior value and service while remaining in tune with customer's preferences, Flagstaff has become the ultimate luxury product in the light weight trailer market, proudly showcasing more innovative floor plans, appealing features and refined interior appointments than any others in its class.





TODAY, FLAGSTAFF REMAINS COMMITTED TO INSURING THAT OUR CUSTOMERS ENJOY THEIR CAMPING EXPERIENCES.

Through the utilization of our experienced work force, "state of the art" lamination facility, modern production plants and detailed assembly processes our aim is to continue to provide our customers with the best built product possible at an unmatched value.





Shamrock

A VALUE THAT'LL MAKE YOU JUMP! We have a trailer just for you. Whether you are interested in the expanded interior space provided by the spacious drop down bunks with heated mattresses or the ability to bring an ATV along with the feel of a traditional trailer, the Flagstaff Shamrock will deliver the quality and amenities you expect. Flagstaff brings the necessities of residential living on the campsite

MODEL NO.

235S



Standard Champagne Exterior

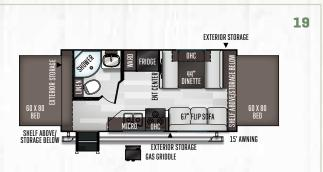


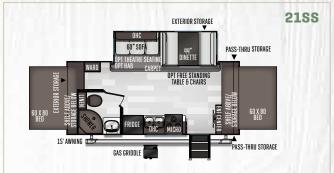
Optional White Exterior

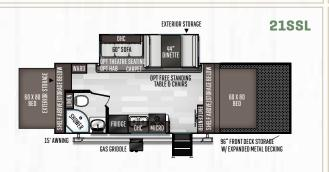










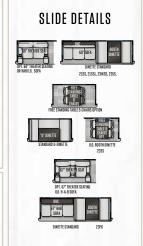












MODEL NUMBER	183	19	2188	21SSL	231KSS	233\$	23FK	235S
UNLOADED VEHICLE WEIGHT *	4179	4056	4985	5882	5640	5063	5528	5418
BASE DRY HITCH WEIGHT	480	448	548	480	688	708	720	725
BASE DRY AXLE WEIGHT	3661	3570	4399	5264	4914	4317	4770	4655
CARGO CAPACITY	1581	1672	1563	1598	1208	1645	1352	1467
LENGTH (HITCH TO BUMPER)	21′ 2″	21′2″	22' 10"	32' 2"	24′ 10″	24' 10"	24′ 10″	24' 10"
TRAILER LENGTH (OPEN)	25' 7"	25' 7"	27' 2"	36' 4"	29' 7"	29' 7"	29'7"	29' 7"
WIDTH	96"	96"	96"	96"	96"	96"	96"	96"
HEIGHT WITH A/C	125"	125"	130"	134"	130"	125"	130"	130"
INTERIOR HEIGHT	80"	80"	80"	80"	80"	80"	80"	80"
FRESH WATER CAPACITY	58 gal	58 gal	58 gal	58 gal	58 gal	58 gal	58 gal	58 gal
GRAY WATER CAPACITY	30 gal	30 gal	30 gal	30gal	30 gal	30 gal	30 gal	30 gal
BLACK WATER CAPACITY	30 gal	30 gal	30 gal	30gal	30 gal	30 gal	30 gal	30 gal

The Unloaded Vehicle Weight (UVW) listed represents the weight of one trailer with that model's standard equipment including the content of specified option packages. * See back cover for further specification definitions.

Shamrock

STANDARDS & OPTIONS

MODELS	S
STANDARD PACKAGES	PKG. G
Automotive Grade Easy Latch Bunk Latch/Lock	S
Aluminum Cage Dinette Base	S
6 Sided Aluminum Cage Construction	S
Vacuum Laminated 1 Piece Roof and Walls	S
Enclosed Underbelly	S
4 Frame Mounted Stabilizer Jacks	S
Torsion Axle, Rubber-Ryde Suspension	S
Nitro Filled Radial Tires	S
Polished Alloy Wheels	S
LED TV W/ Multi-directional Antenna	S
WiFi Ranger WiFi Booster Sky 4	S
Prewire for Back Up Camera and Solar	S
Multi Zone Stereo W/ DVD/CD/AM/FM and Bluetooth Control	S
Outside Speakers	S
13,500 BTU Roof AC	S
Night Shades	S
Square Bunk Ends W/ Attached Boots & Aircraft Cable	
Rated at 900 lbs Capacity	S
Double Bowl Undermount Kitchen Sink	S
Solid Surface Kitchen Countertops	S
Recessed Cooktop W/ Flush Mount Cover	S

MODELS	S
Microwave Oven	S
Double Door Auto Gas/Elec. Large Refrigerator	S
Quick Recovery Water Heater w/ Interior Gas and Electric Switches	S
Power Awning With Adjustable Rain Dump and LED Lighting	S
Black Tank Flush	S
Spare Tire W/ Carrier and Cover	S
inted Bonded Frameless Windows	S
NTERIOR FEATURES	
Slatewood Interior	S
American Maple Interior	0
Decorative Slide Out Fascia	S
Solid Wood Cabinet Doors and Drawer Fronts	S
Screwed and Glued Wood Cabinetry	S
Residential Full Extension Metal Drawer Guides	S
ngineered Mold and Mildew Resistant Floor Covering	S
Ducted 35,000 BTU Furnace	S
3,500 BTU Ducted Air	S
.5,000 BTU A/C	0
Carbon Monoxide Detector	S
.2 Volt Power Plug Hook-up	S
SSA (Canadian Standards)	O

MODELS	S
Monitor Panel Switch Station	S
55 Amp Converter With Charger	S
Battery Disconnect Switch	S
Ceiling LED 12 Volt Interior Lighting	S
Bunk Fan/Light Combination with Each Bed End	S
Mounted 24" LCD TV	S*
32" LCD TV 21SS, 21SSL, 23IKSS	S*
39" LCD TV 23FK	S*
13" LCD TV 235S	S*
MP3 Player Hook-Up	S
Premium Soundbar (Where applicable)	S*
Decorative Valances	S
leated Theater Seating ILO Sofa (Opt. 21SS, 21SSL, 23FK	
23IKSS, 235S Only]	0*
Deluxe Tri-Fold Sleeper Sofa (Per floorplan)	0*
amily Dinette (Per floorplan)	S*
Spacious King-U-Style Dinette (233S)	S*
Free Standing Table and Chairs (Per floorplan)	0*
Double Door Auto Gas / Elect. Refrigerator	S
Burner High Output Gas Range w/ Glass Stove Top Cover	S
Raised Panel Refrigerator Front	S
Gas Oven	S



MODELS		S
Counter Top Extension (Per floorplan	n]	S*
Water-Pur Filtration System		S
Shower Miser Water Saver System		S
Tub Surround		S
Radius Glass Door Shower (Per floor	rplan)	S*
Bathroom Skylight		S
Water Heater By-Pass Kit		S
Foot Flush Toilets		S
Two Maxxair® Ventilation Fan and Ve	ent Cover	S
Heated Mattress		S*
Fireplace (23FK and 235S)		S*
WiFi Ranger WiFi Booster Sky 4		S
EXTERIOR FEATURES		
Magnetic Compartment Door Catche	9 S	S
Fully Aluminum Frame (Floor, Sidew	all, & Roof)	S
Insulation Factors R-7 Side Wall, R-1	L2 Floor and R-14 Ceiling	S
Radiant Foil Insulated Underbelly an	ıd Slide-out floors	S
Radius Roofs w/ Interior Vaulted Cei	lings	S
Vinyl / Rubber Composite Roofing M	embrane	S
T V Antenna w/ Cable & Satellite Hoo	эк-Ир	S
Rear Observation Camera Prep w/ M	olded Mounting Plate	S

MODELS	S	
D (M 101 D	0	
Roof Mount Solar Prep	0	
Ground Solar Prep	S	
Laminated Champagne Colored Fiberglass Sidewalls	S	
White Two Tone Laminated Fiberglass Sidewalls w/ Graphics Package	0	
Distinctive Black Exterior Trim	S	
Electric Slide-Out (All Slide Out Models)	S	
Lower Front Diamond Plate Panel	S	
Easy to Reach Lockable Bed Latch System	S	
Outside Griddle w/LP Hook Up	S	
Awning Slide Topper	0	
Radius Entrance/Screen Door	S	
Friction Hinge Entrance Door	S	
Large Assist Grab Handles	S	
Thermopane Windows	0	
Outside Shower	S	
Outside Antifreeze Stations	S	
Electronically Controlled Heated Holding Tanks	0	
Black Water Flush	S	
360 Siphon Vent Cap on all black tanks	S	
Surface Coated Steel I-Beam Frame	S	
8' X 8' Front Storage Deck: 1300 LBS. Max Capacity (21SSL Only)	S*	
Fuel Station with 18 Gallon Capacity (Gasoline Only) (Opt. 21SSL Only)	0	

MODELS	S
1/2 Sliding Storage Tray [Opt. 21SS, 21SSL]	0
Toylok Mounted Locking System (21SSL Only)	S*
Easy Lube Axles and Nev-R Adjust Brakes	S
Radial Tires w/ Nitro Fill	S
Strut assist fold out Entry Steps [183, 19, 233S, Without strut assist]	S*
Off Road Package (Includes: 15" Off Road Tires and	
Aluminum Wheels 21SSL Only]	S*
2" Hitch Receiver	S
Power Tongue Jack	S

Micro Lite

TOWING A TRAILER DOESN'T REQUIRE A TRUCK ANYMORE.

When towing size and weight are your focus, you will find that these specially designed Micro Lite models offer flexible floor plans that provide you with more comfort and amenities than you would expect — all within the towing capacity of many SUV's and mini vans.

MODEL NO.

25FKS




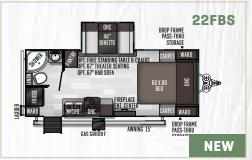










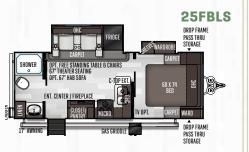
















MODEL NUMBER	21DS	21FBRS	22TB	22FBS	25FKS	25BDS	25LB	25BRDS	25FBLS	25RKS
UNLOADED VEHICLE WEIGHT *	4841	4171	4839	5004	5281	5471	4685	5300	5492	5327
BASE DRY HITCH WEIGHT	614	412	525	530	644	625	645	709	714	638
BASE DRY AXLE WEIGHT	4168	3700	4255	4415	4510	4787	3981	4532	4719	4630
CARGO CAPACITY	1933	1521	1846	1686	1523	1314	1960	1569	1382	1471
LENGTH (HITCH TO BUMPER)	22' 4"	22' 4"	23′ 10″	23' 10"	25′ 11″	25' 11"	25′ 11″	25′ 11″	25' 11"	25′ 11″
WIDTH	96"	96"	96"	96"	96"	96"	96"	96"	96"	96"
HEIGHT WITH A/C	131"	123"	131"	131"	131"	131"	124"	131"	131"	131"
INTERIOR HEIGHT	80"	80"	80"	80"	80"	80"	80"	80"	80"	80"
FRESH WATER CAPACITY	58 gal	58 gal	58 gal	58 gal	58 gal	58 gal	58 gal	58 gal	58 gal	58 gal
GRAY WATER CAPACITY	30 gal	30 gal	30 gal	30 gal	60 gal	30 gal	30 gal	30 gal	60 gal	60 gal
BLACK WATER CAPACITY	30 gal	30 gal	30 gal	30 gal	30 gal	30 gal	30 gal	30 gal	30 gal	30 gal

The Unloaded Vehicle Weight (UVW) listed represents the weight of one trailer with that model's standard equipment including the content of specified option packages. * See back cover for further specification definitions.

Micro Lite

STANDARDS & OPTIONS

MODELS	ML
STANDARD PACKAGES	PKG. D
Aluminum Cage Dinette Base	S
6 Sided Aluminum Cage Construction	S
Vacuum Laminated 1 Piece Roof and Walls	S
5/8" Plywood Tongue and Groove Sub Floor	S
Enclosed Underbelly	S
4 Frame Mounted Stabilizer Jacks	S
Torsion Axle, Rubber-Ryde Suspension	S
Nitro Filled Radial Tires	S
Polished Alloy Wheels	S
LED TV W/ Multi-directional Antenna	S
Prewire for Back Up Camera and Solar	S
Multi Zone Stereo W/ DVD/CD/AM/FM and Bluetooth Control	S
WIFI Ranger WIFI Booster Sky 4	S
Outside Speakers	S
Maxxair® Ventilation Fan and Vent Cover	S
13,500 BTU Roof AC	S
Night Shades	S
Double Bowl Undermount Kitchen Sink	S
Solid Surface Kitchen Countertops	S
Roller Bearing Drawer Guides	S
Recessed Cooktop W/ Flush Mount Cover	S
Microwave Oven	S

MODELS	ML
Double Door Auto Gas/Elec. Large Refrigerator	S
Quick Recovery Water Heater w/ Interior Gas and Electric Switches	S
old In Steps. Double or Triple Entry Step Per Flooplan	S
Black Tank Flush	S
Spare Tire W/ Carrier and Cover	S
inted Bonded Frameless Windows	S
Outside Griddle cook top	S
Automotive Front Windshield	S
NTERIOR FEATURES & OPTIONS	
Slatewood Interior	S
American Maple Interior	0
Decorative Slide Out Fascia	S
Screwed and Glued Wood Cabinetry	S
lardwood Cabinet Doors and Drawer Fronts	S
Residential Full Extension Metal Drawer Guides	S
ngineered Mold and Mildew Resistant Floor Covering	S
Ducted Furnace (20,000BTU on 21' & 35,000 on over 21' trailers)	S
.3,500 BTU Ducted Air	S
.5,000 BTU A/C	0
Carbon Monoxide Detector	S
.2 Volt Power Plug Hook-up	S
PA Standarde (Canadian Standarde)	n

MODELS	ML
Monitor Panel Switch Station	S
55 Amp Converter With Charger	S
Battery Disconnect Switch	S
Recessed Ceiling LED 12 Volt Interior Lighting	S
Mounted 24" LCD TV	S*
Bedroom Mounted 24" LCD TV, 25FKS, 25FBLS, 25RKS Only)	0*
Mounted 32" LCD TV, 21DS, 22TB, 22FBS, 25FKS, 25BDS, 25LB,	
25BRDS, 25FBLS, 25RKS	S*
Digital AM/FM/CD/DVD w/ Remote	S
MP3 Player Hook-Up	S
Premium Soundbar (Where applicable)	S*
Decorative Valances	S
Heated Theater Seating w/USB Ports Std, 25FBLS	S*
Heated Theater Seating w/USB Ports ILO Dinette	
(Opt. 22FBS, 25FKS, 25RKS)	0*
Deluxe Tri-Fold Sleeper Sofa (Per floorplan)	0*
Family Dinette (Per floorplan)	S*
Spacious King-U-Style Dinette (Std. 21DS, 22TB, 25FKS, 25BDS, 25BRDS)	S*
Free Standing High Pressure Laminated Table	S*
Free Standing Table and Chairs (Per floorplan)	0*
Double Door Auto Gas / Elect. Refrigerator	S
Shaker Style Refrigerator Panel on Slatewood,	
Raised Panel Refrigerator Front	S

STANDARDS & OPTIONS ARE SUBJECT TO CHANGE.





MODELS	ML
3 Burner High Output Gas Range w/ Glass Stove Top Cover	S
Gas Oven	S
Under Mount Double Bowl Kitchen Sink w/ Sink Cover	S
Counter Top Extension (Per floorplan)	S*
Water-Pur Filtration System	S
Shower Miser Water Saver	S
Tub Surround	S
Radius Glass Door Shower (Per floorplan)	S*
Night Shades	S
Bathroom Skylight	S
110 DSI Gas/Electric Six Gallon "Quick Recovery"	
Water Heater w/ By-Pass Kit	S
Foot Flush Toilets	S
Extra Maxxair® Ventilation Fan and Vent Cover	0
Murphy Bed w/ Under Sofa Storage System and Outside Access	
for Unmatched Floor Plan Flexibility (Per floorplan)	S
Heated Mattress	S
Fireplace (2205S, 2506S, 2511S, 2512S)	S
EXTERIOR FEATURES & OPTIONS	
Magnetic Compartment Door Catches	S
Fully Aluminum Frame (Floor, Sidewall, & Roof)	S

MODELS	ML
Insulation Factors R-7 Side Wall, R-12 Floor and R-14 Ceiling	S
Radiant Foil Insulated Underbelly, Fronts and Slide-out Floors	S
Radius Roofs w/ Interior Vaulted Ceilings	S
Vinyl / Rubber Composite Roofing Membrane	S
T V Antenna w/ Cable & Satellite Hook-Up	S
Rear Observation Camera Prep w/ Molded Mounting Plate	S
Rear Ladder	S
Laminated Champagne Colored Fiberglass Sidewalls	S
White Two Tone Laminated Fiberglass Sidewalls w/ Graphics Package	0
Distinctive Black Exterior Trim	S
Electric Slide-Out (All Slide Out Models)	S
Lower Front Diamond Plate Panel	S
Bike Rack Ladder Attachment	0
Tonque Mount Bike Rack	0
Power Awning With Adjustable Rain Dump and LED Lighting	S
Awning Slide Topper	0
Entrance/Screen Door	S
Friction Hinge Entrance Door	S
Large Assist Grab Handles	S
Radius Corner Exterior Door	S
Thermopane Windows	0
Outside Griddle Prep	S

MODELS	ML
Two-30 Lb Gas Bottles	S
Molded Bottle Cover	S
Surface Coated Steel I-Beam Frame	S
Power Tongue Jack	S
2" Hitch Receiver	S
Easy Lube Axles and Nev-R Adjust Brakes	S
Radial Tires w/ Nitro Fill	S
Outside Shower	S
Outside Antifreeze Stations	S
360 Siphon Vent Cap on all black tanks	S
Black Water Flush	S
Roof Mount Solar Prep	0
Ground Mount Solar Prep	S

Super Lite Travel Trailers

YOU'LL LOVE WHAT YOU FIND IN OUR FLOOR

PLANS. Our trailers are packed full of quality features in order to bring to you one of the best values in the light weight market. There are spacious flush floor slides, comfortable stylish sofas and wide dinettes with easily adjustable legs. Our Super Lite series offers lots of room and amenities while still being a 1/2 ton towable Travel Trailer.

MODEL NO.

26FKBS



Standard Champagne Exterior



Optional White Exterior





























	SOFA/THE 13FBOS, IF IN THE 1304DS,	ATER OHC IS ANGLED SAME SLIDE AS TABLE & CHAIRS STANDING D
	RAGE	CHARLES DO LING U OR BOOTH DIMETTE
DINETTE	2981	IWS, 29BHS IS MIRRORED
	EXTE STOI	EXTERIOR STORAGE 276 UNE TU- UNE TU- UNE TE STANDARD

MODEL NUMBER	23FBDS	26RLSW	26RBWS	26FKBS	26RSWS	26RKBS	27BHWS	29RKSW	29RSWS	29BDS	29BHS	29RBS
UNLOADED VEHICLE WEIGHT*	5654	6350	6158	6608	6229	6988	6740	7610	7981	7854	7605	7854
BASE DRY HITCH WEIGHT	690	782	908	796	738	796	844	920	900	810	1038	952
BASE DRY AXLE WEIGHT	4905	5509	5191	5753	5432	6133	5837	6631	7022	6985	6508	6843
CARGO CAPACITY	2036	2432	1790	2188	2509	1808	2104	2110	1719	1756	2233	1898
LENGTH (HITCH TO BUMPER)	25'3"	29' 9"	29' 9"	29'11"	29' 9"	29' 11"	32' 10"	35' 2"	35' 2"	35' 2"	35' 2"	35' 2"
WIDTH	96"	96"	96"	96"	96"	96"	96"	96"	96"	96"	96"	96"
HEIGHT (W/ AC)	134"	134"	134"	134"	134"	134"	134"	134"	134"	134"	134"	134"
FRESH WATER CAPACITY	60 gal	60 gal	60 gal	60 gal	60 gal	60 gal	60 gal					
GRAY WATER CAPACITY	45 gal	45 gal	90 gal	90 gal	45 gal	90 gal	90 gal	90 gal	45 gal	45 gal	45 gal	90 gal
BLACK WATER CAPACITY	45 gal	45 dal	45 gal	45 gal	45 gal	45 gal	45 gal	45 gal	45 gal	90 gal	45 gal	45 gal

The Unloaded Vehicle Weight (UVW) listed represents the weight of one trailer with that model's standard equipment including the content of specified option packages.

^{*} See back cover for further specification definitions.

Super Lite Travel Trailers

STANDARDS & OPTIONS

MODELS	TT
STANDARD PACKAGES INCLUDE:	PKG. F
Aluminum Bed and Dinette Base	S
6 Sided Aluminum Cage Construction	S
Vacuum Laminated 1 Piece Roof and Walls	S
Enclosed Underbelly	S
Power Awning w/ Adjustable Rain Dump and LED Light Strip	S
Torsion Axle, Rubber-Ryde Suspension	S
Nitro Filled Radial Tires	S
Polished Alloy Wheels	S
LED TV w/ Multi-directional Antenna	S
Wifi Ranger Wifi Booster Sky 4	S
Multi Zone Stereo w/ DVD/CD/AM/FM / MP3 Player Hook Up	
and Bluetooth Control	S
Slam Latch Baggage Doors	S
Magnetic Door Holds	S
Outside Speakers	S
13,500 BTU Ducted Roof A/C	S
Under Mount Double Bowl Kitchen Sink w/ Residential Style Faucet	S
Solid Surface Kitchen Countertops	S
Recessed 3 Burner Cooktop and Large Oven w/ Flush Mount Cover	S
Roller Bearing Drawer Guides	S
Microwave Oven	S

MODELS	TT
Double Door Auto Gas/Elec. Large Refrigerator	S
Serta Memory Foam Mattress	S
Quick Recovery Auto Ignition Gas/Electric Water Heater	S
Shower Miser Water Saver System	S
Black Tank Flush	S
360 Siphon Black Water Vent	S
Spare Tire Carrier and Cover	S
Outside Griddle w/LP Hook up	S
Tinted Bonded Frameless Windows	S
Automotive Windshield	S
Rear Observation Camera Prep w/ Molded Mounting Plate	S
Strut Assist Fold In Step	S
Radiant Foil Insulated Underbelly, Fronts and Slide-out Floors	S
INTERIOR FEATURES	
Slatewood Interior	S
American Maple Interior	0
Screwed and Glued Wood Cabinetry	S
Residential Full Extension Metal Drawer Guides	S
Hardwood Cabinet Doors and Drawer Fronts	S
Decorative Slide Out Fascia	S

Engineered Mold and Mildew Resistant Floor Covering Bedroom Carpet (N/A 23FBDS) Floor Ducted 35,000 BTU Furnace, 50 Amp Service w/ 2nd A/C Prep (N/A 23FBDS) 15,000 BTU A/C 2nd Roof A/C w/ Chill Chaser Heat Strip and 50 Amp Service and Digital Dual Thermostat Control (NA23FBDS) Fireplace (Std. 26RLSW, 26FKS, 26RKBS, 29RKSW, 29RSWS, 29RBS) Carbon Monoxide Detector 12 Volt Power Plug Hook-up CSA (Cadanian Code) Monitor Panel Switch Station 55 Amp Converter With Charger Battery Disconnect Switch Ground Solar Panel Prep Ceiling LED 12 Volt Interior Lighting Bedroom Mounted 24" LCD TV (NA 23FBDS) LCD TV w/ Premium Soundbar Designer Valances Day/Night Shades	ODELS	TT
Floor Ducted 35,000 BTU Furnace, 50 Amp Service w/ 2nd A/C Prep (N/A 23FBDS) 15,000 BTU A/C 2nd Roof A/C w/ Chill Chaser Heat Strip and 50 Amp Service and Digital Dual Thermostat Control (NA23FBDS) Fireplace (Std. 26RLSW, 26FKS, 26RKBS, 29RKSW, 29RSWS, 29RBS) Carbon Monoxide Detector 12 Volt Power Plug Hook-up CSA (Cadanian Code) Monitor Panel Switch Station 55 Amp Converter With Charger Battery Disconnect Switch Ground Solar Panel Prep Roof Mount Solar Prep Ceiling LED 12 Volt Interior Lighting Bedroom Mounted 24" LCD TV (NA 23FBDS) LCD TV w/ Premium Soundbar Designer Valances	ngineered Mold and Mildew Resistant Floor Covering	S
50 Amp Service w/ 2nd A/C Prep (N/A 23FBDS) 15,000 BTU A/C 2nd Roof A/C w/ Chill Chaser Heat Strip and 50 Amp Service and Digital Dual Thermostat Control (NA23FBDS) Fireplace (Std. 26RLSW, 26FKS, 26RKBS, 29RKSW, 29RSWS, 29RBS) Carbon Monoxide Detector 12 Volt Power Plug Hook-up CSA (Cadanian Code) Monitor Panel Switch Station 55 Amp Converter With Charger Battery Disconnect Switch Ground Solar Panel Prep Roof Mount Solar Prep Ceiling LED 12 Volt Interior Lighting Bedroom Mounted 24" LCD TV (NA 23FBDS) LCD TV w/ Premium Soundbar Designer Valances	edroom Carpet (N/A 23FBDS)	0
2nd Roof A/C w/ Chill Chaser Heat Strip and 50 Amp Service and Digital Dual Thermostat Control (NA23FBDS) Fireplace (Std. 26RLSW, 26FKS, 26RKBS, 29RKSW, 29RSWS, 29RBS) Carbon Monoxide Detector 12 Volt Power Plug Hook-up CSA (Cadanian Code) Monitor Panel Switch Station 55 Amp Converter With Charger Battery Disconnect Switch Ground Solar Panel Prep Roof Mount Solar Prep Ceiling LED 12 Volt Interior Lighting Bedroom Mounted 24" LCD TV (NA 23FBDS) LCD TV w/ Premium Soundbar Designer Valances	oor Ducted 35,000 BTU Furnace,	S
2nd Roof A/C w/ Chill Chaser Heat Strip and 50 Amp Service and Digital Dual Thermostat Control (NA23FBDS) Fireplace (Std. 26RLSW, 26FKS, 26RKBS, 29RKSW, 29RSWS, 29RBS) Carbon Monoxide Detector 12 Volt Power Plug Hook-up CSA (Cadanian Code) Monitor Panel Switch Station 65 Amp Converter With Charger Battery Disconnect Switch Ground Solar Panel Prep Roof Mount Solar Prep Ceiling LED 12 Volt Interior Lighting Bedroom Mounted 24" LCD TV (NA 23FBDS) LCD TV w/ Premium Soundbar Designer Valances	D Amp Service w/ 2nd A/C Prep (N/A 23FBDS)	S*
and Digital Dual Thermostat Control [NA23FBDS] Fireplace [Std. 26RLSW, 26FKS, 26RKBS, 29RKSW, 29RSWS, 29RBS] Carbon Monoxide Detector 12 Volt Power Plug Hook-up CSA [Cadanian Code] Monitor Panel Switch Station 55 Amp Converter With Charger Battery Disconnect Switch Ground Solar Panel Prep Roof Mount Solar Prep Ceiling LED 12 Volt Interior Lighting Bedroom Mounted 24" LCD TV [NA 23FBDS] LCD TV w/ Premium Soundbar Designer Valances	5,000 BTU A/C	0
Fireplace (Std. 26RLSW, 26FKS, 26RKBS, 29RKSW, 29RSWS, 29RBS) Carbon Monoxide Detector 12 Volt Power Plug Hook-up CSA (Cadanian Code) Monitor Panel Switch Station 55 Amp Converter With Charger Battery Disconnect Switch Ground Solar Panel Prep Roof Mount Solar Prep Ceiling LED 12 Volt Interior Lighting Bedroom Mounted 24" LCD TV (NA 23FBDS) LCD TV w/ Premium Soundbar Designer Valances	nd Roof A/C w/ Chill Chaser Heat Strip and 50 Amp Service	
Carbon Monoxide Detector 12 Volt Power Plug Hook-up CSA (Cadanian Code) Monitor Panel Switch Station 55 Amp Converter With Charger Battery Disconnect Switch Ground Solar Panel Prep Roof Mount Solar Prep Ceiling LED 12 Volt Interior Lighting Bedroom Mounted 24" LCD TV (NA 23FBDS) LCD TV w/ Premium Soundbar Designer Valances	nd Digital Dual Thermostat Control (NA23FBDS)	0*
12 Volt Power Plug Hook-up CSA (Cadanian Code) Monitor Panel Switch Station 65 Amp Converter With Charger Battery Disconnect Switch Ground Solar Panel Prep Roof Mount Solar Prep Ceiling LED 12 Volt Interior Lighting Bedroom Mounted 24" LCD TV (NA 23FBDS) LCD TV w/ Premium Soundbar Designer Valances	replace (Std. 26RLSW, 26FKS, 26RKBS, 29RKSW, 29RSWS, 29RBS)	S*
CSA (Cadanian Code) Monitor Panel Switch Station 55 Amp Converter With Charger Battery Disconnect Switch Ground Solar Panel Prep Roof Mount Solar Prep Ceiling LED 12 Volt Interior Lighting Bedroom Mounted 24" LCD TV (NA 23FBDS) LCD TV w/ Premium Soundbar Designer Valances	arbon Monoxide Detector	S
Monitor Panel Switch Station 55 Amp Converter With Charger Battery Disconnect Switch Ground Solar Panel Prep Roof Mount Solar Prep Ceiling LED 12 Volt Interior Lighting Bedroom Mounted 24" LCD TV [NA 23FBDS] LCD TV w/ Premium Soundbar Designer Valances	2 Volt Power Plug Hook-up	S
Battery Disconnect Switch Ground Solar Panel Prep Roof Mount Solar Prep Ceiling LED 12 Volt Interior Lighting Bedroom Mounted 24" LCD TV (NA 23FBDS) LCD TV w/ Premium Soundbar Designer Valances	SA (Cadanian Code)	0
Battery Disconnect Switch Ground Solar Panel Prep Roof Mount Solar Prep Ceiling LED 12 Volt Interior Lighting Bedroom Mounted 24" LCD TV (NA 23FBDS) LCD TV w/ Premium Soundbar Designer Valances	onitor Panel Switch Station	S
Ground Solar Panel Prep Roof Mount Solar Prep Ceiling LED 12 Volt Interior Lighting Bedroom Mounted 24" LCD TV (NA 23FBDS) LCD TV w/ Premium Soundbar Designer Valances	5 Amp Converter With Charger	S
Roof Mount Solar Prep Ceiling LED 12 Volt Interior Lighting Bedroom Mounted 24" LCD TV (NA 23FBDS) LCD TV w/ Premium Soundbar Designer Valances	attery Disconnect Switch	S
Ceiling LED 12 Volt Interior Lighting Bedroom Mounted 24" LCD TV (NA 23FBDS) LCD TV w/ Premium Soundbar Designer Valances	round Solar Panel Prep	S
Bedroom Mounted 24" LCD TV (NA 23FBDS) LCD TV w/ Premium Soundbar Designer Valances	oof Mount Solar Prep	0
LCD TV w/ Premium Soundbar Designer Valances	eiling LED 12 Volt Interior Lighting	S
Designer Valances	edroom Mounted 24" LCD TV (NA 23FBDS)	0*
	CD TV w/ Premium Soundbar	S
Day/Night Shades	esigner Valances	S
	ay/Night Shades	S



MODELS	TT
Swivel Rocker Chair (Per Floor Plan)	S*
Heated Theatre Seating w/ Cup Holders and Removable Tables	
(Per Floorplan)	S*/ O*
Deluxe Tri-Fold Sleeper Sofa (Per Floor Plan)	S*
Spacious King-U-Style Dinette (Std. 23FBDS, 27BHWS	
29BDS, 29BHS]	S*
Free Standing High Pressure Laminated Table with Swing Level Legs	S*
Free Standing Table and Chairs	0*
Decorative Wood Refrigerator Panels	S*
Residential Sink Cover	S
Counter Top Extension (Per Floor Plan)	S*
Water-Pur Filtration System	S
Radius Glass Door Shower	S*
Large Shower w/ Sliding Glass Door [Std. 26RBWS,	
27BHWS, 29BHS, 29RBS]	S*
Bathroom Skylight	S
Water Heater By-Pass Kit	S
Foot Flush Toilets	S
Maxxair® Ventilation Fan and Vent Cover, Bathroom	S

MODELS	тт
Extra Maxxair® Ventilation Fan and Vent Cover	0
Murphy Bed w/ Under Sofa Storage System and Outside Access	
for Unmatched Floor Plan Flexibility (Std. 23FBDS)	S*
EXTERIOR FEATURES	
Fully Aluminum Frame (Floor, Sidewall, & Roof)	S
Insulation Factors R-7 Side Wall, R-12 Floor and R-14 Ceiling	S
Radius Roofs w/ Interior Vaulted Ceilings	S
Vinyl / Rubber Composite Roofing Membrane	S
Laminated Champagne Colored Fiberglass Sidewalls	S
Laminated White / two toned Fiberglass Sidewalls	0
Electric Slide-Out (All Slide Out Models)	S
Decorative Frame Skirting	S
T V Antenna w/ Cable & Satellite Hook-Up	S
Rear Ladder	S
Bike Rack Ladder Attachment	0
Tongue Mount Bike Rack	0
Awning Slide Topper	0
30" Primary Entrance/Screen Door, Per floor plan	S

MODELS	TT
Friction Hinge Entrance Door	S
Large Assist Grab Handles	S
Lighted Entry Step and Scare Light	S
Thermopane Windows	0
Large Dinette Picture Window	S*
Outside Shower	S
Outside Antifreeze Stations	S
Electronically Controlled Heated Holding Tanks	S
Two-30 Lb Gas Bottles	S
Molded Bottle Cover	S
Surface Coated Steel I-Beam Frame	S
Power Tongue Jack	S
Power Stabilizer Jacks	0
2" Hitch Receiver	S
Easy Lube Axles and Nev-R Adjust Brakes	S

TT = SUPER LITE TRAVEL TRAILER, S = STANDARD, O = OPTIONAL, -- NOT AVAILABLE, * = SELECTED MODELS

Classic

BEAUTIFUL SPACIOUS INTERIORS COME

STANDARD. The Classic series has many outstanding features to enhance your camping experience. The open floorplans and generous storage space allows extra room for those extra things you want to bring along. Sleeping on the comfortable Serta bed, you'll forget you were in the great outdoors. The spacious interior and picturesque view through the many windows enable you to experience your surroundings in the comfort of your Classic travel trailer.

MODEL NO.

832FLSB



Standard Champagne Exterior



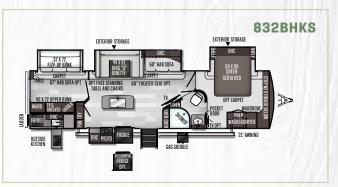
Optional White Exterior

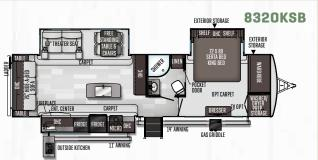








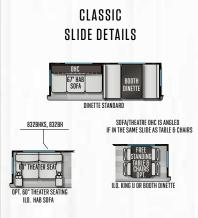












MODEL NUMBER	832FLSB	832BH	832BHKS	8320KSB	832IKSB	832RKSB	832CLSB
UNLOADED VEHICLE WEIGHT*	9254	9403	9387	9445	8839	9444	8327
BASE DRY HITCH WEIGHT	1115	1033	1314	1258	1130	1130	1057
BASE DRY AXLE WEIGHT	8080	8311	8014	8128	7650	8255	7211
CARGO CARRYING CAPACITY	1861	1630	1927	1813	2291	1686	2730
LENGTH - (BUMPER TO HITCH FRONT)	36' 8"	36' 8"	36' 8"	36' 8"	36' 8"	36' 8"	36' 8"
WIDTH	96"	96"	96"	96"	96"	96"	96"
HEIGHT W/ A/C	139"	139"	139"	139"	139"	139"	139"
INTERIOR HEIGHT	83"	83"	83"	83"	83"	83"	83"
FRESH WATER CAPACITY	60 gal	60 gal	60 gal	60 gal	60 gal	60 gal	60 gal
GRAY WATER CAPACITY	110 gal	98 gal	138 gal	128 gal	70 gal	100 gal	120 gal
BLACK WATER CAPACITY	40 gal	40 gal	40 gal	40 gal	40 gal	40 gal	40 gal

The Unloaded Vehicle Weight (UVW) listed represents the weight of one trailer with that model's standard equipment including the content of specified option packages. * See back cover for further specification definitions.

Classic by Flagstaff

STANDARDS & OPTIONS

MODELS	С	MODELS	С	MODELS	С
STANDARD PACKAGES INCLUDE:	PKG. B	LCD TV With Upgraded Sound Bar Speaker System and		Engineered Mold and Mildew Resistant Floor Covering	S
High Gloss Front Cap	S	Multi-directional Antenna	S	Bedroom Carpet	0
Automotive Windshield (NA 8320KSB, 832RKSB)	S*	Multi Zone Stereo w/ DVD/CD/Blue Ray/ AM/FM and Bluetooth Control	S	35K BTU Ducted Furnace	S
Fiberglass Exterior with Glossy Finish	S	Touch Button Control Panel w/ App Control	S	15,000 BTU Ducted Roof Air	0
Aluminum Bed and Dinette Base	S	Thermostatically Controlled Heated Holding Tanks	S	2nd AC in Bedroom with Digital Dual Control Thermostat	0
6 Sided Aluminum Cage Construction	S	Torsion Axle, Rubber-Ryde Suspension	S	Fireplace (832FLSB, 8320KSB, 832IKSB, 832RKSB, 832CLSB Only)	S*
Vacuum Laminated 1 Piece Roof and Walls	S	Polished Alloy Wheels	S	Carbon Monoxide Detector	S
Tinted Bonded Frameless Windows	S	Spare Tire Carrier & Cover	S	12 Volt Power Plug With USB Charging Port	S
Power Awning w/ Adjustable Rain Dump and LED Light Strip	S	Nitro Filled Tires	S	CSA (Canadian Standards)	0
Enclosed Underbelly	S	Slam Latch Baggage Doors and Magnetic Door Holds	S	Battery Disconnect Switch	S
13,500 BTU Ducted A/C with 50 AMP Service and Prepped for 2nd AC	S	Rear Observation Camera Prep w/ Molded Mounting Plate	S	55 Amp Converter With Charger	S
Upgraded 22" Gas Oven	S	Solar Panel Prep	S	LED 12 Volt Interior Lighting	S
Microwave Oven	S	Rear Ladder	S	Ceiling LED 12 Volt Interior Lighting w/ Multiple Switches	S
Recessed Cooktop and Oven w/ Flush Mount Cover	S	Black Tank Flush	S	Interior Floor Light by Entrance Door	S
Hidden Hinge Cabinet Doors	S	Outside Griddle W/ LP Gas Hook up	S	Digital AM/FM/DVD w/ "Bluetooth" Technology	S
Residential Full Extension Metal Soft Close Drawer Guides	S	Radiant Foil Insulated Underbelly, Fronts and Slide-out Floors	S	MP3 Player Hook-Up	S
Extra Large Double Door 2 Way Refrigerator	S			LCD Bedroom TV STD.(Std. 832BH)	S*
Solid Surface Kitchen Countertops	S	INTERIOR FEATURES		LCD Bedroom TV Optional [832FLSB, 832BHKS, 832OKSB, 832IKSB,	
Kitchen Backsplash	S	Slatewood Interior	S	832RKBS, 832CLSB)	0*
Flush Mount Stainless Steel Sinks With "High Rise" Lift-Off	S	American Maple Interior	0	LCD Mounted TV and Entertainment center in Bunk Room	
6 Gallon Quick Recovery Auto Ignition Gas/Electric Water Heater	S	Decorative Slide Out Fascia	S	(Opt. 832BH, NA. 832BHKS)	0*
Shower Miser Water Saver System	S	Decorative Cove Trim Along Ceiling and Overhead Cabinets	S	Tri Fold Bunk Room Sofa (Required Option: 832BH, Opt. 832BHKS)	0*
360 Siphon Vent Cap on Black Tanks	S	Screwed and Glued Cabinetry	S	Push Back Recliner (Std. 832BHKS)	S*
Serta Memory Foam Mattress Upgrade	S	Solid Wood and Raised Panel Doors and Drawers	S	Lazy Boy Swivel Recliner Option: ILO Standard Pushback	
Outside Speakers	S	Upgraded Cabinetry Hardware	S	Recliner (832IKSB)	0*

STANDARDS & OPTIONS ARE SUBJECT TO CHANGE.



MODELS	С
Lazy Boy Swivel Recliner ILO Theater Seating (8320KSB, 832RKSB)	0*
Theatre Seating Available ILO Standard Recliner or HAB sofa	
[Per floorplan, NA 8321KSB, 832CLSB]	S*/0*
Day/Night Shades	S
Deluxe Interior Window Treatment	S
Day/Night Roller Shades	0
Family Style Dinette (Per floorplan)	S*
Spacious King-U-Style Dinette (Opt. 832BH)	0*
Free Standing Table and Chairs (Per floorplan)	S*/0*
Decorative Wood Refrigerator Panels (NA 832RKSB)	S*
Large Auto Gas/Electric Refrigerator	S
12 Cubic Foot Auto Gas/Electric Refrigerator W/	
Stainless Steel Panels [832RKSB only]	S*
21 Cubic Foot Residential Refrigerator w/ Inverter	
[Opt. 832FLSB, 832CLSB, 832RKSB]	0*
11 Cubic Foot Residential Refrigerator w/ Inverter	
[Opt. 832BH, 832BHKS, 832IKSB]	0*
Three Burner High Output Gas Range with Glass Top Cover	S
Water-Pur Filtration System	S
Counter Top Extension (832BH Only)	S*
Radius Glass Door Shower, Per floor Plan	S*
Bathroom Skylight	S
Floor Ducted 35,000 BTU Gas Furnace	S
Interior Gas / Electric Water Heater Switch	S

MODELS	С
Water Heater By-Pass Kit	S
Residential Style Porcelain Bowl Foot Flush Toilet	S
Maxxair® Ventilation Fan and Vent Cover	S
Extra Maxxair® Ventilation and Vent Cover	0
King Bed Slide [Std. 832FLSB, 832OKSB, 832IKSB, 832RKSB, 832CLSB]	S*
Washer/Dryer Prep [Std. 832FLSB, 832OKSB, 832RKSB, 832CLSB]	S*
EXTERIOR FEATURES	
Fully Aluminum Frame (Floor, Sidewall, & Roof)	S
Insulation Factors R-7 Side Wall, R-12 Floor and R-14 Roof	S
Radius Roof With Vaulted 86" Interior Ceilings	S
One Piece Seamless Roofing Membrane	S
TV Antenna w/ Cable & Satellite Hook-Up	S
Bike Rack Ladder Attachment	0
Tongue Mount Bike Rack	0
Laminated Champagne Color Fiberglass Sidewalls	S
White Laminated Fiberglass Sidewalls	0
Electric Slide-Out[s]	S
Decorative Frame Skirting	S
Distinctive Black Exterior Trim	S
Power Awning With Adjustable Rain Dump and LED Lighting	S
Shielded Awning Covers	0
Awning Slide Topper	0
30" Primary Entrance Door [Most Models]	S

MODELS	С
Friction Hinge Entrance Door	S
Sliding Glass Padio Door [832CLSB Only]	0*
Lighted Entry Step	S
Large Grab Handles	S
Tinted Bonded Frameless Windows	S
Thermo Pane Window Upgrade	0
Free Standing Table and Chairs	S*/0*
Outside Shower	S
Outside Antifreeze Inlet for Convenient Winterizing	S
Slam Latches on Most Exterior Storage Doors	S
Magnetic Storage Door Latches	S
Two 30 lb Gas Bottles	S
Molded Bottle Cover	S
Surface Coated Steel I-Beam Frame	S
Power Stablizer Jack	S
One Touch 4.0 Leveling System	0
Easy Lube Axles & Never adjust Brakes	S
15" Tires	S
Strut Assist Fold-Out Steps	S
4 Power Stabilizer Jacks	0
Power Tongue Jack	S
Roof Mount Solar Prep	0
2" Hitch Receiver	S

Popular Features

FEATURES THAT MAKE YOUR TRIPS FEEL LIKE HOME. Flagstaff takes careful consideration to each feature added into each product produced. Every detail is considered ranging from extra sleeping room, storage, comfort and convenience. Take time to review the features listed below and match them with the competition's products. We're confident you'll discover Flagstaff is the superior choice.



- A Power Awning with tilt adjustment and LED indirect lighting (Std.)
- B LCD TV (where applicable) and a stereo system with Bluetooth technology and a DVD player. Electric Fireplace / Heater (Std./Opt. on select models).
- C Radius Glass Door Shower [N/A Models with Tub Bases]
- D Free-standing chair with seat storage and table with extension (Opt./Std. select models)
- **E** Deluxe Hide-A-Bed Sleeper Sofa on select models
- F Deluxe Hide-A-Bed Sofa w/ comfortable, easy set-up bed. [Per floorplan]





















- A WIFI Ranger Sky 4 WIFI Booster with LTE available connectivity
- B Rear camera prep. (Std. all models) The Furrion observation camera system with digital wireless technology is sold separately.
- **C** 2" Accessory Hitch Receiver (std.) 300 LB capacity.
- **D** Shower Miser Water System Saver
- E Tire Pressure Monitoring System (Std.)
- F Ground solar panel prep (Std) Roof solar panel prep (Opt.) (Solar panel sold separately).
- G Hide-A-Bed Sofa
- H Swivel Rocker Recliner where applicable. Fabric matched to decor. [Per floorplan]
- La-Z-Boy swivel recliner. Fabric matched to decor. (Opt. Available ILO all units with standard push back recliner)
- J 67" Heated theatre seating per plan where available. Fabric matched to decor. (Per floorplan)

DIAMOND





SLATEWOOD STANDARD



AMERICAN MAPLE Optional



STANDARD FLOOR COVERING



OPTIONAL FLOOR COVERING



CARPET





Quality Construction

THE DETAILS ARE WHAT MAKE ALL THE DIFFERENCE. Flagstaff takes pride in constructing the very best products possible in each price point. From our entry level units to our top of the line products, no short cuts are taken to achieve excellence. From the all-steel I-beams to the residential interior amenities to the vacuum-bonded exteriors, Flagstaff products are quality built from the ground-up.















- A Glued and screwed wood cabinetry
- **B** Aluminum dinette frames for added strength and weight savings
- **C** 5/8" tongue and groove plywood glued and screwed to aluminum framing.
- **D** Extra large dinette storage drawers and full extension metal drawer guides in the kitchen
- E Dexter Torflex Axles:
- Independent wheel suspension and self-damping action
- Rubber cushioning eliminates metal-to-metal contact.
- Forged torsion arm for maximum strength

Models are also equipped with E-Z Lube® System and Nev-R-Adjust® Brakes.

- F Standard under belly to protect trailer components as well as increasing aerodynamics
- **G** Aluminum Frame Construction with high gloss fiberglass exterior and deluxe graphics

ROOF CONSTRUCTION



4" thick vacuum-bonded radius roof with built in insulated A/C ducts and vaulted ceiling providing superior insulation and more interior height.

INSPECTION



Rigorous aesthetic and full functional testing performed on every trailer produced

VACUUM-BONDED LAMINATED CONSTRUCTION



Flagstaff is one of only a few manufacturers with six sided aluminum framing. Vacuum bonded walls and roof to ensure a well-insulated, light weight, strong structural trailer.





Heated holding tanks, enclosed underbelly's, larger furnaces and a radiant foil barrier in the underbelly, front cap and slide-out floors lead to a better insulated more comfortable coach year-round. [Heat pads std. Classic and Super Lite and opt. on Micro & Shamrock].



Look for our other popular lines of Flagstaff camping trailers.



FLAGSTAFF TENT CAMPERS



FLAGSTAFF E-PRO



FLAGSTAFF FIFTH WHEELS

FREE MEMBERSHIP to Forest River Owners' Group www.forestriverfrog.com



PRE-DELIVERY INSPECTION FACILITY

20,000 square feet of quality assurance. The bare essentials for a premium product. This state-of-the-art facility gives immediate daily feedback to production for quality assurance in every unit built.



24/7 EMERGENCY ROADSIDE ASSISTANCE WITH VEHICLE PURCHASE

TOWING
JUMP-STARTS
TIRE CHANGES
FLUID DELIVERY
LOCKOUT
SERVICE

WINCH-OUT MOBILE MECHANIC TECHNICAL SUPPORT DEALER LOCATOR SERVICES



***VALID FOR 1 YEAR FROM DATE OF PURCHASE**

SPECIFICATION DEFINITIONS

GVWR (Gross Vehicle Weight Rating) - is the maximum permissible weight of the unit when fully loaded. It includes all weights, inclusive of all flid (argo, optional equipment and accessories. For safety and product performance do NOT exceed the GVWR.

GAWR (Gross Axle Weight Rating) - is the maximum permissible weight, including cargo, fluids, optional equipment and accessories that can be safely supported by a combination of all axles.

UVW (Unloaded Vehicle Weight)*- is the typical weight of the unit as manufactured at the factory. It includes all weight at the unit's axle(s) and tongue or pin and LP Gas. The UVW does not include cargo, fresh potable water, additional optional equipment or dealer installed accessories.

*Estimated average based on standard build optional equipment.

CCC (Cargo Carrying Capacity)** - is the amount of weight available for fresh potable water, cargo, additional optional equipment and accessories. CCC is equal to GVWR minus UVW. Available (CC should accommodate fresh potable water (8.3 lbg erg allon). Before filling the fresh water tank, empty the black and gray tanks to provide for more cargo gapacity.

** Estimated average based on standard build optional equipment

Each Forest River RV is weighed at the manufacturing facility prior to shipping. A label identifying the unloaded vehicle weight of the actual unit and the cargo carrying capacity is applied to every Forest River RV prior to leaving our facilities.

The load capacity of your unit is designated by weight, not by volume, so you cannot necessarily use all available space when loading your unit.

Flagstaff Warranty. Our Promise.

FOR DETAILS ON FLAGSTAFF'S COMPLETE WARRANTY PROGRAM, SEE YOUR FLAGSTAFF DEALER. When it comes to backing products with the same quality and commitment it does when it begins the manufacturing process, the only name you have to remember when you're looking for a recreational vehicle is Flagstaff. Flagstaff offers the following additional limited warranties to the original purchasers. Consult written warranty for details.

- 1. Twelve-year vinyl roof warranty. 2. Two-year fiberglass warranty. 3. Ten-year Torflex axle warranty.
- 4. One-year bumper to bumper warranty. 5. Five-year tent warranty



Learn More

Scan this barcode using a QR Reader on your smart phone to learn more about Forest River.



A Berkshire Hathaway company.





201 WEST ELM MILLERSBURG, IN 46543 WWW.FORESTRIVERINC.COM/FLAGSTAFF 574.642.2640

CUSTOMER SATISFACTION

FOREST RIVER encourages you to

BUY LOCAL

OCAL

YOUR FLAGSTAFF DEALER

www.ForestRiverBuyLocal.com

All information contained in this brochure is believed to be accurate at the time of publication. However, during the model year, it may be necessary to make revisions and Forest River, Inc., reserves the right to make all such changes without notice, including prices, colors, materials, equipment and specifications as well as the addition of new models and the discontinuance of models shown in this brochure.

Therefore, olease consult with your Forest River dealer and confirm the existence of any materials, design or specifications that are material to your purchase decision. Litho. U.S.A. FOR 1711 W. 2020.03.04