



OUTLAW®

You've always liked to stand out from the crowd. You probably have a bit of an edge. So it's no surprise you spend your time in an Outlaw. Bold, unique and it's always there for you, the 2020 Outlaw® from Thor Motor Coach, you have a lot in common.



EXTERIOR OPTIONS

CLASS A



FULLY LOADED FULL-BODY PAINT



SUPERSTITION FULL-BODY PAINT



THUNDER STRUCK FULL-BODY PAINT




SPEEDWAY FULL-BODY PAINT

CLASS C



ATOMIC RED THD-MAX

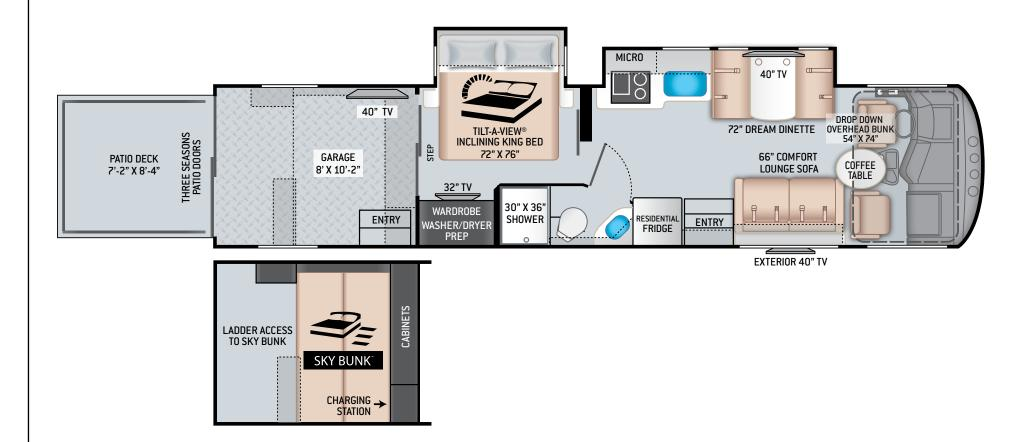


ROCKET BLUE THD-MAX





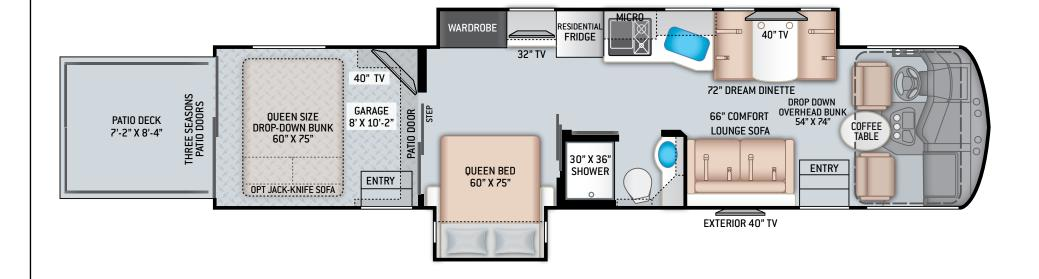




38KB

SPECIFICATIONS 38KB

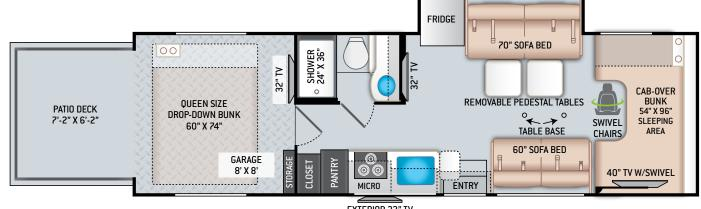
Ford
26,000
30,000
262"
39'-9"
13'-3"
101"
80"-97"
10' & 18'
80
105
100 / 40 / 40
Tankless
35,000
141
1,600
1,500
3,000



38MB

SPECIFICATIONS 38MB

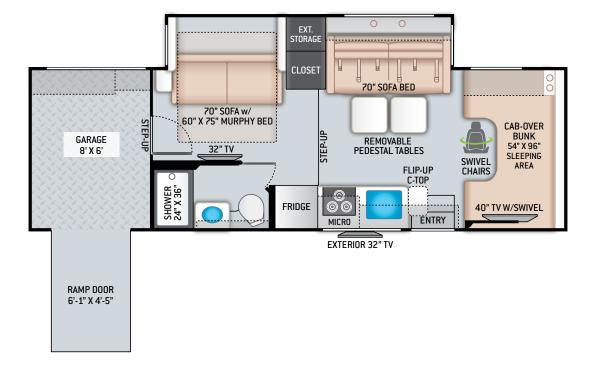
CHASSIS	Ford	
GROSS VEHICLE (GVWR)	26,000	
GROSS COMBINED (GCWR)	30,000	
WHEEL BASE	262"	
EXTERIOR LENGTH (W/O LADDER)	39'-9"	
EXTERIOR HEIGHT (W/AC)	13'-3"	
EXTERIOR WIDTH (W/O MIRRORS)	101"	
INTERIOR HEIGHT (LIVING AREA)	80"-97"	
AWNING SIZE	9' & 15'	
FUEL (GAL)	80	
LPG (LBS)	105	
FRESH/WASTE/GRAY WATER (GAL)	100 / 40 / 40	
WATER HEATER (GAL)	Tankless	
FURNACE (BTUS)	35,000	
EXTERIOR STORAGE CAPACITY (CU. FT.)	105	
GARAGE CAPACITY (LBS)	1,600	
PATIO CAPACITY (LBS)	1,500	
RAMP CAPACITY (LBS)	3,000	



EXTERIO

Q	DE		$C \wedge$	TIO	NIQ	0.0
			UA			28

CHASSIS	Ford
GROSS VEHICLE (GVWR)	14,500
GROSS COMBINED (GCWR)	22,000
WHEEL BASE	219"
EXTERIOR LENGTH (W/O LADDER)	31'-1"
EXTERIOR HEIGHT (W/AC)	10'-10"
EXTERIOR WIDTH (W/O MIRRORS)	99"
INTERIOR HEIGHT (LIVING AREA)	84"
AWNING SIZE	16"
FUEL (GAL)	55
LPG (LBS)	40.9
FRESH/WASTE/GRAY WATER (GAL)	40 / 30 / 34.5
WATER HEATER (GAL)	Tankless
FURNACE (BTUS)	19,000
EXTERIOR STORAGE CAPACITY (CU. FT.)	17.2
GARAGE CAPACITY (LBS)	1,000
PATIO CAPACITY (LBS)	1,500



SPECIFICATIONS	298
CHASSIS	Ford
GROSS VEHICLE (GVWR)	14,500
GROSS COMBINED (GCWR)	22,000
WHEEL BASE	219"
EXTERIOR LENGTH (W/O LADDER)	31'-3"
EXTERIOR HEIGHT (W/AC)	10'-10"
EXTERIOR WIDTH (W/O MIRRORS)	99"
INTERIOR HEIGHT (LIVING AREA)	84"
AWNING SIZE	21"-6"
FUEL (GAL)	55
LPG (LBS)	40.9
FRESH/WASTE/GRAY WATER (GAL)	40 / 29 / 30
WATER HEATER (GAL)	Tankless
FURNACE (BTUS)	19,000

22

800

EXTERIOR STORAGE CAPACITY (CU. FT.)


GARAGE CAPACITY (LBS)

INTERIOR OPTIONS














CLASS A

MOONDANCER













CLASS A

ROAD HOUSE












CLASS A

CLASS A











CLASS C













SPECIAL FEATURES CLASS A



Winegard® ConnecT™ 2.0 WiFi / 4G / TV Antenna



10.1" In-Dash Touchscreen Media Center with App Control & Navigation



Remote Fuel Filling Station with Auxiliary Fuel Tank, Pump and Nozzle



Solar Prep -Includes Solar Controller



Tankless Water Heater



Power Drop-Down Hide-Away Overhead Bunk with Cotton Cloud™ Mattress & Bunk Ladder



Multiplex Wiring Control System with 7" Touchscreen



Drop-Down Zero-G® Ramp Door, Snap-In Patio System and Power Patio Awning



SPECIAL FEATURES CLASS C



Winegard® ConnecT™ 2.0 WiFi / 4G / TV Antenna



Rapid Camp® Wireless Control System



Automatic Leveling Jacks with Touch Pad Controls



Back-up Monitor with Integrated Rear Wall Camera (29S)



Swivel, Leatherette Captain's Chairs



Recessed 3-Burner Gas Cooktop with Glass Cover



HDMI Video Distribution



SiriusXM® Radio



FEATURED HIGHLIGHTS CLASS A

FEATURED HIGHLIGHTS CLASS C

CONSTRUCTION & EXTERIOR

- Ford® F-53 Chassis 6.8L Triton® V10 Engine, 320HP, 460 lb.-ft. Torque - TorqShift® 6-Speed Automatic with Overdrive Transmission
- Full-Body Paint with Gel Coated Sidewalls & Invisible Front Mask Paint Protection
- Automatic Leveling Jacks with Touchpad Controls
- Basement Pass-Through Storage
- Power Patio Awning with Integrated LED Lighting
- Frameless Windows
- Pet-Link™ Multi-Purpose Tie-Down
- Remote Fuel Filling Station with Auxiliary Fuel Tank, Pump and Nozzle
- Garage Drop-Down Zero-G® Ramp Door, Snap-In Patio System & Power Patio Awning
- Three Seasons Patio Doors with Screen & Tinted Privacy Panels
- * 8,000-lb. Trailer Hitch with 7-pin Round Connector

CONSTRUCTION & EXTERIOR OPTION

• Frameless Dual Pane Windows

AUTOMOTIVE & COCKPIT

- 10.1" Touchscreen Dash Radio with Bluetooth®, Axerra™ Navigation and SiriusXM® Radio
- Back-Up Monitor
- Heated/Remote Exterior Mirrors with Integrated Side View Cameras
- Reclining/Swivel Leatherette Captain's Chairs with Stow-Away Coffee Table
- Power Adjustable Driver's Seat
- Emergency Engine Start Switch

- ◆ Power Solar & Privacy Shades on Windshield
- Manual Roller Shades on Side Windows
- 22.5" Tires with Aluminum Wheels
- Valve Stem Extenders on Rear Wheels
- Dash Workstation with 110-volt & 12-volt Outlets
- Power Drop-Down Hide-Away Overhead Bunk with Cotton Cloud™ Mattress & Bunk Ladder

INTERIOR

- Residential Vinyl Flooring
- LED Lighting
- High-Gloss Glazed Solid Wood Flat Panel Cabinet Doors with Nickel Finish Hardware
- Leatherette Sofa Bed
- ◆ Leatherette Dream Dinette® Booth with Cup Holders
- Tread Plate Non-Slip Flooring, Tie Down Rings
 Workshelf Storage Cabinet in Garage
- 12-volt Attic Fan in Garage
- Double Door Residential Refrigerator
- 2-Burner High-Output Gas Range Top with Single Induction Cooktop
- ◆ 30" Over-the-Range Stainless Steel Convection Microwave Oven
- Solid Surface Countertops & Sink Cover
- Queen Size Bed with Bedspread and Pillow Shams (38MB)
- King Size Bed with Tilt-A-View™ Inclining Bed Mechanism (38KB)
- Queen Size Bed Drop-Down Bunk in Garage (38MB)
- Mattress Covered Sky Bunk in Garage (38KB)
- 40" TV in Living Area
- Blu-Ray Player in Living Area

- 32" TV in Bedroom
 - ◆ 40" TV in Garage
 - Exterior 40" TV on Manual Swivel with Soundbar and Radio
 - TV Ready in Sky BunkTM (38KB)
 - USB Charging Ports Bedroom & Living Area
 - Winegard® ConnecT™ 2.0 WiFi / 4G / TV Antenna

INTERIOR OPTIONS

• Two (2) Opposing Jack-Knife Sofas in Garage

ELECTRICAL & PLUMBING

- Onan® RV QG 5500 Gas Generator
- Automatic Generator Start
- 50-amp Shoreline Power Cord
- Rapid Camp+® Multiplex Wiring Control System, with Blue Tooth and 7" Touchscreen
- Dual 13,500 BTU Low Profile Roof Air Conditioners
- 6,000 BTU Air Condintioner with Remote in Garage (38MB)
- Four (4) Auxiliary House Batteries
- 1800-watt Inverter
- 55-amp Converter
- Exterior LP Connection
- Solar Prep Includes Solar Controller
 Enclosed & Heated Holding Tanks
- 360° Siphon® RV Holding Tank Vent Cap
- Black Tank Flush System
- Combo Washer/Drver Prep (38KB)
- Outside Shower

For a complete listing of available features, visit thormotorcoach.com/outlaw-class-a.

CONSTRUCTION & EXTERIOR

- Ford® E-Series Chassis 6.8L Triton® V10, 305HP & 420 lb.-ft. Torque - TorqShift® 6-Speed Automatic Transmission
- Automatic Leveling Jacks with Touchpad Controls
- HD-MAX® Exterior with Graphics Package
- ◆ Power Patio Awning with Integrated LED Lighting
- Frameless Windows
- Drop-Down Ramp Door, Patio Deck Railings
 Manual Patio Awning (29J)
- Drop-Down Ramp Door (29S)
- Stainless Steel Storage Cabinet in Garage
- Tread Plate Non-Slip Flooring in Garage
- Bug Screen Curtain in Garage
- Removable Interior/Exterior Table for Garage & Patio
- 8,000-lb. Trailer Hitch with 7-pin Round Connector

AUTOMOTIVE & COCKPIT

- Touchscreen Dash Stereo with Back-up Monitor
- Heated/Remote Exterior Mirrors with Integrated Side View Cameras
- Swivel Leatherette Captain's Chairs with Filler Cushions
- Emergency Engine Start Switch
- Valve Stem Extenders

- Stainless Steel Wheel Liners
- Aluminum Running Boards

INTERIOR

- Leatherette Comfort Lounge Sofa & Removable Pedestal Tables (29J)
- Leatherette Sofa in front of Murphy Bed (29S)
- Leatherette Jack-Knife Sofa (29J)
- Pressed Laminate Countertops
- 12-volt Attic Fan with Cover in Cab-Over
- Queen Size Powered
- Drop-Down Bunk in Garage (29J)
- Shower with Anti-Bacterial Shower Curtain
- Double Door Gas/Electric RV Refrigerator with Smoked Acrylic Panel Inserts
- * Recessed 3-Burner Gas Cooktop with Glass Cover
- Convection Microwave Oven
- 12-volt Vent in Kitchen
- 40" TV on Manual Swivel
- 32" TV in Living Area & Garage (29J)
- Exterior 32" TV on Manual Swivel
 Bracket & Bluetooth® Sound Bar
- HDMI Video Distribution Box
- Bluetooth® Coach Radio System in Garage

- USB Charging Ports in Garage, Bedroom, & Living Room
- Wall Cubby with Net & USB Charging Port
- Winegard® ConnecT™ 2.0 WiFi / 4G / TV Antenna
- + 32" TV Bedroom (29S)

INTERIOR OPTIONS

Cab-Over Child Safety Net

ELECTRICAL & PLUMBING

- Onan® RV QG 4000 Gas Generator
- 30-amp Shoreline Power Cord
- 13,500 BTU Front Roof Air Conditioner
- 8,000 BTU Air Conditioner with remote in Garage
- Secondary Auxiliary House Battery
- 1,000-watt Entertainment Inverter
- Exterior LP Connection
- Solar Prep Includes Solar Controller
- Black Tank Flush System
- 360° Siphon® RV Holding Tank Vent Cap
 Holding Tanks with Heat Pads
- Rapid Camp® Wireless Control System

For a complete listing of available features, visit thormotorcoach.com/ outlaw-class-c.





Made to fit.

IMPORTANT-PLEASE READ: This brochure reflects product design, fabrication, material, components and specifications at the date of printing, which date is disclosed below. Please visit us online at ThorMotorCoach.com or consult with your selling dealership for the latest in standards, options, specification and technical information. Photographs in the brochure may depict optional equipment or may only be available in certain floor plans. Components, appliances and the chassis may have been manufactured in a calendar year before the vehicle's designated model year. All capacities are approximate. The actual length of the vehicle may differ from that indicated in the brochure due to variances in the manufacturing processes and/or installed components. All dry weights are based on standard model features and do not include optional features or equipment. Component part and appliance manufacturers issue limited warranties covering portions of the vehicle not covered under the limited warranty we issue. Copyright Thor Motor Coach, Inc. © OH 11/01/19









