BCLIPPER





ULTRA LIGHT CONVENTIONAL TRAVEL TRAILERS

CLIPPER

ULTRA LIGHT TRAVEL TRAILERS

Designed with Features that Make Camping Easier



CONSTRUCTION



Under Bed Struts for Convenient Storage



Pivoting Sewer Head for Easy Positioning and Better Ground Clearance Entrance Handle



Shades with Valance



Upgraded Friction Hinge Heavy-duty Stabilizing Door with EuroLatch



Upgraded Pleated Night NXG Frame with Huck **Bolts Adds Durability**



Jacks Add Comfort



Hurricane Straps Add Strength and Safety



USB Ports Throughout





Energy Efficient LED Lighting Including Exterior Security Light. (LED Floor Lights on Cadet 26CBH and Clipper)

Thermofoil Seamless

Sink, Sink Covers and

High Neck Faucet for

Countertops with Oversized Undermount

Residential Style

CADET

CADET TOWABLE ESSENTIAL PACKAGE (MANDATORY)

- 13,500 BTU Roof A/C (15K Roof ducted 26CBH)
- 20,000 BTU Furnace (30K Floor ducted 26CBH)
- 3 Cu. Ft. 110 Volt Refrigerator (Single axles)
- 6 Gal. DSI Gas Water Heater
- (2) Scissor Style Stabilizing Jacks (4 26CBH)
- Oversized Power Awning
- Floor Flush Toilet
- Dexter® E-Z Lube® Axle(s)
- Electric Brakes
- 40" Diamond Plate Front Protection
- Back-up Camera Prep
- Solar Prep
- USB Ports
- 7 Cu. Ft. Gas/Electric Refrigerator (Tandem axles)
 AM/FM Bluetooth Stereo w/App Control, (2) Interior, (2) Exterior Speakers (26CBH)

CHASSIS

- Norco NXG Chassis
- Double Steps
- Nitro-Fill Radial Tires
- Heavy Duty Tongue Jack
- Safety Chains
- Single 20# LP Tank (Double on tandem axles)

EXTERIOR

- Heavy Duty .030/.024 Exterior Metal
 Aerodynamic Front Profile (Corrugated Upper)
- Tinted Safety Glass Windows
- Bathroom Skylight
- Bath Vent
- Cable/Satellite Hook-up
- LED Exterior Lights
- EuroLatch Entrance Handle
- Friction Hinge Entrance Door
- Corrugated Upper Front
 Outside Hot/Cold Shower Station (26CBH)

INTERIOR

- 6' 6" Interior Height
- Seamless Countertops
- Ultra Comfort High-Density Cushions
- LED Lighting Undermount Sink (Sink cover 26CBH)
- 2-Burner High Output Range (3-Burner tandem axles)
- Powered Range Vent
- 12V Water Pump

OPTIONS

- Solid Step Entrance (Main entry)
 Gas/Electric 3.0 Cu. Ft. Refrigerator (Single axles)
- Spare Tire w/Carrier
- Smart Jack
- "Jack It" Bike Rack
- Murphy Bed (21CBH)
- Kitchen Package Microwave and 3-Burner Range
- w/Oven (26CBH) Outside Kitchen Package - 1.7 Cu. Ft. Refrigerator, Sink, LP Grill, LP Quick Connect (26CBH)
- All Terrain Package Flipped Axle, 15" All Terrain Tires (Single axles only)
 10.7 Cu. Ft. 12 Volt Refrigerator (26CBH)
- IPO 7 Cu. Ft. Gas/Electric Refrigerator

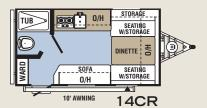


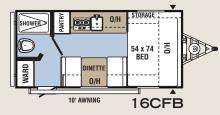


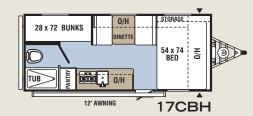


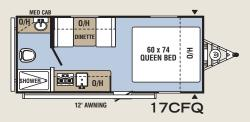
The 26CBH is the largest Cadet model available with two private sleeping areas. All Cadets are loaded with storage throughout.

CLIPPER 7' CADET



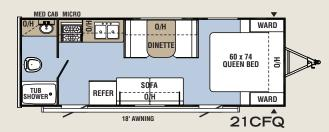




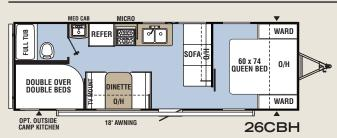


CLIPPER 7'6" CADET





CLIPPER 8' CADET





The 17CBH is a perfect weekend getaway for couples and families on the go.

7' CADETS		7' 6" CADETS					
MODEL	14CR	16CFB	17CBH	17CFQ	21CBH	21CFQ	26CBH
Hitch Weight	303 lb.	360 lb.	401 lb.	292 lb.	478 lb.	499 lb.	530 lb.
GVWR	3803 lb.	3675 lb.	3716 lb.	3792 lb.	6478 lb.	6523 lb.	7530 lb.
UVW	2335 lb.	2442 lb.	2694 lb.	2749 lb.	4092 lb.	4098 lb.	4957 lb.
CCC	1468 lb.	1233 lb.	1022 lb.	1043 lb.	2386 lb.	2425 lb	2573 lb.
Exterior Length	16′ 4″	18′ 4″	21′ 4″	21′ 4″	25′ 6″	25'6"	29'6"
Exterior Height	9′ 10″	9′ 10″	9′ 10″	9′ 10″	9′ 10″	9′10″	10'6"
Fresh Water Incl. Water Heater	39 gal.	39 gal.	39 gal.	39 gal.	46 gal.	46 gal.	46 gal.
Gray Water	25 gal.	25 gal.	25 gal.	25 gal.	27 gal.	27 gal.	33 gal.
Black Water	25 gal.	25 gal.	25 gal.	25 gal.	27 gal.	27 gal.	33 gal.
Awning Size	10′	10′	12′	12′	18′	18′	18′

^{*}Weights shown are approximate. †Estimated average based on standard build optional equipment. Refer to chart descriptions on back cover.

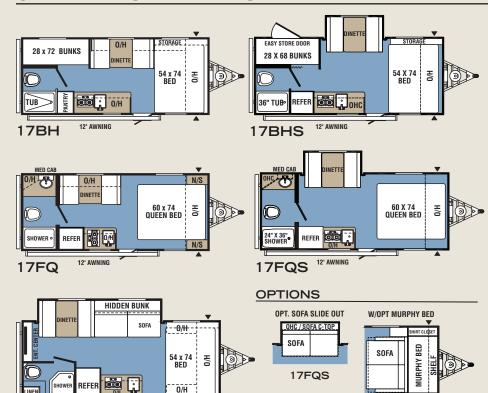


Clipper Ultra Lite mid-size travel trailers deliver style, comfort and convenience with popular features including, hardwood mortise and tenon cabinetry, a larger refrigerator, plus plenty of well-planned storage. These aerodynamic front ends are equipped with 40" high diamond plate for the ultimate in protection, with smooth metal above for easy maintenance.

Residential ABS



CLIPPER 7' ULTRA LITES



The 17BH packs a lot of convenience into a comfortable living space. From unmatched storage to the roomy booth dinette, and well planned galley kitchen, it's easy to enjoy life on the go!

7' and 7'6" ULTRA LITES

CAMPING MADE EASY PACKAGE (MANDATORY)

- 7 Cu. Ft. Gas/Electric Refrigerator
- 13,500 BTU Roof A/C
- 20,000 BTU Furnace
- 6 Gal. DSI Gas Water Heater
- Spare Tire & Carrier
- (4) Scissor Style Stabilizing Jacks
- AM/FM Bluetooth Stereo w/App Control, (2) Interior, (2) Exterior Speakers
- Oversized Power Awning
- Floor Flush Toilet
- Dexter® E-Z Lube® Axle(s)
- Electric Brakes
- 40" Diamond Plate Front Protection
- Solar Prep
- Back-up Camera Prep
- USB Ports

17FQ 17FQS, 21BH, 21BHS, 21CBH

- EuroLatch Entrance Handle
- Hidden Hinges and Upgraded Hardware
- Undermount Sink w/Sink Cover
- Backsplash (Kitchen)

- ABS Tub Surround
- Outdoor Hot/Cold Shower Station

CHASSIS

- Norco NXG Chassis
- Double Steps
- Nitro-Fill Radial Tires
- Heavy Duty Tongue Jack
- Safety Chains
- Single 20# LP Tank (Double on tandem axles)

EXTERIOR

- Heavy Duty .030/.024 Exterior Metal
- Flat-Metal Front
- Aerodynamic Front Profile
- Tinted Safety Glass Windows
- LED Awning Light
- Bathroom Skylight
- Power Bath Vent
- Cable/Satellite Hook-up
- Cable/Satellite Hook-
- LED Exterior Lights
- Friction Hinge Entrance Door
- Omnidirectional TV Antenna

INTERIOR

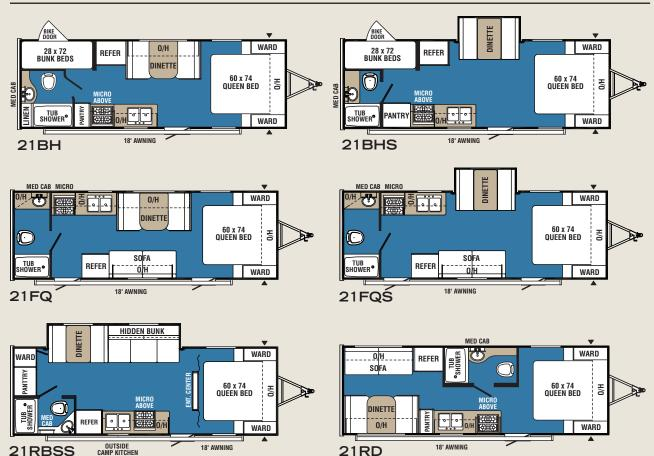
- 6' 6" Interior Height
- Seamless Countertops
- Ultra Comfort High-Density Cushions
- LED Lighting
- Mortise and Tenon Residential Cabinet Doors
- 2-Burner High Output Range (3-Burner on tandem axles)
- Microwave
- Powered Range Vent
- 12V Water Pump

OPTIONS

- Solid Step Entrance (Main entry)
- Smart Jack
- "Jack It" Bike Rack
- Murphy Bed (17FQ, 17FQS, 21BH, 21BHS only)
- All Terrain Package Flipped Axle,
 15" All Terrain Tires (Single axles only)
- Sofa ILO Dinette (17FQS only)
- Theater Seats ILO Rockers (28RLDS)
- True Dual Zone Stereo Separate Zone Exterior with Bluetooth Button

18RBSS

CLIPPER 7'6" ULTRA LITE TANDEM AXLES

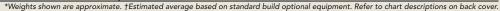




Most Clipper bunk models include an exterior side door with easy access to storage under the bunks. Bunk flips up to store bikes, etc.

7' ULTRA LITES	7' 6" ULTRA LITE TANDEM AXLES
/ ULIKA LITES	/ O OLIKA LITE TANDEM AXLES

MODEL	17BH	17BHS	17FQ	17FQS	18RBSS	21BH	21BHS	21FQ	21FQS	21RBSS	21RD
Hitch Weight	340 lb.	425 lb.	330 lb.	375 lb.	440 lb.	525 lb.	585 lb.	414 lb.	584 lb.	541 lb.	625 lb.
GVWR	3840 lb.	4425 lb.	3830 lb.	4251 lb.	4920 lb.	6525 lb.	6585 lb.	6414 lb.	6584 lb.	6541 lb.	6625 lb.
UVW	2994 lb.	3375 lb.	2944 lb.	3325 lb.	3984 lb.	4298 lb.	4648 lb.	4204 lb.	4554 lb.	4980 lb.	4104 lb.
CCC	846 lb	1050 lb.	886 lb.	926 lb.	936 lb.	2227 lb.	1937 lb.	2210 lb.	2030 lb.	1561 lb.	2015 lb.
Exterior Length	21′ 4″	21′ 4″	21′ 4″	21′ 4″	22′ 4″	25′ 6″	25′ 6″	25′ 6″	25′ 6″	25′ 6″	25′ 6″
Exterior Height	9′ 10″	9′ 10″	9′ 10″	9′ 10″	9′ 10″	9′ 10″	9′ 10″	9′ 10″	9′ 10″	9′ 10″	9′ 10″
Fresh Water Incl. Water Heater	39 gal.	46 gal.									
Gray Water	25 gal.	27 gal.									
Black Water	25 gal.	27 gal.									
Awning Size	12′	12′	12′	12′	12′	18′	18′	18′	18′	18′	18′







Exclusive Easy Power Hidden Bunk adds additional sleeping space without compromising living space. (18RBSS, 21RBSS)



After a long day of fresh air and adventure, the 24RBS is a welcome retreat. Standards include a 3-burner glass cooktop range with an oven, thermofoil seamless countertops, a generous U-shaped dinette, huge master bedroom, with plenty of cabinet and storage space.



CLIPPER 8' ULTRA LITE TANDEM AXLES

CAMPING MADE **EASY PACKAGE** (MANDATORY)

- 7 Cu. Ft. Gas/Electric Refrigerator
- 15,000 Roof Ducted A/C
- 30,000 Floor Ducted Furnace
- 6 Gal. DSI Gas Water Heater
- Spare Tire & Carrier
- (4) Scissor Style Stabilizing Jacks
- AM/FM Bluetooth Stereo w/App Control, (2) Interior, (2) Exterior Speakers
- Oversized Power Awning
- Floor Flush Toilet
- Dexter® E-Z Lube® Axle(s)
- Electric Brakes
- 40" Diamond Plate Front Protection
- Solar Prep
- Back-up Camera Prep
- USB Ports
- EuroLatch Entrance Handle
- Hidden Hinges and Upgraded Hardware
- Undermount Sink w/Sink Cover
- Backsplash (Kitchen)
- ABS Tub Surround
- Outdoor Hot/Cold Shower

CHASSIS

- Norco NXG Chassis
- Double Steps
- Nitro-Fill Radial Tires
- Heavy Duty Tongue Jack
- Safety Chains
- Double 20# LP Tanks

EXTERIOR

- Heavy Duty .030/.024 Exterior Metal
- Exterior Skirt Metal
- Flat-Metal Front
- Aerodynamic Front Profile

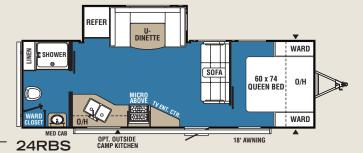
- Tinted Safety Glass Windows
- LED Awning Light
- Bathroom Skylight
- Power Bath Vent
- Cable/Satellite Hook-up
- LED Exterior Lights
- Friction Hinge Entrance Door
- Omnidirectional TV Antenna
- Outside Kitchen Package (262BHS)

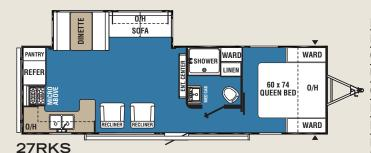
INTERIOR

- Seamless Countertops
- Ultra Comfort High-Density Cushions
- LED Lighting
- Mortise and Tenon Residential Cabinet Doors
- 3-Burner Range w/LED Accent Lighting, Glass Top Cover and Oven
- Microwave
- Powered Range Vent
- 12V Water Pump
- Laundry Pass-through (Select models)

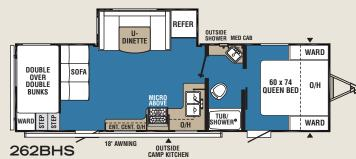
OPTIONS

- Solid Step Entrance (Main Entry)
- 10.7 Cu. Ft. 12V Refrigerator IPO 7 Cu. Ft. Gas/Electric Refrigerator
- Smart Jack
- "Jack It" Bike Rack
- Outside Kitchen Package 1.7 Cu Ft. 110V Refrigerator, Sink, LP Grill, LP Quick Connect (24RBS)
- Theater Seats ILO Rockers (28RLDS)
- True Dual Zone Stereo Separate Zone Exterior with Bluetooth Button









MODEL	24RBS	262BHS	27RKS	28RLDS
Hitch Weight	620 lb.	720 lb.	TBD	905 lb.
GVWR	7620 lb.	7720 lb.	TBD	8905 lb.
UVW	5519 lb.	6187 lb.	TBD	6958 lb.
CCC	2101 lb.	1533 lb.	TBD	1909 lb.
Exterior Length	30′	32'	TBD	32'
Exterior Height	11′	11′	11′	11′
Fresh Water Incl. Water Heater	46 gal.	46 gal.	46 gal.	46 gal.
Gray Water	32 gal.	32 gal.	32 gal.	32 gal.
Black Water	32 gal.	32 gal.	32 gal.	32 gal.
Awning Size	18′	18′	TBD	10' & 9'

*Weights shown are approximate. †Estimated average based on standard build optional equipment. Refer to chart descriptions on back cover.

OTHER STANDARD FEATURES & OPTIONS



Standard Screwed Lumbercore Cabinetry with Hardwood Mortise and Tenon Doors and Hidden Hinges (Cadet flat panel doors)





Solid Steps (Optional)



Standard Exterior Hot and Cold Shower Station (Ultra Lites, 26CBH Cadet)



Standard Lend-a-hand Assist





Standard Command Center Conveniently Controls Awning, Interior Lighting, Slide Out, Water Heater/ Pump, Battery Indicator Lights



Standard AM/FM Bluetooth Stereo with Speakers and HDMI Port (Ultra Lites, 26CBH Cadet)



Standard Exterior Pet Leash Station



Handle (N/A Cadet)



Smart Jack (Optional)









Upgraded Hardware



Exterior Bluetooth Button (Optional on Ultra Lites, 26CBH Cadet)



Thermofoil Seamless Countertops, Undermount Sink with Covers and High Neck Faucet with Modern

Backsplash

262BHS features a private double over double bunk room with in-step storage, wardrobe and shelving space. The kitchen countertop provides plenty of room to prepare meals. The centrally located TV is easily viewed from any seating position.

Outside Kitchen includes an LP Grill

CLIPPER

ULTRA LIGHT TRAVEL TRAILERS

Designed with Features that Make Camping Easier





500 West Chicago Road • White Pigeon, MI 49099 • 269-467-6321. To learn more about Coachmen RV and our products and see how Coachmen is making the easy life easier, visit www.coachmenrv.com or call 1.800.353.7383.

YOUR CLIPPER TRAVEL TRAILER DEALER





GVWR (Gross Vehicle Weight Rating) - is the maximum permissible weight of the unit when fully loaded. It includes all weights, inclusive of all fluids, cargo, optional equipment and accessories. For safety and product performance do NOT exceed the GVWR. GAWR (Gross Axle Weight Rating) - is the maximum permissible weight, including cargo, fluids, optional equipment and accessories that can be safely supported by a combination of all axles.

UVW (Unloaded Vehicle Weight)* - is the typical weight of the unit as manufactured at the factory. It includes all weight at the unit's axle(s) and tongue or pin and LP Gas. The UVW does not include cargo, fresh potable water, additional optional

equipment or dealer installed accessories. *Estimated Average based on standard build optional equipment

CCC (Cargo Carrying Capacity)** - is the amount of weight available for fresh potable water, cargo, additional optional equipment and accessories. CCC is equal to GVWR minus UVW. Available CCC should accommodate fresh potable water (8.3 lbs per gallon). Before filling the fresh water tank, empty the black and grey tanks to provide for more cargo capacity

**Estimated average based on standard build optional equipment

All information contained in this brochure is believed to be accurate at the time of publication. However, during the model year, it may be necessary to make revisions and Forest River, Inc., reserves the right to make all such changes without notice, including prices, colors, materials, equipment and specifications as well as the addition of new models and the discontinuance of models shown in this brochure. Therefore, please consult with your Forest River dealer and confirm the existence of any materials, design or specifications that are material to your purchase decision. @2020 Clipper RV, by Coachmen RV, a Division of Forest River, Inc., A Berkshire Hathaway company. All Rights Reserved. 1/20



PRE-DELIVERY INSPECTION FACILITY

20,000 square feet of quality assurance. The bare essentials for a premium product. This state-of-the-art facility gives immediate daily feedback to production for quality assurance in every unit built.



24/7 EMERGENCY **ROADSIDE ASSISTANCE** WITH VEHICLE PURCHASE

TOWING JUMP-STARTS TIRE CHANGES FLUID DELIVERY LOCKOUT **SERVICE**

WINCH-OUT MOBILE MECHANIC **TECHNICAL** SUPPORT DEALER LOCATOR SERVICES



***VALID FOR 1 YEAR FROM DATE OF PURCHASE**



Learn More

Scan this barcode using 🙀 a QR Reader on your smart phone to learn more about Forest River.



A Berkshire Hathaway company





www.ForestRiverBuyLocal.co

COACHMEN INTERACTIVE MOBILE MANUALS

Download your Coachmen mobile app or visit our dynamic online manual to enhance your ownership experience. These interactive options provide incredible ease and insight into use, maintenance and enjoyment

of your Coachmen product. Ranging from "How-To" videos,

pictures and illustrations of various components, systems and features to fully searchable content and downloadable PDFs for individual component owner's manuals, answers are always just a click away.