FOUR WINDS









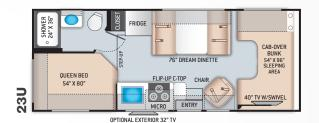
STANDARD GRAPHICS

COSMOPOLITAN MHD-MAX

VANILLA SWIRL THE MAX

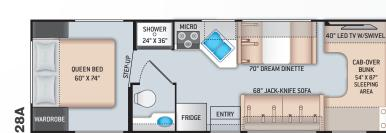






GEMSTONE





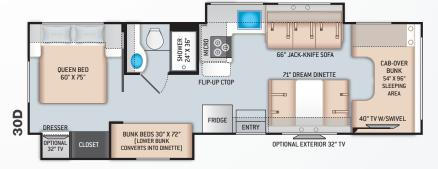


FLOORING

VALANCE BED SPREAD

ACCENT





SUMMIT GREY

Class C Featured Highlights

CONSTRUCTION & EXTERIOR

- · One-Piece Fiberglass Front Cap
- · Slick Fiberglass Exterior with Standard Graphics Package
- MEGA-Storage[™] Compartment
- Portable Folding Table (23U & 28A)
- Lighted Rotocast Storage Compartments
- Flush Mount Radius Compartment Doors
- Premium One-Piece TPO Roof
- Power Patio Awning with Integrated LED Lighting
- Slideout Room Topper Awning (30D)
- Roof Ladder
- Exterior Grab Handle
- Framed Windows

CONSTRUCTION & EXTERIOR OPTIONS

- Ford E-Series Chassis 6.8L V10 305HP with 420lb-ft Torque (STD 30D)
- Chevrolet Chassis 6.0L V8 323HP with 373lb-ft Torque (23U & 28A Only)
- Electric Stabilizing System (23U & 30D)
- ◆ HD-MAX® Exterior with Graphics Package

AUTOMOTIVE & COCKPIT

- Touchscreen Dash Radio with Back-Up Monitor & Integrated Camera
- ◆ SiriusXM® Radio Tuner & Antenna
- Deluxe Exterior Mirrors
- Emergency Engine Start Switch
- Map Light
- Cruise Control
- Power Windows & Door Locks
- · Windshield Privacy Curtain
- Aluminum Running Boards
- · Stainless Steel Wheel Liners

AUTOMOTIVE & COCKPIT OPTIONS

- . Heated/Remote Exterior Mirrors with Integrated Side View Cameras
- · Leatherette Captain's Chairs
- Power Driver's Seat Ford® Chassis Only (30D)
- Cockpit Carpet Mat
- Keyless Entry & Valve Stem Extenders
- Wood Dash Appliqué

INTERIOR

- 84" Interior Ceiling Height
- Residential Vinyl Flooring
- Drop Down Stairwell Entrance Step
- Metal Entry Grab Handle
- Smoke, LPG & Carbon Monoxide Detector
- Hard Vinyl Ceiling
- Ceiling Ducted Air Conditioning System (28A & 30D)
- High-Sheen Cabinetry with Nickel Finish Hardware
- Full Extension Metal Ball-Bearing Drawer Guides
- Pressed Laminate Countertops
- · Wall Cubby with Net & USB Charging Port
- LED Lighting
- · Cab-Over Bunk Ladder
- Leatherette Jack-Knife Sofa (28A & 30D)
- Fabric Barrel Chair (23U)
- ◆ Leatherette Dream Dinette® Booth
- Window Privacy Shades

INTERIOR OPTIONS

- Cab-Over Child Safety Net (23U & 30D)
- Single Child Safety Tether in Dinette
- + 12-volt Attic Fan with Cover in Cab-Over Bunk

KITCHEN

- Double Door Refrigerator
- Recessed 3-Burner Gas Cooktop w/Glass Cover
- Protective Cover & Task Lighting Above Cooktop
- Microwave Oven
- * Large Single Bowl Stainless Steel Sink with Single Handle Faucet & Pull-Down Sprayer
- Pop-Up Countertop Outlet & Charging Center (30D)
- Flip-Up Countertop Extension (23U & 30D)
- Kitchen Waste Basket
- 12-volt Ceiling Vent in Kitchen with Under Cabinet Switch

KITCHEN OPTIONS

- Recessed 3-Burner Gas Cooktop/Oven with Glass Cover
- Convection Microwave Oven

BEDROOM & BATH

- Denver Mattress® Queen Size Bed
- Bedspread & Pillow Shams
- Bunk Beds with Ladder (30D)
- Bedroom 12-volt Outlet for CPAP Machine
- Bedroom USB Power Charging Center for Electronics
- · Power Bath Vent with Wall Switch
- Laminate Countertops
- Foot Flush Porcelain Toilet
- · Stainless Steel Bathroom Sink
- Three Robe Hooks in Bathroom
- · Skylight in Shower
- Shower with Curved Anti-Microbial Curtain

BEDROOM & BATH OPTIONS

12-volt Attic Fan with Cover in Bedroom

ENTERTAINMENT

- 40" TV on Manual Swivel in Cab-Over
- HDMI Video Distribution Box
- Cable TV Ready
- HD/DSS Satellite Ready
- Winegard[®] ConnecT[™] 2.0 4G LTE Router & WiFi Extender

ENTERTAINMENT OPTIONS

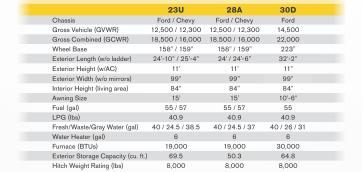
- + 32" TV in Bedroom (28A & 30D)
- Two (2) 15.5" TV's & DVD Player in Bunk Bed Area (30D)
- Exterior 32" TV on Swivel Bracket with Bluetooth® Sound Bar and Radio (23U & 30D)

ELECTRICAL & PLUMBING

- Onan® RV QG 4000 Gas Generator
- 30-amp Shoreline Power Cord
- * Automatic Shoreline-to-Generator Transfer Switch
- 13,500 BTU Front Air Conditioner
- Battery Disconnect Switch
- Systems Control Center
- Exterior LP Connection (28A & 30D)
- · Solar Prep Includes Solar Controller
- 6-gallon DSI Gas/Electric Water Heater with Bypass System
- · Water Heater Bypass System
- Black Tank Flush System
- * 360° Siphon® RV Holding Tank Vent Cap
- 1" Fresh Water Tank Drain

ELECTRICAL & PLUMBING OPTIONS

- 15,000 IPO 13,500 BTU Roof Front Air Conditioner
- Second Auxiliary House Battery
- Outside Shower
- Holding Tanks with Heat Pads



SPECIFICATIONS



IMPORTANT-PLEASE READ: This brochure reflects product design, fabrication, material, components and specifications at the date of printing, which date is disclosed below. Please visit us online at ThorMotorCoach.com or consult with your selling dealership for the latest in standards, options, specification and technical information. Photographs in the brochure may depict optional equipment or may only be available in certain floor plans. Components, appliances and the chassis may have been manufactured in a calendar year before the vehicle's designated model year. All capacities are approximate. The actual length of the vehicle may differ from that indicated in the brochure due to variances in the manufacturing processes and/or installed components. All dry weights are based on standard model features and do not include optional features or equipment. Component part and appliance manufacturers issue limited warranties covering portions of the vehicle not covered under the limited warranty we issue.



P.O. Box 1486, Elkhart, IN 46515 Sales Department: 800.860.5658

thormotorcoach.com













