



Clockwise from top: Passenger Side Living Area: Wooden Refrigerator Panel (optional) and Pantry; Digital Dashboard; Cockpit. 45 OPP with Glazed Honey Natural Cherry Wood cabinets, Latte décor.

2020 ALLEGRO BUS

# UNMATCHED ELEGANCE

A premium coach with livable style, the luxurious Allegro Bus<sup>®</sup> is for those who appreciate the finer things in their home away from home. On the road, this elegant coach is the perfect traveling companion, offering a quiet controlled ride, a driver's oriented cockpit, and a generous towing capacity. Off the beaten path, it becomes a haven of upscale residential living, complete with spacious interiors, high-end amenities, and exquisite design details. Many of these luxuries are Tiffin exclusives, including handcrafted hardwood cabinetry, dual-pane insulated windows, and the powerful, Tiffin-built PowerGlide<sup>®</sup> Chassis.



## Main Living Area

Luxury is the décor of choice in the spacious living area, with the upscale comforts of high-end furniture, LED lighting fixtures, designer fabrics and finishes, and the option of heated floors. Entertainment needs are well-addressed, with a surround sound system and four onboard HDTVs, equipped to display programming from various sources.

40 IP with Linen cabinets, Tempest décor;

45 OPP with Sterling cabinets. Tempest décor







## Master Suite

The master suite is a haven of comfort and convenience. With a plush innerspring mattress and double-paned insulated windows, peaceful, quiet rest is all but guaranteed; while the bedside, entry lock control switch, and optional egress exit window behind the headboard (not pictured) offer peace of mind. Choose between the impressively spacious en suite residential-style bath or the bath-and-a-half floor plan, which offers a midsection lavatory for guests, and a private bath for you.

King Bed. 40 IP with Linen cabinets, Tempest décor









Top to bottom: Bedroom storage; Bathroom vanity; Wardrobe.





Reflecting over four decades of innovation, Tiffin's exclusive, custom-built PowerGlide Chassis demonstrates our ongoing commitment to delivering a motorhome experience that's precisely engineered for durability, reliability, performance, and control wherever your journey takes you.

## MULTIPLEX WIRING WITH DIAGNOSTICS

The PowerGlide's multiplexed electrical system, with auto-reset fuses and relays, uses less wiring and increases reliability, efficiency, and flexibility.

#### DYNAMOMETER TESTING

Our dynamometer testing simulates full power road testing, enabling us to better assess engine performance, cooling system function, and instrumentation.

## POWERGLIDE CHASSIS WARRANTY

The PowerGlide carries a
Tiffin-backed limited warranty
for three years or 50,000
miles against defects in
materials and workmanship.

## HUCK-BOLTED CONSTRUCTION

Huck Bolts are precision engineered two-piece fasteners. Huck Bolts are vibration resistant and provide direct metal to metal contact when installed.

## **Premium Paint System**

Our eight-step full-body paint system features premium grade paints sealed with three layers of superclear coat with ultraviolet protection. An additional layer of scratch-resistant plastic coating protects the front of the coach, stairwell, and entry door lock.

## **GENERATION 9**



G9 CINDERWOOD



G9 FIRE OPAL



G9 FROSTED GRANITE



G9 SMOKEY TEAL



G9 SUNLIT SAND



G9 WATERFALL



G9 WHITE MAHOGANY


NEW

Our new Generation 9 and Generation 10 premium paint schemes now give you 14 different ways to make your 2020 Allegro Bus your very own. To learn more, visit tiffinmotorhomes.com.


## **GENERATION 10**



G10 CINDERWOOD



G10 FIRE OPAL



G10 FROSTED GRANITE




G10 SMOKEY TEAL



G10 SUNLIT SAND



G10 WATERFALL



G10 WHITE MAHOGANY



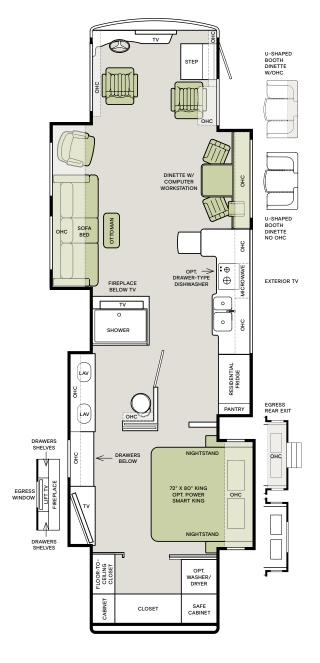
The design of every Allegro Bus floor plan must meet four essential criteria: Maximum space,
Optimal organization, Relaxation plus, and Elegant atmosphere. Tiffin's MORE Plans offer your family the most comfortable layout for life on the road.

If optional furniture combinations are selected, window locations may vary from diagram shown.

All options may not be available in every model. Because of progressive improvements and specifications, standard and optional equipment are subject to change without notice or obligation.

For a complete and up-to-date list of available options and specifications, visit tiffinmotorhomes.com.







#### Interior Décor

Make your experience on the road all your own. Express yourself by choosing the interior appointments such as cabinet finishes, flooring, and décor ensembles for every part of your motorhome. In the 2020 Allegro Bus, you'll be able to travel in style no matter where you go.

## ULTRALEATHER



GREY OWL





**CABINETS** 

STERLING<sup>2</sup>



WINDOW TREATMENT



LATTE

COUNTERTOP



LIVING ROOM



MASTER SUITE

# SILKWORM





TUSCANY SEA SALT (S)



WINTER SPRUCE (O)



GLAZED CHERRY

GLAZED CANYON CHERRY



GLAZED HONEY NATURAL CHERRY

Because of progressive improvements and specifications, standard and optional equipment are subject to change without notice or obligation. For a complete and upto-date list of available options and specifications, visit tiffinmotorhomes.com.

- <sup>1</sup> Requires Luster Sheen
- <sup>2</sup> Tempest Décor Suggested

## POSH II



WINDOW TREATMENT



BACKSPLASH



COUNTERTOP



LIVING ROOM



MASTER SUITE

## SAND CASTLE II (RALPH LAUREN)



WINDOW TREATMENT



BACKSPLASH



COUNTERTOP



LIVING ROOM



MASTER SUITE

## TEMPEST



WINDOW TREATMENT



BACKSPLASH



COUNTERTOP



LIVING ROOM



MASTER SUITE

### **Specifications**

| ENGINE  | 37 AP            | 40 AP            | 40 IP   | 45 OPP           | 45 MP            | 45 OPP           | 45 MP            |
|---|------------------|------------------|---|------------------|------------------|------------------|------------------|
|   |                  | s                | OPTION  |                  |                  |                  |                  |
|   | PowerGlic        | le® Cummins      | PowerGlide®<br>Cummins X15 605<br>HP/1950 lb Torque |                  |                  |                  |                  |
| Allison 3000 MH 6-speed Auto. Trans. w/Lock-up (Torque Converter) | s                | S                | S   | S                | S                | _                | -                |
| Allison 4000 MH 6-speed Auto. Trans. w/Lock-up (Torque Converter) | _                | _                | _   | _                | _                | 0                | 0                |
| GVWR (lb)   | 41,000           | 41,000           | 41,000  | 51,000           | 51,000           | 51,000           | 51,000           |
| GAWR Front (lb)   | 17,000           | 17,000           | 17,000  | 17,000           | 17,000           | 17,000           | 17,000           |
| GAWR Rear (lb)  | 24,000           | 24,000           | 24,000  | 23,000           | 23,000           | 23,000           | 23,000           |
| GAWR Tag Axle (lb)  | _                | -                | -   | 13,300           | 13,300           | 13,000           | 13,000           |
| GCWR (lb)   | 56,000           | 56,000           | 56,000  | 66,000           | 66,000           | 71,000           | 71,000           |
| Alternator Amps   | 210              | 210              | 210   | 210              | 210              | 280              | 280              |
| DEF Tank <sup>1</sup> (gal.)                                      | 10               | 10               | 10  | 10               | 10               | 15               | 15               |
| Basement Storage (cubic ft-app.)                                  | 180              | 229              | 229   | 257              | 257              | 237              | 237              |
| Wheel Base  | 250"             | 276"             | 276"  | 323"             | 323"             | 316"             | 316"             |
| Tire Size   | 315/80<br>R 22.5 | 315/80<br>R 22.5 | 315/80<br>R 22.5                                    | 315/80<br>R 22.5 | 315/80<br>R 22.6 | 315/80<br>R 22.5 | 315/80<br>R 22.6 |
| Hitch Rating (lb) <sup>2</sup>                                    | 15,000           | 15,000           | 15,000  | 15,000           | 15,000           | 20,000           | 20,000           |

#### AUTOMOTIVE

- \* Allison 6-speed Automatic Transmission \* Four Aluminum Wheels with Lock-up (Torque Converter)
- · Side-mounted Cooling Package
- · ABS Brakes and Two-stage Compression Engine Brake
- (Six on 45 MP and 45 OPP)
- · Air Bags: 4 on 37' and 40'; 6 on 45'
- Cruise Control
- VIP Smart Wheel
- Fog Lights
  - · Emergency Start Switch
  - · Adjustable Fuel and Brake Pedals
  - Independent Front Suspension

| WEIGHTS AND MEASURES                        | 37 AP   | 40 AP  | 40 IP  | 45 OPP | 45 MP  |
|---|---------|--------|--------|--------|--------|
| Overall Length (approximately) <sup>3</sup> | 38' 11" | 41'    | 41'    | 45'    | 45'    |
| Overall Height w/ Roof Air (max.)           | 13' 3"  | 13' 3" | 13' 3" | 13' 3" | 13' 3" |
| Interior Height                             | 83"     | 83"    | 83"    | 83"    | 83"    |
| Overall Width <sup>3</sup>                  | 101"    | 101"   | 101"   | 101"   | 101"   |
| Interior Width                              | 96"     | 96"    | 96"    | 96"    | 96"    |
| Fresh Water (gal.)                          | 100     | 100    | 100    | 100    | 100    |
| Black Water (gal.)                          | 55      | 55     | 55     | 55     | 55     |
| Grey Water (gal.)                           | 100     | 100    | 100    | 100    | 100    |
| Minimum Garage Height                       | 14'     | 14'    | 14'    | 14'    | 14'    |
| Fuel Tank (gal.) — Dual Fuel Fill           | 150     | 150    | 150    | 150    | 150    |

Because of progressive improvements and specifications, standard and optional equipment are subject to change without notice or obligation. For a complete and up-to-date list of available options and specifications, visit tiffinmotorhomes.com.

#### EXTERIOR

- · Fiberglass Front and Rear Caps
- · Dual Fuel Fills
- · Full-body Paint with Protective Film on Front Cap
- · Large Tinted One-piece Windshield
- · Heated Chrome Power Mirrors with Remote Adjustments
- · Single-motor Intermittent Wipers
- Undercoating
- Deadbolt Front Entrance Door
- · Keyless Entry Door System and Keyless Component Door Locks
- Exterior Flat Panel TV
- · Dual Pane Tinted Windows
- · Electric Door and Patio Awning
- Girard® Awnings
- · Pass-through Basement Storage

- · Lockable Swing-out Exterior Storage Doors with Gas Shocks
- · Heated Water and Holding Tank Compartments
- · Auto Generator Start
- · SeeLeveL Monitor Pad located at Dump Station
- Six House Batteries
- Custom Mud Flap
- 50 Amp Service
- Power Cord Reel 50 amp
- · Black Holding Tank Flush System
- 110 V Exterior Receptacle
- Water Filter
- · Gravity Water Fill
- · Exterior Rinse Hose with Soap Dispenser and Paper Towel Holder

- Onan® 10.0 kw Generator with Three 15 K Low Profile Roof ACs with Heat Pumps
- Docking Lights
- · Concealed Air Horn
- Digital TV Antenna
- Combination Valid Air Leveling System with HWH Hydraulic Leveling Jacks
- Luggage Compartment Lights
- Pure Sine Wave Inverter
- Prep for Winegard® TRAV'LER Satellite
- Low Profile In-motion Satellite Dish <sup>4</sup>
- Exterior Ground Effects Lighting
- Outdoor Spyder® Control System Screen
- Prep for Solar Panels
- Prep for Winegard ConnecT™

| EXTERIOR OPTIONS                              | 37 AP | 40 AP | 40 IP | 45 OPP | 45 MP |
|---|-------|-------|-------|--------|-------|
| One Storage Compartment Slide-out Tray        | 0     | 0     | 0     | 0      | 0     |
| One Power Storage Compartment Slide-out Tray  | 0     | 0     | 0     | 0      | 0     |
| Two Storage Compartment Slide-out Trays       | _     | 0     | 0     | 0      | 0     |
| Two Power Storage Compartment Slide-out Trays | _     | 0     | 0     | 0      | 0     |
| Second Girard Patio Awning                    | _     | 0     | 0     | 0      | 0     |
| Basement Freezer/Refrigerator                 | 0     | 0     | 0     | 0      | 0     |
| Roof Ladder                                   | 0     | 0     | 0     | 0      | 0     |
| Winegard ConnecT (subscription required)      | 0     | 0     | 0     | 0      | 0     |
| Three Solar Panels                            | 0     | 0     | 0     | 0      | 0     |
| Six Solar Panels                              | 0     | 0     | 0     | 0      | 0     |
| Exterior Lighting Under Slide-out             | 0     | 0     | 0     | 0      | 0     |
| Extended Cycle Batteries                      | 0     | 0     | 0     | 0      | 0     |
| Power Exterior TV Door                        | 0     | 0     | 0     | 0      | 0     |
| Power Window Awnings                          | 0     | 0     | 0     | 0      | 0     |

#### KITCHEN

- · Polished Solid Surface Countertops with Sink Covers
- Expand-an-island
- · Stainless Steel Double Bowl Sink
- 2 1/2" Deep Lighted Toe Kick
- LED Lighting Above Countertop
- · Single Lever Sink Faucet with Built-in Sprayer
- Stainless Steel Convection Microwave with Exterior Venting
- · Stainless Steel Residential Refrigerator
- · Galley Soap Dispenser
- 2-burner Induction Cooktop
- Solid Surface Cooktop Cover
- Galley Window

| KITCHEN OPTIONS           | 37 AP | 40 AP | 40 IP | 45 OPP | 45 MP |
|---------------------------|-------|-------|-------|--------|-------|
| Drawer-type Dishwasher    | 0     | 0     | 0     | 0      | 0     |
| Wolf Cooktop Upgrade      | 0     | 0     | 0     | 0      | 0     |
| Wooden Refrigerator Panel | 0     | 0     | 0     | 0      | 0     |

#### INTERIOR

- LED Lighting
- Soft Touch Vinyl Ceilings
- · Washer/Dryer Ready
- · SeeLeveL Tank Monitor
- Carbon Monoxide and Smoke Detectors
- · Central Vacuum Cleaner with VacPan
- · Multiplex Lighting System
- · Porcelain Tile Flooring Throughout Coach (Excluding Slide-outs)
- · Complete Cable Wiring Interfacing with Surround Sound and Satellite Receiver
- · Surround Sound Speakers in Ceiling
- Power Solar and Privacy Shades in Living Room
- · Energy Management System
- · In-motion Low Profile Satellite Dish with DISH Network® Receiver (subscription required)
- Extraordinaire™ AC System
- Hydronic Heating System
- 10" Spyder Control System Screen

|                | Glazed Canyon Cherry Solid Cabinet Doors and Drawer Fronts*              | _ |   |   |   |   |
|----------------|--|---|---|---|---|---|
|                |  | 0 | 0 | 0 | 0 | 0 |
|                | Glazed Cherry Wood Solid Cabinet<br>Doors and Drawer Fronts*             | 0 | 0 | 0 | 0 | 0 |
|                | Glazed Honey Natural Cherry Solid Cabinet<br>Doors and Drawer Fronts*    | 0 | 0 | 0 | 0 | 0 |
| 5              | Sterling Solid Cabinet Doors and Drawer Fronts                           | 0 | 0 | 0 | 0 | 0 |
| L              | Linen Solid Cabinet Doors and Drawer Fronts                              | 0 | 0 | 0 | 0 | 0 |
| _              | Luster Sheen Cabinet Finish<br>(Only available w/ Glazed Cabinet Option) | 0 | 0 | 0 | 0 | 0 |
| Fabric Suites* | Latte  | 0 | 0 | 0 | 0 | 0 |
| F              | Posh II  | 0 | 0 | 0 | 0 | 0 |
| S              | Sand Castle II (Ralph Lauren)  | 0 | 0 | 0 | 0 | 0 |
| T              | Tempest  | 0 | 0 | 0 | 0 | 0 |
| Ultraleathers* | Grey Owl Ultraleather  | 0 | 0 | 0 | 0 | 0 |
| S              | Silkworm Ultraleather  | 0 | 0 | 0 | 0 | 0 |
| Floor Tiles    | Tuscany Sea Salt Floor Tile  | S | S | S | S | S |
| 9              | Season Wood Winter Spruce  | 0 | 0 | 0 | 0 | 0 |
|                | Dual Zone Heated Tile Floor  | 0 | 0 | 0 | 0 | 0 |
| 8              | Stacked Washer/Dryer   | 0 | 0 | 0 | 0 | 0 |

#### BEDROOM

- Memory Foam King Mattress (72" x 80") Solid Surface Nightstand Tops
- · Bed Comforter with Throw Pillows
- Ceiling Fan
- · Blu-ray System and Satellite Receiver
- · Solar and Privacy Shades · Laundry Hamper
- Wall Safe

- USB Receptacles
- Bedroom TV (No Lift TV and No Fireplace)

| BEDROOM OPTIONS                                      | 37 AP | 40 AP | 40 IP | 45 OPP | 45 MP |
|--|-------|-------|-------|--------|-------|
| Power Smart King Bed w/ Memory Foam Mattress         | 0     | 0     | 0     | 0      | 0     |
| No Bedroom Overhead Cabinet w/ Window                | 0     | 0     | 0     | 0      | 0     |
| Bedroom Overhead Cabinet w/o Window                  | 0     | 0     | 0     | 0      | 0     |
| Bedroom Lift TV w/ Fireplace                         | 0     | 0     | 0     | 0      | 0     |
| Egress Rear Exit (Requires Bedroom Overhead Cabinet) | 0     | 0     | 0     | 0      | 0     |

#### СОСКРІТ

- Front Overhead Flat Panel TV
- 12 V Disconnect Switch
- · Driver Side Power Window
- Integrated Seatbelts
- Ultraleather Power Driver and Passenger Seats
- Color Rear Vision Monitor System with Side-view Cameras Activated by Turn Signals
- Satellite Radio (subscription required)
- In-dash Navigation System

- · Power Solar and Privacy Windshield and Cockpit Shades
- CD Player and AM/FM Stereo
- · Cupholders on Driver and Passenger Side
- · Lighted Switches
- Dual Dash Fans
- · Fire Extinguisher
- Beverage Tray
- USB Dash Receptacles

- USB Passenger Side Receptacles
- · Power Step Well Cover
- · Solid Non-opening Window on Passenger Side
- · Ultraleather Power Passenger Seat with Footrest
- Driver and Passenger Seat Lumbar Support
- · Digital Instrument Cluster
- · Phone Charging Station -Passenger Side Seating Area

| COCKPIT OPTIONS                                       | 37 AP | 40 AP | 40 IP | 45 OPP | 45 MP |
|---|-------|-------|-------|--------|-------|
| Mobileye®   | 0     | 0     | 0     | 0      | 0     |
| JBL Sound System                                      | 0     | 0     | 0     | 0      | 0     |
| Advanced Monitor (Only available w/ JBL Sound System) | 0     | 0     | 0     | 0      | 0     |

#### BATHROOM

- · Solid Surface Shower with Glass Door
- Solid Surface Vanity Top and Glass Bowls
- · Medicine Cabinet with Vanity Lights
- · Skylight and LED Light in Shower
- · Roof Vent Fan

- · Electric Flush Toilet
- · Adjustable Shelves and Vanities

| LIVING AREA/DINETTE OPTIONS   | 37 AP | 40 AP | 40 IP | 45 OPP | 45 MP |
|---|-------|-------|-------|--------|-------|
| Dinette w/ Computer Workstation on Passenger Side                     | S     | S     | S     | S      | S     |
| Ultraleather Recliner and Hide-a-Bed Sofa on Driver Side              | S     | S     | _     | _      | _     |
| Fireplace Below Midsection Flat Panel TV                              | S     | S     | _     | _      | _     |
| Ultraleather U-shaped Dinette on Passenger Side                       | 0     | 0     | 0     | 0      | 0     |
| Ultraleather Air Coil Sofa on Driver Side                             | _     | _     | S     | S      | S     |
| One Ultraleather Recliner and Lift TV on Passenger Side and Fireplace | =     | -     | 0     | 0      | 0     |
| Ultraleather DE Sofa w/ Lift TV on Passenger Side                     | _     | _     | S     | S      | S     |
| Ultraleather Air Coil Sofa w/ Lift TV on Passenger Side               | _     | _     | 0     | 0      | 0     |
| Theatre Seating on Driver Side  | _     | _     | 0     | 0      | 0     |
| Two Ultraleather Recliners on Driver Side <sup>6</sup>                | _     | _     | 0     | 0      | 0     |

\*Optional and no charge.

- 1 Diesel Exhaust Fluid (DEF) is the active component used in Selective Catalytic Reduction (SCR) engines to reduce nitrogen oxide emissions by 90% to meet EPA standards.
- <sup>2</sup> Maximum Trailer Weight is dependent on the loading and towing variables which include the GVWR, GAWR, and GCWR, as well as adequate trailer brakes.
- 3 The approximated coach width and length does not include side view mirrors.
- 4 High-definition programming is not available on a domed satellite antenna unless you subscribe to DISH Network®.
- <sup>8</sup> Cannot option Air Coil Sofa on Driver Side and Passenger Side. Cannot option Fireplace on Driver Side and Passenger Side.
- 6 Certain variations of furniture combinations will affect sleeping capacity. Certain variations will restrict walkway space.



1

YEAR'

5

YEAR" DELAMINATION LIMITED WARRANTY 10

EAR" CONSTRUCTION

YEAR COACH

 $\infty$ 

ONGOING
CUSTOMER SUPPORT

©2020 Tiffin Motorhomes, Inc. Allegro®, Allegro Breeze®, Allegro RED®, Phaeton®, Allegro Bus®, Zephyr®, Wayfarer®, Roughing It Smoothly®, Open Road®, PowerGlide®, and Pusher® are registered trademarks of Tiffin Motorhomes, Inc. All rights reserved.

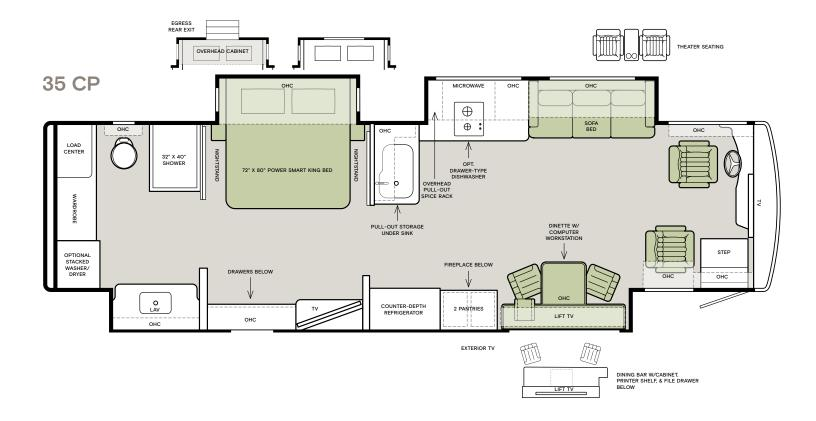
For all information concerning the limited warranty provided by Tiffin, please refer to the full written limited warranty set forth on the Tiffin website or held by our authorized dealerships. Please note, some interior furnishings not included.

\* or 12,000 miles. \* Or 50,000 miles.

# ALLEGRO BUS

Our premium compact coach with luxurious Allegro Bus style, the New 35 CP is for those who appreciate the finer things in their home away from home. On the road, this elegant coach is the perfect traveling companion, offering a quiet controlled ride, a driver's oriented cockpit, and a generous towing capacity. Off the beaten path, it becomes a haven of upscale residential living, complete with spacious interiors, high-end amenities, and exquisite design details. Many of these luxuries are Tiffin exclusives, including our handcrafted hardwood cabinetry, dual-pane insulated windows, and the powerful, Tiffin-built PowerGlide Chassis.

If optional furniture combinations are selected, window locations may vary from diagram shown. All options may not be available in every model. Because of progressive improvements and specifications, standard and optional equipment are subject to change without notice or obligation. For a complete and up-to-date list of available options and specifications, visit tiffinmotorhomes.com.



#### **Specifications**

#### GENERAL MECHANICAL

- POWERGLIDE® Chassis with Cummins
- L9 450 HP/1250 lb Torque
- GVWR: 41,000 lb
- GAWR Front: 17.000 lb
- GAWR Rear: 24,000 lb
- · GAWR-Tag Axle: NA
- GCWR: 51,000 lb
- Alternator Amps: 210
- Allison 3000 MH 6-speed Automatic Transmission with Lock-up (Torque Converter)
- Side-mounted Cooling Package
- · ABS Brakes and Two-stage Compression Engine Brake
- · Four Aluminum Wheels
- · Suspension Air Bags: 4
- Cruise Control
- VIP Smart Wheel
- Fog Lights
- · Emergency Start Switch
- · Adjustable Throttle and Brake Pedals
- Independent Front Suspension
- . Hitch Rating 1: 10,000 lb
- Fuel Tank (gallons) Dual Fuel Fill: 150
- · Overall Length (approximately 2): 37' 5"
- . Overall Height with Roof Air (maximum): 13' 3"
- Interior Height: 83"
- Overall Width<sup>2</sup>: 101"
- Interior Width: 96"
- . Minimum Garage Height: 14'
- Fresh Water (gallons): 100
- · Black Water (gallons): 55
- · Grey Water (gallons): 100
- Basement Storage (cubic feet approximately): 180
- Wheel Base: 232"
- Tire Size: 315/80R22.5
- DEF Tank 3 (gallons): 10

#### GENERAL EXTERIOR

- · Fiberglass Front and Rear Caps
- Dual Fuel Fills
- . Full-body Paint with Protective Film on Front Cap
- · Exterior Ground Effects Lighting
- · Large Tinted One-piece Windshield
- · Heated Chrome Power Mirrors with Remote Adjustments
- · Single-motor Intermittent Wipers
- Undercoating
- Deadbolt Front Entrance Door
- Keyless Entry Door System and Keyless Component Door Locks
- Exterior Flat Panel TV
- · Dual Pane Tinted Windows
- Automatic Door and Patio Awning
- Girard® Awning
- · Pass-through Basement Storage
- Lockable Swing-out Exterior Storage Doors with Gas Shocks
- Heated Water and Holding Tank Compartments
- SeeLeveL Monitor Pad Located at Dump Station
- Auto Generator Start
- Six House Batteries Custom Mud Flan
- 50 Amp Service
- · Power Cord Reel 50 Amp

- · Black Holding Tank Flush System
- 110 V Exterior Receptacle
- · Gravity Water Fill
- Water Filter
- Docking Lights
- Exterior Rinse Hose with Soap Dispenser and Paper Towel Holder
- · Concealed Air Horn
- Low Profile In-motion Satellite Dish<sup>5</sup>
- Digital TV Antenna
- · Combination Valid Air Leveling System with HWH Hydraulic Leveling Jacks
- Luggage Compartment Lights
- · Pure Sine Wave Inverter
- Onan® 10.0 kw Generator with Three Low Profile Roof ACs with Heat Pumps
- · Prep for Winegard® TRAV'LER Satellite
- · Exterior Ground Effects Lighting
- Outdoor Spyder Control System Screen
- · Prep for Solar Panel
- Prep for Winegard® ConnecT™

#### AVAILABLE OPTIONS:

- · One Storage Compartment Slide-out Tray
- · One Power Storage Compartment Slide-out Tray
- . Three or Six Solar Panels
- Roof Ladder
- · Basement Freezer/Refrigerator
- Winegard ConnecT (subscription required)
- Exterior Lighting Under Slide-out
- Extended Cycle Batteries
- Power Exterior TV Door
- · Power Window Awnings

## GENERAL INTERIOR

- LED Lighting
- Soft Touch Vinyl Ceilings
- · Washer/Dryer Ready
- . Seel evel Tank Monitor
- Carbon Monoxide and Smoke Detectors
- Central Vacuum Cleaner with VacPan
- · Multiplex Lighting System
- 10" Spyder Control System Screen
- · Porcelain Tile Flooring Throughout Coach (Excluding Slide-outs)
- Complete Cable Wiring Interfacing Satellite Receiver
- · Soundbar with Subwoofer
- · Energy Management System
- · Power Solar and Privacy Shades in Living Room
- In-motion Low Profile Satellite Dish with DISH Network® Receiver (subscription required)
- Extraordinaire™ AC System
- · Hydronic Heating System
- Solid Cabinet Doors and Drawer Fronts

#### **AVAILABLE OPTIONS:**

- Latte, Posh II, Sand Castle II, or Tempest Fabric Suites<sup>6</sup>
- Silkworm or Grey Owl Ultraleather<sup>6</sup>
- Glazed Cherry Wood<sup>6</sup>, Glazed Canyon Cherry<sup>6</sup>, Glazed Honey Natural Cherry<sup>6</sup>, Linen Cabinets<sup>7</sup>, Sterling Cabinets<sup>7</sup>
- · Stacked Washer/Dryer
- · Dual Zone Heated Tile Floor

#### DRIVER COMPARTMENT/COCKPIT

- Front Overhead Flat Panel TV
- · Cupholders on Driver and Passenger Side
- 12 V Disconnect Switch
- Driver Side Power Window
- · Integrated Seatbelts
- · Ultraleather Power Driver Seats
- Ultraleather Power Passenger Seat with Footrest
- · CD Player, AM/FM Stereo with Satellite Radio (subscription required)
- Color Rear Vision Monitor System with Side-view Cameras Activated by Turn Signals
- · Power Solar and Privacy Windshield and Cockpit Shades
- Lighted Switches
- Fire Extinguisher
- Dual Dash Fans
- · In-dash Navigation System
- USB Dash Receptacles
- USB Passenger Side Receptacles
- · Power Step Well Cover
- · Solid Non-opening Window on Passenger Side
- · Phone Charging Station on Passenger Side

## **AVAILABLE OPTIONS:**

- Mobileye® JBL Sound System
- · Advanced Monitor (Only available with JBL Sound System)

## LIVING AREA/DINETTE

- Dinette with Computer Workstation on Passenger Side
- Ultraleather Air Coil Sofa on Driver Side
- · Lift TV (Dinette Area)
- Fireplace

### AVAILABLE OPTIONS:

- · Dining Bar on Passenger Side · Theater Seating on Driver Side

## KITCHEN

- Polished Solid Surface Countertops with Sink Covers
- . Lighted Toe Kick
- · Single Lever Sink Faucet with Built-in Sprayer
- · Stainless Steel Dual Bowl Sink LED Lighting Above Countertop
- · Stainless Steel Residential Refrigerator
- Stainless Steel Convection Microwave with Exterior Venting
- 2-burner Induction Cooktop
- · Galley Soap Dispenser
- Gallev Window Solid Surface Cooktop Cover

## AVAILABLE OPTIONS:

- · Drawer-type Dishwasher
- Wolf Induction Cooktop Upgrade · Wood Refrigerator Panel

#### BEDROOM

- Power Smart King Bed (72" x 80")
- Bed Comforter with Throw Pillows
- Solid Surface Nightstand Tops
- Blu-rav™ Svstem
- Satellite Receiver
- · Solar and Privacy Shades
- Wall Safe
- USB Receptacles
- Ceiling Fan
- Laundry Hamper
- Bedroom Overhead Cabinet without Window

#### AVAILABLE OPTIONS:

- No Bedroom Overhead Cabinet with Window
- · Egress Rear Exit (Required Bedroom Overhead Cabinet)

#### BATH

- · Solid Surface Shower with Glass Door
- · Medicine Cabinet with Vanity Lights Solid Surface Vanity Top and Glass Bowl
- · Skylight and LED Light in Shower
- Roof Vent Fan · Electric Flush Toilet

- <sup>1</sup> 1 Maximum Trailer Weight is dependent on the loading and towing variables which include the GVWR, GAWR, and GCWR, as well as
- <sup>2</sup> The approximated coach width and length does not include side-view
- <sup>3</sup> Diesel Exhaust Fluid (DEF) is the active component used in Selective Catalytic Reduction (SCR) engines to reduce nitrogen oxide

All options may not be available in every model. Because of progressive improvements, specifications, standard and optional equipment are subject to change without notice or obligation.

- adequate trailer brakes.
- emissions by 90% to meet EPA standards. 4 All sidewalls are approximately 2" thick.
- <sup>6</sup> High-definition programming is not available on a domed satellite antenna unless you subscribe to DISH Network®.
- 6 Optional and no charge. Oomes with Luster Sheen Finish