TUSCANY®

You know they're going to stare. After all, it is a Tuscany[®]. From luxury to technology, this is everything you could ever want in a motorhome.

TUSCANY



TUSCA

Made to fit.




This didn't happen by accident.

You're here because it feels right. This is where you want to be, where you deserve to be. The 2020 Tuscany® from Thor Motor Coach. Built by hand as the leader in comfort, performance, and luxury to full fill the desires of those who require the best.

TUSCANY



EXTERIOR OPTIONS




CHALET



KINGSTON






OCEAN DRIVE



SHADOW MOUNTAIN

- **A** | FULL-BODY PAINT

- **D** | HEATED BASEMENT
- **E** | KEYLESS ENTRY SYSTEM
- **F** | WIDE ENTRY
- **G** | LED ACCENT LIGHTING



WATERFRONT

A striking exterior graphics design provides a jaw-dropping experience. The paint process includes alternating layers of paint with sanding in between to provide a glass-like exterior finish.

B | WHISPER QUIET AIR CONDITIONING

Specialized air conditioning system designed to provide maximum cooling. The multiple air returns help move air more efficiently, while the integration with the roof air conditioners reduces interior fan noise.

C | POWER PATIO AWNING WITH INTEGRATED LED LIGHTING

A legless, lateral arm awning is fully encased in a metal box protecting it during driving. When extended, the awning does not have legs intruding into the camp area and it has the ability to self-retract in windy situations.

The Aqua-Hot™ Hydronic Furnace & Water Heating System has individual heat exchangers in the basement to keep it toasty warm. An automatic thermostat kicks the heat on when the temperature outside dips too low.

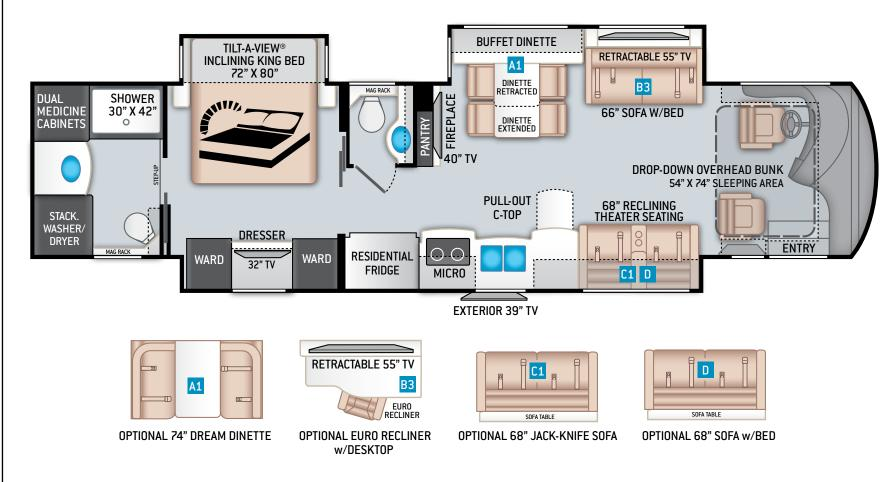
The front door and storage compartments can be locked with just a push of a button on the remote key fob. The basement doors also have a secondary switch to lock all the doors from the interior of the coach.

An extra-large entry door provides easy entry, especially when carrying large items like groceries.

A beautifully sculpted front cap is fully illuminated with LED accents, including the Tuscany nameplate and accompanying driving lights.



FLOOR PLANS

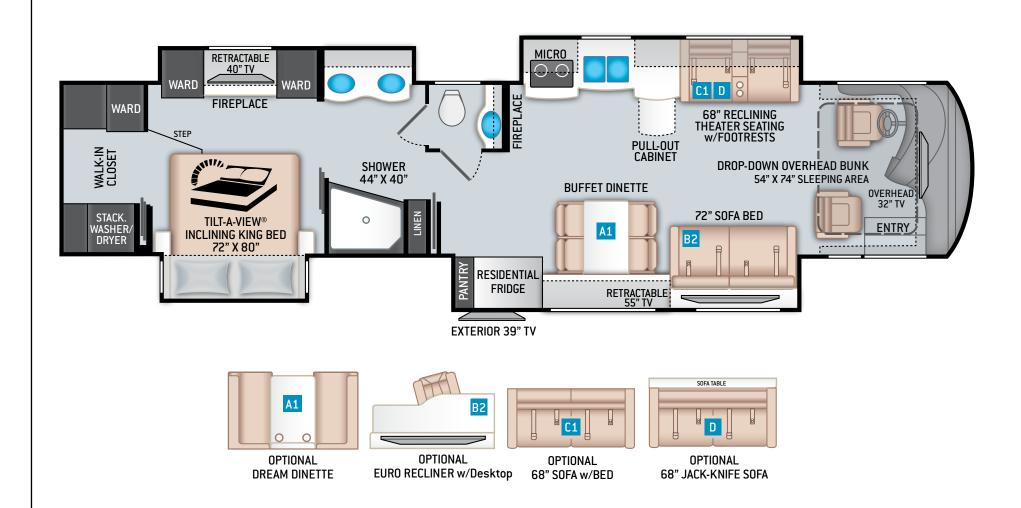


40RT

SPECIFICATIONS 40RT

CHASSIS	Freightliner XC-R
GROSS VEHICLE (GVWR)	38,600
GROSS COMBINED (GCWR)	48,600
WHEEL BASE	266"
EXTERIOR LENGTH (W/O LADDER)	41'-1"
EXTERIOR HEIGHT (W/AC)	12'-9"
EXTERIOR WIDTH (W/O MIRRORS)	101"
INTERIOR HEIGHT (LIVING AREA)	84"
AWNING SIZE	14'-19" & 19'-8"
FUEL (GAL)	150
FRESH/WASTE/GRAY WATER (GAL)	91 / 51 / 70
WATER HEATER (GAL)	Aqua Hot®
EXTERIOR STORAGE CAPACITY (CU. FT.)	215

FLOOR PLANS

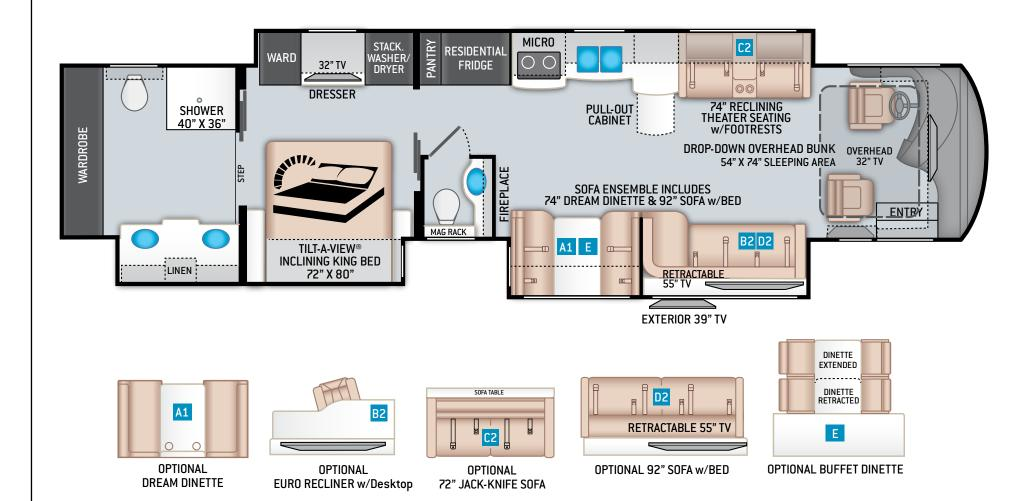


45JA

SPECIFICATIONS 45JA

CHASSIS	Freightliner XC-R
GROSS VEHICLE (GVWR)	46,000
GROSS COMBINED (GCWR)	61,000
WHEEL BASE	287"
EXTERIOR LENGTH (W/O LADDER)	44'-10"
EXTERIOR HEIGHT (W/AC)	12'-10"
EXTERIOR WIDTH (W/O MIRRORS)	101"
INTERIOR HEIGHT (LIVING AREA)	84"
AWNING SIZE	18'-6" & 19'-8"
FUEL (GAL)	150
FRESH/WASTE/GRAY WATER (GAL)	91 / 51 / 70
WATER HEATER (GAL)	Aqua Hot®
EXTERIOR STORAGE CAPACITY (CU. FT.)	260

FLOOR PLANS




45MX

SPECIFICATIONS 45MX

CHASSIS	Freightliner XC-R
GROSS VEHICLE (GVWR)	46,000
GROSS COMBINED (GCWR)	61,000
WHEEL BASE	287"
EXTERIOR LENGTH (W/O LADDER)	44'-10"
EXTERIOR HEIGHT (W/AC)	12'-10"
EXTERIOR WIDTH (W/O MIRRORS)	101"
INTERIOR HEIGHT (LIVING AREA)	84"
AWNING SIZE	18'-6" & 19'-8"
FUEL (GAL)	150
FRESH/WASTE/GRAY WATER (GAL)	91 / 51 / 70
WATER HEATER (GAL)	Aqua Hot®
EXTERIOR STORAGE CAPACITY (CU. FT.)	260

INTERIOR OPTIONS


VALANCE



EVENING MIXER







FURNITURE

FURNITURE ACCENT BEDROOM BEDSPREAD VALANCE

VIENNA SKY



STUDIO COLLECTION LUXOR







FLOORING





STUDIO COLLECTION LUXOR









TUSCANY PHOTO GALLERY

SPECIAL FEATURES



Winegard[®] ConnecT™ 2.0 4G LTE Router and WiFi Extender



Dual Girard Roof[®] Mounted Patio Awnings with Integrated LED Lighting



Cummins[®] Onan 10,000-watt Generator on Power Slide-out Tray



200-Watt Solar Charging System with Power Controller



ZF Independent Front Suspension



Power Drop-Down Hide-Away Overhead Bunk with Cotton Cloud™ Mattress



30" Wide Entry Door & Keyless Entry System



Residential Tile Shower with Teak Shower Seat and Glass Door



Gold Heat[®] Radiant In-floor Heating System



Freightliner[®] XC-R Raised Rail Chassis with Atlas Foundation™





Aqua-Hot[®] 400D Hydronic Furnace and Unlimited Water Heating System



Exterior TV on Manual Swivel with Sound Bar



FEATURED HIGHLIGHTS

CONSTRUCTION & EXTERIOR

- Freightliner[®] XC-R Raised Rail Chassis with Atlas Foundation[™]
- Side Radiator Cooling Package
- Cummins[®] ISL 8.9L Engine with 450HP & 1,250 lb.-ft. Torque
- In-Block 1,000-watt Engine Heater
- 6-Speed Allison MH-3000 Automatic Transmission
- ZF[®] Independent Front Suspension
- Full Air Front Disc & Rear Drum Anti-Lock Brakes
- Exhaust Brake (40RT)
- 2-Stage Jacobs[®] Brake (45JA & 45MX)
- Air-Ride[™] Suspension
- Sachs[®] Shock Absorbers
- 150-gallon Fuel Tank with Dual Fills
- Driver Side DEF Tank Fill (40RT)
- Dual DEF Tank Fill (45JA & 45MX)
- One-Piece Fiberglass Front & Rear Caps
- One-Piece Tinted Windshield
- Molded Fiberglass Roof
- Full-Body Paint Package with Gel-Coat Sidewalls with Invisible Front Mask Paint Protection
- Full Width Stainless Steel Stone Guard with Tuscany® Enblem
- Automatic Leveling Jacks with Touchpad Controls
- Side-Hinged Locking Compartment Doors with Electronic Locks
- Lighted Storage Compartments
- Basement Pass-Through Storage
- Easy Slide Storage Tray

- Dual Roof Mounted Power Patio Awnings with Integrated LED Lighting
- Power Entry Door Awning with Integrated LED Lighting
- Slideout Room Topper Awnings with Aluminum Covers
- Frameless Dual Pane Windows
- Patio Light on Road Side & Curbside
- 10.000-lb. Trailer Hitch with 7-pin Round Connector (40RT)
- + 15,000-lb. Trailer Hitch with 7-pin Round Connector (45JA & 45MX)

AUTOMOTIVE & COCKPIT

- 15" Touchscreen AM/FM Dash Radio with Bluetooth[®], Garmin[®] RV GPS Navigation, Back-Up Monitor and SiriusXM[®] Radio
- Chrome Heated/Power Mirrors with Integrated Side Cameras
- Push Button Start
- Primera[™] by Ultrafabrics[®] Reclining/Swivel Power Adjustable Captain's Chairs (Passenger Seat has Electric Footrest)
- Driver & Passenger Overhead Storage Cabinetry
- VIP Tilt/Telescoping Smart Wheel
- Adjustable Brake & Accelerator Pedals
- Cruise Control
- Dash Fans
- Emergency Engine Start Switch
- Air Horns
- Fog Lights
- Power Solar & Privacy Shades on Windshield
- Manual Solar & Privacy Shades on Side Windows
- Solid Surface Entry Steps & Electric Step Cover

- 315/80R 22.5" (Front) & 295/80R 22.5" (Rear) Michelin Radial Tires with Aluminum Wheels (45JA & 45MX)
- 295/80R 22.5" Michelin[®] Radial Tires with Aluminum Wheels
- Remote Entry & Compartment Door Locks
- Power Drop-Down Hide-Away Overhead
- Bunk with Cotton Cloud[™] Mattress

AUTOMOTIVE & COCKPIT OPTIONS

 Remove Power Drop-Down Hide-Away Overhead Bunk with Cotton Cloud[™] Mattress

INTERIOR

- Porcelain Tile Flooring
- GoldHeat[®] Electronic Heated Flooring
- Ceiling Ducted Whisper Air[™] Central Cooling System
- LED Lighting & Living Room Pin-Up Lights
- Decorative Ceiling Treatment with Mood Lighting
- High-Gloss Glazed Cabinetry with Solid Wood Raised Panel Cabinet Doors & Nickel Finish Hardware
- Window Solar & Privacy Shades
- Electric Fireplace with Remote Control
- Primera[™] by Ultrafabrics[®] Furniture
- Driver Side Sofa with Bed (40RT)
- Passenger Side Sofa with Bed (45JA)
- Reclining Theater Seating with Footrests
- Ensemble with Sofa & Dream Dinette Booth[®] (45MX)
- Buffet Dinette with Four (4) Chairs -Includes Two (2) Folding (40RT & 45JA)

INTERIOR OPTIONS

- Euro Recliner & Desktop

- Pasenger Side Sofa with Bed (45MX) Dream Dinette[®] Booth

KITCHEN

- Designer Tile Backsplash

BEDROOM & BATHROOM



- Driver Side Sofa with Bed Requires Euro
- Recliner with Desktop (45JA)
- Driver Side Jack-Knife Sofa (45JA & 45MX)
- Passenger Side Sofa with Bed Requires Euro Recliner,
- Desktop & Electric Fireplace Option (40RT)
- Passenger Side Jack-Knife Sofa (40RT)
- Buffet Dinette with Four (4) Chairs –
- Includes Two (2) Folding (45MX)
- Studio Collection Interior Decor Package -
- Includes: Satin Cabinetry with Nova Slab Cabinet
- Doors and Porcelain Plank Flooring
- Stainless Steel Residential French Door Refrigerator with In-Door Ice & Water Dispenser
- Recessed Electric Induction Cooktop with Countertop Covers Stainless Steel Over-the-Range Convection Microwave Oven
- Residential Fisher Paykel[®] Dishwasher Drawer
- Solid Surface Countertops & Sink Covers
- Pop-up Outlets in the Kitchen Countertops
- Large Single Bowl Stainless Steel Farmhouse Sink
- & Single Handle Faucet with Pull-Down Sprayer
- + 12-volt Attic Fan with Cover & Remote Control
- King Size Bed with Tilt-A-View[®] Inclining Bed Mechanism

- Bedspread with Throw Pillows
- Electric Fireplace with Remote Control in Bedroom (45JA)
- Ceiling Fan in Bedroom
- USB Charging Ports in Nightstands
- Porcelain Toilet
- Macerator Toilet
- Residential Tile Shower with Glass Door
- Oxvgenics[®] Shower Head
- Decorative Tile Backsplash in Bathroom
- 12-volt Attic Fan with Cover in Bathroom

ENTERTAINMENT

- Retractable 55" LED Smart HDTV in Living Area
- 40" TV in Living Area (40RT)
- 32" TV in Cockpit Overhead (45JA & 45MX)
- JBL[®] Sound Bar with Bluetooth[®]
- Sony[®] Blu-Ray DVD Player in Living Area & Bedroom
- Retractable 40" TV in Bedroom (45JA)
- 32" TV in Bedroom (40RT & 45MX)
- + Exterior 39" TV on Swivel Bracket with Bluetooth® Sound Bar
- Winegard[®] Traviler HD Satellite Dish (HD Capable with DirecTV in U.S. / Shaw Direct in Canada)
- Winegard[®] ConnecT[™] 2.0 WiFi / 4G / TV Antenna
- Cable TV & HDMI Video Distribution Ready

ELECTRICAL & PLUMBING

- Cummins Onan[®] RV QD 10000 Diesel Generator on Power Slideout
- Automatic Generator Start

- 50-amp Shoreline Power Cord & 12-volt Retractable Cord Reel
- 2800-watt Pure Sine Inverter/100-amp Converter
- Triple 15,000 BTU Low-Profile Ducted Air Conditioners with Three (3) Heat Pumps
- Condensation Drainage System
- Energy Management System
- Rapid Camp+[®] Multiplex Wiring Control System with 7" Screen & App-Enabled
- 200-watt Solar Charging System with Power Controller
- Six (6) Auxiliary House Batteries
- Battery Disconnect Switch
- Exterior GFCI Recept
- Enclosed & Heated Holding Tanks
- E-Z Flow Water Panel with Whole-House Water Filtration
- 12-volt Retractable Fresh Water Hose Reel
- 360° Siphon RV Holding Tank Vent Cap
- Black Tank Flush System
- Outside Shower
- Stackable Washer & Dryer
- Central Vacuum System with Toe-Kick Dustpan
- Agua-Hot[®] 400D Hydronic Furnace & Water Heating System

For a complete listing of available features, visit thormotorcoach.com/tuscany.



Made to fit.

IMPORTANT-PLEASE READ: This brochure reflects product design, fabrication, material, components and specifications at the date of printing, which date is disclosed below. Please visit us online at ThorMotorCoach.com or consult with your selling dealership for the latest in standards, options, specification and technical information. Photographs in the brochure may depict optional equipment or may only be available in certain floor plans. Components, appliances and the chassis may have been manufactured in a calendar year before the vehicle's designated model year. All capacities are approximate. The actual length of the vehicle may differ from that indicated in the brochure due to variances in the manufacturing processes and/or installed components. All dry weights are based on standard model features and do not include optional features or equipment. Component part and appliance manufacturers issue limited warranties covering portions of the vehicle not covered under the limited warranty we issue. Copyright Thor Motor Coach, Inc. © OH 10/01/19



thormotorcoach.com/tuscany P.O. Box 1486, Elkhart, IN 46515 Sales Department: 800.860.5658 Customer Service: 877.855.2867