

# Here's to the Next 50 Years!









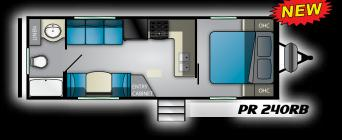


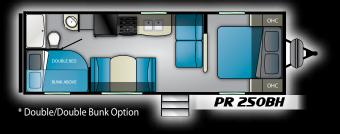


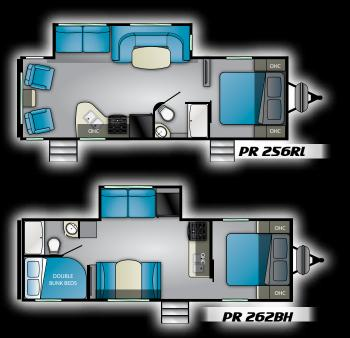


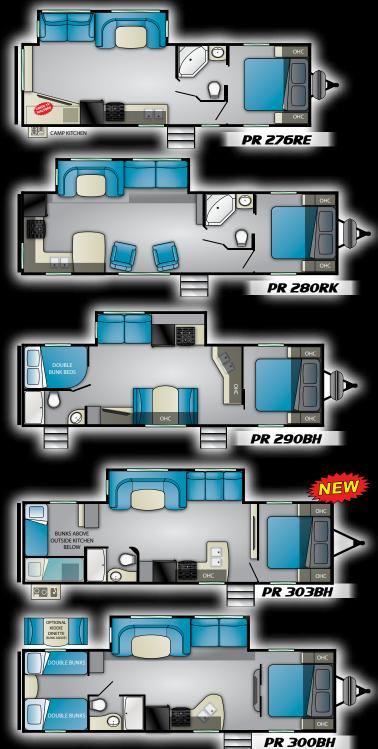


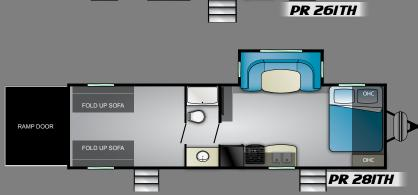






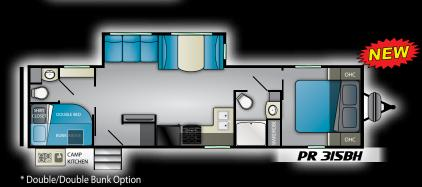








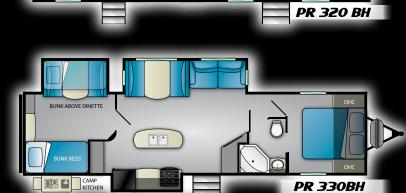
# TOYHAULERS

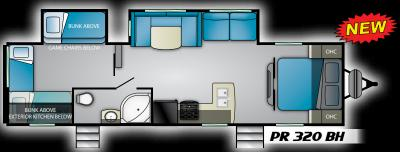




MODEL	LENGTH	DRY	нітсн	HEIGHT	TANKS
180RB	22' 11"	4,066	378	11'0"	41 <sup>F</sup> 40 <sup>G</sup> 40 <sup>B</sup>
240RB	28' 4"	5,000	610	11' 2"	41 <sup>₣</sup> 40 <sup>₲</sup> 40 <sup>₿</sup>
250BH	<b>29'</b> 1"	4,814	528	11' 2"	41 <sup>F</sup> 40 <sup>G</sup> 40 <sup>B</sup>
256RL	30' 3"	6,134	620	11' 2"	41 <sup>F</sup> 40 <sup>G</sup> 40 <sup>B</sup>
262BH	30' 9"	6,196	718	11' 2"	41 <sup>F</sup> 80 <sup>G</sup> 40 <sup>B</sup>
276RE	32' 3"	6,416	670	11' 2"	41 <sup>F</sup> 40 <sup>G</sup> 40 <sup>B</sup>
280RK	33' 3"	6,840	820	11' 2"	41 <sup>F</sup> 80 <sup>G</sup> 40 <sup>B</sup>
290BH	33' 3"	6,840	820	11' 2"	41 <sup>F</sup> 80 <sup>G</sup> 40 <sup>B</sup>
300BH	33' 11"	6,785	875	11' 2"	41 <sup>₣</sup> 40 <sup>₲</sup> 40 <sup>₿</sup>
300RL	35' 3"	7,786	838	11'4"	41 <sup>F</sup> 40 <sup>G</sup> 40 <sup>B</sup>
303BH	TBD	TBD	TBD	TBD	TBD
315BH	36' 9"	7,240	810	11'4"	41 <sup>F</sup> 40 <sup>G</sup> 80 <sup>B</sup>
320BH	36' 4"	7,980	940	11'4"	41 <sup>₣</sup> 40 <sup>₲</sup> 40 <sup>₿</sup>
330BH	37' 2"	8,984	928	11'4"	41 <sup>₣</sup> 80 <sup>₲</sup> 40 <sup>₿</sup>
261TH	30' 8"	5,254	788	11' 2"	41 <sup>₣</sup> 40 <sup>₲</sup> 40 <sup>₿</sup>
281TH	33' 4"	6,558	1,142	11'4"	41 <sup>₣</sup> 40 <sup>ҫ</sup> 40 <sup>в</sup>

Note: Length defined as tow point (Ball coupler for travel trailers / King pin for 5th wheel trailers) to rear bumper. Add 9" w/ Extended Pin Box







# Higher Standards...

#### **Construction Features**

 R-7 rated insulation sidewall, roof, floor • 5/8" floor decking bolted to frame

Roof rafters wood tapered 4-1/2" trusses

Cambered structural steel I-beam frame

· Aerodynamic radius front profile

Wall studs on 16" centers

Fully walkable roof

8' exterior width

Hurricane straps

Exterior

· Electric-powered slide room

80" interior ceiling height
2" x 3" longitudinal floor joists

· Finished pass-through storage

Deep flush floor slides

Radial tires with steel rims

LED lighted exterior speakers

Under-body accent LED light strip

LP guick disconnect for gas grill

Extra large entry grab handle

Radius tinted safety glass windows

• Rain gutters with extra long drip spouts

and E-Z Lube axles

Molded fender skirts

Screen door

access cover

- Mega battery storage for dry camping
- · Diamond plate stone guard

#### Interior

- LED interior lights throughout
- LED light strip behind fascia
- Convertible sleeper sofas •
- Cable TV hook-up with RG6 coax cabling
- AM/FM/USB/Bluetooth media player
- USB charging ports
- Inside speakers •
- TV antenna with signal booster
- Designer light over dinette
- Wood pocket door in bedroom and bunk room

#### Heat, Air, Power and Water

- Hook-up for city water
- Systems monitor panel
- 12 Volt demand water pump
- 13.500 BTU A/C
- 12 Volt electrical system
- 110 Volt 45 Amp power converter
- DSI gas and electric
  - guick recovery hot water heater
- 30 Amp power cord
- 110 Volt GFCI protected exterior receptacle
- Auto-ignition furnace with wall thermostat
- In-floor ducted heat
- H-Ducted A/C (select models)

### · Fire extinguisher

Carbon monoxide alarm

#### **Prowler Convenience Package:**

- Power stabilizer jacks (two pair)
- Power Awning w/LED Lights
- · Heated & Enclosed Underbelly
- Oven
- Black Tank Flush

#### **Options:**

- Spare tire and carrier N/A 261TH & 281TH
- Power tongue jack
- Exterior shower (hot and cold)
- Night shades in living area and bedroom
- Fold down bike rack / storage tray
- · Tri-fold sleeper sofa- select models
- HD LED TV (select models)
- Free standing dinette select models
- 15.000 BTU air conditioner in place of 13,500 BTU A/C
- 50 Amp electrical service with second A/C prep - select models
- Second 13,500 BTU A/C select models
- · Double over double bunk select models

# Visit HEARTLAND on:





Your Authorized Heartland Dealer:

## Community. Convenience. Close-to-home.

Where you purchase your recreational vehicle is ultimately your decision but Heartland urges you to consider buying at your local dealer. Dealers are part of your community, providing jobs and contributing to your local economy. These dealers are under obligation to provide warranty service for products they sell, but are not legally required to service products purchased from other dealers. At some point, you may need to return to the dealer you buy from - why not stay close to home? After all, home is where vour Heartland is!

Product information is as accurate as possible as of the date of publication of this brochure. Due to Heartland's commitment to continuous product improvement - floorplans, materials, components, features, measurements, specifications, options, etc. are subject to change at any time without notice or obligation. In certain conditions some additional equipment may be needed. Photos may show optional equipment or props used for photography purposes only.

Heartland has listed the approximate base weight of the trailer without the option equipment included. Optional equipment will impact the weight of the trailer. Please locate the weight sticker attached to the trailer you are considering for the most accurate trailer weight.

Tow Vehicle Caution: Owners of Heartland recreational vehicles are solely responsible for the selection and proper use of tow vehicles. All customers should consult with a motor vehicle manufacturer or their dealer concerning the purchase and use of suitable tow vehicles for Heartland products. Heartland disclaims any liability or damages suffered as a result of the selection, operation, use or misuse of a tow vehicle. Heartland's limited warranty does not cover damage to the recreational vehicle or the tow vehicle as a result of the selection of the tow vehicle.

Heartland Recreational Vehicles 2831 Dexter Drive • Elkhart, Indiana 46514 • 574-262-5992 www.HEARTLANDRVS.com

HEARTLANT

#### Kitchen

- Stainless steel appliances
  - Microwave oven with carousel
  - Ball bearing drawer guides
  - Stainless Steel Residential style (50/50) sink
  - Flush mount three burner cook top •
- Range hood with light and exhaust fan
- Double door refrigerator and freezer

#### Bathroom

- ABS tub/shower surround
- Bathroom power vent
- · Designer curved shower curtain

#### Bedroom

- TV hookups
- Shirt wardrobes in bedroom
- Finished under-bed storage •
- Electric outlets on both sides of the bed •

### Mirrors on wardrobe doors

- Standard Safety Equipment Propane alarm
- Break-away switch
- Dead-bolt lock on entrance door
- Dual hitch safety chains
- Smoke alarm
- Multiple egress windows •

#### 20# LP bottles with auto change over and easy Water heater bypass •