



Over 40 Years of Excellence

FROM HUMBLE BEGINNINGS, ROCKWOOD HAS EMERGED AS AN INDUSTRY LEADER IN THE MANUFACTURING OF LIGHT WEIGHT TRAVEL TRAILERS, FIFTH WHEELS AND CAMPING TRAILERS.

Located in Millersburg, IN since 1974, Rockwood has been supported by this community and the local families residing there. These families have helped provide the hundreds of workers that have brought their dedication to quality workmanship, respect for their fellow workers and a commitment to an uncompromising work ethic to make a major contribution to this company's success. Founded on the principle of providing superior value and service while remaining in tune with customer's preferences, Rockwood has become the ultimate luxury product in the light weight trailer market, proudly showcasing more innovative floor plans, appealing features and refined interior appointments than any others in its class.







231KSS

MAKING YOUR INVESTMENT GO A LONG

WAY. Rockwood takes pride in packing the most value possible into our Roo series. With a wide variety of floorplans available and built in standards, we are sure you will find a Rockwood Roo that fits your needs.





OPTIONAL WHITE EXTERIOR



STANDARD CHAMPAGNE EXTERIOR









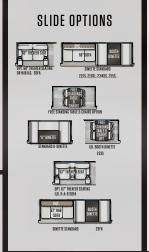












MODEL NUMBER	183	19	2188	21SSL	231KSS	2338	23FK	2358
Unloaded Vehicle Weight *	4179	4056	4985	5882	5640	5063	5528	5418
Base Dry Hitch Weight	480	448	548	480	688	708	720	725
Base Dry Axle Weight	3661	3570	4399	5264	4914	4317	4770	4655
Cargo Capacity	1581	1672	1563	1598	1208	1645	1352	1467
Length (Hitch To Bumper)	21' 2"	21'2"	22' 10"	32' 2"	24' 10"	24' 10"	24' 10"	24' 10"
Trailer Length (Open)	25' 7"	25' 7"	27' 2"	36' 4"	29' 7"	29'7"	29' 7"	29' 7"
Width	96"	96"	96"	96"	96"	96"	96"	96"
Height With A/C	125"	125"	130"	134"	130"	125"	130"	130"
Interior Height	80"	80"	80"	80"	80"	80"	80"	80"
Fresh Water Capacity	58 gal	58 gal	58 gal	58 gal	58 gal	58 gal	58 gal	58 gal
Gray Water Capacity	30gal	30gal	30gal	30gal	30gal	30gal	30 gal	30 gal
Black Water Capacity	30gal	30gal	30gal	30gal	30gal	30gal	30 gal	30 gal

The Unloaded Vehicle Weight (UVW) listed represents the weight of one trailer with that model's standard equipment including the content of specified option packages.* See back cover for further specification definitions.

ROCKWOOD ROO

MODELS	R00	
STANDARD PACKAGES	Pkg. G	
Automotive Grade Easy Latch Bunk Latch/Lock	S	
Aluminum Cage Dinette Base	S	
6 Sided Aluminum Cage Construction	S	
Vacuum Laminated 1 Piece Roof and Walls	S	
Enclosed Underbelly	S	
4 Frame Mounted Stabilizer Jacks	S	
Torsion Axle, Rubber-Ryde Suspension	S	
Nitro Filled Radial Tires	S	
Polished Alloy Wheels	S	
LED TV W/ Multi-directional Antenna	S	
WiFi Ranger WiFi Booster Sky 4	S	
Prewire for Back Up Camera and Solar	S	
Multi Zone Stereo W/ DVD/CD/AM/FM and Bluetooth Control	S	
Outside Speakers	S	
13,500 BTU Roof AC	S	
Night Shades	S	
Square Bunk Ends W/ Attached Boots & Aircraft Cable,		
Rated at 1000 lbs Capacity	S	
Double Bowl Undermount Kitchen Sink	S	
Solid Surface Kitchen Countertops	S	

MODELS	R00	
Recessed Cooktop W/ Flush Mount Cover	S	
Microwave Oven	S	
Double Door Auto Gas/Elec. Large Refrigerator	S	
Quick Recovery Water Heater w/ Interior Gas and Electric Switches	S	
Power Awning With Adjustable Rain Dump and LED Lighting	S	
Black Tank Flush	S	
Spare Tire W/ Carrier and Cover	S	
Tinted Bonded Frameless Windows	S	
Tire Pressure Monitor System [TPMS]	S	
INTERIOR FEATURES Slatewood Interior	S	
American Maple Interior	0	
Decorative Slide Out Fascia	S	
Solid Wood Cabinet Doors and Drawer Fronts	S	
Screwed and Glued Wood Cabinetry	S	
Residential Full Extension Metal Drawer Guides	S	
Engineered Mold and Mildew Resistant Floor Covering	S	
Ducted Furnace, 35,000 BTU	S	
13,500 BTU Ducted Air	S	
15,000 BTU A/C	0	

MODELS	R00	
Carbon Monoxide Detector	S	
12 Volt Power Plug Hook-up	S	
CSA [Canadian Standards]	0	
Monitor Panel Switch Station	S	
55 Amp Converter With Charger	S	
Battery Disconnect Switch	S	
Ceiling LED 12 Volt Interior Lighting	S	
Bunk Fan/Light Combination with Each Bed End	S	
Mounted 24" LCD TV	S*	
32" LCD TV 21SS, 21SSL, 23IKSS	S*	
39" LCD TV 23FK	S*	
43" LCD TV 235S	S*	
MP3 Player Hook-Up	S	
Premium Soundbar (Where applicable)	S*	
Decorative Valances	S	
Heated Theater Seating ILO Sofa (Opt. 21SS, 21SSL, 23FK		
23IKSS, 235S Only]	0*	
Deluxe Tri-Fold Sleeper Sofa (Per floorplan)	0*	
Family Dinette (Per floorplan)	S*	
Spacious King-U-Style Dinette (233S)	S*	
Free Standing Table and Chairs (Per floorplan)	0*	



MODELS	R00
Double Door Auto Gas / Elect. Refrigerator	S
3 Burner High Output Gas Range w/ Glass Stove Top Cover	S
Raised Panel Refrigerator Front	S
Gas Oven	S
Counter Top Extension (Per floorplan)	S*
Water-Pur Filtration System	S
Shower Miser Water Saver System	S
Tub Surround	S
Radius Glass Door Shower (Per floorplan)	S*
Bathroom Skylight	S
Water Heater By-Pass Kit	S
Foot Flush Toilets	S
Two Maxxair® Ventilation Fan and Vent Cover	S
Heated Mattress	S*
Fireplace [23FK and 235S]	S*
WiFi Ranger WiFi Booster Sky 4	S
EXTERIOR FEATURES	
Magnetic Compartment Door Catches	S
Fully Aluminum Frame (Floor, Sidewall, & Roof)	S
Insulation Factors R-7 Side Wall, R-12 Floor and R-14 Ceiling	S

MODELS	R00	
Radiant Foil Insulated Underbelly and Slide-out floors	S	
Radius Roofs w/ Interior Vaulted Ceilings	S	
Vinyl / Rubber Composite Roofing Membrane	S	
T V Antenna w/ Cable & Satellite Hook-Up	S	
Rear Observation Camera Prep w/ Molded Mounting Plate	S	
Roof Mount Solar Prep	S	
Ground Solar Prep	S	
Laminated Champagne Colored Fiberglass Sidewalls	S	
White Two Tone Laminated Fiberglass Sidewalls w/ Graphics Package	0	
Distinctive Black Exterior Trim	S	
Electric Slide-Out (All Slide Out Models)	S	
Lower Front Diamond Plate Panel	S	
Easy to Reach Lockable Bed Latch System	S	
Outside Griddle w/LP Hook Up	S	
Awning Slide Topper	0	
Radius Entrance/Screen Door	S	
Friction Hinge Entrance Door	S	
Large Assist Grab Handles	S	
Thermopane Windows	0	
Outside Shower	S	
Outside Antifreeze Stations	S	

MODELS	R00	
Electronically Controlled Heated Holding Tanks	0	
Black Water Flush	S	
360 Siphon Vent Cap on all black tanks	S	
Surface Coated Steel I-Beam Frame	S	
8' X 8' Front Storage Deck: 1300 LBS. Max Capacity [21SSL Only]	S*	
Fuel Station with 18 Gallon Capacity [Gasoline Only] [Opt. 21SSL Only]	0	
1/2 Sliding Storage Tray [Opt. 21SS, 21SSL]	0	
Toylok Mounted Locking System [21SSL Only]	S*	
Easy Lube Axles and Nev-R Adjust Brakes	S	
Radial Tires w/ Nitro Fill	S	
Strut assist fold out Entry Steps [183, 19, 233S, Without strut assist]	S*	
Off Road Package (Includes: 15" Off Road Tires and		
Aluminum Wheels 21SSL Only]	S*	
2" Hitch Receiver	S	
Power Tongue Jack	S	

25118

TOWING A TRAILER DOESN'T REQUIRE A TRUCK ANYMORE.

When towing size and weight are your focus, you will find that our Mini Lite models offer flexible floorplans, quality construction and more comfort and amenities than you would expect - all within the towing capacity of many SUV's and Crossover vehicles.



STANDARD CHAMPAGNE EXTERIOR

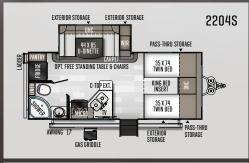








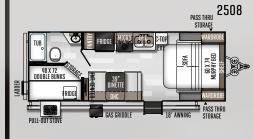


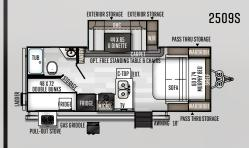




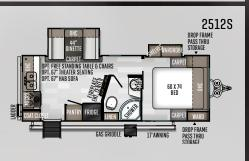
















MODEL NUMBER	21048	21098	22048	2205S	2506S	2507S	2508	25098	25118	25128
Unloaded Vehicle Weight *	4841	4171	4839	5004	5281	5471	4685	5300	5492	5327
Base Dry Hitch Weight	614	412	525	530	644	625	645	709	714	638
Base Dry Axle Weight	4168	3700	4255	4415	4510	4787	3981	4532	4719	4630
Cargo Capacity	1933	1521	1846	1686	1523	1314	1960	1569	1382	1471
Length (Hitch To Bumper)	22' 4"	22' 4"	23' 10"	23' 10"	25' 11"	25′ 11″	25' 11"	25' 11"	25' 11"	25' 11"
Width	96"	96"	96"	96"	96"	96"	96"	96"	96"	96"
Height With A/C	131"	123"	131"	131"	131"	131"	124"	131"	131"	131"
Interior Height	80"	80"	80"	80"	80"	80"	80"	80"	80"	80"
Fresh Water Capacity	58 gal	58 gal	58 gal	58 qal	58 gal	58 gal	58 gal	58 qal	58 gal	58 qal
Gray Water Capacity	30 gal	30 gal	30 gal	30 gal	60 gal	30 qal	30 gal	30 qal	60 gal	60 gal
Black Water Capacity	30 gal	30 gal	30 gal	30 gal	30 gal	30 gal	30 gal	30 gal	30 gal	30 gal

The Unloaded Vehicle Weight (UVW) listed represents the weight of one trailer with that model's standard equipment including the content of specified option packages. * See back cover for further specification definitions.

ROCKWOOD MINI NLITE

Aluminum Cage Dinette Base S Sided Aluminum Cage Construction S Vacuum Laminated 1 Piece Roof and Walls S F/8" Plywood Tongue and Groove Sub Floor S Enclosed Underbelly S Terame Mounted Stabilizer Jacks S Torsion Axle, Rubber-Ryde Suspension S Nitro Filled Radial Tires S Polished Alloy Wheels S LED TV W/ Multi-directional Antenna S Prewire for Back Up Camera and Solar Multi Zone Stereo W/ DVD/CD/AM/FM and Bluetooth Control S WIFI Ranger WIFI Booster Sky 4 S Dutside Speakers S Maxxair® Ventilation Fan and Vent Cover S Tire Pressure Monitoring System [TPMS] S Solid Surface Kitchen Countertops	MODELS	MINI	
6 Sided Aluminum Cage Construction S Vacuum Laminated 1 Piece Roof and Walls S S/B* Plywood Tongue and Groove Sub Floor S Enclosed Underbelly S Hrame Mounted Stabilizer Jacks S Torsion Axle, Rubber-Ryde Suspension S Nitro Filled Radial Tires S Polished Alloy Wheels S LED TV W/ Multi-directional Antenna S Prewire for Back Up Camera and Solar Multi Zone Stereo W/ DVD/CD/AM/FM and Bluetooth Control S WIFI Ranger WIFI Booster Sky 4 S Dutside Speakers S Maxxair® Ventilation Fan and Vent Cover S Tire Pressure Monitoring System [TPMS] S Solid Surface Kitchen Countertops S Solid Surface Kitchen Countertops	STANDARD PACKAGES	Pkg. D	
Vacuum Laminated 1 Piece Roof and Walls S S/8" Plywood Tongue and Groove Sub Floor S Enclosed Underbelly S 4 Frame Mounted Stabilizer Jacks Forsion Axle, Rubber-Ryde Suspension S Nitro Filled Radial Tires S Polished Alloy Wheels S LED TV W/ Multi-directional Antenna S Prewire for Back Up Camera and Solar S Multi Zone Stereo W/ DVD/CD/AM/FM and Bluetooth Control S WIFI Ranger WIFI Booster Sky 4 S Dutside Speakers S Maxxair® Ventilation Fan and Vent Cover S Tire Pressure Monitoring System (TPMS) S Night Shades S Solid Surface Kitchen Countertops S	Aluminum Cage Dinette Base	S	
5/8" Plywood Tongue and Groove Sub Floor Enclosed Underbelly S 4 Frame Mounted Stabilizer Jacks S Torsion Axle, Rubber-Ryde Suspension S Nitro Filled Radial Tires S Polished Alloy Wheels S LED TV W/ Multi-directional Antenna S Prewire for Back Up Camera and Solar Multi Zone Stereo W/ DVD/CD/AM/FM and Bluetooth Control S WIFI Ranger WIFI Booster Sky 4 S Dutside Speakers S Maxxair® Ventilation Fan and Vent Cover S Tire Pressure Monitoring System [TPMS] S Night Shades S Double Bowl Undermount Kitchen Sink S Solid Surface Kitchen Countertops	6 Sided Aluminum Cage Construction	S	
Enclosed Underbelly 4 Frame Mounted Stabilizer Jacks 5 Torsion Axle, Rubber-Ryde Suspension S Nitro Filled Radial Tires S Polished Alloy Wheels LED TV W/ Multi-directional Antenna S Prewire for Back Up Camera and Solar Multi Zone Stereo W/ DVD/CD/AM/FM and Bluetooth Control S WIFI Ranger WIFI Booster Sky 4 S Outside Speakers S Maxxair® Ventilation Fan and Vent Cover S Tire Pressure Monitoring System (TPMS) S Night Shades S Double Bowl Undermount Kitchen Sink S Solid Surface Kitchen Countertops	Vacuum Laminated 1 Piece Roof and Walls	S	
4 Frame Mounted Stabilizer Jacks S Torsion Axle, Rubber-Ryde Suspension S Nitro Filled Radial Tires S Polished Alloy Wheels S LED TV W/ Multi-directional Antenna S Prewire for Back Up Camera and Solar Multi Zone Stereo W/ DVD/CD/AM/FM and Bluetooth Control S WIFI Ranger WIFI Booster Sky 4 S Outside Speakers S Maxxair® Ventilation Fan and Vent Cover S Tire Pressure Monitoring System [TPMS] S Night Shades S Double Bowl Undermount Kitchen Sink S Solid Surface Kitchen Countertops	5/8" Plywood Tongue and Groove Sub Floor	S	
Torsion Axle, Rubber-Ryde Suspension S Nitro Filled Radial Tires S Polished Alloy Wheels S LED TV W/ Multi-directional Antenna S Prewire for Back Up Camera and Solar S Multi Zone Stereo W/ DVD/CD/AM/FM and Bluetooth Control S WIFI Ranger WIFI Booster Sky 4 S Dutside Speakers S Maxxair® Ventilation Fan and Vent Cover S Tire Pressure Monitoring System (TPMS) S Night Shades S Double Bowl Undermount Kitchen Sink S Solid Surface Kitchen Countertops	Enclosed Underbelly	S	
Nitro Filled Radial Tires S Polished Alloy Wheels S LED TV W/ Multi-directional Antenna S Prewire for Back Up Camera and Solar Multi Zone Stereo W/ DVD/CD/AM/FM and Bluetooth Control S WIFI Ranger WIFI Booster Sky 4 S Outside Speakers S Maxxair® Ventilation Fan and Vent Cover S Tire Pressure Monitoring System [TPMS] S Night Shades S Double Bowl Undermount Kitchen Sink S Solid Surface Kitchen Countertops	4 Frame Mounted Stabilizer Jacks	S	
Polished Alloy Wheels S LED TV W/ Multi-directional Antenna S Prewire for Back Up Camera and Solar S Multi Zone Stereo W/ DVD/CD/AM/FM and Bluetooth Control S WIFI Ranger WIFI Booster Sky 4 S Outside Speakers S Maxxair® Ventilation Fan and Vent Cover S Tire Pressure Monitoring System (TPMS) S Night Shades S Double Bowl Undermount Kitchen Sink S Solid Surface Kitchen Countertops	Torsion Axle, Rubber-Ryde Suspension	S	
LED TV W/ Multi-directional Antenna S Prewire for Back Up Camera and Solar S Multi Zone Stereo W/ DVD/CD/AM/FM and Bluetooth Control S MIFI Ranger WIFI Booster Sky 4 S Dutside Speakers S Maxxair® Ventilation Fan and Vent Cover S Tire Pressure Monitoring System (TPMS) S Double Bowl Undermount Kitchen Sink S Solid Surface Kitchen Countertops	Nitro Filled Radial Tires	S	
Prewire for Back Up Camera and Solar Multi Zone Stereo W/ DVD/CD/AM/FM and Bluetooth Control S WIFI Ranger WIFI Booster Sky 4 S Dutside Speakers S Maxxair® Ventilation Fan and Vent Cover S Tire Pressure Monitoring System [TPMS] S Night Shades S Double Bowl Undermount Kitchen Sink S Solid Surface Kitchen Countertops	Polished Alloy Wheels	S	
Multi Zone Stereo W/ DVD/CD/AM/FM and Bluetooth Control S WIFI Ranger WIFI Booster Sky 4 S Dutside Speakers S Maxxair® Ventilation Fan and Vent Cover S Tire Pressure Monitoring System [TPMS] S Night Shades S Double Bowl Undermount Kitchen Sink S Solid Surface Kitchen Countertops	LED TV W/ Multi-directional Antenna	S	
MIFI Ranger WIFI Booster Sky 4 S Outside Speakers S Maxxair® Ventilation Fan and Vent Cover S Tire Pressure Monitoring System [TPMS] S Night Shades S Double Bowl Undermount Kitchen Sink S Solid Surface Kitchen Countertops	Prewire for Back Up Camera and Solar	S	
Outside Speakers Maxxair® Ventilation Fan and Vent Cover S Tire Pressure Monitoring System [TPMS] S Night Shades S Double Bowl Undermount Kitchen Sink S Solid Surface Kitchen Countertops	Multi Zone Stereo W/ DVD/CD/AM/FM and Bluetooth Control	S	
Maxxair® Ventilation Fan and Vent Cover S Tire Pressure Monitoring System [TPMS] S Night Shades S Double Bowl Undermount Kitchen Sink S Solid Surface Kitchen Countertops S	WIFI Ranger WIFI Booster Sky 4	S	
Tire Pressure Monitoring System [TPMS] S Night Shades S Double Bowl Undermount Kitchen Sink S Solid Surface Kitchen Countertops S	Outside Speakers	S	
Night Shades S Double Bowl Undermount Kitchen Sink S Solid Surface Kitchen Countertops S	Maxxair® Ventilation Fan and Vent Cover	S	
Double Bowl Undermount Kitchen Sink S Solid Surface Kitchen Countertops S	Tire Pressure Monitoring System [TPMS]	S	
Solid Surface Kitchen Countertops S	Night Shades	S	
· · · · · · · · · · · · · · · · · · ·	Double Bowl Undermount Kitchen Sink	S	
Dollar Daaring Drawar Cuidae	Solid Surface Kitchen Countertops	S	
Ruller Dearling Drawer buldes	Roller Bearing Drawer Guides	S	

MODELS	MINI	
Recessed Cooktop W/ Flush Mount Cover	S	
Microwave Oven	S	
Double Door Auto Gas/Elec. Large Refrigerator	S	
Quick Recovery Water Heater w/ Interior Gas and Electric Switches	S	
Fold In Steps. Double or Triple Entry Step Per Flooplan	S	
Black Tank Flush	S	
Spare Tire W/ Carrier and Cover	S	
Tinted Bonded Frameless Windows	S	
Outside Griddle cook top	S	
Automotive Front Windshield	S	
INTERIOR FEATURES & OPTIONS Slatewood Interior	S	
American Maple Interior	0	
Decorative Slide Out Fascia	S	
Screwed and Glued Wood Cabinetry	S	
Hardwood Cabinet Doors and Drawer Fronts	S	
Residential Full Extension Metal Drawer Guides	S	
Engineered Mold and Mildew Resistant Floor Covering	S	
Ducted Furnace (20K BTU on 21' & 35K BTU on Trailers over 21')	S	
13,500 BTU Ducted Air	S	

MODELS	MINI	
15,000 BTU A/C	0	
Carbon Monoxide Detector	S	
12 Volt Power Plug Hook-up	S	
CSA Standards (Canadian Standards)	0	
Monitor Panel Switch Station	S	
55 Amp Converter With Charger	S	
Battery Disconnect Switch	S	
Recessed Ceiling LED 12 Volt Interior Lighting	S	
Mounted 24" LCD TV	S*	
Bedroom Mounted 24" LCD TV, 2506S, 2511S, 2512S Only]	0*	
Mounted 32" LCD TV, 2104S, 2204S, 2205S, 2506S, 2507S, 2508,		
2509S, 2511S, 2512S	S*	
Digital AM/FM/CD/DVD w/ Remote	S	
MP3 Player Hook-Up	S	
Premium Soundbar (Where applicable)	S*	
Decorative Valances	S	
Heated Theater Seating w/USB Ports Std, 2511S	S*	
Heated Theater Seating w/USB Ports ILO Dinette [Opt. 2205S, 2506S, 2512S]	0*	
Deluxe Tri-Fold Sleeper Sofa (Per floorplan)	0*	
Family Dinette (Per floorplan)	S*	
Spacious King-U-Style Dinette (Std. 2104S, 2204S, 2506S, 2507S, 2509S)	S*	

STANDARDS & OPTIONS ARE SUBJECT TO CHANGE.



MODELS	MINI	
Free Standing High Pressure Laminated Table	S*	
Free Standing Table and Chairs (Per floorplan)	0*	
Double Door Auto Gas / Elect. Refrigerator	S	
Shaker Style Refrigerator Panel on Slatewood,		
Raised Panel Refrigerator Front	S	
3 Burner High Output Gas Range w/ Glass Stove Top Cover	S	
Gas Oven	S	
Under Mount Double Bowl Kitchen Sink w/ Sink Cover	S	
Counter Top Extension (Per floorplan)	S*	
Water-Pur Filtration System	S	
Shower Miser Water Saver	S	
Tub Surround	S	
Radius Glass Door Shower (Per floorplan)	S*	
Night Shades	S	
Bathroom Skylight	S	
110 DSI Gas/Electric Six Gallon "Quick Recovery" Water Heater w/ By-Pass Ki	it S	
Foot Flush Toilets	S	
Extra Maxxair® Ventilation Fan and Vent Cover	0	
Murphy Bed w/ Under Sofa Storage System and Outside Access		
for Unmatched Floor Plan Flexibility (Per floorplan)	S	
Heated Mattress	S	

MODELS	MINI	
Fireplace [2205S, 2506S, 2511S, 2512S]	S	
Roof Mount Solar Prep	0	
Ground Solar Prep	S	
EXTERIOR FEATURES & OPTIONS		
Magnetic Compartment Door Catches	S	
Fully Aluminum Frame (Floor, Sidewall, & Roof)	S	
Insulation Factors R-7 Side Wall, R-12 Floor and R-14 Ceiling	S	
Radiant Foil Insulated Underbelly, Fronts and Slide-out Floors	S	
Radius Roofs w/ Interior Vaulted Ceilings	S	
Vinyl / Rubber Composite Roofing Membrane	S	
T V Antenna w/ Cable & Satellite Hook-Up	S	
Rear Observation Camera Prep w/ Molded Mounting Plate	S	
Rear Ladder	S	
Laminated Champagne Colored Fiberglass Sidewalls	S	
White Two Tone Laminated Fiberglass Sidewalls w/ Graphics Package	0	
Distinctive Black Exterior Trim	S	
Electric Slide-Out (All Slide Out Models)	S	
Lower Front Diamond Plate Panel	S	
Bike Rack Ladder Attachment	0	
Tongue Mount Bike Rack	0	

_	- 4	
MODELS	MINI	
Power Awning With Adjustable Rain Dump and LED Lighting	S	
Awning Slide Topper	0	
Entrance/Screen Door	S	
Friction Hinge Entrance Door	S	
Large Assist Grab Handles	S	
Radius Corner Exterior Door	S	
Thermopane Windows	0	
Outside Griddle Prep	S	
Two-30 Lb Gas Bottles	S	
Molded Bottle Cover	S	
Surface Coated Steel I-Beam Frame	S	
Power Tongue Jack	S	
2" Hitch Receiver	S	
Easy Lube Axles and Nev-R Adjust Brakes	S	
Radial Tires w/ Nitro Fill	S	
Outside Shower	S	
Outside Antifreeze Stations	S	
360 Siphon Vent Cap on all black tanks	S	
Black Water Flush	S	

S = STANDARD, **O** = OPTIONAL, -- NOT AVAILABLE, * = SELECTED MODELS

ULTRA

2608BS

YOU WILL LOVE WHAT YOU FIND IN OUR FLOOR

PLANS. Our trailers are packed full of quality features in order to bring to you one of the best values in the light weight market. There are spacious flush floor slides, comfortable stylish sofas and wide dinettes with easily adjustable legs. Our Ultra Lite series offers lots of room and amenities while still being a 1/2 ton towable Travel Trailer.





STANDARD CHAMPAGNE EXTERIOR



















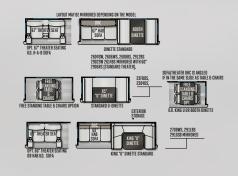








SLIDE OPTIONS



MODEL NUMBER	2304DS	2604SW	2606WS	2608BS	2612WS	2614BS	2706WS	2902SW	2906RS	2910SB	2911BS	2912BS
Unloaded Vehicle Weight*	5654	6779	6158	6608	6229	6988	6740	7610	7981	7854	7605	7854
Base Dry Hitch Weight	690	950	908	796	738	796	844	920	900	810	1038	952
Base Dry Axle Weight	4905	5770	5191	5753	5432	6133	5837	6631	7022	6985	6508	6843
Cargo Capacity	2036	2171	1790	2188	2509	1808	2104	2110	1719	1756	2233	1898
Length (Hitch to Bumper)	25'3"	29' 9"	29' 9"	29' 11"	29' 9"	29'11"	32'10"	35' 2"	35' 2"	35' 2"	35' 2"	35' 2"
Width	96"	96"	96"	96"	96"	96"	96"	96"	96"	96"	96"	96"
Height (w/ AC)	134"	134"	134"	134"	134"	134"	134"	134"	134"	134"	134"	134"
Fresh Water Capacity	60 gal	60 gal	60 gal	60 gal	60 gal	60 gal	60 gal	60 gal	60 gal	60 gal	60 gal	60 gal
Gray Water Capacity	45 gal	45 gal	90 gal	90 gal	45 gal	90 gal	90 gal	90 gal	45 gal	45 gal	45 gal	90 gal
Black Water Capacity	45 gal	45 gal	45 gal	45 gal	45 gal	45 gal	45 gal	45 gal	45 gal	90 gal	45 gal	45 aal

The Unloaded Vehicle Weight (UVW) listed represents the weight of one trailer with that model's standard equipment including the content of specified option packages.

^{*} See back cover for further specification definitions.

ROCKWOOD ULTRA LITE

MODELS	ULTRA
STANDARD PACKAGES INCLUDE:	PKG. F
Aluminum Bed and Dinette Base	S
6 Sided Aluminum Cage Construction	S
Vacuum Laminated 1 Piece Roof and Walls	S
Enclosed Underbelly	S
Power Awning w/ Adjustable Rain Dump and LED Light Strip	S
Torsion Axle, Rubber-Ryde Suspension	S
Nitro Filled Radial Tires	S
Polished Alloy Wheels	S
LED TV w/ Multi-directional Antenna	S
Wifi Ranger Wifi Booster Sky 4	S
Multi Zone Stereo w/ DVD/CD/AM/FM / MP3 Player Hook Up	
and Bluetooth Control	S
Slam Latch Baggage Doors	S
Magnetic Door Holds	S
Outside Speakers	S
Tre Pressure Monitoring System [TPMS]	S
Under Mount Double Bowl Kitchen Sink w/ Residential Style Faucet	S
Solid Surface Kitchen Countertops	S
Recessed 3 Burner Cooktop and Large Oven w/ Flush Mount Cover	S
Roller Bearing Drawer Guides	S

MODELS	ULTRA	
Microwave Oven	S	
Double Door Auto Gas/Elec. Large Refrigerator	S	
Serta Memory Foam Mattress	S	
Quick Recovery Auto Ignition Gas/Electric Water Heater	S	
Shower Miser Water Saver System	S	
Black Tank Flush	S	
360 Siphon Black Water Vent	S	
Spare Tire Carrier and Cover	S	
Outside Griddle w/LP Hook up	S	
Tinted Bonded Frameless Windows	S	
Automotive Windshield	S	
Rear Observation Camera Prep w/ Molded Mounting Plate	S	
Strut Assist Fold In Step	S	
Radiant Foil Insulated Underbelly, Fronts and Slide-out Floors	S	
INTERIOR FEATURES		
Slatewood Interior	S	
American Maple Interior	0	
Screwed and Glued Wood Cabinetry	S	
Residential Full Extension Metal Drawer Guides	S	
Hardwood Cabinet Doors and Drawer Fronts	S	

MODELS	ULTRA	
Decorative Slide Out Fascia	S	
Engineered Mold and Mildew Resistant Floor Covering	S	
Bedroom Carpet (N/A 2304DS)	0	
35K BTU Ducted Furnace	S	
50 Amp Service w/ 2nd A/C Prep [N/A 2304DS]	S*	
13,500 BTU Ducted Roof A/C	S	
15,000 BTU A/C	0	
2nd Roof A/C w/ Chill Chaser Heat Strip and 50 Amp Service		
and Digital Dual Thermostat Control [NA2304DS]	0*	
Fireplace [Std. 2604SW, 2608BS, 2614BS, 2902WS, 2906RS]	S*	
Carbon Monoxide Detector	S	
12 Volt Power Plug Hook-up	S	
CSA [Cadanian Coding]	0	
Monitor Panel Switch Station	S	
55 Amp Converter With Charger	S	
Battery Disconnect Switch	S	
Ground Solar Panel Prep	S	
Roof Mount Solar Prep	0	
Ceiling LED 12 Volt Interior Lighting	S	
Bedroom Mounted 24" LCD TV [NA 2304DS]	0*	
LCD TV w/ Premium Soundbar	S	

STANDARDS & OPTIONS ARE SUBJECT TO CHANGE.



MODELS	ULTRA
Designer Valances	S
Day/Night Shades	S
Swivel Rocker Chair (Per Floor Plan)	S*
Swivel Rocker Recliners ILO Chaise Lounge (Opt. 2902SW)	0*
Heated Theatre Seating w/ Cup Holders and Removable Tables	
(Per Floorplan)	S*/ O*
Deluxe Tri-Fold Sleeper Sofa (Per Floor Plan)	S*
Spacious King-U-Style Dinette (Std. 2304DS, 2706WS,	
2910SB, 2911BS]	S*
Free Standing High Pressure Laminated Table with Swing Level Legs	S*
Free Standing Table and Chairs	0*
Decorative Wood Refrigerator Panels	S*
Residential Sink Cover	S
Counter Top Extension (Per Floor Plan)	S*
Water-Pur Filtration System	S
Radius Glass Door Shower	S*
Large Shower w/ Sliding Glass Door [Std. 2606WS, 2706WS, 2911BS]	S*
Bathroom Skylight	S
Water Heater By-Pass Kit	S
Foot Flush Toilets	S
Maxxair® Ventilation Fan and Vent Cover, Bathroom	S

MODELS	ULTRA	
Extra Maxxair® Ventilation Fan and Vent Cover	0	
Murphy Bed w/ Under Sofa Storage System and Outside Access		
for Unmatched Floor Plan Flexibility (Std. 2304DS)	S*	
EXTERIOR FEATURES		
Fully Aluminum Frame (Floor, Sidewall, & Roof)	S	
Insulation Factors R-7 Side Wall, R-12 Floor and R-14 Ceiling	S	
Radius Roofs w/ Interior Vaulted Ceilings	S	
Vinyl / Rubber Composite Roofing Membrane	S	
Laminated Champagne Colored Fiberglass Sidewalls	S	
Laminated White / two toned Fiberglass Sidewalls	0	
Electric Slide-Out (All Slide Out Models)	S	
Decorative Frame Skirting	S	
T V Antenna w/ Cable & Satellite Hook-Up	S	
Rear Ladder	S	
Bike Rack Ladder Attachment	0	
Tongue Mount Bike Rack	0	
Awning Slide Topper	0	
30" Primary Entrance/Screen Door	S	
Friction Hinge Entrance Door	S	
Large Assist Grab Handles	S	

MODELS	ULTRA
Lighted Entry Step and Scare Light	S
Thermopane Windows	0
Large Dinette Picture Window	S*
Outside Shower	S
1/2 Sliding Storage Tray (N/A 2304DS, 2604SW)	0*
Outside Antifreeze Stations	S
Electronically Controlled Heated Holding Tanks	S
Two-30 Lb Gas Bottles	S
Molded Bottle Cover	S
Surface Coated Steel I-Beam Frame	S
Power Tongue Jack	S
Power Stabilizer Jacks	0
2" Hitch Receiver	S
Easy Lube Axles and Nev-R Adjust Brakes	S

S = STANDARD, **O** = OPTIONAL, -- NOT AVAILABLE, * = SELECTED MODELS

SIGNATUR

BY ROCKWOOD

8335SB

THE FLOOR PLAN YOU WANT IN THE SIZE YOU

NEED. We have custom designed our trailers with the best in style and amenities while keeping your towing needs in mind. Quality craftsmanship and attention to detail have been put into our Signature trailers, all with you in mind. The fully equipped kitchens with comfortable dinettes and distinctive, spacious interiors are just a couple notable features.





STANDARD CHAMPAGNE EXTERIOR

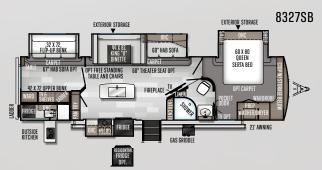


OPTIONAL WHITE EXTERIOR



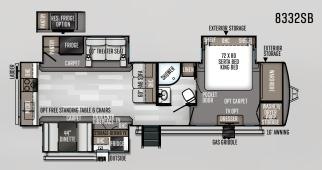
















SIGNATURE

MODEL NUMBER	8324SB	8326BH	8327SB	8328SB	8329SB	8332SB	8335SB
Unloaded Vehicle Weight*	9254	9403	9387	9445	8839	9444	8327
Base Dry Hitch Weight	1115	1033	1314	1258	1130	1130	1057
Base Dry Axle Weight	8080	8311	8014	8128	7650	8255	7211
Cargo Carrying Capacity	1861	1630	1927	1813	2291	1686	2730
Length - (Bumper To Hitch Front)	36' 8"	36' 8"	36' 8"	36' 8"	36' 8"	36' 8"	36' 8"
Width	96"	96"	96"	96"	96"	96"	96"
Height W/ A/C	139"	139"	139"	139"	139"	139"	139"
Interior Height	83"	83"	83"	83"	83"	83"	83"
Fresh Water Capacity	60 gal	60 gal	60 gal	60 gal	60 gal	60 gal	60 gal
Gray Water Capacity	110 gal	98 gal	138 gal	128 gal	70 gal	100 gal	120 gal
Black Water Capacity	40 gal	40 gal	40 gal	40 gal	40 gal	40 gal	40 gal

The Unloaded Vehicle Weight (UVW) listed represents the weight of one trailer with that model's standard equipment including the content of specified option packages. * See back cover for further specification definitions.

SIGNATURE BY ROCKWOOD

MODELS	SIG
STANDARD PACKAGES INCLUDE:	PKG. B
High Gloss Front Cap	S
Automotive Windshield (NA 8328SB, 8332SB)	S*
Fiberglass Exterior with Glossy Finish	S
Aluminum Bed and Dinette Base	S
6 Sided Aluminum Cage Construction	S
Vacuum Laminated 1 Piece Roof and Walls	S
Tinted Bonded Frameless Windows	S
Power Awning w/ Adjustable Rain Dump and LED Light Strip	S
Enclosed Underbelly	S
13,500 BTU Ducted A/C with 50 AMP Service and Prepped for 2nd AC	S
Upgraded 22" Gas Oven	S
Microwave Oven	S
Recessed Cooktop and Oven w/ Flush Mount Cover	S
Hidden Hinge Cabinet Doors	S
Residential Full Extension Metal Soft Close Drawer Guides	S
Extra Large Double Door 2 Way Refrigerator	S
Solid Surface Kitchen Countertops	S
Kitchen Backsplash	S
Flush Mount Stainless Steel Sinks With "High Rise" Lift-Off	S
6 Gallon Quick Recovery Auto Ignition Gas/Electric Water Heater	S
Shower Miser Water Saver System	S
360 Siphon Vent Cap on Black Tanks	S
Serta Memory Foam Mattress Upgrade	S
Outside Speakers	S

MODELS	SIG	
LCD TV With Upgraded Sound Bar Speaker System and		
Multi-directional Antenna	S	
Multi Zone Stereo w/ DVD/CD/Blue Ray/ AM/FM and Bluetooth Control	S	
Touch Button Control Panel w/ App Control	S	
Thermostatically Controlled Heated Holding Tanks	S	
Torsion Axle, Rubber-Ryde Suspension	S	
Polished Alloy Wheels	S	
Spare Tire Carrier & Cover	S	
Nitro Filled Tires	S	
Slam Latch Baggage Doors and Magnetic Door Holds	S	
Rear Observation Camera Prep w/ Molded Mounting Plate	S	
Solar Panel Prep	S	
Rear Ladder	S	
Black Tank Flush	S	
Outside Griddle W/ LP Gas Hook up	S	
Radiant Foil Insulated Underbelly, Fronts and Slide-out Floors	S	
Tire Pressure Monitoring System (TPMS)	S	
INTERIOR FEATURES		
Slatewood Interior	S	
American Maple Interior	0	
Decorative Slide Out Fascia	S	
Decorative Cove Trim Along Ceiling and Overhead Cabinets	S	
Screwed and Glued Cabinetry	S	
Solid Wood and Raised Panel Doors and Drawers	S	

MODELS	SIG	
Upgraded Cabinetry Hardware	S	
Engineered Mold and Mildew Resistant Floor Covering	S	
Bedroom Carpet	0	
35K BTU Ducted Furnace	S	
15,000 BTU Ducted Roof Air	0	
2nd AC in Bedroom with Digital Dual Control Thermostat	0	
Fireplace [8324SB, 8328SB, 8329SB, 8332SB, 8334MB, 8335SB Only]	S*	
Carbon Monoxide Detector	S	
12 Volt Power Plug With USB Charging Port	S	
CSA (Canadian Standards)	0	
Battery Disconnect Switch	S	
55 Amp Converter With Charger	S	
LED 12 Volt Interior Lighting	S	
Ceiling LED 12 Volt Interior Lighting w/ Multiple Switches	S	
Interior Floor Light by Entrance Door	S	
Digital AM/FM/DVD w/ "Bluetooth" Technology	S	
MP3 Player Hook-Up	S	
LCD Bedroom TV STD.[Std. 8326BH]	S*	
LCD Bedroom TV Optional [8324SB, 8327SB, 8328SB, 8329SB,		
8332SB, 8334MB, 8335SB]	0*	
LCD Mounted TV and Entertainment center in Bunk Room		
[Opt. 8326BH, 8334MB NA. 8327SB]	0*	
Tri Fold Bunk Room Sofa (Required Option: 8326BH, 8334MB		
Opt. 8327SB]	0*	
Push Back Recliner [Std. 8329SB]	S*	

STANDARDS & OPTIONS ARE SUBJECT TO CHANGE.



MODELS	SIG
Lazy Boy Swivel Recliner Option: ILO Standard Pushback	
Recliner (8329SB)	0*
Lazy Boy Swivel Recliner ILO Theater Seating [8328SB, 8332SB]	0*
Theatre Seating Available ILO Standard Recliner or HAB sofa	
[Per floorplan, NA 8329SB, 8335SB]	S*/0*
Day/Night Shades	S
Deluxe Interior Window Treatment	S
Day/Night Roller Shades	0
Family Style Dinette (Per floorplan)	S*
Spacious King-U-Style Dinette (Opt. 8326BH)	0*
Free Standing Table and Chairs (Per floorplan)	S*/0*
Decorative Wood Refrigerator Panels [NA 8332SB]	S*
Large Auto Gas/Electric Refrigerator	S
12 Cubic Foot Auto Gas/Electric Refrigerator W/	
Stainless Steel Panels [8332SB only]	S*
21 Cubic Foot Residential Refrigerator w/ Inverter	
[Opt. 8324SB, 8335SB, 8332SB]	0*
11 Cubic Foot Residential Refrigerator w/ Inverter	
[Opt. 8326BH, 8327SB, 8329SB, 8334MB]	0*
Three Burner High Output Gas Range with Glass Top Cover	S
Water-Pur Filtration System	S
Counter Top Extension (8326BH Only)	\$*
Radius Glass Door Shower, Per floor Plan	S*
Bathroom Skylight	S
Interior Gas / Electric Water Heater Switch	S

MODELS	SIG	
Water Heater By-Pass Kit	S	
Residential Style Porcelain Bowl Foot Flush Toilet	S	
Maxxair® Ventilation Fan and Vent Cover	S	
Extra Maxxair® Ventilation and Vent Cover	0	
King Bed Slide (Std. 8324SB, 8328SB, 8329SB, 8332SB, 8335SB)	\$*	
Washer/Dryer Prep [Std. 8324SB, 8328SB, 8332SB, 8335SB]	\$*	
EXTERIOR FEATURES	S	
Fully Aluminum Frame (Floor, Sidewall, & Roof) Insulation Factors R-7 Side Wall. R-12 Floor and R-14 Roof	S	
Radius Roof With Vaulted 86" Interior Ceilings	S	
One Piece Seamless Roofing Membrane	S	
TV Antenna w/ Cable & Satellite Hook-Up	S	
Rike Rack Ladder Attachment	0	
Tonque Mount Bike Rack	0	
Laminated Champagne Color Fiberglass Sidewalls	S	
White Laminated Fiberglass Sidewalls	0	
Electric Slide-Out[s]	S	
Decorative Frame Skirting	S	
Distinctive Black Exterior Trim	S	
Power Awning With Adjustable Rain Dump and LED Lighting	S	
Shielded Awning Covers	0	
Awning Slide Topper	0	
30" Primary Entrance Door (Most Models)	S	
Friction Hinge Entrance Door	S	

MODELS	SIG	
Sliding Glass Padio Door (8335SB Only)	0*	
Lighted Entry Step	S	
Large Grab Handles	S	
Tinted Bonded Frameless Windows	S	
Thermo Pane Window Upgrade	0	
Free Standing Table and Chairs	S*/O*	
Outside Shower	S	
Outside Antifreeze Inlet for Convenient Winterizing	S	
Slam Latches on Most Exterior Storage Doors	S	
Magnetic Storage Door Latches	S	
Two 30 lb Gas Bottles	S	
Molded Bottle Cover	S	
Surface Coated Steel I-Beam Frame	S	
Power Stablizer Jack	S	
One Touch 4.0 Leveling System	0	
Easy Lube Axles & Never adjust Brakes	S	
15" Tires	S	
Strut Assist Fold-Out Steps	S	
4 Power Stabilizer Jacks	0	
Power Tongue Jack	S	
Roof Mount Solar Prep	0	
2" Hitch Receiver	S	

POPULAR FEATURES

FEATURES THAT MAKE YOUR TRIPS FEEL LIKE HOME. Rockwood takes careful consideration to each feature added into each produced. Every detail is considered ranging from extra sleeping room, storage, comfort and convenience. Take time to review the features listed below and match them with the competition's products. We're confident you'll discover Rockwood is the superior choice.



- A Power Awning with tilt adjustment and LED indirect lighting [Opt.]
- B TV, entertainment center and sound bar where applicable.
 [Selected Models]
- Radius Glass Door Shower
 [N/A Models with Tub Bases]
- D Solid Surface Kitchen counter tops with flush mount sink and covers.
- E Deluxe Tri-Fold Sleeper Sofa (Per floorplan)
- F Deluxe Tri-fold Sleeper Sofa with Comfortable, Easy Set-up Queen Bed.





















- A WIFI Ranger Sky 4 WIFI Booster with LTE available connectivity
- Rear camera prep. [Std. all models) The Furrion observation camera system with digital wireless technology is sold separat ely.
- C 2" Accessory Hitch Receiver [std.] 300 LB capacity.
- **D** Shower Miser Water System Saver
- **E** Tire Pressure Monitoring System (Std.)
- **F** Ground solar panel prep (Std) Roof solar panel prep (Opt.) (Solar panel sold separately).
- Tri-fold Sofa
- **H** Standard push back recliner. Fabric matched to decor. (Per floorplan)
- La-Z-Boy swivel recliner. Fabric matched to decor. (Opt. Available ILO all units with standard push back recliner)
- J 67" Heated theatre seating per plan where available. Fabric matched to decor. (Per floorplan)

CHOCOLATE

ACCENTS (TYPHOON PEBBLE) SOFA, CHAIRS, DINETTE CUSHIONS (LEATHER APPEARANCE) (LEVI CHOCOLATE)

CURTAINS (DELORES GRAPHITE)



STANDARD



OPTIONAL



STONE





STANDARD FLOOR COVERING




OPTIONAL FLOOR COVERING



CARPET

QUALITY CONSTRUCTION

THE DETAILS ARE WHAT MAKE ALL THE DIFFERENCE. Rockwood takes pride in constructing the very best products possible in each price point. From our entry level units to our top of the line products, no short cuts are taken to achieve excellence. From the all-steel I-beams to the residential interior amenities to the vacuum-bonded exteriors, Rockwood products are quality built from the ground-up.





- A Glued and screwed wood cabinetry
- **B** Aluminum dinette frames for added strength and weight savings
- 5/8" tongue and groove plywood glued and screwed to aluminum framing.
- Extra large dinette storage drawers and full extension metal drawer guides in the kitchen
- **E** Dexter Torflex Axles:
- Independent wheel suspension and self-damping action
- Rubber cushioning eliminates metal-to-metal contact.
- Forged torsion arm for maximum strength

Models are also equipped with E-Z Lube® System and Nev-R-Adjust® Brakes.

- F Standard under belly to protect trailer components as well as increasing aerodynamics
- **G** Aluminum Frame Construction with high gloss fiberglass exterior and deluxe graphics

ROOF CONSTRUCTION



4" thick vacuum-bonded radius rood with built in insulated A/C ducts and vaulted ceiling providing superior insulation and more interior height.

INSPECTION



Rigorous aesthetic and full functional testing performed on every trailer produced

VACUUM-BONDED LAMINATED CONSTRUCTION



Rockwood is one of only a few manufacturers with six sided aluminum framing. Vacuum bonded walls and roof to ensure a well-insulated, light weight, strong structural trailer.





Heated holding tanks, enclosed underbelly's, larger furnaces and a radiant foil barrier in the underbelly, front cap and slide-out floors lead to a better insulated more comfortable coach year-round. [Heat pads std. Signature and Ultra Lite and opt. on Mini & Roo].



Look for our other popular lines of Rockwood camping trailers.



ROCKWOOD TENT CAMPERS



ROCKWOOD GEO PRO



ROCKWOOD FIFTH WHEELS





PRE-DELIVERY INSPECTION FACILITY

20,000 square feet of quality assurance. The bare essentials for a premium product. This state-of-the-art facility gives immediate daily feedback to production for quality assurance in every unit built.



24/7 EMERGENCY ROADSIDE ASSISTANCE WITH VEHICLE PURCHASE

TOWING
JUMP-STARTS
TIRE CHANGES
FLUID DELIVERY
LOCKOUT
SERVICE

WINCH-OUT MOBILE MECHANIC TECHNICAL SUPPORT DEALER LOCATOR SERVICES



*VALID FOR 1 YEAR FROM DATE OF PURCHASE

Specification Definitions

GVWR (Gross Vehicle Weight Rating) - is the maximum permissible weight of the unit when fully loaded. It includes all weights, inclusive of all fluids, cargo, optional equipment and accessories. For safety and product performance do NOT exceed the GWR.

GAWR (Gross Axle Weight Rating) - is the maximum permissible weight, including cargo, fluids, optional equipment and accessories that can be safely supported by a combination of all axles.

UVW (Unloaded Vehicle Weight)* - is the typical weight of the unit as manufactured at the factory. It includes all weight at the unit's axle(s) and tongue or pin and LP Gas. The UVW does not include cargo, fresh potable water, additional optional equipment or dealer installed accessories.

*Estimated average based on standard build optional equipment.

CCC (Cargo Carrying Capacity)** - is the amount of weight available for fresh potable water, cargo, additional optional equipment and acressories. CCC is equal to GWWR minus UVW. Available CCC should accommodate fresh potable water (8.3 lbs per gallon). Before filling the fresh water tank, empty the black and gray tanks to provide for more cargo capacity.

** Estimated average based on standard build optional equipment

Each Forest River RV is weighed at the manufacturing facility prior to shipping. A label identifying the unloaded vehicle weight of the actual unit and the cargo carrying capacity is applied to every Forest River RV prior to leaving our facilities.

The load capacity of your unit is designated by weight, not by volume, so you cannot necessarily use all available space when loading your unit.

Rockwood Warranty. Our Promise.

FOR DETAILS ON ROCKWOOD'S COMPLETE WARRANTY PROGRAM, SEE YOUR ROCKWOOD DEALER. When it comes to backing products with the same quality and commitment it does when it begins the manufacturing process, the only name you have to remember when you're looking for a recreational vehicle is Rockwood. Rockwood offers the following additional limited warranties to the original purchasers. Consult written warranty for details.

1. Twelve-year vinyl roof warranty. 2. Two-year fiberglass warranty. 3. Ten-year Torflex® axle warranty. 4. One-year bumper to bumper warranty. 5. Five-year tent warranty.



earn More.

Scan this barcode using a QR Reader on your smart phone to learn more about Forest River.







A Berkshire Hathaway company.

201 WEST ELM MILLERSBURG, IN 46543 WWW.FORESTRIVERINC.COM/ROCKWOOD 574.642.2640

CUSTOMER SATISFACTION

FOREST RIVER encourages you to

BUY
LOCAL
ORDER

OR

YOUR ROCKWOOD DEALER

www.ForestRiverBuyLocal.com

All information contained in this brochure is believed to be accurate at the time of publication. However, during the model year, it may be necessary to make revisions and Forest River, Inc., reserves the right to make all such changes without notice, including prices, colors, materials, equipment and specifications as well as the addition of new models and the discontinuance of models shown in this brochure.

Therefore, please consult with your Forest River dealer and confirm the existence of any materials, design or specifications that are material to your purchase decision. Litho. U.S.A. FOR 1614 PRW: 2019.09.03