STANDARD FEATURES

STANDARD EXTERIOR FEATURES

- Fully decked, one piece Dicor Tufflex roof with 15 year manufacturers backed warranty
- 4" Radius truss roof rafters, 16" on center, with 3/8 full coach walk-on decking
- Drip rails with extended spouts
- .024 mesa crimp aluminum exterior (side-walls & back), with fade resistant, stylized graphics
- Exclusive Z-Frame, NXG Norco main frame, with a fully integrated, welded A-frame, and Huck-bolted outriggers
- American made Dexter Axles, with balanced RV specific radial tires
- 5/8" tongue & groove plywood floor decking
- 16" on center sidewall, and floor structure with, complete blanket wrapped fiberglass insulation in roof, walls, end walls, and floor

- · Radius entry door
- Radius baggage doors
- Dometic 13,500-BTU roof mounted A/C, with full coach high-efficiency air ducting
- Dark-tint, safety-glass windows with automotive gasket seals
- Galvanized steel, impact-resistant wheel wells
- Aerodynamic front profile
- .030 Smooth aluminum front exterior wall
- 30 AMP electrical Service with extra-long power cord
- · Easy access, outside cable TV hookup
- Integrated, Huck-bolted rear bumper w/sewer hose storage
- LED exterior lights

STANDARD INTERIOR FEATURES

- 81" ceiling height
- Extra tall slide-rooms
- Rich, contemporary wood color, and long-lasting, interior designer fabrics
- Amish crafted hardwood cabinets, and cabinet doors
- Ball-bearing drawer guides throughout, 75# capacity, full extension
- Laminated countertops with profiled edges throughout
- Acrylic double kitchen sink w/ Highrise faucet (Brushed Nickel)
- Dometic high-efficiency furnace
- Dometic, wall mounted, digital ther mostat for A/C & Furnace
- LED Interior lights
- Durable, woodgrain plank, linoleum flooring throughout
- Home Styled Furniture
- Premium sound system w/MP3/iPod input jacks, Bluetooth and exterior

marine speakers

- · Plywood bed and booth dinette seats
- · Dometic marine toilet with foot-flush
- 1-piece tub surround
- Shower curtain with curved shower track (select models)
- Medicine cabinet w/mirror in bathroom
- Queen bed with easy-lift, under bed storage.
- Privacy curtains in bedroom and bunk areas
- 4-inch bunk mattresses covered in soft-quilted durable fabric

BX Campers VALUE PACKAGE

- EZ-Swap 20# LP Tanks with cover
- · Gas/Electric DSI Water Heater
- Systems Monitor Panel
- Winegard Digital Antenna
- Rear Aluminum Ladder

- · Bath Skylight
- Front Diamond Plate
- Power electric outside awning with LED lights
- Outside Shower
- Pleated Window Shades
- Designer, quilted bedspread
- 3-Burner cook-top, range and venthood with fan and light
- Spare Tire with Carrier & Cover
- 4 Stabilizer Jacks
- Water Heater Bypass Kit
- Road-protected, fully enclosed underbelly
- Marine-style outside speakers
- High-Point Microwave
- Wheel Upgrade Package
- 6 cu. Ft. Dometic Americana-Plus refrigerator with adjustable thermostat

*Braxton Creek reserves the right to change specifications without notice or obligation.



All information in this brochure is the latest available at the time of publication approval.

Braxton Creek reserves the right to make changes and to discontinue models without notice or obligation. Photography may show optional equipment or props used for decoration purposes only.

SPECIFICATIONS

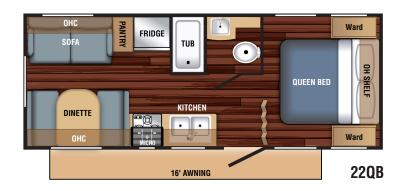
	Ext. Length	Ext. Width	Ext. Height	Interior Height	Unloaded TT Weight	Dry Hitch Weight	GVWR	Cargo Carrying Capacity	Fresh Water Capacity	Grey Waste Water Capacity	Black Waste Water Capacity	Sleep Capacity
22QB	25′ 5″	96"	10′ 8″	81"	4,440	550	7,000	2,145	50	44	44	4
24RB	27′ 1″	96"	10′ 8″	81"	4,600	520	7,000	1,985	50	44	44	4-6
25RLS	29′ 4″	96"	11′ 1″	81"	5,340	540	7,000	1,245	50	44	44	4-6
27BH	29′ 4″	96"	10′ 8″	81"	4,970	490	7,000	1,615	50	44	44	8-10
290RLS	32′ 4″	96"	11′ 1″	81"	6,080	640	8,800	2,305	50	44	44	4-6
295BHS	33'10"	96"	11′ 2″	81"	6,380	720	8,800	2,005	50	88	44	8-10
300BHS	32'8"	96"	11′ 2″	81"	6,340	700	8,800	2,045	50	88	44	8-10
290RKD	32'2"	96"	11′ 2″	81"	TBD	TBD	8,800	TBD	50	TBD	44	4-6
300DRBH	34′ 2″	96"	11′ 2″	81"	TBD	TBD	8,800	TBD	50	TBD	44	8-10
320RLS	34′ 8″	96"	11′ 2″	81"	TBD	TBD	8,800	TBD	50	TBD	44	4-6

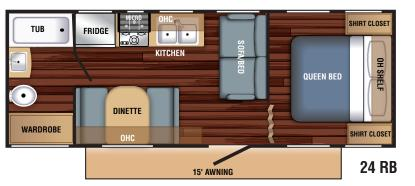


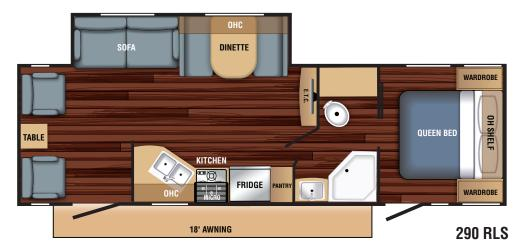
0925N. State Road 5, Shipshewana, IN 46565 P.260-768-7932 F.260-768-7921 www.braxtoncreek.com

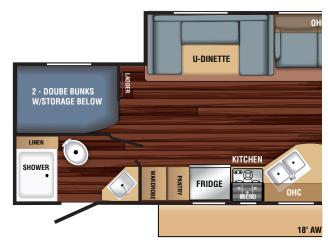


FLOORPLANS









WARDROBE

