





BAJA EDITION PACKAGE (optional)

- . 30 lb. propane bottle
- Large freshwater tank (20 gallon in 145RB and 154BH, 30 gallon in all others)
- . Flipped axle

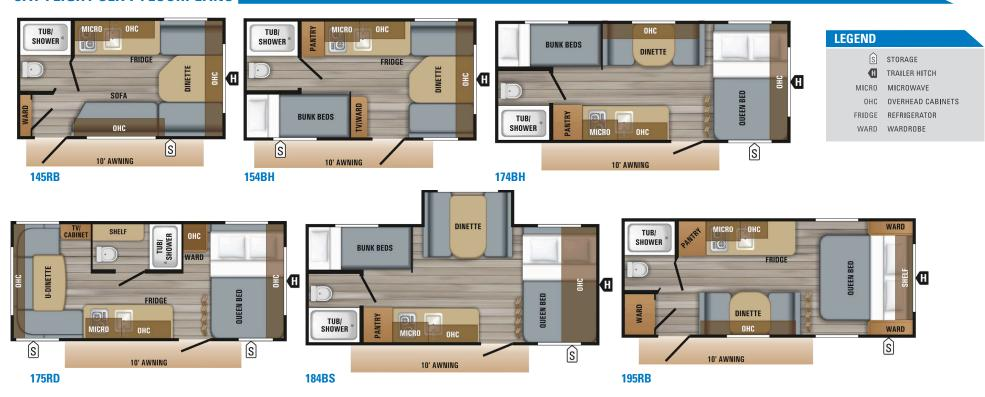
- . 15 inch Goodyear® off-road tires
- . Enclosed underbelly
- . Double tread step
- Stabilizer jacks (4)
- . Black diamond plate sidewall skirt



175RD (with optional Baja package)



JAY FLIGHT SLX 7 FLOORPLANS



	СПТ	SLX	7 CD	roe -
			/ SP	FI.S
.,,	 9111		, ,	

FLOORPLAN	EXTERIOR TRAVEL LENGTH	EXTERIOR WIDTH	EXTERIOR HEIGHT W/AC	INTERIOR HEIGHT	UNLOADED VEHICLE WEIGHT (LBS.)	DRY HITCH WEIGHT (LBS.)	GROSS VEHICLE WEIGHT RATING (LBS.)	CARGO CARRYING CAPACITY (LBS.)	FRESH WATER CAPACITY* (GAL.) (INCLUDES WATER HEATER)	GREY WASTE WATER CAPACITY (GAL.)	BLACK WASTE WATER CAPACITY (GAL.)	SLEEP CAPACITY
145RB	16' 6"	7' 1"	9' 4"	6' 1"	2,380	250	2,995	615	16.0	19.9	19.9	3
154BH	17' 10"	7' 1"	9' 5"	6' 1"	2,520	280	3,250	730	16.0	19.9	19.9	4 - 6
174BH	21' 6"	7' 1"	9' 5"	6' 1"	2,935	305	3,750	815	26.0	19.9	19.9	5 - 8
175RD	20' 7"	7' 1"	9' 6"	6' 1"	2,860	335	3,750	890	26.0	19.9	19.9	3 - 4
184BS	21' 5"	7' 1"	9' 5"	6' 1"	3,210	400	3,950	740	26.0	19.9	19.9	5 - 8
195RB	21' 8"	7' 1"	9' 3"	6' 1"	2,890	265	3,750	860	26.0	19.9	19.9	3 - 4

^{*}The above specs are without the optional Baja Package

Unloaded Vehicle Weight (UVW): Sometimes referred to as "Dry Weight," UVW means the Cargo Carrying Capacity (CCC): CCC means the maximum weight of personal items, food, fresh It is important for your safety and enjoyment that your tow vehicle be adequately sized and

Gross Vehicle Weight Rating (GVWR): GVWR means the maximum permissible weight of the Hitch Weight (HW): The hitch weight, as used in product literature and other promotional matetrailer, including the UVW plus personal items, all cargo, fluids, options and dealer-installed rials, does not include cargo, fresh water, propane gas, options or dealer-installed accessories. accessories. The GVWR is equal to or greater than the sum of the UVW and the CCC.

typical weight of this trailer as built at the factory. The UVW, as used in product literature and water, propane, tools, other cargo and dealer-installed accessories that can be carried by the equipped to tow and handle the GVWR of the RV you select. Review weights and rating of your other promotional materials, does not include cargo, fresh water, propane, options or dealer-in-trailer. CCC is equal to or less than GVWR minus UVW. The addition of options will decrease the tow vehicle and consult a competent advisor for questions or advice. Whether you are new to

The addition of these types of items will either add to or subtract from the stated hitch weight.

RVing or a veteran, get a feel for the performance of your tow vehicle before heading out on the roadways. When you tow an RV, you must drive differently than when you drive a single vehicle. Practice hooking up, driving, backing up and braking in a safe environment or seek out professional instruction. Jayco affixes a weight label to each RV which lists weight information for that vehicle. See specifications chart above.





224BHW (with optional Baja Package)

BAJA EDITION PACKAGE (optional)

- . 30 lb. propane bottles with cover
- . Flipped axle
- . 16 inch Goodyear off-road tires
- . Triple step

Rocky Mountain Edition (optional)

- . 6 gallon gas/electric DSI water heater
- . 8 cu. ft. refrigerator
- . 2nd fresh water tank -80 gallon total capacity
- . AM/FM/CD/DVD player with HDMI and Bluetooth®
- . Bath medicine cabinet
- . Decorative slide room lighting
- . Deluxe colored metal
- Master bedroom doors in place of curtains (select models)
- · Porcelain foot flush toilet
- · Pullout kitchen faucet with sprayer
- . Sink cover and one rolling drying rack
- . Tile look backsplash
- . Power tongue jack



JAY FLIGHT SLX 7 STANDARDS AND OPTIONS

STANDARD EXTERIOR EQUIPMENT 3 inch, cambered, steel box tube frame Fully integrated A-frame Magnum Truss™ Roof System with seamless DiFlex II material Large exterior downspouts Goodyear tires with galvanized steel, impact-resistant wheel wells Front window with integrated rock guard 30 amp service

STANDARD INTERIOR EQUIPMENT

20 lb. propane bottle

Exterior cable TV hookup

STANDARD INTERNOT EQUIT WENT
Chocolate Maple cabinet doors
Wardrobe/pantry storage
Seamless solid-surface look kitchen countertops
Acrylic sink
Large 50/50 acrylic kitchen sink
Brushed nickel faucets
Wall-mounted 8,000 BTU A/C
Diamondflor® vinyl flooring
Indoor/outdoor dinette table
Premium multimedia sound system with MP3/iPod
input jacks and Bluetooth® connectivity
Digital TV antenna
Marine-grade toilet with foot flush
Shower curtain with curved shower track (select
models)
Wood trimmed mirror in bathroom
Queen Simmons® mattress (195RB)

CUSTOMER VALUE PACKAGE (MANDATORY) STANDARD EXTERIOR EQUIPMENT

OCCIONALII VALCE I ACKAGE (MANDAIC
Goodyear tires (made in the U.S.A.)
6 gallon gas water heater
Bathroom skylight
Front diamond plate
Pleated window shades
Power awning with LED lights and speakers
Range hood
Stabilizer jacks with sand pads (2)
Water heater bypass
2 burner range
3 cu. ft. refrigerator with temperature controls
Microwave oven
Spare tire with cover
Keyed Alike™ entry and baggage doors
Backup camera prep

BAJA EDITION PACKAGE

30 lb. propane bottle
Large freshwater tank
(20 gallon in 145RB and 154BH, 30 gallon in all others)
Flipped axle
15 inch Goodyear off-road tires
Enclosed underbelly
Double tread step
Stabilizer jacks (4)
Black diamond plate sidewall skirt

OPTIONS

Customer Value Package (MANDATORY)
13,500 BTU, roof-mounted A/C
Queen bedspread (195RB only)

JAY FLIGHT SLX 8 STANDARDS AND OPTIONS

I-class™ cambered structural steel I-beams
Fully integrated A-frame
Black tank flush
5⁄8 inch tongue and groove plywood floor decking
Magnum Truss™ Roof System with seamless
DiFlex II material
2 sided reflective foil insulation in flush floor slideout floors
13,500 BTU roof-mounted A/C
Galvanized steel, impact-resistant wheel wells
30 amp service
20 lb. propane bottles (2)
Hitch light
Pullout camp kitchen (select models)

STANDARD INTERIOR EQUIPMENT

Solar prep Backup camera prep

81 inch ceiling height
Chocolate Maple cabinet doors
Wardrobe/pantry storage
Large 50/50 acrylic kitchen sink
Brushed nickel faucets
J-Steel™ jackknife sofa
DiamondFlor® vinyl flooring
Shaw® residential grade carpet (select models)
Premium multimedia sound system with MP3/iPod input
jacks and Bluetooth® connectivity
Digital TV antenna
Cable/satellite TV hookup
Residential height plywood bed platforms
Queen bed struts
Marine-grade toilet with foot flush
Tub surround

Shower curtain with curved shower track (select models) Wood trimmed mirror in bathroom Oueon Simmon® mattrocs

Queen Simmons® mattress

300 lb. rated bunk beds (select models) 600 lb. rated bunk beds (double bunks only)

Privacy curtains in bunk areas (select models)

4 inch thick bunk mats (select models)

Smoke glass cabinet inserts (select models)

CUSTOMER VALUE PACKAGE (MANDATORY)

Oven Microwave oven Front diamond plate Keyed Alike™ entry and baggage doors Outside shower Power awning with speakers and LED lights Spare tire with cover Stabilizer jacks (4)

ROCKY MOUNTAIN EDITION (optional)

6 gallon gas/electric DSI water heater
8 cu. ft. refrigerator
2nd fresh water tank – 80 gallon total capacity
AM/FM/CD/DVD player with HDMI and Bluetooth
Bath medicine cabinet
Decorative slide room lighting
Deluxe colored metal
Master bedroom doors in place of curtains (select models)
Porcelain foot flush toilet
Pullout kitchen faucet with sprayer
Sink cover and one rolling drying rack
Tile look backsplash
Power tongue jack

BAJA EDITION PACKAGE (optional)

30 lb. propane bottles (2) with cover
Flipped axle
16 inch Goodyear off-road tires
Triple step

OPTIONS

15 000 RTI I roof-mounted Δ/C

13,000 BTO 1001-1100111.Ed A/ C
50 amp service (285RLSW, 286BHSW, 287BHSW, and
324BDSW)
Queen bedspread with shams
28 inch LED TV (212QBW, 224BHSW, 232RBW, and 264BHW
32 inch LED TV (N/A 2120BW, 224BHSW, 232RBW, 264BHW
and 286BHSW)
40 : L LED TI / (000DLIO) A ()

40 inch LED TV (286BHSW) Hide-a-bed (267BHSW, 285RLSW, 287BHSW, 286BHSW, and 324BDSW)

Roof ladder

Freestanding table with 4 chairs (244BHSW, 245RLSW,

267BHSW, and 285RLSW) Exterior bumper-mount grill

Cargo accessory receiver (N/A 2120BW, 224BHW, 232RBW, 264BHW, and 267BHSW)

14 inch Aluminum rims (N/A with Baja Edition Package)
Thermal package: insulated, heated, and enclosed underbelly

I hermal package: insulated, heated, and enclosed underbelly and reflective foil insulation in main roof and slideout floors

Chil N' Stor (232RBW and 245RLSW)

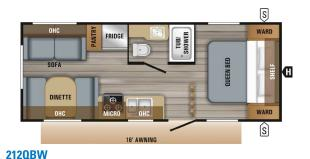
JAY FLIGHT SLX 8 INTERIOR DÉCOR

300 lb. rated bunk beds (select models)

4 inch thick bunk mats (select models)

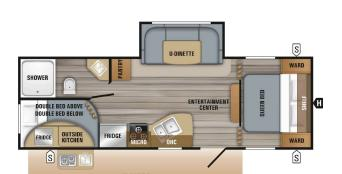


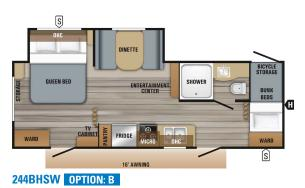
JAY FLIGHT SLX 8 FLOORPLANS







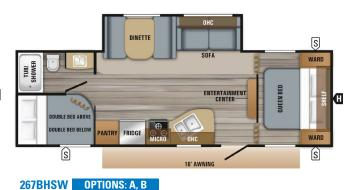












Unloaded Vehicle Weight (UVW): Sometimes referred to as "Dry Weight," UVW means the typical weight of this trailer as built at the factory. The UVW, as used in product literature and other promotional materials, does not include cargo, fresh water, propane, options or dealer-installed accessories.

Gross Vehicle Weight Rating (GVWR): GVWR means the maximum permissible weight of the trailer, including the UVW plus personal items, all cargo, fluids, options and dealer-installed accessories. The GVWR is equal to or greater than the sum of the UVW and the CCC.Cargo Carrying Capacity (CCC): CCC means the maximum weight of personal items, food, fresh water,

propane, tools, other cargo and dealer-installed accessories that can be carried by the trailer. CCC is equal to or less than GVWR minus UVW. The addition of options will decrease the CCC.

Hitch Weight (HW): The hitch weight, as used in product literature and other promotional materials, does not include cargo, fresh water, propane gas, options or dealer-installed accessories. The addition of these types of items will either add to or subtract from the stated hitch weight.

264BHW

It is important for your safety and enjoyment that your tow vehicle be adequately sized and equipped to tow and handle the GVWR of the RV you select. Review weights and rating of your tow

vehicle and consult a competent advisor for questions or advice. Whether you are new to RVing or a veteran, get a feel for the performance of your tow vehicle before heading out on the roadways. When you tow an RV, you must drive differently than when you drive a single vehicle. Practice hooking up, driving, backing up and braking in a safe environment or seek out professional instruction. Jayco affixes a weight label to each RV which lists weight information for that vehicle. See specifications chart below.

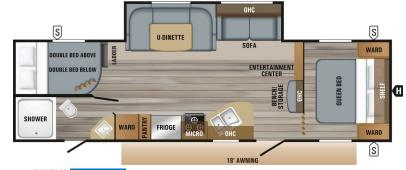
242BHSW

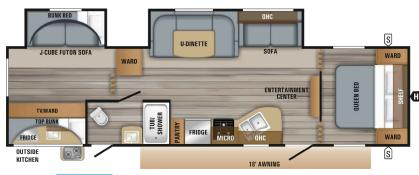






285RLSW OPTIONS: A, B





A

HIDE-A-BED

B

TABLE and CHAIRS

C

FRIDGE
CHIL N' STOR

287BHSW OPTION: A

	324BDSW	OPTION: A
--	---------	-----------

JAY FLIGHT SLX	8 SPECS											
FLOORPLAN	EXTERIOR TRAVEL LENGTH	EXTERIOR WIDTH	EXTERIOR HEIGHT W/AC	INTERIOR HEIGHT	UNLOADED VEHICLE WEIGHT (LBS.)	DRY HITCH WEIGHT (LBS.)	GROSS VEHICLE WEIGHT RATING (LBS.)	CARGO CARRYING CAPACITY (LBS.)	FRESH WATER CAPACITY (GAL.) (INCLUDES WATER HEATER)	GREY WASTE WATER CAPACITY (GAL.)	BLACK WASTE WATER CAPACITY (GAL.)	SLEEP CAPACITY
212QBW	25' 6"	8' 0"	10' 7"	6' 9"	4,135	440	6,000	1,865	48.0	39.0	32.5	4 - 5
224BHW	26' 11"	8' 0"	10' 7"	6' 9"	4,330	445	6,000	1,670	48.0	39.0	39.0	7 - 8
232RBW	27' 2"	8' 0"	10' 6"	6' 9"	4,170	510	6,000	1,830	48.0	39.0	39.0	4 - 5
242BHSW	29' 2"	8' 0"	11' 0"	6' 9"	5,295	615	7,250	1,955	44.0	39.0	39.0	7 - 8
244BHSW	28' 8"	8' 0"	11' 0"	6' 9"	5,350	695	7,500	2,150	44.0	39.0	39.0	5 - 8
245RLSW	29' 0"	8' 0"	11' 1"	6' 9"	5,155	675	7,000	1,845	44.0	39.0	39.0	4 - 5
248RBSW	28' 8"	8' 0"	11' 1"	6' 9"	5,160	565	7,000	1,840	44.0	39.0	39.0	4 - 5
264BHW	29' 2"	8' 0"	10' 6"	6' 9"	4,460	440	6,500	2,040	48.0	39.0	39.0	8 - 9
267BHSW	30' 2"	8' 0"	11' 0"	6' 9"	5,440	660	7,500	2,060	42.0	39.0	39.0	8 - 10
285RLSW	32' 5"	8' 0"	10' 11"	6' 9"	6,160	730	8,250	2,090	44.0	39.0	39.0	4 - 6
286BHSW	33' 2"	8' 0"	11' 3"	6' 9"	6,170	750	8,150	1,980	44.0	78.0*	39.0	8 - 10
287BHSW	33' 5"	8' 0"	11' 1"	6' 9"	5,960	855	8,150	2,190	44.0	39.0	39.0	8 - 10
324BDSW	36' 2"	8' 0"	11' 3"	6' 9"	7,355	850	9,600	2,245	46.0	39.0	39.0	8 - 14

*Split tanks



POPULAR OPTIONS





ELITE PACKAGE (MANDATORY)

- Black tank flush
- · Porcelain foot flush toilet
- Second fresh water tank (total 80 gallon capacity)
- Large main entry door grab handle
- Stainless kitchen appliances
- Upgraded kitchen faucet with pullout sprayer
- Kitchen sink covers and rolling drying rack
- Hardwood frame shaker style cabinet doors
- AM/FM/CD/DVD player with MP3 input and Bluetooth and HDMI connectivity
- Solar prep
- Dual USB and 12V charging port
- Deluxe bedspread with pillows
- Simmons mattress





JAY FLIGHT STANDARDS AND OPTIONS

STANDARD EXTERIOR EQUIPMENT

I-class[™] cambered structural steel I-beams Fully integrated A-frame

5/8 inch tongue and groove plywood floor decking Magnum Truss™ Roof System with seamless DiFlex II material

2 sided, reflective foil insulation in flush floor slideout room floors

Large exterior downspouts

30 inch x 72 inch main entrance door

Goodyear tires with galvanized steel, impact-resistant wheel wells

30 amp service

Outside kitchen (standard in 32TSBH and 33RBTS)

Utility lighting system Front diamond plate

Stabilizer jacks with sand pads (4)

Keyblock exterior TV bracket

STANDARD INTERIOR EQUIPMENT

81 inch ceiling height

Wardrobe/pantry storage

Seamless solid-surface look kitchen countertops Coat hook by entry door (select models)

3 burner range with 9,000 BTU SuperBurner™ and piezo igniter

Range hood

Decorative dinette and slideout room lighting

(SuperSlide models)

Brushed nickel faucets

Vented kitchen window

Hidden switch command/charging center

Backup/security camera prep

J-Steel™ jackknife sofa

Sofa with folding bunk (33RBTS)

DiamondFlor® vinyl flooring

Shaw® residential-grade carpet (select models) Vented windows in slideout room end walls

(SuperSlide models)

Pleated window shades

Glass shower door (select models)

Shower curtain with curved shower track (select models)

Residential height plywood bed platforms

Main bed struts

300 lb. rated bunk beds (select models)

600 lb. rated bunk beds (double bunks)

Privacy curtains in bunk areas (select models)

Vented bunk windows (select models) 4 inch thick bunk mats (select models)

Wooden bedroom doors (select models)

Smoke glass cabinet inserts

LED accent lighting in kitchen

Up/down style dinette table (main booth dinette only)

CUSTOMER VALUE PACKAGE (MANDATORY)

13,500 BTU, roof-mounted A/C

30 lb. propane bottles with cover (2)

6 gallon gas/electric DSI water heater (10 gallon in 38BHDS, 38FDDS)

Bathroom power vent

Bathroom skylight

Cable/satellite TV hookup

Digital TV antenna

Goodyear tires (made in the U.S.A.)

Outside shower

Power tongue jack

Spare tire with cover

Tub surround

Water heater bypass

Power awning with speakers and LED lights 8 cu. ft. refrigerator (18 cu. ft. in 38BHDS, 38FDDS)

Keyed Alike™ entry and baggage doors

ELITE PACKAGE (MANDATORY)

Black tank flush

Porcelain foot flush toilet

Second fresh water tank (total 80 gallon capacity)

Large main entry door grab handle

Stainless kitchen appliances

Upgraded kitchen faucet with pullout sprayer Kitchen sink covers and rolling drying rack

Hardwood frame shaker style cabinet doors

AM/FM/CD/DVD player with MP3 input and Bluetooth® and HDMI® connectivity

Solar prep

Dual USB and 12V charging port

Deluxe bedspread with pillows

Simmons® mattress

OPTIONS

Customer Value Package (MANDATORY) Customer Value Package with 15,000 BTU A/C

Elite Package (MANDATORY)

Thermal package: insulated, heated, and enclosed underbelly and reflective foil insulation in main roof and slideout floors

28 inch LED TV (model specific)

32 inch LED TV (model specific)

39 inch LED TV (model specific)

50 inch LED TV (mandatory in 34RSBS)

2nd A/C in bedroom (select models)

50 amp service with second A/C prep (select models) (std. in 34RSBS)

Aluminum rims

ERLING

Exterior bumper-mount grill

Cargo accessory receiver

Electric stabilizer jacks (4)

Fiberglass sidewalls with frameless windows Fireplace (33RBTS, 38BHDS) (std on 34RSBS)

Freestanding table with 4 chairs (select models)

Front guad bunk (38BHDS)

Front queen bed (38BHDS) Hide-a-bed with LED floor lighting (select models)

King bed (34RSBS, 38BHDS, 38FDDS)

Patio door (29RKS, 29RLDS, 34RSBS) (std on 38BHDS, 38FDDS)

Rear sofa with folding bunk (33RBTS) Roof ladder

Kitchen skylight with shade

Carpet in living area (34RSBS, 38FDDS)

Carpet in rear bedroom (32TSBH)

Thermal pane, tinted safety glass windows

JAY FLIGHT INTERIOR DÉCOR



SOFA/CHAIR MICROSUEDE

SOFA/CHAIR LEATHERETTE













JAY FLIGHT FLOORPLANS



29RKS OPTIONS: A, C, D



DINETTE

SOFA

WARD

BUNK BED W STORAGE BELOW WARD

BUNK BED ABOVE

BUNK BED ABOVE

BUNK BED ABOVE

SOFA

WARD

SOFA

WARD

SOFA

WARD

SOFA

SOFA

WARD

SOFA

SOFA

SOFA

WARD

SOFA

SO

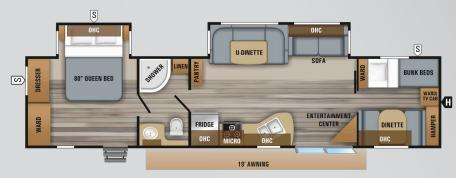
33RBTS OPTIONS: A, C, F

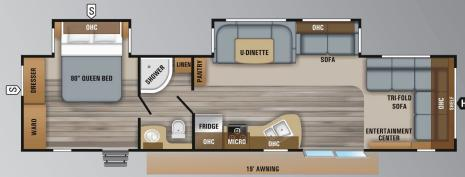


32RLOK OPTIONS: A, C, D



34RSBS OPTIONS: A, C, D, E





38BHDS OPTIONS: B, C, E, G, H

38FDDS OPTIONS: B, C, E

LEGEND

•

STORAGE

TRAILER HITCH

LAV

BATHROOM SINK

MED MEDICINE CABINET

MICRO MICROWAVE

OHC OVERHEAD CABINETS FRIDGE REFRIGERATOR

WARD WARDROBE

OPTIONS



CHAIRS















JAY FLIGHT SPECS

	0. 200											
FLOORPLAN	EXTERIOR TRAVEL LENGTH	EXTERIOR WIDTH	EXTERIOR HEIGHT W/AC	INTERIOR HEIGHT	UNLOADED VEHICLE WEIGHT (LBS.)	DRY HITCH WEIGHT (LBS.)	GROSS VEHICLE WEIGHT RATING (LBS.)	CARGO CARRYING CAPACITY (LBS.)	FRESH WATER CAPACITY (GAL.) (INCLUDES WATER HEATER)	GREY WASTE WATER CAPACITY (GAL.)	BLACK WASTE WATER CAPACITY (GAL.)	SLEEP CAPACITY
29RKS	33' 9"	8' 0"	11' 3"	6' 9"	6,895	813	9,500	2,605	86.0	78.0*	39.0	4 - 6
32RLOK	36' 2"	8' 0"	11' 1"	6' 9"	8,170	1,120	10,950	2,780	86.0*	71.5*	39.0	3 - 4
32TSBH	36' 2"	8' 0"	11' 2"	6' 9"	8,625	800	10,950	2,325	86.0	41.0*	39.0	9 - 14
33RBTS	37' 8"	8' 0"	11' 3"	6' 9"	8,690	915	10,950	2,260	86.0	71.5*	39.0	8 - 14
34MBDS	38' 11"	8' 0"	11' 0"	6' 9"	8,315	705	10,950	2,635	86.0*	78.0*	39.0	6 - 8
34RSBS	37' 6"	8' 0"	11' 2"	6' 9"	8,835	1,295	11,250	2,415	86.0	78.0*	39.0	4 - 6
38BHDS	40' 4"	8' 0"	11' 3"	6' 9"	8,395	1,130	10,950	2,555	86.0	39.0	39.0	6 - 14
38FDDS	40' 4"	8' 0"	11' 3"	6' 9"	8,280	1,105	10,950	2,670	86.0	39.0	39.0	5 - 8

^{*}Split tanks

Unloaded Vehicle Weight (UVW): Sometimes referred to as "Dry Weight," UVW means the typical weight of this trailer as built at the factory. The UVW, as used in product literature and other promotional materials, does not include cargo, fresh water, propane, options or dealer-installed accessories.

Gross Vehicle Weight Rating (GVWR): GVWR means the maximum permissible weight of the trailer, including the UVW plus personal items, all cargo, fluids, options and dealer-installed accessories. The GVWR is equal to or greater than the sum of the UVW and the CCC.

Cargo Carrying Capacity (CCC): CCC means the maximum weight of personal items, food, fresh water, propane, tools, other cargo and dealer-installed accessories that can be carried by the trailer. CCC is equal to or less than GVWR minus UVW. The addition of options will decrease the CCC.

Hitch Weight (HW): The hitch weight, as used in product literature and other promotional materials, does not include cargo, fresh water, propane gas, options or dealer-installed accessories. The addition of these types of items will either add to or subtract from the stated hitch weight.

It is important for your safety and enjoyment that your tow vehicle be adequately sized and equipped to tow and handle the GVWR of the RV you select. Review weights and rating of your tow vehicle and consult a competent advisor for questions or advice. Whether you are new to RVing or a veteran, get a feel for the performance of your tow vehicle before heading out on the roadways. When you tow an RV, you must drive differently than when you drive a single vehicle. Practice hooking up, driving, backing up and braking in a safe environment or seek out professional instruction. Jayco affixes a weight label to each RV which lists weight information for that vehicle. See specifications chart above.



Founded on the family farm by Lloyd and Bertha Bontrager, Jayco has been a staple in the Middlebury community since 1968. The company logo has become synonymous with quality, integrity and Generations of Family Fun. What started as a 15-employee operation producing camping trailers has grown into a family of over 4,000 employees, spanning four campuses, producing a full line of recreation vehicles. To join the celebration and learn more about Jayco's history, visit www.jayco.com/50th/.

Scan to learn more.






THE **MAGNUM TRUSS**™ **ROOF SYSTEM**

> 50 percent stronger







4.500 POUNDS ON A JAYCO ROOF VS. OTHER ROOFS



Featuring Durawall® Technology— ENGINEERED to help you tow with confidence







Meet your Jayco Dealer

Travel with Confidence



At Jayco, we build our RVs to handle every adventure, then back them with our industry-leading 2-year limited warranty. We, with support from our select partners, have you covered for 2 camping seasons. That's 730 days. You won't find a better warranty in the business, because the only strings we attach are those that deliver the ultimate in reliability. That's the Jayco difference. So go explore. For a copy of our 2-year limited warranty with complete terms and conditions, please contact your local Jayco dealer.

Follow Jayco #Jayco50















Jayco, Inc. | P.O. Box 460 | Middlebury, IN 46540 @ RULL See dealer for further information and prices. All information in this brochure and on www.jayco.com is the latest available at the time of publication approval. Jayco reserves the right to make changes and to discontinue models without notice or obligation. Photography may show optional equipment or props used for decoration purposes only. RVs built for sale in Canada may differ to conform to Canadian codes. JAYCO and the JAYCO BIRD IN FLIGHT are registered trademarks of Jayco, Inc. Printed in USA 25K 12/2018 ©2018 Jayco, Inc. 274878-1