







CLEAN, CONTEMPORARY STYLING

Nitro is known in the industry for a distinctive style with premium kitchen appointments, versatile, well-planned living spaces and garage essentials to fit your growing family and ever changing interests. All Nitros come with an XLR king bed for a better night's sleep.



35DK5 This plush master bedroom is complete with an XLR king bed, nightstands, an electronics charging outlet, overhead cabinets, and a large wardrobe slide out with drawer storage. (Espresso cabinetry)

Garage "flex-rooms" maximize versatility and extend living space. Nitro toy haulers are designed to fit today's most popular side-by-sides, four wheelers, motorcycles, grills, kayaks and bicycles. 5000 lb. D-rings attached to the frame secure your cargo.

See XLR videos and virtual tours at www.forestriverinc.com/XLR



35DK5

Nitro fifth wheels impress with styling that amps up the WOW factor! Rich Espresso cabinets contrast with tile pattern flooring. Contemporary kitchen appointments include a stainless steel sink and appliances, cabinets with hidden hinges for a sleek look, loads of counter space, plus plenty of storage.





37VL5 Solid wood slide out fascia surrounds Nitro's plush, three seat, Zero wall recliner sofa with integrated lumbar support, heated massage, LED lights, and cup holder. An above garage loft is a great sleeping place for kids, or serves as additional storage. An access ladder stows away in the garage. (Gunmetal décor shown)



See XLR videos and virtual tours at www.forestriverinc.com/XLR

37VL5 Our unique V-nose bedroom offers a huge wardrobe slide out with drawers, cross ventilation windows and exceptional head board storage.

NITRO

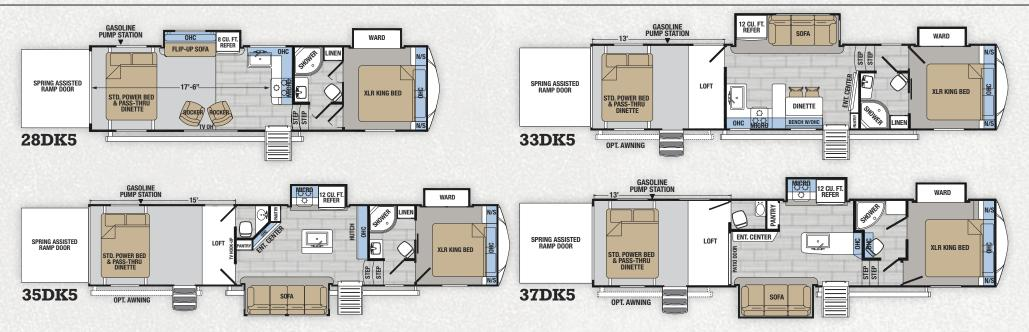
WELL PLANNED LIVING SPACES

At the end of the day, the right Toy Hauler delivers the best of both worlds – a relaxing retreat after an exciting day's adventure, and a safe, secure shelter for your toys, dogs, gear, equipment – anything!

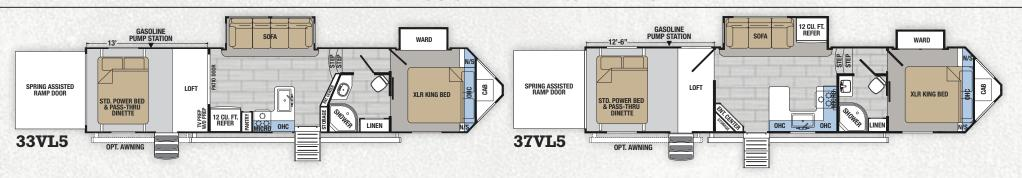




FIFTH WHEELS



V-NOSE FIFTH WHEELS



V-NOSE FIFTH WHEELS FIFTH WHEELS

				TIL TIL WILLIAM		
MODEL	28DK5	33DK5	35DK5	37DK5	33 VL 5	37 VL 5
Hitch Weight (lbs)	2380	2520	2810	2465	2525	2780
UVW	10665	12454	13299	12229	12548	12859
Cargo Capacity	5661	4066	3511	4236	3977	3921
Exterior Length	32'-8"	41'-1"	43'-8"	39'-5"	42'-9"	41'-4"
Exterior Height	12'-10"	12′-10″	12'-10"	12'-10"	12'-10"	12'-10"
Exterior Width	102"	102"	102"	102"	102"	102"
Fresh Water (gal)	102	102	102	102	102	102
Grey Water (gal)	80	80	80	80	80	80
Black Water (gal)	50	50	100	100	50	50
Awning Size	18′	18′	18′	18′	20′	18′

GVWR (Gross Vehicle Weight Rating) - is the maximum permissible weight of the unit when fully loaded. It includes all weights, inclusive of all fluids, cargo, optional equipment and accessories. For safety and product performance do NOT exceed the GVWR.

GAWR (Gross Axle Weight Rating) - is the maximum permissible weight, including cargo, fluids, optional equipment and accessories that can be safely supported by a combination of all axles.

UVW (Unloaded Vehicle Weight)* - is the typical weight of the unit as manufactured at the factory. It includes all weight at the units axle(s) and tongue or pin and LP Gas. The UVW does not include cargo, fresh potable water, additional optional equipment or dealer installed accessories.

*Estimated Average based on standard build optional equipment.

CCC (Cargo Carrying Capacity)** - is the amount of weight available for fresh potable water, cargo, additional optional equipment and accessories. CCC is equal to GVWR minus UVW. Available CCC should accommodate fresh potable water (8.3 lbs per gallon). Before filling the fresh water tank, empty the black and gray tanks to provide for more cargo capacity.

**Estimated average based on standard build optional equipment.

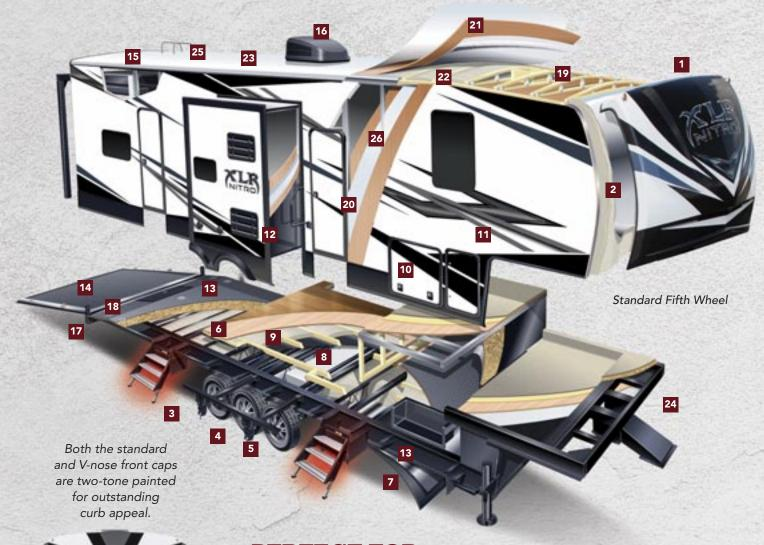
Each Forest River RV is weighed at the manufacturing facility prior to shipping. A label identifying the unloaded vehicle weight of the actual unit and the cargo carrying capacity is applied to every Forest River RV prior to leaving our facilities. The load capacity of your unit is designated by weight, not by volume, so you cannot necessarily use all available space when loading your unit.

DECOR






CONSTRUCTION



- 1. Gel coat fiberglass radius cap
- 2. Radiant foil barrier
- 3. 7,000 lb. E-Z Lube Dexter Axles (FW)
- 4. 16" E-rated tires
- 5. Nitro filled radial tires
- 6. 5/8" Plywood floor decking
- 7. Fully enclosed underbelly
- 8. Holding tanks secured by frame cradle
- **9.** 3" Wood floor joists with fiberglass insulation (Most models)
- 10. Slam latch compartment doors
- 11. High gloss fiberglass exterior
- 12. Laminated and insulated slide out end walls/roof
- **13.** 1" Garage floor decking with rubberized flooring (FW)
- 14. 8 Ft. easy lift, 3,000 lb. ramp door
- 15. One piece rubber roof
- 16. 13,500 BTU air conditioner
- 17. Rear electric stabilizer jacks
- 18. Steel anchor plates for 5,000 lb. tie downs
- 19. High efficiency A/C duct system
- **20.** Vacuum bonded sidewall with block foam insulation
- 21. 3/8" Roof decking
- 22. Fiberglass insulation plus radiant foil barrier
- 23. Attic vents
- 24. 102" Widebody construction
- 25. Full walk on roof
- 26. 2" Aluminum framed sidewalls



See XLR videos and virtual tours at www.forestriverinc.com/XLR



PERFECT FOR SHORT BED TRUCKS

XLR offers two V-Nose models that are unique to the Toy Hauler industry. The aerodynamic V-nose front end provides a better turning radius and allows towing without a slider hitch on short bed trucks, plus improves fuel economy. Insects bounce right off the V-nose resulting in quicker clean up. (33VL5 and 37VL5)



6

STANDARDS & OPTIONS



Generator Prep (Generator not included)

15 000 BTU Ducted

Roof A/C

E-Z Lube® and

Nev-R-Adjust® Axles

Mobile Fuel Station



N.O.S. Red Light **Under Solid Entry** Steps



JBL Marine Grade **Outside Speakers**



50 AMP Service with Transfer Switch



Suspension Enhancement System









■ High-Capacity Water Pump

INTERIOR DECORS

■ Solar Power Pre-Wired Roof

■ 80% Tint Radius Safety Glass

■ Gunmetal ■ Mica

■ Backup Camera Prep

(2) 30 LB. LP Bottles

■ 30" Radius Entry Door

■ Exterior Marine Grade

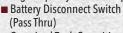
■ Black Tank Flush

EXTERIOR

■ 18K Pin Box

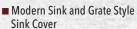
Windows

Speakers



- Oversized Tank Capacities
- Collapsible Ladder





- Residential Faucet
- .9 Cu. Ft. Black Convection Microwave
- Residential One-piece Countertops
- 3-Burner Drop-in Cooktop with Glass Cover
- 12 Cu. Ft. Gas/Electric Refrigerator (N/A 28DK5 - 8CF)

BATHROOM

- Skylight Over Shower
- Medicine Cabinet with Mirror
- Porcelain Toilet
- Residential Glass Enclosure
- **■** Linen Storage
- Dual Entrance

INTERIOR

- Decorative Glass Cabinet Door Inserts (Kitchen Upper)
- Solid Core Cabinet Stiles
- Hidden Hinge Residential **Cabinet Hardware**
- Ball Bearing Full Extension Drawer Glides
- Large Panoramic Windows
- Upgraded Residential Furniture
- Hardwood Maple Cabinet **Door Frames**

- 2-Zone/CD/DVD/Sound System with JBL Speakers
- LCD Living Room TV

CONSTRUCTION

- Performance Fiberglass Exterior
- Two-Tone Automotive Painted Fiberglass Cap
- One-piece Roof Membrane with 12-Year Warranty
- Ducted Roof A/C **Distribution System**
- Insulated Storage Doors
- Magnetic Storage and **Entry Door Latches**
- Laminated Aluminum Framed Rear Ramp Door
- Vacubonded Aluminum Framed Side Walls
- Laminated Alum Framed **End Walls and Roof** Slide Rooms
- Residential Wood Framed Main Floor
- 5" Radius Wood Framed Roof
- Gas/Electric Water Heater

BEDROOM

- Master Suite with 66" x 80" XLR King
- Solid Bedroom Door (Master Suite)
- Oversized Underbed
- Storage ■ Residential Bedspread
- Residential Styled Headboard
- TV and Cable Prep
- USB and 110V Outlet at Nightstand

OPTIONAL ITEMS

- Off Grid Package (5.5 Onan Gen - 44 Amps MAX)
- VIP Party Deck and Rear Electric Awning
- VIP Party Deck Steps
- Second 13.5K A/C Bedroom
- **■** Energy Management System with (3) High Efficiency A/C's

XTENDED SEASON PACKAGE -

Mandatory

- Radiant Foil Insulation Technology - Roof and Underbelly
- MaxxAir Power Roof Vent IPO 12V Fan - Main Bath
- Screen Wall/Tent Wall **Privacy and Window Inserts**
- Fully Enclosed Underbelly
- 12 Volt Heated Tank Pads

ULTIMATE PACKAGE 2 -

Mandatory

- Off Grid Prep (Gen Prep, Mobile Fuel Station and Solar Roof Prep)
- Single Electric Bed with Max Clearance Pass-thru Dinette
- 50AMP Service with Transfer Switch
- MORryde CRE 3000 Suspension Enhancement
- Upgraded Main Entry Step
- Upgraded Main Awning with LED Lights
- Upgraded Main Entry Door with Window and **Friction Hinges**
- Aluminum Wheels
- EZ-Lube® and Nev-R-Adjust® Axles
- Radial Tires with Nitrofill and No Fuss Warranty
- Full Sized Spare Tire
- 15 BTU Ducted Roof A/C
- 5,000 lb. Rated D-rings -Garage Cargo
- Electric Stabilizing Jacks Rear







Upgraded Quad Main Entry Steps

Rear Vision Camera

Solar Roof Prep

Pre-wire



Electric Awning with LED Lights

MaxxAir Power Roof

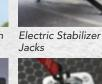
Solid Surface Kitchen

Countertop

Single key

lock system

Vent Bathroom



5,000 Lb. Rated Cargo D-rings





Aluminum Wheels. Radial Tires with Nitrofill and No Fuss Warranty, Full Sized Spare Tire




Main Entry Door with

Friction Hinge

Single Electric Bed with Max Clearance Pass Thru Dinette







RAMPED UP VERSATILITY



Versatility is what Nitro Toy Haulers are all about. Designed to hold today's most popular side-by-sides, 4-wheelers, motorcycles, grills, kayaks and bicycles, this "flex-room" living space grows with you and converts to fit your lifestyle. The max clearance dinette features a an electric bed your kids will never outgrow, that allows a full 8' of roll cage clearance for your toys. Let in the fresh air! Nitro's garage becomes the perfect bug-free outdoor dining area with the optional roll up Hid-n-screen. Whether you're off for an extended adventure or you're a weekend warrior, XLR Nitro has the comfort, convenience and the right floorplan configurations to hold all your gear in major style.

NITRO

XLR Nitro by Forest River

2421 Century Drive ■ Goshen, IN 46528 ■ Phone: 574-642-0438
E-mail: XLRinfo@forestriverinc.com ■ #XLRtoyhaulers
www.forestriveraccessories.com

See XLR videos and virtual tours at www.forestriverinc.com/XLR





YOUR XLR NITRO DEALER



PRE-DELIVERY INSPECTION FACILITY

20,000 square feet of quality assurance. The bare essentials for a premium product. This state-of-the-art facility gives immediate daily feedback to production for quality assurance in every unit built.



24/7 EMERGENCY ROADSIDE ASSISTANCE WITH VEHICLE PURCHASE

TOWING
JUMP-STARTS
TIRE CHANGES
FLUID DELIVERY
LOCKOUT
SERVICE

WINCH-OUT MOBILE MECHANIC TECHNICAL SUPPORT DEALER LOCATOR SERVICES



***VALID FOR 1 YEAR FROM DATE OF PURCHASE**





Learn More

Scan this barcode using a QR Reader on your smart phone to learn more about Forest River.



FOREST RIVER OWNER "DIGITAL KIT" APP

Now you can have your Owner's Manual with you wherever you are. Download our FREE App from the App Store or Google Play and you'll have the information

right at your fingertips.



www.ForestRiverBuyLocal.com

Actual towing capacity is dependent on your particular loading and towing circumstances, which includes GWR, GAWR and GCWR, as well as adequate trailer brakes. Please refer to the Owners Manual of your vehicle for further information. All information contained in this brochure is believed to be accurate at the time of publication. However, during the model year, it may be necessary to make revisions and Forest River, Inc., reserves the right to make all such changes without notice, including prices, colors, materials, equipment and specifications as well as the addition of new models and the discontinuance of models shown in this brochure. Therefore, please consult with your Forest River dealer and confirm the existence of any materials, design or specifications that are material to your purchase decision. ©2019 XLR, a Division of Forest River, Inc., a Berkshire Hathaway company. All Rights Reserved. 3/19