

By Coachmen







THE ULTIMATE TOURING VEHICLE

More standard features than any other B-Class on the market today. Comfort and luxury at no extra cost!

TOP 10 FEATURES

TOMER SE

- 1. Li3 600AMP HR Lithium Battery System IPO 2.5 Onan LP Generator
- 2. 12V/110/LP Truma Combi Eco Plus Furnace/Water Heating System
- 3. Custom High Gloss Hardwood Cabinetry with Radius Doors and Soft Close Hinges
- 4. Fusion In-Dash 9" HD Radio with AM/FM/CD/DVD, Bluetooth, GPS, Back Up Camera and Sirius/XM
- 5. Pull-down Rear Screen and Shade -STANDARD
- 6. Thetford 12V Macerator Waste Disposal System
- 7. Upgraded Firefly Multi-Plex Wiring Touchscreen



Truma Combi™, the 12V/110, lightweight, forced-air furnace that provides both heat and warm water



Custom high gloss hardwood cabinetry with radius doors and soft close hinges

8

9

10

Standard 100 Watt

Solar Panel with

200W and 300W

Optional

Onan MicroLite

2.5kw LP

Generator

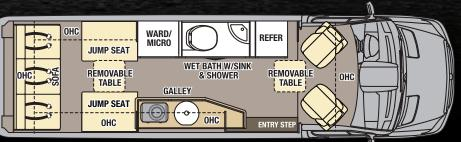
Power armless awning

with LED lights and

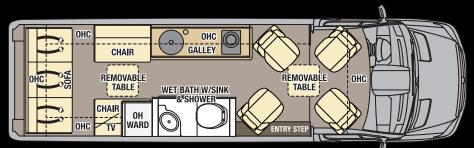
wind sensor



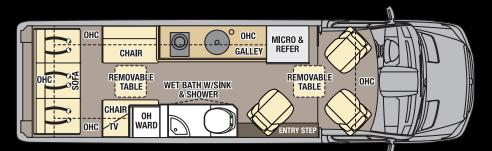
The Galleria in-dash infotainment center has it all! This deluxe entertainment package includes AM/FM/CD/DVD, XM Sirius radio MP2 Plustooth USP/SD slot. Carmin CPS pavigation



24FL – Power Sofa with Double Captains Chairs



24Q – Power Sofa with Quad Captains Chairs



8. Standard 100 Watt Solar Panel with 200W and 300W Optional



9. Onan MicroLite 2.5kw LP Generator

10. Carefree Power Armless Awning with LED Lights and Wind Sensor

TOP CHASSIS FEATURES

- Mercedes 3.0L Turbo V6 Diesel
- 5-Speed Automatic Transmission
- Blind Spot Monitoring/Lane Assist Sensor
- ESP Electronic Stability Program
- Collision Avoidance Indicator
- Front Window and Side Airbags
- High Beam Assist
- Back-up Camera
- Heated Side View Mirrors
- Heated Front Swivel Seats
- Multi-function Steering Wheel
- Xenon Head Lamps and Fog Lamps
- Head Lamp Washer
- 5,000 Lb. Tow Hitch with 7-Pin Wiring Connector

EXTERIOR COLORS









FREE MEMBERSHIP

plus a back-up camera monitor and premium speakers.



Pull-down rear screen and shade – STANDARD



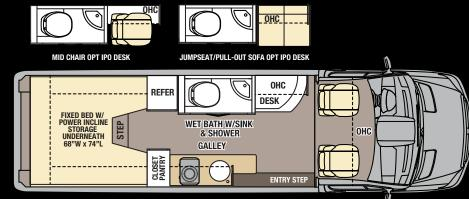
Thetford 12V macerator waste disposal system

НОМЕ					4:53AI
	_		OFF	FRESH GREY	
Ø		Light Master		100% 0%	100% Disc.
Ф	EXT	Awning	RET	🐼 (Vater Pump
	72°			House	GEN Running Stor
8	\$	75°		Chassis	44.4Hrs
\$				14.4V Ø	AGS ENABLED

Upgraded Firefly Multi-Plex wiring touchscreen

Find us on Facebook

To learn more about Coachmen RV and our products, and see how Coachmen is making the easy life easier, contact us today. 423 N. Main Street ◆ P.O. Box 30 ◆ Middlebury, IN 46540 (800) 353-7383 ◆ www.coachmenrv.com/galleria ◆ fb.me/coachmenrv 24T – Power Sofa with Triple Captains Chairs



NEW! 24A – Rear Bed with Double Captains Chairs

				NEW!
MODEL	24FL	24Q	<u>24T</u>	24A
Chassis	Mercedes	Mercedes	Mercedes	Mercedes
	3500 Ext.	3500 Ext.	3500 Ext.	3500 Ext.
Engine	V-6 3.0L	V-6 3.0L	V-6 3.0L	V-6 3.0L
Horsepower	188	188	188	188
Torque	325	325	325	325
Wheelbase	170″	170″	170″	170″
GVWR	11030	11030	11030	11030
GCWR	15250	15250	15250	15250
UVW	8946	9028	9039	TBD
CCC	2084	2002	1991	TBD
Interior Height	6'2"	6'2"	6'2"	6'2"
Exterior Width	6′11″	6'11"	6′11″	6′11″
Exterior Height				
(w/AC)	9'9"	9'9"	9'9"	9'9"
Exterior Length	24′3″	24'3"	24′3″	24'3"
Tow Capacity	5000	5000	5000	5000
Hitch Weight	500	500	500	500
Fuel Capacity (Gal.)	24.5	24.5	24.5	24.5
LP Capacity	41	41	41	41
Fresh Water (Gal.)	30	30	30	30
Grey Water (Gal.)	22	22	22	22
Black Water (Gal.)	26	12	12	18
Awning	13′1″	13′1″	13′1″	13′1″

GVWR (Gross Vehicle Weight Rating) - is the maximum permissible weight of the unit when fully loaded. It includes all weights, inclusive of all fluids, occupants, cargo, optional equipment and accessories. For safety and product performance do NOT exceed the GVWR.

GCWR (Gross Combined Weight Rating) - Is the maximum permissible loaded weight of your motor home and any towed trailer or towed vehicle. Actual GCWR of this vehicle may be limited by the sum of the GVWR and the installed hitch receiver maximum capacity rating; see hitch rating label for detail.

GAWR (Gross Axle Weight Rating) - is the maximum permissible weight, including cargo, fluids, optional equipment and accessories that can be safely supported by each axle.

UVW (Unloaded Vehicle Weight)* - is the typical weight of the unit as manufactured at the factory. It includes all weight at the unit's axle(s), including full fuel, all fluids and LP Gas. The UVW does not include cargo, fresh potable water, additional optional equipment or dealer installed accessories.

*Estimated Average based on standard build optional equipment.

CCC (Cargo Carrying Capacity)** - is the amount of weight available for fresh potable water, cargo, passengers, additional optional equipment and accessories. CCC is equal to GVWR minus UVW. Available CCC should accommodate fresh potable water (8.3 lbs per gallon). Before filling the fresh water tank, empty the black and gray tanks to provide for more cargo capacity. **Estimated average based on standard build optional equipment.

Each Forest River RV is weighed at the manufacturing facility prior to shipping. A label identifying the unloaded vehicle weight of the actual unit and the cargo carrying capacity is applied to every Forest River RV prior to leaving our facilities.

The load capacity of your unit is designated by weight, not by volume, so you cannot necessarily use all available space when loading your unit. Actual towing capacity is dependent upon your particular loading and towing circumstances, which includes the GVWR, GAWR and GCWR as well as adequate trailer brakes. Please refer to the Operator's Manual of your vehicle for further towing information.

All information contained in this brochure is believed to be accurate at the time of publication. However, during the model year, it may be necessary to make revisions and Forest River, Inc., reserves the right to make all such changes without notice, including prices, colors materials, equipment and specifications as well as the addition of new models and the discontinuance of models shown in this brochure Therefore, please consult with your Forest River dealer and confirm the existence of any materials, design or specifications that are material to your purchase decision. ©2018 Galleria by Coachmen, a Division of Forest River, Inc., a Berkshire Hathaway company. All Rights Reserved. 12/18