

**PROVIDING OUTDOOR FUN SINCE 1974.** 

SIGNATURE

SIGNATURE



TRAILERS

TRAVEL

ROCKWOOD

ROOS, MINI LITES, ULTRA LITES & SIGNATURE TRAVEL TRAILERS



# Over 40 Years of Excellence

### FROM HUMBLE BEGINNINGS, ROCKWOOD HAS EMERGED AS AN INDUSTRY LEADER IN THE MANUFACTURING OF LIGHT WEIGHT TRAVEL TRAILERS, FIFTH WHEELS AND CAMPING TRAILERS.

Located in Millersburg, IN since 1974, Rockwood has been supported by this community and the local families residing there. These families have helped provide the hundreds of workers that have brought their dedication to quality workmanship, respect for their fellow workers and a commitment to an uncompromising work ethic to make a major contribution to this company's success. Founded on the principle of providing superior value and service while remaining in tune with customer's preferences, Rockwood has become the ultimate luxury product in the light weight trailer market, proudly showcasing more innovative floor plans, appealing features and refined interior appointments than any others in its class.





## TODAY, ROCKWOOD REMAINS COMMITTED TO INSURING THAT OUR CUSTOMERS ENJOY THEIR CAMPING EXPERIENCES.

Through the utilization of our experienced work force, "state of the art" lamination facility, modern production plants and detailed assembly processes our aim is to continue to provide our customers with the best built product possible at an unmatched value.





## Roo

### MAKING YOUR INVESTMENT GO A LONG

WAY. Rockwood takes pride in packing the most value possible into our Roo series. With a wide variety of floor plans available and built in standards second to none, we are sure you will find a Rockwood Roo that fits your needs. Built in value in all we do!



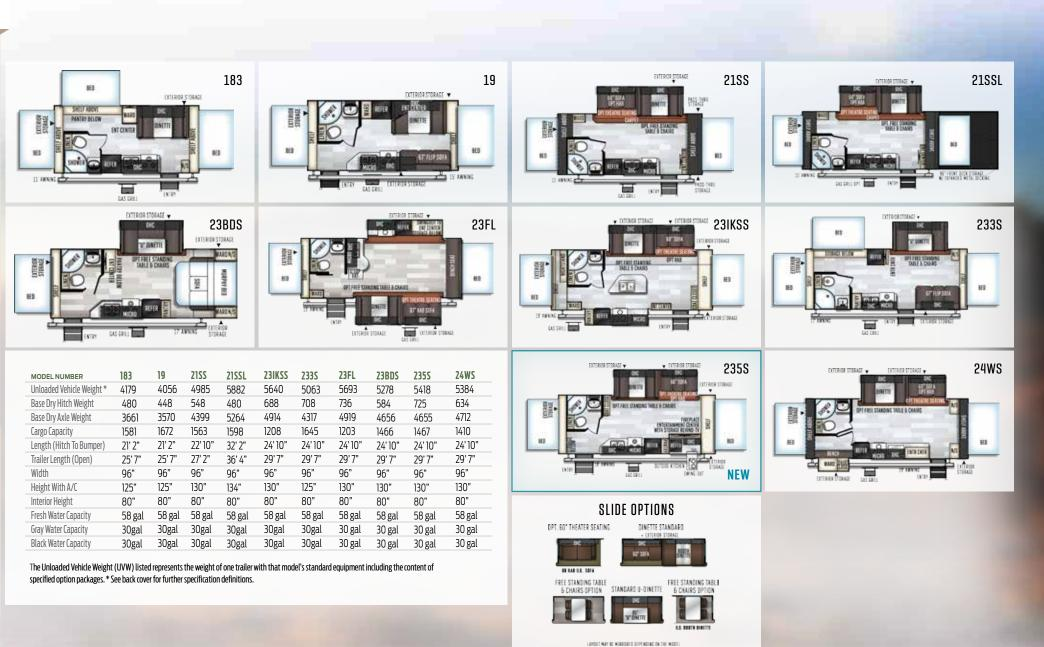


**Optional White Exterior** 



Standard Champagne Exterior





# Rockwood Roo

### **STANDARDS & OPTIONS**

MODELS	R
STANDARD PACKAGES	PKG. G
Square Bunk Ends W/ Attached Boots & Aircraft Cable	S
Automotive Grade Easy Latch Bunk Latch/Lock	S
Aluminum Cage Dinette Base	S
6 Sided Aluminum Cage Construction	S
Vacuum Laminated 1 Piece Roof and Walls	S
Enclosed Underbelly	S
4 Frame Mounted Stabilizer Jacks	S
Torsion Axle, Rubber-Ryde Suspension	S
Nitro Filled Radial Tires	S
Polished Alloy Wheels	S
LED TV W/ Multi-directional Antenna	S
WIFI Ranger WIFI Booster Sky 4	S
Prewire for Back Up Camera and Solar	S
Multi Zone Stereo W/ DVD/CD/AM/FM and Bluetooth Control	S
Outside Speakers	S
13,500 BTU Roof AC	S
Night Shades	S
Double Bowl Undermount Kitchen Sink	S
Solid Surface Kitchen Countertops	S
Recessed Cooktop W/ Flush Mount Cover	S

MODELS	R
Microwave Oven	S
Double Door Auto Gas/Elec. Large Refrigerator	S
Quick Recovery Water Heater w/ Interior Gas and Electric Switches	S
Power Awning	S
Black Tank Flush	S
Spare Tire W/ Carrier and Cover	S
Tinted Bonded Frameless Windows	S
Automotive Front Windshield 23BDS Only	S*
INTERIOR FEATURES	
Slatewood Interior	S
American Maple Interior	0
Decorative Slide Out Fascia	S
Solid Wood Cabinet Doors and Drawer Fronts	S
Screwed and Glued Wood Cabinetry	S
Residential Full Extension Metal Drawer Guides	S
Engineered Mold and Mildew Resistant Floor Covering	S
Ducted Furnace	S
13,500 BTU Ducted Air (N/A 183, 19, )	S*
15,000 BTU A/C	0
13,500 Roof A/C (Std. 183, 19)	S*

MODELS	R
Carbon Monoxide Detector	S
12 Volt Power Plug Hook-up	S
CSA (Canadian Standards)	0
Monitor Panel Switch Station	S
55 Amp Converter With Charger	S
Battery Disconnect Switch	S
Ceiling LED 12 Volt Interior Lighting	S
Bunk Fan/Light Combination with Each Bed End	S
Mounted 24" LCD TV	S
Bedroom Mounted 24" LCD TV (Opt. R: 23IKSS, 233S Only)	0*
Mounted 32" LCD TV R: 24WS, 21SS, 21SSL, 23IKSS, 23BDS, 24WS	S*
43" TV" (23FL, 235S Only)	S*
MP3 Player Hook-Up	S
Premium Soundbar (Where applicable)	S*
Decorative Valances	S
Heated Theater Seating ILO Sofa (Opt. 21SS, 21SSL, 23BDS,	
23FL, 23IKSS, 24WS, 235S Only)	0*
Deluxe Tri-Fold Sleeper Sofa (Per floorplan)	0*
Family Dinette (Per floorplan)	S*
Spacious King-U-Style Dinette (Std.233S, 23BDS)	S*
Free Standing Table and Chairs (Per floorplan )	0*





MODELS	R
Stainless Steel Appliances Pkg.	0
Double Door Auto Gas / Elect. Refrigerator	S
3 Burner High Output Gas Range w/ Glass Stove Top Cover	S
Gas Oven	S
Counter Top Extension (Per floorplan)	S*
Water-Pur Filtration System	S
Shower Miser Water Saver System	S
Tub Surround	S
Radius Glass Door Shower (Per floorplan)	S*
Bathroom Skylight	S
Water Heater By-Pass Kit	S
Foot Flush Toilets	S
Two Maxxair® Ventilation Fan and Vent Cover	S
Murphy Bed w/ Under Sofa Storage System and Outside Access	
for Unmatched Floor Plan Flexibility (23BDS Only)	S*
Heated Mattress	S*
Fireplace 235S Only	S*
WIFI Ranger WIFI Booster Sky 4	S

MODELS	R
EXTERIOR FEATURES	
Magnetic Compartment Door Catches	S
Aluminum Fold In Steps. Double or Triple Entry Step Per Flooplan	S
Fully Aluminum Frame (Floor, Sidewall, & Roof)	S
Insulation Factors R-7 Side Wall, R-12 Floor and R-14 Ceiling	S
Radius Roofs w/ Interior Vaulted Ceilings	S
Vinyl / Rubber Composite Roofing Membrane	S
360 Siphon Vent Cap on all black tanks	S
T V Antenna w/ Cable & Satellite Hook-Up	S
Rear Observation Camera Prep w/ Molded Mounting Plate	S
Laminated Champagne Colored Fiberglass Sidewalls	S
White Two Tone Laminated Fiberglass Sidewalls w/ Graphics Package	0
Distinctive Black Exterior Trim	S
Electric Slide-Out (All Slide Out Models)	S
Lower Front Diamond Plate Panel	S
Easy to Reach Lockable Bed Latch System	S
Bed Cable System (No Poles)	S
Tongue Mount Bike Rack 23BDS Only	0*
Power Awning With Adjustable Rain Dump and LED Lighting	S
Outside RVQ Grill w/LP Hook Up	S
Awning Slide Topper	0

MODELS	R
Radius Entrance/Screen Door	S
Friction Hinge Entrance Door	S
Large Assist Grab Handles	S
Thermopane Windows	O
Outside Shower	S
1/2 Sliding Storage Tray ( Opt. 21SS, 21SSL, 23BDS, 23FL )	0
Outside Antifreeze Stations	S
Two-20 Lb Gas Bottles	S
Molded Bottle Cover	S
Surface Coated Steel I-Beam Frame	S
8' X 8' Front Storage Deck: 1300 LBS. Max Capacity (21SSL Only)	S*
Fuel Station with 18 Gallon Capacity (Gasoline Only) (Opt. 21SSL Only)	O
Toylok Mounted Locking System (21SSL Only)	S*
Power Tongue Jack	0
Easy Lube Axles and Nev-R Adjust Brakes	S
Radial Tires w/ Nitro Fill	S
MoRyde fold out Entry Steps	S*
Off Road Package (Includes: 15" Off Road Tires and Aluminum Wheels 21	SSL
Only)	S*
Electronically Controlled Heated Holding Tanks	0
Black Water Flush	S

**R** = ROO, **S** = STANDARD, **O** = OPTIONAL, -- NOT AVAILABLE, \* = SELECTED MODELS

## Mini Lite

### MAKING YOUR INVESTMENT GO

A LONG WAY. Rockwood takes pride in packing the most value possible into our Mini Lite series. Finding the perfect fit for the specific needs of your active family is made easier by the wide variety of floor plans available. Each model comes packed with features to give you flexibility you won't find in comparable products.



Standard Champagne Exterior

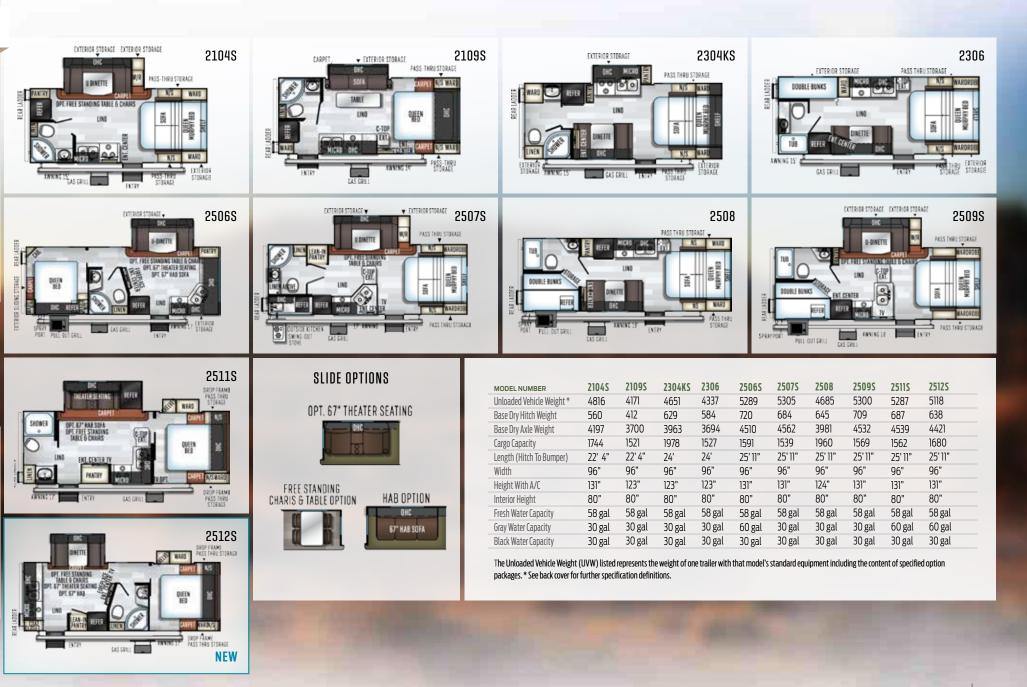


**Optional White Exterior** 









## Rockwood Mini Lite

### **STANDARDS & OPTIONS**

MODELS	ML
STANDARD PACKAGES	PKG. D
Aluminum Cage Dinette Base	S
6 Sided Aluminum Cage Construction	S
Vacuum Laminated 1 Piece Roof and Walls	S
5/8" Plywood Tongue and Groove Sub Floor	S
Enclosed Underbelly	S
4 Frame Mounted Stabilizer Jacks	S
Torsion Axle, Rubber-Ryde Suspension	S
Nitro Filled Radial Tires	S
Polished Alloy Wheels	S
LED TV W/ Multi-directional Antenna	S
Prewire for Back Up Camera and Solar	S
Multi Zone Stereo W/ DVD/CD/AM/FM and Bluetooth Control	S
WIFI Ranger WIFI Booster Sky 4	S
Outside Speakers	S
Maxxair® Ventilation Fan and Vent Cover	S
13,500 BTU Roof AC	S
Night Shades	S
Double Bowl Undermount Kitchen Sink	S
Solid Surface Kitchen Countertops	S
Roller Bearing Drawer Guides	S

MODELS	ML
Recessed Cooktop W/ Flush Mount Cover	S
Microwave Oven	S
Double Door Auto Gas/Elec. Large Refrigerator	S
Quick Recovery Water Heater w/ Interior Gas and Electric Switches	S
Power Awning	S
Black Tank Flush	S
Spare Tire W/ Carrier and Cover	S
Tinted Bonded Frameless Windows	S
Outside Grill	S
Automotive Front Windshield	S
MORyde Strut Assist Fold In Step	S

### **INTERIOR FEATURES & OPTIONS**

Slatewood Interior	S
American Maple Interior	0
Decorative Slide Out Fascia	S
Screwed and Glued Wood Cabinetry	S
Hardwood Cabinet Doors and Drawer Fronts	S
Residential Full Extension Metal Drawer Guides	S
Engineered Mold and Mildew Resistant Floor Covering	S
Ducted Furnace	S

MODELS	ML
13,500 BTU Ducted Air	S
15,000 BTU A/C	0
Carbon Monoxide Detector	S
12 Volt Power Plug Hook-up	S
CSA Standards (Canadian Standards)	0
Monitor Panel Switch Station	S
55 Amp Converter With Charger	S
Battery Disconnect Switch	S
Recessed Ceiling LED 12 Volt Interior Lighting	S
Mounted 24" LCD TV	S*
Bedroom Mounted 24" LCD TV, 2506S, 2511S, 2512S Only)	0*
Mounted 32" LCD TV, 2506S, 2507S, 2508 , 2509S, 2511S, 2512S	S*
Digital AM/FM/CD/DVD w/ Remote	S
MP3 Player Hook-Up	S
Premium Soundbar (Where applicable)	S*
Decorative Valances	S
Heated Theater Seating w/USB Ports Std, 2511S	S*
Heated Theater Seating w/USB Ports ILO Sofa (Opt. 2506S,2512S )	0*
Deluxe Tri-Fold Sleeper Sofa (Per floorplan)	0*
Family Dinette (Per floorplan)	S*
Spacious King-U-Style Dinette (Std. 2104S, 2504S, 2506S, 2507S, 2509S	) S*





MODELS	ML
Power Awning With Adjustable Rain Dump and LED Lighting	S
Awning Slide Topper	0
Entrance/Screen Door	S
Friction Hinge Entrance Door	S
Large Assist Grab Handles	S
Radius Corner Exterior Door	S
Thermopane Windows	0
Outside Grill Prep	S
Outside Shower	S
Outside Antifreeze Stations	S
Two-30 Lb Gas Bottles	S
Molded Bottle Cover	S
Surface Coated Steel I-Beam Frame	S
Power Tongue Jack	0
Easy Lube Axles and Nev-R Adjust Brakes	S
Radial Tires w/ Nitro Fill	S
Electronically Controlled Heated Holding Tanks	0
Black Water Flush	S
MORyde Entry steps	S

MODELS	ML
Free Standing High Pressure Laminated Table	S*
Free Standing Table and Chairs (Per floorplan )	0*
Stainless Steel Appliances	0
Double Door Auto Gas / Elect. Refrigerator	S
Shaker Style Refrigerator Panel on Slatewood,	
Raised Refrigerator Panel on Maple Opt.	0
3 Burner High Output Gas Range w/ Glass Stove Top Cover	S
Gas Oven	S
Under Mount Double Bowl Kitchen Sink w/ Sink Cover	S
Counter Top Extension (Per floorplan)	S*
Water-Pur Filtration System	S
Shower Miser Water Saver	S
Tub Surround	S
Radius Glass Door Shower (Per floorplan)	S*
Night Shades	S
Bathroom Skylight	S
110 DSI Gas/Electric Six Gallon "Quick Recovery" Water Heater By-Pass Kit	S
Foot Flush Toilets	S
Extra Maxxair® Ventilation Fan and Vent Cover	0
Murphy Bed w/ Under Sofa Storage System and Outside Access	
for Unmatched Floor Plan Flexibility (Per floorplan)	S

MODELS	ML
Heated Mattress	S
Fireplace 2512S & 2506S Only	S
EXTERIOR FEATURES & OPTIONS	
Magnetic Compartment Door Catches	S
Aluminum Fold In Steps. Double or Triple Entry Step Per Flooplan	S
Fully Aluminum Frame (Floor, Sidewall, & Roof)	S
Insulation Factors R-7 Side Wall, R-12 Floor and R-14 Ceiling	S
Radius Roofs w/ Interior Vaulted Ceilings	S
Vinyl / Rubber Composite Roofing Membrane	S
360 Siphon Vent Cap on all black tanks	S
T V Antenna w/ Cable & Satellite Hook-Up	S
Rear Observation Camera Prep w/ Molded Mounting Plate	S
Rear Ladder	S
Laminated Champagne Colored Fiberglass Sidewalls	S
White Two Tone Laminated Fiberglass Sidewalls w/ Graphics Package	0
Distinctive Black Exterior Trim	S
Electric Slide-Out (All Slide Out Models)	S
Lower Front Diamond Plate Panel	S
Bike Rack Ladder Attachment	0
Tongue Mount Bike Rack	0

## Ultra Lite Travel Trailers

YOU WILL LOVE WHAT YOU FIND IN OUR FLOOR PLANS. Our trailers are packed full of quality features in order to bring to you one of the best values in the light weight market. There are spacious flush floor slides, comfortable stylish sofas and wide dinettes with easily adjustable legs. Our Ultra Lite series offers lots of room and amenities while still being a 1/2 ton towable Travel Trailer.



Standard Champagne Exterior




**Optional White Exterior** 













MODEL NUMBER	2304DS	2604WS	2606WS	2608BS	2609WS	2612WS	2706WS	2707WS	<b>2902WS</b>	2906RS	2910SB	2911BS	2912BS
Unloaded Vehicle Weight*	5654	6358	6158	6608	6269	6229	6740	7239	7148	7981	7854	7699	7854
Base Dry Hitch Weight	690	782	908	796	854	738	844	745	770	900	810	1095	952
Base Dry Axle Weight	4905	5517	5191	5753	5356	5432	5837	6435	6319	7022	6985	6545	6843
Cargo Capacity	2036	2424	1790	2188	1625	2509	2104	1506	2422	1719	1756	2196	1898
Length (Hitch to Bumper)	25'	29' 9"	29' 9"	29' 11"	29' 9"	29' 9"	32'10"	32' 3"	33' 9"	35' 2"	35' 2"	35' 2"	35' 2"
Width	96"	96"	96"	96"	96"	96"	96"	96"	96"	96"	96"	96"	96"
Height (w/ AC)	134"	134"	134"	134"	134"	134"	134"	134"	134"	134"	134"	134"	134"
Fresh Water Capacity	60 gal	60 gal	60 gal	60 gal	60 gal	60 gal	60 gal	60 gal	60 gal	60 gal	60 gal	60 gal	60 gal
Gray Water Capacity	45 gal	45 gal	90 gal	90 gal	90 gal	45 gal	90 gal	90 gal	90 gal	45 gal	45 gal	45 gal	90 gal
Black Water Capacity	45 gal	45 gal	45 gal	45 gal	45 gal	45 gal	45 gal	45 gal	45 gal	45 gal	90 gal	45 gal	45 gal

The Unloaded Vehicle Weight (UVW) listed represents the weight of one trailer with that model's standard equipment including the content of specified option packages. \* See back cover for further specification definitions.

# Rockwood Ultra Lite Travel Trailers

### **STANDARDS & OPTIONS**

MODELS	Π
STANDARD PACKAGES INCLUDE:	PKG. F
Aluminum Bed and Dinette Base	S
6 Sided Aluminum Cage Construction	S
Vacuum Laminated 1 Piece Roof and Walls	S
Enclosed Underbelly	S
4 Frame Mounted Stabilizer Jacks	S
Power Awning w/ Adjustable Rain Dump and LED Light Strip	S
Torsion Axle, Rubber-Ryde Suspension	S
Nitro Filled Radial Tires	S
Polished Alloy Wheels	S
LED TV w/ Multi-directional Antenna	S
Wifi Ranger Wifi Booster Sky 4	S
Multi Zone Stereo w/ DVD/CD/AM/FM / MP3 Player Hook Up	
and Bluetooth Control	S
Slam Latch Baggage Doors	S
Magnetic Door Holds	S
Outside Speakers	S
13,500 BTU Ducted Roof A/C	S
Under Mount Double Bowl Kitchen Sink w/ Residential Style Faucet	S
Solid Surface Kitchen Countertops	S
Recessed 3 Burner Cooktop and Large Oven w/ Flush Mount Cover	S

MODELS	Π
Roller Bearing Drawer Guides	S
Microwave Oven	S
Double Door Auto Gas/Elec. Large Refrigerator	S
Serta Memory Foam Mattress	S
Quick Recovery Auto Ignition Gas/Electric Water Heater	S
Shower Miser Water Saver System	S
Black Tank Flush	S
360 Siphon Black Water Vent	S
Spare Tire Carrier and Cover	S
Outside RVQ Grill w/LP Hook up	S
Tinted Bonded Frameless Windows	S
Automotive Windshield	S
Rear Observation Camera Prep w/ Molded Mounting Plate	S
Solar Panel Prep	S
MORyde Strut Assist Fold In Step	S
INTERIOR FEATURES	
Slatewood Interior	S
American Maple Interior	0
Screwed and Glued Wood Cabinetry	S
Residential Full Extension Metal Drawer Guides	S

MODELS	Π
Hardwood Cabinet Doors and Drawer Fronts	S
Decorative Slide Out Fascia	S
Engineered Mold and Mildew Resistant Floor Covering	S
Bedroom Carpet (N/A 2304DS)	0
Floor Ducted Furnace	S
50 Amp Service w/ 2nd A/C Prep (N/A 2304DS)	S*
15,000 BTU A/C	0
2nd Roof A/C w/ Chill Chaser Heat Strip and 50 Amp Service	
and Digital Dual Thermostat Control (NA2304DS)	0*
Fireplace (Std. 2608BS, 2707WS, 2902WS, 2906RS,2912BS)	S*
Carbon Monoxide Detector	S
12 Volt Power Plug Hook-up	S
CSA ( Cadanian Code)	0
Monitor Panel Switch Station	S
55 Amp Converter With Charger	S
Battery Disconnect Switch	S
Ceiling LED 12 Volt Interior Lighting	S
Bedroom Mounted 24" LCD TV (NA 2304DS)	0*
LCD TV w/ Premium Soundbar	S
Designer Valances w/ Lambrequin Arms	S
Day/Night Shades	S

STANDARDS & OPTIONS ARE SUBJECT TO CHANGE.



T	MODELS	Π
3	Awning Slide Topper	0
3	30" Primary Entrance/Screen Door	S
)	Friction Hinge Entrance Door	S
	Large Assist Grab Handles	S
*	Lighted Entry Step and Scare Light	S
	Thermopane Windows	0
	Large Dinette Picture Window	S
3	Outside Shower	S
3	1/2 Sliding Storage Tray (N/A 2304DS, 2604WS)	0*
3	Outside Antifreeze Stations	S
3	Two-30 Lb Gas Bottles	S
3	Molded Bottle Cover	S
)	Surface Coated Steel I-Beam Frame	S
3	Power Tongue Jack	0
3	Power Stabilizer Jacks	O
3	Easy Lube Axles and Nev-R Adjust Brakes	S
3	Electronically Controlled Heated Holding Tanks	0
)		

TT = ULTRA LITE TRAVEL TRAILER, S = STANDARD, O = OPTIONAL, -- NOT AVAILABLE, \* = SELECTED MODELS

MODELS	Π
Swivel Rocker Chair (Per Floor Plan)	S*
Swivel Rocker Recliners ILO Chaise Lounge (Opt. 2902WS)	0*
Heated Theatre Seating w/ Cup Holders and Removable Tables	
(Per Floorplan)	S*/ 0*
Deluxe Tri-Fold Sleeper Sofa (Per Floor Plan)	S*
Spacious King-U-Style Dinette (Std. 2304DS, 2609WS, 2706WS,	
2910SB, 2911BS)	S*
Free Standing High Pressure Laminated Table with Swing Level Legs	S*
Free Standing Table and Chairs	0*
Stainless Steel Appliances	0
Decorative Wood Refrigerator Panels	0*
Residential Sink Cover	S
Counter Top Extension (Per Floor Plan)	S*
Water-Pur Filtration System	S
Radius Glass Door Shower	S*
Large Shower w/ Sliding Glass Door (Std. 2606WS, 2609WS,	
2612WS, 2706WS, 2911BS)	S*
Bathroom Skylight	S
Water Heater By-Pass Kit	S

MODELS	Π
Foot Flush Toilets	S
Maxxair® Ventilation Fan and Vent Cover, Bathroom	S
Extra Maxxair® Ventilation Fan and Vent Cover	O
Murphy Bed w/ Under Sofa Storage System and Outside Access	
for Unmatched Floor Plan Flexibility (Std. 2304DS)	S*

### **EXTERIOR FEATURES**

Fully Aluminum Frame (Floor, Sidewall, & Roof)	S
Insulation Factors R-7 Side Wall, R-12 Floor and R-14 Ceiling	S
Radius Roofs w/ Interior Vaulted Ceilings	S
Vinyl / Rubber Composite Roofing Membrane	S
Laminated Champagne Colored Fiberglass Sidewalls	S
Laminated White / two toned Fiberglass Sidewalls	0
Electric Slide-Out (All Slide Out Models)	S
Decorative Frame Skirting	S
T V Antenna w/ Cable & Satellite Hook-Up	S
Rear Ladder	S
Bike Rack Ladder Attachment	0
Tongue Mount Bike Rack	0

## Signature BY ROCKWOOD

### THE FLOOR PLAN YOU WANT IN THE

SIZE YOU NEED. We have custom designed our trailers with the best in style and amenities while keeping your towing needs in mind. Quality craftsmanship and attention to detail have been put into our Signature trailers, all with you in mind. The fully equipped kitchens with comfortable dinettes and distinctive, spacious interiors are just a couple notable features.




Standard Champagne Exterior



**Optional White Exterior** 







# Signature by Rockwood

### **STANDARDS & OPTIONS**

MODELS	Π	MODELS
STANDARD PACKAGES INCLUDE:	PKG. B	LCD TV Wi
High Gloss Front Cap	S	Multi-dire
Automotive Windshield	S	Multi Zone
Fiberglass Exterior with Glossy Finish	S	Touch But
Aluminum Bed and Dinette Base	S	Thermost
6 Sided Aluminum Cage Construction	S	Torsion A
Vacuum Laminated 1 Piece Roof and Walls	S	Polished /
Tinted Bonded Frameless Windows	S	Spare Tire
Power Awning w/ Adjustable Rain Dump and LED Light Strip	S	Nitro Fille
Enclosed Underbelly	S	Slam Lato
13,500 BTU Ducted A/C with 50 AMP Service and Prepped for 2nd AC	S	Rear Obse
Upgraded 22" Gas Oven	S	Solar Pan
Microwave Oven	S	Rear Ladd
Recessed Cooktop and Oven w/ Flush Mount Cover	S	Black Tan
Hidden Hinge Cabinet Doors	S	Outside R
Residential Full Extension Metal Soft Close Drawer Guides	S	
Extra Large Double Door 2 Way Refrigerator	S	INTERIOR
Solid Surface Kitchen Countertops	S	Slatewool
Kitchen Backsplash	S	American
Flush Mount Stainless Steel Sinks With "High Rise" Lift-Off	S	Decorativ
6 Gallon Quick Recovery Auto Ignition Gas/Electric Water Heater	S	Decorativ
Shower Miser Water Saver System	S	Screwed
360 Siphon Vent Cap on Black Tanks	S	Solid Woo
Serta Memory Foam Mattress Upgrade	S	Upgraded
Outside Speakers	S	Engineere

LCD TV With Upgraded Sound Bar Speaker System and	
Multi-directional Antenna	S
Multi Zone Stereo w/ DVD/CD/Blue Ray/ AM/FM and Bluetooth Control	S
Touch Button Control Panel w/ App Control	S
Thermostatically Controlled Heated Holding Tanks	S
Torsion Axle, Rubber-Ryde Suspension	S
Polished Alloy Wheels	S
Spare Tire Carrier & Cover	S
Nitro Filled Tires	S
Slam Latch Baggage Doors and Magnetic Door Holds	S
Rear Observation Camera Prep w/ Molded Mounting Plate	S
Solar Panel Prep	S
Rear Ladder	S
Black Tank Flush	S
Outside RVQ Grill W/ LP Gas Hook up	S
INTERIOR FEATURES	
Slatewood Interior	S
American Maple Interior	0
Decorative Slide Out Fascia	S
Decorative Cove Trim Along Ceiling and Overhead Cabinets	S
Screwed and Glued Cabinetry	S
Solid Wood and Raised Panel Doors and Drawers	S
Upgraded Cabinetry Hardware	S

Π

S

gineered Mold and Mildew Resistant Floor Covering

MODELS	Π
Bedroom Carpet	0
Floor Ducted Furnace	S
15,000 BTU Ducted Roof Air	0
2nd AC in Bedroom with Digital Dual Control Thermostat	0
Fireplace (8324BS, 8328BS, 8329SS, 8332BS, 8335BSS Only )	S*
Carbon Monoxide Detector	S
12 Volt Power Plug With USB Charging Port	S
CSA (Canadian Standards)	0
Battery Disconnect Switch	S
55 Amp Converter With Charger	S
LED 12 Volt Interior Lighting	S
Ceiling LED 12 Volt Interior Lighting w/ Multiple Switches	S
Interior Floor Light by Entrance Door	S
Digital AM/FM/DVD w/ "Bluetooth" Technology	S
MP3 Player Hook-Up	S
LCD Bedroom TV STD.(Std. 8311WS,8326BHS)	S*
LCB Bedroom TV Optional (8324BS, 8327SS, 8328BS, 8329SS, 8332BS, 8335BS)	N*
LCD Mounted TV and Entertainment center in Bunk Room	U
(Std. 8311WS, Opt.8326BHS, NA. 8327SS)	S*/0*
Tri Fold Bunk Room Sofa (Required Option: 8311WS, 8326BHS.	0 / 0
Opt.8327SS)	0*
Push Back Recliner (Std. 8329SS)	0 S*
Lazy Boy Swivel Recliner Option: ILO Standard Pushback	U
Recliner (8329SS)	0*
	U

STANDARDS & OPTIONS ARE SUBJECT TO CHANGE.



Π

S S

0

S\*0\* 0\*



	MODELS	Π
	30" Primary Entrance Door (Most Models)	S
	Friction Hinge Entrance Door	S
	Sliding Glass Padio Door (8335BSS Only)	0*
	Lighted Entry Step	S
:	Large Grab Handles	S
	Tinted Bonded Frameless Windows	S
	Thermo Pane Window Upgrade	0
	Vista Slide Windows w/ Free Standing Table and Chairs	S*/0*
	Outside Shower	S
	Outside Antifreeze Inlet for Convenient Winterizing	S
	Slam Latches on Most Exterior Storage Doors	S
	Magnetic Storage Door Latches	S
	Two 30 lb Gas Bottles	S
	Molded Bottle Cover	S
	Surface Coated Steel I-Beam Frame	S
	Power Stablizer Jack	S
	One Touch 4.0 Leveling System	0
	Easy Lube Axles & Never adjust Brakes	S
	15" Tires	S
	MORryde Strut Assist Fold-Out Steps	S
	4 Power Stabilizer Jacks	0

TT = SIGNATURE ULTRA LITE TRAVEL TRAILER, S = STANDARD, O = OPTIONAL, -- NOT AVAILABLE, \* = SELECTED MODELS

MODELS	Π
Lazy Boy Swivel Recliner ILO Theater Seating (8328BS, 8332BS)	0*
Theatre Seating Available ILO Standard Recliner or HAB sofa	
(Per floorplan, NA 8329SS, 8335BSS)	S*/0*
Day/Night Shades	S
Deluxe Interior Window Treatment	S
Day/Night Roller Shades	0
Family Style Dinette (Per floorplan)	S*
Spacious King-U-Style Dinette (Opt. 8311WS 8326BHS)	0*
Free Standing Table and Chairs (Per floorplan)	S*/0*
Stainless Steel Appliances	0
Decorative Wood Refrigerator Panels (NA 8332BS)	0*
Large Auto Gas/Electric Refrigerator	S
12 Cubic Foot Auto Gas/Electric Refrigerator W/	
Stainless Steel Panels (8332BS only)	S*
22 Cubic Foot Residential Refrigerator w/ Inverter	
(Opt. 8335BSS, 8332BSS)	0*
Three Burner High Output Gas Range with Glass Top Cover	S
Water-Pur Filtration System	S
Counter Top Extension (8311WS, 8326BHS Only)	S*
Radius Glass Door Shower	S
Bathroom Skylight	S
Interior Gas / Electric Water Heater Switch	S
Water Heater By-Pass Kit	S

Extra Maxxair® Ventilation and Vent Cover King Bed Slide (Std. 8335BSS, Opt. on most bed slides, NA on the 8324BS) Washer/Dryer Prep (Opt. 8335BSS)

Maxxair<sup>®</sup> Ventilation Fan and Vent Cover

Residential Style Porcelain Bowl Foot Flush Toilet

MODELS

EXTERIOR FEATURES	
Fully Aluminum Frame (Floor, Sidewall, & Roof)	S
Insulation Factors R-7 Side Wall, R-12 Floor and R-14 Roof	S
Radius Roof With Vaulted 83" Interior Ceilings	S
One Piece Seamless Roofing Membrane	S
TV Antenna w/ Cable & Satellite Hook-Up	S
Bike Rack Ladder Attachment	0
Tongue Mount Bike Rack	0
Laminated Champagne Color Fiberglass Sidewalls	S
White Laminated Fiberglass Sidewalls	0
Electric Slide-Out(s)	S
Decorative Frame Skirting	S
Distinctive Black Exterior Trim	S
Power Awning With Adjustable Rain Dump and LED Lighting	S
Shielded Awning Covers	0
Awning Slide Topper	0

## ROCKWOOD TRAVEL TRAILER Popular Features

**FEATURES THAT MAKE YOUR TRIPS FEEL LIKE HOME.** Rockwood takes careful consideration to each feature added into each product produced. Every detail is considered ranging from extra sleeping room, storage, comfort and convenience. Take time to review the features listed below and match them with the competition's products. We're confident you'll discover Rockwood is the superior choice.



- A Power Awning with tilt adjustment and LED indirect lighting (Opt.)
- B TV, entertainment center and sound bar where applicable. (Selected Models)
- C Radius Glass Door Shower (N/A Models with Tub Bases)
- D Solid Surface Kitchen counter tops with flush mount sink and covers.
- E Deluxe Tri-Fold Sleeper Sofa (Per floorplan)
- F Deluxe Tri-fold Sleeper Sofa with Comfortable, Easy Set-up Queen Bed.



- WIFI Ranger Sky 4 WIFI Booster with A LTE available connectivity
- Rear camera prep. (Std. all models) B The Furrion observation camera system with digital wireless technology is sold separat ely.
- C Shower Miser Water System Saver
- Heated holding tanks with 12 Volt D heat pads secured to the bottom. No need to use the furnace to heat tanks when traveling. (Std.)
- **E** Solar panel prep (Std. all models) The Zamp 40 amp. portable solar panel shown is sold separately.
- F Tri-fold Sofa
- Standard push back recliner. Fabric G matched to decor. (Per floorplan)
- H La-Z-Boy swivel recliner. Fabric matched to decor. (Opt. Available ILO all units with standard push back recliner)
- 67" Heated theatre seating per plan Т where available. Fabric matched to decor. (Per floorplan)

### CHOCOLATE

SOFA, CHAIRS, DINETTE CUSHIONS (Leather Appearance) (levi chocolate)

### ACCENTS (TYPHOON PEBBLE)

ACCENTS (OZZI MICA)









AMERICAN MAPLE OPTIONAL



STANDARD FLOOR COVERING



OPTIONAL FLOOR COVERING



CARPET

### PEBBLE

SOFA, CHAIRS, DINETTE CUSHIONS (LEATHER APPEARANCE) (OMBRE PEBBLE)





### ROCKWOOD TRAVEL TRAILER

## Quality Construction

THE DETAILS ARE WHAT MAKE ALL THE DIFFERENCE. Rockwood takes pride in constructing the very best products possible in each price point. From our entry level units to our top of the line products, no short cuts are taken to achieve excellence. From the all-steel I-beams to the residential interior amenities to the vacuum-bonded exteriors, Rockwood products are quality built from the ground-up.



- A Glued and screwed wood cabinetry
- B Aluminum dinette frames for added strength and weight savings
- C 5/8" tongue and groove plywood glued and screwed to aluminum framing.
- D Extra large dinette storage drawers and full extension metal drawer guides in the kitchen
- E Dexter Torflex Axles:

.

- Independent wheel suspension and self-damping action
- Rubber cushioning eliminates metal-to-metal contact.
- Forged torsion arm for maximum strength

Models are also equipped with E-Z Lube® System and Nev-R-Adjust® Brakes.

- F Standard under belly to protect trailer components as well as increasing aerodynamics
- **G** Aluminum Frame Construction with high gloss fiberglass exterior and deluxe graphics

### **ROOF CONSTRUCTION**



Vacuum-bonded radius roof with vaulted ceiling providing superior insulation and more interior height.

4" thick roof with built in insulated A/C ducts

Built strong to enable you to conveniently perform periodic roof maintenance.

### WALL STRENGTH

Structurally engineered materials makes our vacuum-bonded walls some of the strongest in the industry.

### VACUUM-BONDED LAMINATED CONSTRUCTION



Rockwood is one of only a few manufacturers with six sided aluminum framing. Vacuum bonded walls and roof to ensure a well-insulated, light weight, strong structural trailer.

### Look for our other popular lines of Rockwood camping trailers.

**FREE** MEMBERSHI

**PRE-DELIVERY INSPECTION FACILITY** 

assurance in every unit built.

to Forest River Owners' Group

20,000 square feet of quality assurance. The bare essentials for a premium product. This state-of-the-art facility gives immediate daily feedback to production for quality

www.forestriverfrog.com



Rockwood Geo Pro



### **Specification Definitions**

GVWR (Gross Vehicle Weight Rating) - is the maximum permissible weight of the unit when fully loaded. It includes all weights, inclusive of all fluids, cargo, optional equipment and accessories. For safety and product performance do NOT exceed the GVWR.

GAWR (Gross Axle Weight Rating) - is the maximum permissible weight, including cargo, fluids, optional equipment and accessories that can be safely supported by a combination of all axles.

UVW (Unloaded Vehicle Weight)\* - is the typical weight of the unit as manufactured at the factory. It includes all weight at the unit's axle(s) and tongue or pin and LP Gas. The UVW does not include cargo, fresh potable water, additional optional equipment or dealer installed accessories.

equipment.

#### CCC (Cargo Carrying Capacity)\*\* - is the

amount of weight available for fresh potable water, cargo, additional optional equipment and accessories. CCC is equal to GVWR minus UVW. Available CCC should accommodate fresh potable water (8.3 lbs per gallon). Before filling the fresh water tank, empty the black and grav tanks to provide for more cargo capacity.

\*\* Estimated average based on standard build optional equipment

Each Forest River RV is weighed at the manufacturing facility prior to shipping. A label identifying the unloaded vehicle weight of the actual unit and the cargo carrying capacity is applied to every Forest River RV prior to leaving our facilities.

The load capacity of your unit is designated by weight,

## **Rockwood Fifth Wheels**

## Rockwood Warranty. Our Promise.

FOR DETAILS ON ROCKWOOD'S COMPLETE WARRANTY PROGRAM, SEE YOUR ROCKWOOD DEALER. When it comes to backing products with the same quality and commitment it does when it begins the manufacturing process, the only name you have to remember when you're looking for a recreational vehicle is Rockwood. Rockwood offers the following additional limited warranties to the original purchasers. Consult written warranty for details.

1. Twelve-year vinyl roof warranty, 2. Two-year fiberglass warranty, 3. Ten-year Torflex® axle warranty, 4. One-year bumper to bumper warranty, 5. Five-year tent warranty







YOUR ROCKWOOD DEALER

A Berkshire Hathaway company.

201 WEST ELM MILLERSBURG, IN 46543 WWW.FORESTRIVERINC.COM/ROCKWOOD 574.642.2640





TOWING WINCH-OUT JUMP-STARTS MOBILE MECHANIC TIRE CHANGES TECHNICAL FLUID DELIVERY SUPPORT LOCKOUT SERVICE



MOTOR CLUB

VALID FOR 1 YEAR FROM DATE OF PURCHASE



not by volume. so you cannot necessarily use all available space when loading your unit.

### CUSTOMER SATISFACTION **FOREST RIVER** encourages you to



### www.ForestRiverBuyLocal.com

All information contained in this brochure is believed to be accurate at the time of publication. However, during the model year, it may be necessary to make revisions and Forest River, Inc., reserves the right to make all such changes without notice, including prices, colors, materials, equipment and specifications as well as the addition of new models and the discontinuance of models shown in this brochure. Therefore, please consult with your Forest River dealer and confirm the existence of any materials, design or specifications that are material to your purchase decision. Litho. U.S.A FOR 1582 W: 2019.02.15



Rockwood Tent Campers