# **SPORTSMEN CLASSIC SE & CLASSIC** ultra lightweight travel trailers

SPORTSMEN

Classic

-

SPORTSHER CLARKER, SF Classic SE





SPORTSMEN CLASSIC SE		A
	6	I
Residential-grade linoleur resists cold crackin		
window view	ng	

# Affordable and small, but **HAS IT ALL!**

Your journey begins with the all-new **CLASSIC SE** – KZ's most affordable model. Standards include 78-inch ceilings, maple cabinetry, roomy sleeping quarters, a full-size shower, cable hookup and USB outlets, an awning and plenty of storage. And with a 3,500-pound GVWR, you can tow it with your crossover.

**Our Classic SE offers several versatile floorplans** 

- compact model
- bunkhouse
- walk-around queen

• tip-out bunk model featuring KZ's exclusive Aqualon Edge marine-grade fabric, which reduces heat buildup inside the tent.



## KITCHEN 🔈

Maple cabinets

• two-burner range

• bright LED lighting

• 12V dual USB ports

(180BHSE shown)





## ✓ GENEROUS BATHROOM

includes full-size shower and foot-flush toilet.

## **S** BUNKHOUSE

with 28 x 75-inch bunks, lookout window and nearby outlets. (180BHSE shown)

#### **STANDARDS**

- KZ Exclusive Tough Shield .030 Exterior Metal
- R-7 Insulation
- Front Diamond Plate
- Alum-a-Tough<sup>®</sup> Roofing w/12-Year Limited Warrantv
- Tinted Windows
- · Radial Tires
- Self-Adjust Electric Brakes
- · Rear Bumper w/Sewer Hose Storage
- Digital TV Antenna
- Cable Hookup
- Citv Water Fill
- 12V Converter w/Charger
- LP Tank
- 2-Burner Range
- Electric Refrigerator
- Single-Bowl Sink
- 6-Gallon LP DSI Water Heater
- Rail-Style Cabinet Doors w/Modern Handles

Ultra Lightweight Travel Trailers

UVW (Unloaded Vehicle Weight)\*

NCC (Net Carrying Capacity)

Exterior Height w/o Roof A/C

Water Heater Cap. (gal. LP w/DSI)

- Overhead Cabinets
- LED Interior Lights
- Shower & Toilet
- Tank Monitor Panel

Dry Hitch Weight\*

Dry Axle Weight\*

Interior Height

Exterior Width

Exterior Length

Refrigerator (cu. feet)

Fresh Water Cap. (gal.)

Waste Water Cap. (gal.)

Gray Water Cap. (gal.)

Furnace BTUs (1.000s)

LP Gas Cap. (lbs.)

Tire Size

Awning

GVWR

## OPTIONS

 Gas/Electric Refrigerator IPO Electric Refrigerator

#### **KZ ADVANTAGE PACKAGE** (MANDATORY OPTION) EXTERIOR

- 5/8" T&G Plywood Floor
- 8.000 BTU A/C
- Manual Awning
- Key-Alike Program for Baggage & Entry Doors
- Agualon Edge Tent Material
- Spare Tire & Carrier
- 2 Scissor Style Stabilizer Jacks
- Three-Toned Exterior Metal
- Solar Prep
- · Backup Camera Prep
- Nitrogen-Filled Tires

## INTERIOR

- 20,000 BTU Furnace
- Plywood Bed Base
- Foot-Flush Toilet
- (2) 6.5" Interior Speakers
- Digital Media Stereo w/ Bluetooth & USB Port

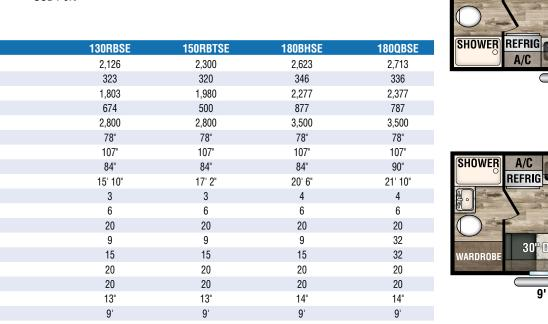
#### **KZ CONVENIENCE PACKAGE** (MANDATORY OPTION) EXTERIOR

- Friction-Hinge Entry Door
- Omnidirectional HDTV Antenna

## INTERIOR

- Residential-Grade Linoleum
- Rail-Style Cabinet Doors
- Interior Control Switches on Overhead End Cabinet







A/C

SHOWER

**130RBSE** (UVW 2,126)





**PASS THRU** STORAGE



**180BHSE** (UVW 2,623)

**PASS THRU** STORAGE



\*This weight reflects the rolling average unit weight for each model. Your trailer weight will vary according to optional equipment.

# Never a **BETTER TIME** to share **OUTDOOR ADVENTURES!**

A great RV at a great price – **SPORTSMEN CLASSIC** has been a KZ customer favorite for years. Loaded with standard features, this affordable RV tows with an SUV and is offered in many versatile floorplans, including two toy haulers and several expandable bunk models built with KZ's exclusive Aqualon Edge tent fabric.

There's a **CLASSIC** for everyone, whatever their needs –

- spacious shower
- sleep space for eight
- dinette slideout
- walk-around queen bed
- more closet space

# KITCHEN 🔊

- deep kitchen sink, large enough for filling pots and pitchers
- microwave
- two-burner cooktop
- centralized cabinet-end control panel
  optional 7-cubic-foot refrigerator (shown)

181BH : Kona décor



54 x 80-inch bed (181BH shown), or the walk-around queen bed with built-in corner nightstand shelves. (160QB & 190BH)







111

3

BENCH-SEAT DINETTE big enough for family meals, then folds down neatly for comfortable sleep space. (181BH shown)





**CONVENIENCE & SECURITY!** One lock for all applications, and

standard industry keys can't open your storage compartments or entry doors.

#### STANDARDS

- KZ Exclusive Tough Shield .030
- Exterior Metal R-7 Insulation
- Front Diamond Plate
- Alum-a-Tough<sup>®</sup> Roofing w/12-Year
- Limited Warranty
- Tinted Windows
- Radial Tires
- Self-Adjust Electric Brakes
- Rear Bumper w/Sewer Hose Storage
- Digital TV Antenna
- Cable Hookup
- City Water Fill
- 12V Converter w/Charger
- LP Tank • 2-Burner Range
- Microwave
- LP/Electric Refrigerator Single-Bowl Sink
- 6-Gallon LP DSI Water Heater Rail-Style Cabinet Doors w/Modern Handles
- Overhead Cabinets
- LED Interior Lights
- Shower & Toilet
- Tank Monitor Panel

#### **OPTIONS**

• 13,500 A/C Low Pro (required on 180RBT)

- U-Dinette IPO Standard Dinette (181BH only)
- 7 CF Refrigerator (required on 180RBT & must option roof air) (N/A 170RD)
- 24" TV w/Inside/Outside Bracket (160QB, 180TH, 180THT, 190BH only)
- Retractable Screen Wall (toy haulers only)
- Front Window (N/A on tov haulers. 160RBT. 180RBT)
- Wireless Backup Camera System -Observation

#### **OFF-ROAD PACKAGE**

- Aluminum Rims w/15" Mud Tires
- Extra Ground Clearance
- Electronically-Controlled Heated Holding Tank
- Double Entry Step (select models)

#### **KZ ADVANTAGE PACKAGE** (MANDATORY OPTION) EXTERIOR

- 5/8" T&G Plywood Floor
- 26" Entry Doors w/Flip-Up Entry Steps
- 8.000 BTU A/C
- Power Awning w/LED Light Strip
- Kev-Alike Program for Baggage & Entry Doors

- Agualon Edge Tent Material
- Folding Grab Handle
- Exterior Speakers
- Spare Tire & Carrier
- 4 Scissor Style Stabilizer Jacks Two-Toned Exterior Metal
- Solar Prep
- Backup Camera Prep Nitrogen-Filled Tires

### INTERIOR

- 20.000 BTU Furnace
- Plywood Bed Base
- Foot-Flush Toilet
- (2) 6.5" Interior Speakers
- 12V Dual USB Port
- Digital Media Stereo w/Bluetooth & USB Port

#### **KZ CONVENIENCE PACKAGE** (MANDATORY OPTION) EXTERIOR

- Friction Hinge Entry Door
- Double Entry Steps (select models)
- Omnidirectional HDTV Antenna

## INTERIOR

- Residential-Grade Linoleum
- Rail-Style Cabinet Doors
- Interior Control Switches on Overhead End Cabinet

Travel Trailers	160QB	160RBT	170RD	180RBT	180TH	<b>180THT</b>	181BH	190BH
UVW (Unloaded Vehicle Weight)*	2,740	2,696	2,800	3,116	3,210	3,330	2,840	3,270
Dry Hitch Weight*	376	336	395	426	440	410	370	390
Dry Axle Weight*	2,364	2,360	2,405	2,690	2,770	2,920	2,470	2,880
NCC (Net Carrying Capacity)	760	804	700	1,384	1,790	1,670	660	1,530
GVWR	3,500	3,500	3,500	4,500	5,000	5,000	3,500	4,800
Interior Height	78"	78"	78"	78"	78"	78"	78"	78"
Exterior Height w/o Roof A/C (unless noted)**	107"	107"	112"	118"**	107"	107"	112"	112"
Exterior Width	90"	90"	90"	90"	90"	90"	84"	90"
Exterior Length	21' 10"	18' 10"	21' 10"	21' 3"	21' 7"	21' 7"	20' 6"	23' 2"
Refrigerator (cu. feet)	4	4	3	7	4	4	4	4
Water Heater Cap. (gal. LP w/DSI)	6	6	6	6	6	6	6	6
Fresh Water Cap. (gal.)	20	20	20	20	38	38	20	20
Waste Water Cap. (gal.)	32	24	32	24	32	32	15	32
Gray Water Cap. (gal.)	32	32	32	32	32	32	15	32
LP Gas Cap. (lbs.)	20	20	20	20	20	20	20	20
Furnace BTUs (1,000s)	20	20	20	20	20	20	20	20
Tire Size	14"	14"	14"	13"	15"	15"	14"	14"
Awning	10'	12'	13'	13'	13'	13'	9'	14'

\*This weight reflects the rolling average unit weight for each model. Your trailer weight will vary according to optional equipment. \*\*This exterior height is with roof A/C.

reduces heat gain by 33 percent and is permanently affixed to bunkend door. Tents feature aluminum-latched knuckle hinges, and self-supporting cable system rated to 1,100 pounds. Aqualon Edge boasts a 7-year material warranty.

MARINE-GRADE AQUALON EDGE MATERIAL





SCISSOR JACKS keep CLASSIC level and secure. Scissors are safe, with better stability and weight distribution.

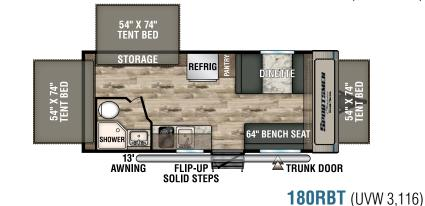


**BACKUP CAMERA PRE-WIRE** 

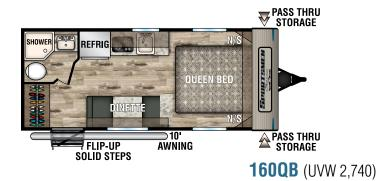


**SPORTSMEN** Classic TST. K1 1972

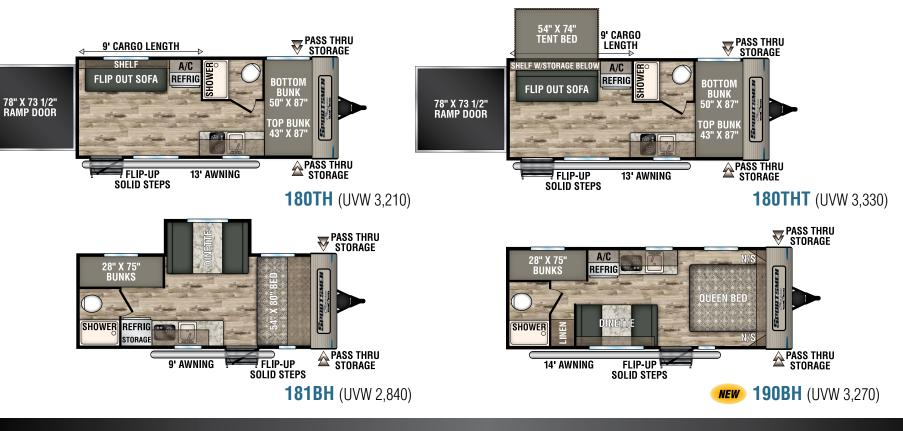




SOLAR PREP









**POWER AWNING** extends and retracts in seconds, with an LED light strip for added ambience.



**TONGUE & GROOVE PLYWOOD FLOORING** 



provides solid footing and deploys effortlessly. Extra-wide 26-inch friction-hinge entry door.



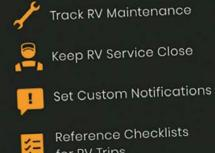


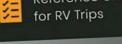
includes 15-inch mud tires with aluminum rims, extra ground clearance, an electronically-controlled heated holding tank, and double entry step (Classic only)

EXTERIOR FEATURES



Owning and operating an RV has never been easier. Everything you need is now in the palm of your hand.







App Store

Google Play





Sam King and Daryl Zook built a truck camper in 1972, with founding principles of quality, fairness, courtesy and integrity. Nearly 50 years later, our 625 employees build your recreational vehicles, on our 100+ acre campus in Shipshewana, IN.

When you communicate with KZ, you'll always be speaking with someone who takes you seriously and treats you with respect. Thank you for considering KZ, and welcome to our world-wide family of satisfied customers!



	Dealer:	
RVIA		



985 N 900 W • Shipshewana, IN 46565 E-mail kz@kz-rv.com • www.kz-rv.com

Due to continual research and advances, manufacturer reserves the right to change specifications, design, price and equipment without notice, and assumes no responsibility for any error in this literature. Some items shown are not included as standard or optional equipment. ©2019KZ | 01/17/19 | 60M