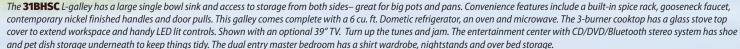




31BHSC Spread out and relax! The plush sofa features a flip-down drink tray and has handy storage below. The family-friendly 84" radius U-dinette converts to an additional sleeping area. Spacious sliding windows let in plenty of light and fresh air. This well-equipped living space has LED lights throughout, and a large pantry.



Smooth, aerodynamic two-tone metal enhances curb appeal. Radius compartment doors are silicone sealed to protect from the elements. Includes a 13.5K BTU air conditioner, King antenna, outside speakers and pass-through storage.





31BHSC *Kids and guests love this private bunk house. The sofa center panel has a fold down drink tray. The upper bunk hinges up and locks for added head room. The opposing side has built-in bunk ladder, shirt wardrobe, plus standard TV prep for movies and video games. Bunks are rated for 300 lbs. and include usb charging ports. Shown with an optional TV.*





PUMA

by Palomino - Since 1968

Puma XLE Lite offers a broad range of value added lighter weight floorplans that are loaded with convenience features. They're a perfect for fit couples and families for weekend getaways. Our well-planned packages offer a popular selection of user-friendly amenities that RV enthusiasts prefer. Interiors include durable Beauflor in woodgrain and efficient LED lighting throughout.

Construction features include solid I-beam frames, one-piece 5/8" floor decking and lightweight Alpha Superflex roofing. Smaller slide models offer the Schwintek slide system, while larger models use the rack and pinion slide system. Both of these reliable systems have manual override and provide superior sealing.

The **25RLC** offers plenty of hallway storage. The large, 84" U-dinette converts to additional sleeping accommodations and features large sliding windows for fresh air and natural light. A well-designed L-galley provides easy storage access from both sides. The 3-burner stove has a decorative backsplash. Monitor holding tanks and battery capacity from a centrally located panel. Shown with an optional TV.





25RLC This Queen bed with designer bedding is flanked with mirrored shirt closets and includes a usb charging port.

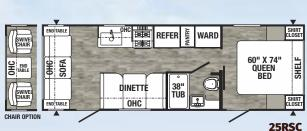


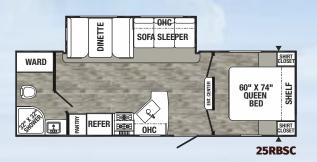
The corner sink and vanity with built-in medicine cabinet maximize storage. Most models include a radius shower.



Puma XLE Lite Travel Trailers Puma XLE Lite offers 18 Travel Trailer floor plans. REFER BE N/S END TABLE 32" X 72" BUNK BEDS DINETT 60" X 74" QUEEN BED REFER BELOW **В** Онс TUB OHC **17QBC В** ОНС WARD OHC EXE **REFER BELOW** 60" X 74" QUEEN







SHIRT CLOSET

SHELF

SHIRT

25RLC

60" X 74" QUEEN BED

U-DINETTE

OHC

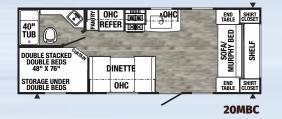
REFER

WARD

END TABLE

OHIC

END TABLE



INETTE

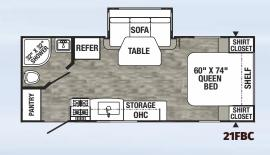
OHC

38"

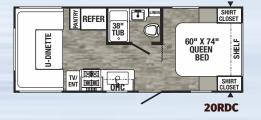
TUB

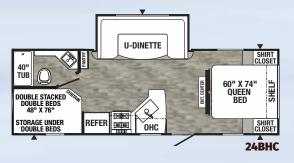
BED

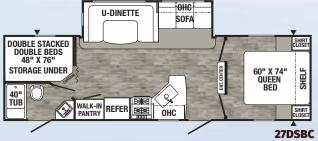
18FBC











U-DINETTE

OHC

100

60" X 74" QUEEN BED

SHELF

27RBQC

SOFA

PANTRY REFER

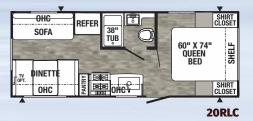
40"

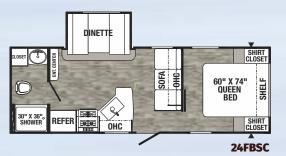
TÜB

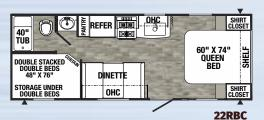
DOUBLE STACKED DOUBLE BEDS

48" X 76"

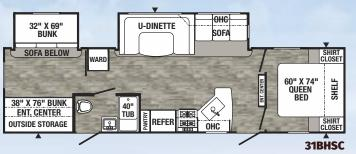
STORAGE UNDER







28" X 76" BUNKS WARD BELOW 38" X 76" BUNKS TUB REFER REFER



Puma XLE Lite Standard Features

Exterior

- Radius Entry Doors
- Smooth, Radius Front Metal with Diamond Plate
- Large Front Frameless Window (Most models)
- Powder Coated Frames
- Super Lube Axles
- Super Lube Axies
 Tinted Safety Glass
- Clamp Ring Windows
- Pass-Thru Storage (Where applicable)
- Alpha Superflex Roof 12 Year Manufacturer's Limited Warranty
- Rain Gutters with Large Drop Spouts
- ABS Automotive Style Fender Skirts
- Radius Baggage Doors
- Darco Wrapped Underbelly
- One-piece, 24' Sheet, 5/8" Floor Decking (25 Year manufacturer's limited warranty)
- 2" x 3" Flush Floor Joists on 12" Centers

21 FBC

460

4092

4590

6200

1610

25'3"

10'2"

96"

51

35

35

14"

14'

24BHC

530

4740

5308

7000

1692

28′3′

10′2′

96"

51

32

67

14"

17'

24FBSC

556

4252

4808

6500

1654

27′4′

10'2"

96"

51

35

35

14"

16'

■ 2-20 Lb. Gas Bottles

25RSC

529

4216

4784

6500

1716

28'4"

10'2"

96"

51

35

35

14"

16'

- Rack & Pinion Electric Slide System with Manual Override (Large models)
- Schwintek Slide System with Manual Override (Small models)
- Clamp Ring Luggage Doors

Interior

- 80" Interior Height (Large models)
- 76" Interior Height (Small models)
- Floor Ducted Heat (Most models)
 Decorative Kitchen Backsplash
- Spice Rack (Kitchen)
- Divided Silverware Drawer
- Nickel Finish, Single Control Gooseneck Kitchen Faucet
- Glass Range Cover
- Built-in Knife Rack
 LED Ceiling Lights

25RLC

682

4928

5610

7200

1552

30'4'

10'2'

96"

51

35

35

14"

16'

- 55 Amp Converter with Battery
- Charger
 Jack Knife Sofa with Pull-down Center
- Drink Tray Storage Underneath
 (Most models)

25RBSC

590

5070

5698

7300

1602

29'6"

11'1'

96"

51

35

35

15"

18'

26RLSC

712

5368

6118

7712

1594

31'3"

11'1"

96"

51

35

35

15"

17′

- Wood Medicine Cabinet with Mirrored Door
- Power Vent in Bath
- Glass Shower Door*
- 12V Shower LED Light
- 60" x 74" Oueen Beds
- Upgraded Soft Teddy Bear Bunk Mats
- Shirt Closet in Front Bedrooms
- Three Interior Decors
- Satin Nickel Hardware, Light & Bath Fixtures
- Radius Dinette Seat Bases
- Residential Carpet with Pad
- Designer Window Treatments (Living room)

Safety Features

■ CO₂ Detector

27DSBC

648

5513

6199

7800

1601

32′2′

11′1′

96"

51

32

67

15"

17'

- LP Leak Detector
- Fire Extinguisher
- Smoke Detector

27RBOC

687

5208

5933

7687

1754

33'0"

11′1′

96"

51

35

67

15'

21

30DBSC

754

5546

6338

8000

1662

33'5"

11′1′

96"

51

35

35

15"

18'

*Awning is 16' with outside kitchen option

31BHSC

912

6996

7946

9600

1654

35'4"

11'1"

96"

51

35

35

15"

21'*

*Available on select models.

■ Elite Package (Required Tandem Axle and Toy Hauler Models)

■ Standard Value Leader

- TV Antenna with Cable - LED Lighting

Package (Required)

- Bedspread with Pillow

- Tub Surround

Hook-up

- Tinted Windows

- Super Lube Axles

- Front and Rear

Stabilizer Jacks

- Bath Skylight

- Oven

- Beauflor Linoleum

- Power Awning with - Outside Shower LED Light Strip - Spare Tire

- Spare Tire - Front Diamond Plate

- 6 Gal. Gas DSI Water

- Bedroom TV Hook-up

Refrigerator (Single

(Toy Hauler models)

- 4.1 Cu. Ft. 110V

axle models)

- Zip Screen

Heater

- Microwave - 6 Cu. Ft. Double Door - Bluetooth FM/CD/DVD Refrigerator

Stereo - 13,500 BT - Two Exterior Speakers A/C

- 13,500 BTU Ducted

■ XLE Express Package (Required Single Axle Models)

- Power Awning with
LED Light Strip
- Microwave
- Microwave
- Spare Tire

Bluetooth FM/CD/DVD - Front Diamond Plate
Stereo - 13.500 BTU Ducted A/C

■ Electric Power Package (Optional – N/A Single Axle Models)

- 4 Electric Stabilizer Jacks

- 3,500 Lb. Electric Tongue Jack

Decor Choices Puma offers a selection of three contemporary decor packages

OUTSIDE KITCHEN OPTION W/ INDUCTION



Travel Trailer Options

Puma XLE Lite Travel Trailers

170BC

403

3021

3453

4803

1350

22'

10'2"

96"

51

35

35

15"

13'

18FBC

382

3046

3457

4782

1325

22' 4"

10' 2"

96"

51

32

35

15"

11'

20MBC

450

3970

4458

6000

1542

25'10'

10'2"

96"

51

35

35

14"

12'

20RDC

430

3680

4148

5800

1652

25'0'

10'2"

96"

51

35

35

14"

12

20RLC

380

3956

4124

6000

1876

24'8"

10′2′

96"

51

35

35

14"

14'

22RBC

435

3770

4243

5800

1557

25′10′

10'2"

96"

51

35

35

14"

10'

23FBC

600

3899

4537

6300

1763

27' 4'

10'2"

96"

51

35

35

14

16'

Model

UVW

GVWR

Hitch Weight

Axle Weight

CCC (Cargo Cap.)

Exterior Length

Exterior Width

Tire Size (In.)

Exterior Height w/AC

Fresh Water Cap. (Gal.)

Black Water Cap. (Gal.)

Grey Water Cap. (Gal.)

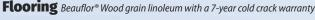
Awning Size (Ft.) OPT.

MINI CAMP KITCHEN OPTION W/ INDUCTION



MICRO OUTSIDE KITCHEN OPTION W/INDUCTION







Stone









Reagen Taupe





GVWR (Gross Vehicle Weight Rating) - is the maximum permissible weight of the unit when fully loaded. It includes all weights, inclusive of all fluids, cargo, optional equipment and accessories. For safety and product performance do NOT exceed the GVWR.

GAWR (Gross Axle Weight Rating) - is the maximum permissible weight, including cargo, fluids, optional equipment and accessories that can be safely supported by a combination of all axles.

UVW (Unloaded Vehicle Weight)* - is the typical weight of the unit as manufactured at the factory. It includes all weight at the unit's axle(s) and tongue or pin and LP Gas. The UVW does not include cargo, fresh potable water, additional optional equipment or dealer installed accessories.

*Estimated Average based on standard build optional equipment.

CCC (Cargo Carrying Capacity)** - is the amount of weight available for fresh potable water, cargo, additional optional equipment and accessories. CCC is equal to GVIXP aninus UVIX. Available CCC should accommodate fresh potable water (8.3 lbs per gallon). Before filling the fresh water tank, empty the black and gray tanks to provide for more cargo capacity.

**Estimated average based on standard build optional equipment.
Each Forest River RV is weighed at the manufacturing facility prior to
shipping. A label identifying the unloaded vehicle weight of the actual unit
and the cargo carrying capacity is applied to every Forest River RV prior to
leaving our facilities. The load capacity of your unit is designated by weight
not by volume, so you cannot necessarily use all available space when

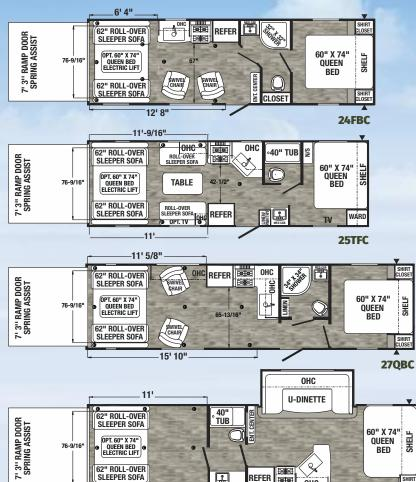
- 5



Pack a Lot of Fun!

Good times are just around the corner with Puma XLE Lite Toy Haulers. The versatile garage area in the **25TFC** features roll-over sofas that convert to an extra sleeping area with a divider privacy curtain. The 7'3" door opening accommodates larger toys. A zip screen ramp door lets fresh air in and keeps insects out. The dinette table can be used indoors or out. The **25TFC** Toy Hauler comes equipped with these standards: heavy-duty, 5,000 lb. D-ring tie-downs, a decorative backsplash and 3-burner cooktop. Shown with the Elite package including: an oven, microwave, 6 cu. ft. gas/electric refrigerator, Bluetooth FM/CD/DVD stereo, exterior speakers and an outside shower. Shown with an optional a single electric queen bed. A double electric queen bed and night shades are available options.

Puma XLE Lite Toy Haulers



29FQC

60" X 74"

QUEEN

BED

Toy Hauler Options

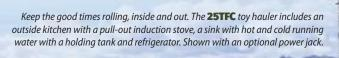
OUTSIDE KITCHEN OPTION W/ INDUCTION

OPT. 60" X 74" QUEEN BED ELECTRIC LIFT

62" ROLL-OVER

SLEEPER SOFA







Puma XLE Lite Travel Trailer Tov Haulers


Model	24 FBC	25TFC	27 QBC	29 FQC
Hitch Weight	775	745	892	1006
Axle Weight	5248	5354	5716	5726
UVW	6061	6137	6646	6770
GVWR	7775	8800	9200	9300
CCC (Cargo Cap.)	1714	2663	2554	2530
Exterior Length	29'7"	29'7"	33′11″	34′1″
Exterior Height w/AC	12′2″	12′2″	12′2″	12′2″
Exterior Width	96"	96"	96"	96"
Fresh Water Cap. (Gal.)	51	51	51	51
Black Water Cap. (Gal.)	35	35	35	35
Grey Water Cap. (Gal.)	35	35	35	35
Tire Size (In.)	15"	15"	15"	15"
Awning Size (Ft.) OPT.	18′	14′	19′	21′



Decorative backsplash with a 3-burner cooktop



This L-shaped galley extends workspace and has a 50/50 sink with a high rise faucet, sink cover and seamless countertops. Storage cabinets have both front and back access.



Bright, energy efficient LED interior lighting



Single bowl sink with covers



Bath skylight for natural light



Wardrobe and pantry storage



Walk-around queen bed with designer bedspread, large shirt wardrobes, night stands and shelves next to the bed and overhead





Six gallon direct start ignition (DSI) water



84" U-dinette converts to a large sleeping area, with storage and a 110V outlet underneath. The sofa has a flip-down drink tray and additional storage. 14" Deep overhead cabinet storage



Easy to lift under bed storage with finished edge trim is ideal for linens and large items



ABS radius shower with a skylight and glass shower doors (Most models)



Reliable rack and pinion flush-floor slide system



New cabinet doors



King Jack directional HDTV antenna with built-in, long-range signal finder



Rear stabilizer jacks are standard. (Optional power stabilizer jack shown)



(2) 20 Lb. LP bottle and cover (Optional lighted power jack shown)



Entry door with window and kick plate



Hot and cold outside shower reduces tracking dirt indoors



Tinted windows add style and reduce interior



Grey steel wheel rims with Super Lube axles and ABS molded fender skirts





This mini kitchen option includes

1.6 cu. ft. refrigerator, a removable

sink, plus cookware and utensils.

(Select models)

a pull-out induction cooktop, a

This convenient outside kitchen option includes a slide out induction cooktop, a 3.2 cu. ft. refrigerator, hot and cold running water, plenty of overhead cabinets, under counter drawers, cookware and utensils. (Select models)

The **24BHC** features well-placed double bunks with usb charging ports. The galley includes a 6 cu. ft. double door refrigerator with storage below, an attractive one-piece, L-shaped seamless countertop with long-lasting, abrasion resistant surf(x)® 3D that maintains a "like new" appearance.



by Palomino - Since 1968



Puma XLE Lite by Palomino, a Division of Forest River, Inc. 2551 Century Drive ■ Goshen, IN 46528 www.palominorv.com



Learn More

Scan this barcode using a QR Reader on your smart phone to learn more about Forest River.



A Berkshire Hathaway company



PRE-DELIVERY INSPECTION FACILITY

20,000 square feet of quality assurance. The bare essentials for a premium product. This state-of-the-art facility gives immediate daily feedback to production for quality assurance in every unit built.

Puma XLE Lite Owner "Digital Kit" App

Now you can have your Owner's Manual with you wherever you are. Download our FREE App from the App Store or Google Play and you'll have the information right at your fingertips.





24/7 EMERGENCY **ROADSIDE ASSISTANCE** WITH VEHICLE PURCHASE*

TOWING JUMP-STARTS TIRE CHANGES FLUID DELIVERY LOCKOUT **SERVICE**

WINCH-OUT MOBILE MECHANIC TECHNICAL SUPPORT **DEALER LOCATOR SERVICES**



***VALID FOR 1 YEAR FROM DATE OF PURCHASE**

FREE MEMBERSHIP to Forest River Owners' Group www.forestriverfrog.com

All information contained in this brochure is believed to be accurate at



the time of publication. However, during the model year, it may be necessary to make revisions and Forest River. Inc., reserves the right to make all such changes without notice, including prices, colors, materials, equipment and specifications as well as the addition of new models and the discontinuance of models shown in this brochure. Therefore, please consult with your Forest River dealer and confirm the existence of any materials, design or specifications that are material to your purchase decision. ©2018 Puma by Palomino a Division of Forest River, Inc., a Berkshire Hathaway company. All Rights Reserved. 12/18

Your PUMA XLE Lite Dealer