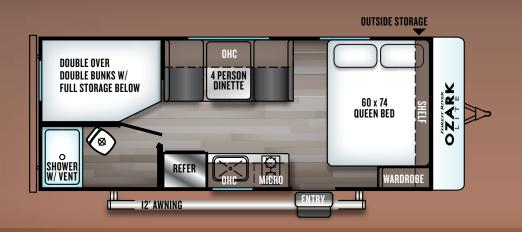


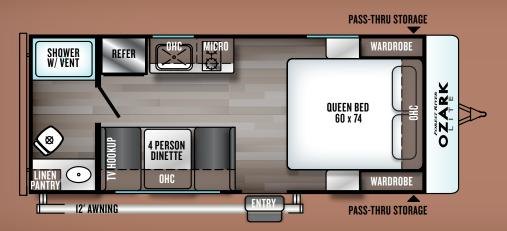


# LIGHTWEIGHT, SINGLE-AXLE TRAVEL TRAILERS



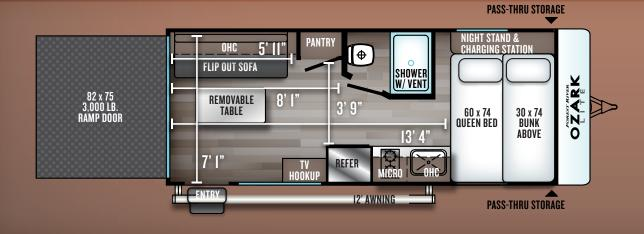
# 1650BH

HITCH WEIGHT (LBS)	400	
UVW (LBS)	3068	
AXLE WEIGHT RATING (LBS)	3500	
GVWR (LBS)	3900	
CCC (LBS)	832	
EXT. LENGTH	22' 6"	
EXT WIDTH	7' 6"	
EXT HEIGHT	10' 2"	
FRESH CAPACITY (GAL)		
GREY CAPACITY (GAL)	30	
BLACK CAPACITY (GAL)	30	
AWNING SIZE	12'	



# 1660FQ

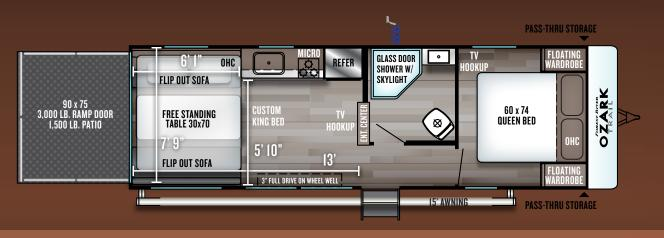
HITCH WEIGHT (LBS)		
UVW (LBS)	3009	
AXLE WEIGHT RATING (LBS)	3500	
GVWR (LBS)	3905	
CCC (LBS)	896	
EXT. LENGTH	22'	
EXT WIDTH	7' 6"	
EXT HEIGHT	10' 2"	
FRESH CAPACITY (GAL)		
GREY CAPACITY (GAL)	30	
BLACK CAPACITY (GAL)		
AWNING SIZE	12'	



# 1700TH

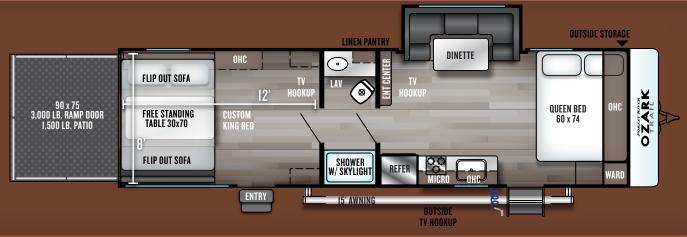
HITCH WEIGHT (LBS)	480	
UVW (LBS)	3369	
AXLE WEIGHT RATING (LBS)	4400	
GVWR (LBS)	4880	
CCC (LBS)	1511	
EXT. LENGTH	21' 8"	
EXT WIDTH	7' 6"	
EXT HEIGHT	10' 2"	
FRESH CAPACITY (GAL)	38	
GREY CAPACITY (GAL)	30	
BLACK CAPACITY (GAL)	30	
AWNING SIZE	12'	

# LIGHTWEIGHT, TANDEM-AXLE TOY HAULERS



# 2500TH

HITCH WEIGHT (LBS)	635	
UVW (LBS)	4913	
AXLE WEIGHT RATING (LBS)	7000	
GVWR (LBS)	7635	
CCC (LBS)	2722	
EXT. LENGTH	28' 8"	
EXT WIDTH	8'	
EXT HEIGHT	10' 6"	
FRESH CAPACITY (GAL)	38	
GREY CAPACITY (GAL)	30	
BLACK CAPACITY (GAL)	30	
AWNING SIZE	15'	



# 2700TH

HITCH WEIGHT (LBS)	830	
UVW (LBS)	5683	
AXLE WEIGHT RATING (LBS)	7000	
GVWR (LBS)	7830	
CCC (LBS)	2147	
EXT. LENGTH	32' 4"	
EXT WIDTH	8'	
EXT HEIGHT	10' 6"	
FRESH CAPACITY (GAL)	38	
GREY CAPACITY (GAL)	30	
BLACK CAPACITY (GAL)	30	
AWNING SIZE	15'	

### CLEAR CHOICE ADVANTAGE PACKAGE (SINGLE AXLES)

- · Full-Length Power Awning w/ Adjustable Legs
- Exterior LED Light Strip Under Awning
- · Backup Camera Prep
- · Furrion Solar Prep & LED Mushroom Lights
- · USB Charging Outlets
- · Portable FM/Bluetooth Stereo (Indoor / Outdoor)
- · Upgraded Appliance Package
- · Friction Hinge Entrance Door

- · EZ Entrance: Double Step + XL Folding Grab Assist Handle
- · Extra Large Picture Window
- · Window Valance Package
- · Deep Single Basin Kitchen Sink
- Upgraded Hypoallergenic Mattress
- · Dual-Burner Cooktop
- · Radius-Profile Front End for Ease of Towing

# CLEAR CHOICE ADVANTAGE PACKAGE (TANDEM AXLES)

- · Patio Deck with Railing System on Ramp Door
- · Exterior LED Light Strip Under Awning
- · Backup Camera Prep
- · Furrion Solar Prep & LED Mushroom Lights
- · Full-Length Power Awning w/ Adjustable Legs
- · USB Charging Outlets
- · AM/FM/Bluetooth Stereo
- · Upgraded Appliance Package

- · Friction Hinge Entrance Door
- EZ Entrance: Double Step + XL Folding Grab Assist Handle
- · Window Valance Package
- · Deep Single Basin Kitchen Sink w/ Stainless Steel Drying Rack
- · Upgraded Hypoallergenic Mattress
- · 3 Burner Cooktop

# OZARK

TRAVEL TRAILERS & TOY HAULERS



### PRE-DELIVERY INSPECTION FACILITY

20,000 square feet of quality assurance. The bare essentials for a premium product. This state-of-the-art facility gives immediate daily feedback to production for quality assurance in every unit built.



### 24/7 EMERGENCY ROADSIDE ASSISTANCE WITH VEHICLE PURCHASE

TOWING
JUMP-STARTS
TIRE CHANGES
FLUID DELIVERY
LOCKOUT
SERVICE

WINCH-OUT MOBILE MECHANIC TECHNICAL SUPPORT DEALER LOCATOR SERVICES



**\*VALID FOR 1 YEAR FROM DATE OF PURCHASE** 

### **CONVENIENCE PACKAGE**

- · 6 cu. ft. Double-Door Refer (Gas & 110V)
- · Largest-in-Class Single Basin Kitchen Sink
- · 36x24 Large Shower Pan
- · 60x74 Queen Bed
- · 6 Gal. DSI Gas Water Heater
- · Foot Flush Toilet
- · TV Backer with Hookups
- · TV Antenna with Booster
- · High Rise Kitchen Faucet
- · 20K BTU Furnace
- · Microwave
- · 13.5K BTU Roof-Mounted AC
- · Spare Tire with Carrier
- · Largest-in-Class Windows

- · 78" Interior Height
- · Upgraded TUFFCOAT Aluminum Exterior
- Diamond Plated Rock Guard on Front
- · Baggage Door Catches
- · 26" Entrance Doors (IPO 22" Standard)
- · Upgraded Large 32x16 Baggage Doors
- · Pleated Black Privacy Night Shades
- · SHAW 'Micro-Abrasive' Linoleum
- · Solid Wood Drawer Sides w/ Ball Bearing Guides
- · 30 AMP Service
- Stabilizer Jacks
- · Nitrogen-Filled Radial Tires
- Cable Satellite TV Ready
- · 4" Sloped One-Piece Roof
- · Exterior Recept

- · 5/8" Tongue-n-Groove Plywood Flooring
- Family-Sized Dinette
- Retractable Power Cord with Storage
- Monitor / Control Panel
- · High-Pressure Water Pump
- · Electric Self-Adjusting Brake System
- · Emergency Exit Windows
- · Safety Glass Windows
- · Fire Extinguisher
- · Carbon Monoxide Detector
- · IP Detector
- · Smoke Detector
- · GFI Protective Outlet



### earn More

Scan this barcode using a QR Reader on your smart phone to learn more about Forest River.



A Berkshire Hathaway company.





#### **CUSTOMER SATISFACTION**

# FOREST RIVER encourages you to BUY LOCAL OR OF THE PROPERTY OF THE PROPERTY

YOUR **OZARK** DEALER

All information contained in this brochure is believed to be accurate at the time of publication. However, during the model year, it may be necessary to make revisions and forest River, Inc., reserves the right to make all such changes without notice, including prices, colors, materials, equipment and specifications as well as the addition of new models and the discontinuance of models shown in this brochure. Therefore, please consult with your Forest River, Inc., dealer and confirm the existence of any materials, design or specifications that are material to your purchase decision. Litho. U.S.A. FOR 1438 P/W. 2017.11.13

### www.ForestRiverBuyLocal.com

### **Specification Definitions**

**GVWR (Gross Vehicle Weight Rating)** - is the maximum permissible weight of the unit when fully loaded. It includes all weights, inclusive of all fluids, cargo, optional equipment and accessories. For safety and product performance do NOT exceed the GVWR.

GAWR (Gross Axle Weight Rating) - is the maximum permissible weight, including rargo, fluids, optional equipment and accessories that can be safely supported by a combination of all axles.

**UVW (Unloaded Vehicle Weight)\*** - is the typical weight of the unit as manufactured at the factory. It includes all weight at the unit's axle(s) and tongue or pin and LP Gas. The UVW does not include cargo, fresh potable water, additional optional equipment or dealer installed accessories.

\*Estimated average based on standard build optional equipment.

CCC (Cargo Carrying Capacity)\*\* - is the amount of weight available for fresh potable water, cargo, additional optional equipment and accessories. CCC is equal to GVWR minus UVW. Available CCC should accommodate fresh potable water (8.3 lbs per gallon). Before filling the fresh water tank, empty the black and gray tanks to provide for more cargo capacity.

\*\* Estimated average based on standard build optional equipment

Each Forest River RV is weighed at the manufacturing facility prior to shipping.

A label identifying the unloaded vehicle weight of the actual unit and the cargo
carrying capacity is apolied to every forest River RV prior to leaving our facilities.

The load capacity of your unit is designated by weight, not by volume, so you cannot necessarily use all available space when loading your unit.