



Over 40 Years of Excellence

FROM HUMBLE BEGINNINGS, FLAGSTAFF HAS EMERGED AS AN INDUSTRY LEADER IN THE MANUFACTURING OF LIGHT WEIGHT TRAVEL TRAILERS, FIFTH WHEELS AND CAMPING TRAILERS.

Located in Millersburg, IN since 1974, Flagstaff has been supported by this community and the local families residing there. These families have helped provide the hundreds of workers that have brought their dedication to quality workmanship, respect for their fellow workers and a commitment to an uncompromising work ethic to make a major contribution to this company's success. Founded on the principle of providing superior value and service while remaining in tune with customer's preferences, Flagstaff has become the ultimate luxury product in the light weight trailer market, proudly showcasing more innovative floor plans, appealing features and refined interior appointments than any others in its class.





TODAY, FLAGSTAFF REMAINS COMMITTED TO INSURING THAT OUR CUSTOMERS ENJOY THEIR CAMPING EXPERIENCES.

Through the utilization of our experienced work force, "state of the art" lamination facility, modern production plants and detailed assembly processes our aim is to continue to provide our customers with the best built product possible at an unmatched value.







FLAGSTAFF

A value that'll make you jump! We have a trailer just for you. Whether you are interested in the expanded interior space provided by the spacious drop down bunks with heated mattresses or the ability to bring an ATV along with the feel of a traditional trailer, the Flagstaff Shamrock will deliver the quality and amenities you expect. Flagstaff brings the necessities of residential living on the campsite.

GRANITE/SLATEWOOD





Standard Champagne Exterior

Optional White Exterior







SLIDE OPTIONS

60" SOFA

STANDARD U-DINETTE

LAYOUT MAY BE MIRRORED DEPENDING ON THE MODEL

OPT. 60" THEATER SEATING

OR HAB ILD. SOFA Free Standing Table & Chairs Option DINETTE STANDARD + Exterior storage

> FREE STANDING TABLE & CHAIRS OPTION

> > ILO. BOOTH DINETTI

MODEL NUMBER	183	19	21SS	21SSL	231KSS	233S	23FL	23BDS	2358	24WS
UNLOADED VEHICLE WEIGHT *	4179	4056	4985	5882	5640	5063	5693	5278	5418	5384
BASE DRY HITCH WEIGHT	480	448	548	480	688	708	736	584	725	634
BASE DRY AXLE WEIGHT	3661	3570	4399	5264	4914	4317	4919	4656	4655	4712
CARGO CAPACITY	1581	1672	1563	1598	1208	1645	1203	1466	1467	1410
LENGTH (HITCH TO BUMPER)	21' 2"	21' 2"	22' 10"	32' 2"	24' 10"	24' 10"	24' 10"	24' 10"	24' 10"	24' 10"
TRAILER LENGTH (OPEN)	25' 7"	25' 7"	27' 2"	36' 4"	29' 7"	29' 7"	29' 7"	29' 7"	29' 7"	29' 7"
WIDTH	96"	96"	96"	96"	96"	96"	96"	96"	96"	96"
HEIGHT WITH A/C	125"	125"	130"	134"	130"	125"	130"	130"	130"	130"
INTERIOR HEIGHT	80"	80"	80"	80"	80"	80"	80"	80"	80"	80"
FRESH WATER CAPACITY	58 gal	58 gal	58 gal	58 gal	58 gal	58 gal	58 gal	58 gal	58 gal	58 gal
GRAY WATER CAPACITY	30gal	30gal	30gal	30gal	30gal	30gal	30 gal	30 gal	30 gal	30 gal
BLACK WATER CAPACITY	30gal	30gal	30gal	30gal	30gal	30gal	30 gal	30 gal	30 gal	30 gal

The Unloaded Vehicle Weight (UVW) listed represents the weight of one trailer with that model's standard equipment including the content of specified option packages.* See back cover for further specification definitions.

Flagstaff Shamrock

STANDARDS & OPTIONS

MODELS	S
STANDARD PACKAGES	PKG. G
Square Bunk Ends W/ Attached Boots & Aircraft Cable	S
Automotive Grade Easy Latch Bunk Latch/Lock	S
Aluminum Cage Dinette Base	S
6 Sided Aluminum Cage Construction	S
Vacuum Laminated 1 Piece Roof and Walls	S
Enclosed Underbelly	S
4 Frame Mounted Stabilizer Jacks	S
Torsion Axle, Rubber-Ryde Suspension	S
Nitro Filled Radial Tires	S
Polished Alloy Wheels	S
LED TV W/ Multi-directional Antenna	S
WIFI Ranger WIFI Booster	S
Prewire for Back Up Camera and Solar	S
Multi Zone Stereo W/ DVD/CD/AM/FM and Bluetooth Control	S
Outside Speakers	S
13,500 BTU Roof AC	S
Night Shades	S
Double Bowl Undermount Kitchen Sink	S
Solid Surface Kitchen Countertops	S
Recessed Cooktop W/ Flush Mount Cover	S

MODELS	S
Microwave Oven	S
Double Door Auto Gas/Elec. Large Refrigerator	S
Quick Recovery Water Heater w/ Interior Gas and Electric Switches	S
Power Awning	S
Black Tank Flush	S
Spare Tire W/ Carrier and Cover	S
Tinted Bonded Frameless Windows	S
Automotive Front Windshield 23BDS Only	S*
INTERIOR FEATURES	
Slatewood Interior	S
American Maple Interior	0
Decorative Slide Out Fascia	S
Solid Wood Cabinet Doors and Drawer Fronts	S
Stainless Steel Appliance Pkg.	0
Screwed and Glued Wood Cabinetry	S
Residential Full Extension Metal Drawer Guides	S
Engineered Mold and Mildew Resistant Floor Covering	S
Ducted Furnace	S
13,500 BTU Ducted Air (N/A 183, 19,)	S*
15,000 BTU A/C	0

MODELO	0
MODELS	S
13,500 Roof A/C (Std. 183, 19)	S*
Carbon Monoxide Detector	S
12 Volt Power Plug Hook-up	S
CSA (Canadian Standards)	0
Monitor Panel Switch Station	S
55 Amp Converter With Charger	S
Battery Disconnect Switch	S
Ceiling LED 12 Volt Interior Lighting	S
Bunk Fan/Light Combination with Each Bed	S
Mounted 24" LCD TV	S
Bedroom Mounted 24" LCD TV (Opt. R: 231KSS, 233S Only)	0*
Mounted 32" LCD TV R: 24WS, 21SS, 21SSL, 23IKSS, 23BD, 24WS,	S*
43" TV" (23FL, 235S Only)	S*
MP3 Player Hook-Up	S
Premium Soundbar (Where applicable)	S*
Decorative Valances	S
Heated Theater Seating ILO Sofa (Opt. 21SS, 21SSL, 23BDS,	
23FL, 23IKSS, 24WS, 235S Only)	0*
Deluxe Tri-Fold Sleeper Sofa (Per floorplan)	S*
Family Dinette (Per floorplan)	S*
Spacious King-U-Style Dinette (Std.233S, 23BDS)	S*



MODELS	S	N
Free Standing Table and Chairs (Per floorplan)	0*	E
Double Door Auto Gas / Elect. Refrigerator	S	Ν
Shaker Style Refrigerator Panel on Slatewood ,Raised Refrigerator		A
Panel on Maple Opt.	0	F
3 Burner High Output Gas Range w/ Glass Stove Top Cover	S	lr
Gas Oven	S	B
Counter Top Extension (Per floorplan)	S*	V
Water-Pur Filtration System	S	3
Shower Miser Water Saver System	S	Ι
Tub Surround	S	R
Radius Glass Door Shower (Per floorplan)	S*	L
Bathroom Skylight	S	V
Water Heater By-Pass Kit	S	D
Foot Flush Toilets	S	E
Two Maxxair® Ventilation Fan and Vent Cover	S	L
Murphy Bed w/ Under Sofa Storage System and Outside Access		E
for Unmatched Floor Plan Flexibility (Per floorplan)	S*	B
Heated Mattress	S*	I
Fireplace 235S Only	S*	Р
WIFI Ranger WIFI Booster Sky 4	S	0

	MODELS	S
*	EXTERIOR FEATURES	
}	Magnetic Compartment Door Catches	S
	Aluminum Fold In Steps. Double or Triple Entry Step Per Flooplan	S
)	Fully Aluminum Frame (Floor, Sidewall, & Roof)	S
}	Insulation Factors R-7 Side Wall, R-12 Floor and R-14 Ceiling	S
}	Radius Roof w/ Interior Vaulted Ceilings	S
*	Vinyl / Rubber Composite roofing Membrane	S
}	360 Siphon Vent Cap on all black tanks	S
}	T V Antenna w/ Cable & Satellite Hook-Up	S
}	Rear Observation Camera Prep w/ Molded Mounting Plate	S
*	Laminated Champagne Colored Fiberglass Sidewalls	S
}	White Two Tone Laminated Fiberglass Sidewalls w/ Graphics Package	0
;	Distinctive Black Exterior Trim	S
}	Electric Slide-Out (All Slide Out Models)	S
}	Lower Front Diamond Plate Panel	S
	Easy to Reach Lockable Bed Latch System	S
*	Bed Cable System (No Poles)	S
*	Tongue Mount Bike Rack 23BDS Only	0*
*	Power Awning With Adjustable Rain Dump and LED Lighting	S
}	Outside RVQ Grill w/LP Hook Up	S
	Awning Slide Topper	0

MODELS	S
Radius Entrance/Screen Door	S
Friction Hinge Entrance Door	S
Large Assist Grab Handles	S
Thermopane Windows	0
Outside Shower	S
1/2 Sliding Storage Tray (Opt. 21SS, 21SSL, 23BDS, 23FL)	0
Outside Antifreeze Stations	S
Two-20 Lb Gas Bottles	S
Molded Bottle Cover	S
Surface Coated Steel I-Beam Frame	S
8' X 8' Front Storage Deck: 1300 LBS. Max Capacity (21SSL Only)	S*
Fuel Station with 18 Gallon Capacity (Gasoline Only) (Opt. 21SSL Only)	0
Toylok Mounted Locking System (21SSL Only)	S*
Power Tongue Jack	0
Easy Lube Axles and Nev-R Adjust Brakes	S
Radial Tires w/ Nitro Fill	S
MORyde Fold Out Entry Step	S
Off Road Package (Includes: 15" Off Road Tires and	
Aluminum Wheels 21SSL Only)	S*
Electronically Controlled Heated Holding Tanks	0
Black Water Flush	S

S = SHAMROCK, **S** = STANDARD, **O** = OPTIONAL, -- NOT AVAILABLE, * = SELECTED MODELS







Towing a trailer doesn't require a truck anymore. When towing size and weight are your focus, you will find that these specially designed Micro Lite models offer flexible floor plans that provide you with more comfort and amenities than you would expect — all within the towing capacity of many SUV's and mini vans.









Flagstaff Micro Lite

STANDARDS & OPTIONS

MODELS	ML
STANDARD PACKAGES	PKG. D
Aluminum Cage Dinette Base	S
6 Sided Aluminum Cage Construction	S
Vacuum Laminated 1 Piece Roof and Walls	S
5/8" Tongue and Groove Plywood Sub Floor	S
Enclosed Underbelly	S
4 Frame Mounted Stabilizer Jacks	S
Torsion Axle, Rubber-Ryde Suspension	S
Nitro Filled Radial Tires	S
Polished Alloy Wheels	S
LED TV W/ Multi-directional Antenna	S
Prewire for Back Up Camera and Solar	S
Multi Zone Stereo W/ DVD/CD/AM/FM and Bluetooth Control	S
WIFI Ranger WIFI Booster Sky 4	S
Outside Speakers	S
13,500 BTU Ducted Furnace	S
Night Shades	S
Double Bowl Undermount Kitchen Sink	S
Solid Surface Kitchen Countertops	S
Roller Bearing Drawer Guides	S
Recessed Cooktop W/ Flush Mount Cover	S

	MODELS	MI
D	Microwave Oven	S
	Double Door Auto Gas/Elec. Large Refrigerator	S
	Quick Recovery Water Heater w/ Interior Gas and Electric Switches	S
	Power Awning	S
	Black Tank Flush	S
	Spare Tire W/ Carrier and Cover	S
	Tinted Bonded Frameless Windows	S
	Outside Grill	S
	Automotive Front Windshield	S
	MORyde Strut Assist Fold In Step	S
	INTERIOR FEATURES & OPTIONS	
	Slatewood Interior	S
	American Maple Interior	0
	Decorative Slide Out Fascia	S
	Screwed and Glued Wood Cabinetry	S
	Hardwood Cabinet Doors and Drawer Fronts	S
	Residential Full Extension Metal Drawer Guides	S
	Engineered Mold and Mildew Resistant Floor Covering	S
	Ducted Furnace	S
	15,000 BTU A/C	0

L	MODELS	ML
	Carbon Monoxide Detector	S
	12 Volt Power Plug Hook-up	S
	CSA Standards (Canadian Standards)	0
	Monitor Panel Switch Station	S
	55 Amp Converter With Charger	S
	Battery Disconnect Switch	S
	Recessed Ceiling LED 12 Volt Interior Lighting	S
	Mounted 24" LCD TV	S*
	Bedroom Mounted 24" LCD TV, 25FKS, 25FBLS, 25RKS Only)	0*
	Mounted 32" LCD TV, 25FKS, 25BDSS, 25LB , 25BRDS, 25FBLS, 25RKS	S*
	Digital AM/FM/CD/DVD w/ Remote	S
	MP3 Player Hook-Up	S
	Premium Soundbar (Where applicable)	S*
	Decorative Valances	S
	Heated Theater Seating w/USB Ports Std, 25FBLS	S*
	Heated Theater Seating w/USB Ports ILO Sofa (Opt. 25FKS,25RKS)	0*
	Deluxe Tri-Fold Sleeper Sofa (Per floorplan)	0*
	Family Dinette (Per floorplan)	S*
	Spacious King-U-Style Dinette (Std. 21DS, 25BHS, 25FKS, 25BDS, 25BRDS)	S*
	Free Standing High Pressure Laminated Table	S*
	Free Standing Table and Chairs (Per floorplan)	0*

STANDARDS & OPTIONS ARE SUBJECT TO CHANGE.



MODELS	ML
Stainless Steel Appliances	0
Double Door Auto Gas / Elect. Refrigerator	S
Shaker Style Refrigerator Panel on Slatewood ,	
Raised Refrigerator Panel on Maple Opt.	0
3 Burner High Output Gas Range w/ Glass Stove Top Cover	S
Gas Oven	S
Under Mount Double Bowl Kitchen Sink w/ Sink Cover	S
Counter Top Extension (Per floorplan)	S*
Water-Pur Filtration System	S
Shower Miser Water Saver	S
Tub Surround	S
Radius Glass Door Shower (Per floorplan)	S*
Night Shades	S
Bathroom Skylight	S
110 DSI Gas/Electric Six Gallon "Quick Recovery"	
Water Heater By-Pass Kit	S
Foot Flush Toilets	S
Extra Maxxair® Ventilation Fan and Vent Cover	0
Murphy Bed w/ Under Sofa Storage System and Outside Access	
for Unmatched Floor Plan Flexibility (Per floorplan)	S

MODELS	ML
Heated Mattress	S
Fireplace 25FKS & 25RKS Only	S
WIFI Ranger SKY4	S
EXTERIOR FEATURES & OPTIONS	
Magnetic Compartment Door Catches	S
Aluminum Fold In Steps. Double or Triple Entry Step Per Floorplan	S
Fully Aluminum Frame (Floor, Sidewall, & Roof)	S
Insulation Factors R-7 Side Wall, R-12 Floor and R-14 Ceiling	S
Radius Roof w/ Interior Vaulted Ceilings	S
Vinyl / Rubber Composite Roofing Membrane	S
360 Siphon Vent Cap on all black tanks	S
TV Antenna w/ Cable & Satellite Hook-Up	S
Rear Observation Camera Prep w/ Molded Mounting Plate	S
Rear Ladder	S
Laminated Champagne Colored Fiberglass Sidewalls	S
White Two Tone Laminated Fiberglass Sidewalls w/ Graphics Package	0
Distinctive Black Exterior Trim	S
Electric Slide-Out (All Slide Out Models)	S
Lower Front Diamond Plate Panel	S

MODELS	ML
Bike Rack Ladder Attachment	0
Tongue Mount Bike Rack	0
Power Awning With Adjustable Rain Dump and LED Lighting	S
Awning Slide Topper	0
Entrance/Screen Door	S
Friction Hinge Entrance Door	S
Large Assist Grab Handles	S
Radius Corner Exterior Door	S
Thermopane Windows	0
Outside Grill Prep	S
Outside Shower	S
Outside Antifreeze Stations	S
Two-30 Lb Gas Bottles	S
Molded Bottle Cover	S
Surface Coated Steel I-Beam Frame	S
Power Tongue Jack	0
Easy Lube Axles and Never Adjust Brakes	S
Radial Tires w/ Nitro Fill	S
Electronically Controlled Heated Holding Tanks	0
Black Water Flush	S

ML = MICRO LITE, S = STANDARD, O = OPTIONAL, -- NOT AVAILABLE, * = SELECTED MODELS



AMERICAN MAPLE / TOPAZ

FLAGSTAFF

Super Lite Travel Trailers

You'll love what you find in our floor plans. Our trailers are packed full of quality features in order to bring to you one of the best values in the light weight market. There are spacious flush floor slides, comfortable stylish sofas and wide dinettes with easily adjustable legs. Our Super Lite series offers lots of room and amenities while still being a 1/2 ton towable Travel Trailer.




Fragetaria Fragetaria Construction Construct

Standard Champagne Exterior



Optional White Exterior



EXTERING STORAG

QUEEN SERTA BED Optional King bed

T AWNING

WARD

NEW

PASS THRUSTORAGE

OPT. 67" THEATER SEATING

ILE. NAB SOFA DINETTE STANDARD

KING "U" DINETTE STANDARD

LAYOUT MAY BE MIRRORED DEPENDING ON THE MODEL

STANDARD U-DINETTE

SOFA/THEATRE OHD IS ANGLED F IN THE SAME SUIDE AS TABLE F CHAI

ÓHC

FREE STANDING TABL G CHAIRS OPTION

OPT. 60* Theater Seating

MODEL NUMBER	23FBDS	26RLWS	26RBWS	26FKBS	26BWS	26RSWS	27BHWS	27RKWS	29RKWS	29RSWS	29BDS	29BHS	29RBS
UNLOADED VEHICLE WEIGHT*	5654	6358	6158	6608	6269	6229	6740	7239	7148	7981	7854	7699	7854
BASE DRY HITCH WEIGHT	690	782	908	796	854	738	844	745	770	900	810	1095	952
BASE DRY AXLE WEIGHT	4905	5517	5191	5753	5356	5432	5837	6435	6319	7022	6985	6545	6843
CARGO CARRYING CAPACITY	2036	2424	1790	2188	1625	2509	2104	1506	2422	1719	1756	2196	1898
ENGTH (HITCH TO BUMPER)	25'	29' 9"	29' 9"	29' 11"	29' 9"	29' 9"	32′10″	32' 3"	33' 9"	35' 2"	35' 2"	35' 2"	35' 2"
WIDTH	96"	96"	96"	96"	96"	96"	96"	96"	96"	96"	96"	96"	96"
HEIGHT W/ A/C	134"	134"	134"	134"	134"	134"	134"	134"	134"	134"	134"	134"	134"
FRESH WATER CAPACITY	60 qal	60 qal	60 qal	60 qal	60 qal	60 qal	60 qal	60 qal	60 qal	60 qal	60 qal	60 qal	60 qal
GRAY WATER CAPACITY	45 qal	45 qal	90 qal	90 qal	90 qal	45 qal	90 qal	90 qal	90 qal	45 qal	45 qal	45 qal	90 qal
BLACK WATER CAPACITY	45 gal	45 gal	45 gal	45 gal	45 gal	45 gal	45 gal	45 gal	45 gal	45 gal	90 gal	90 gal	45 gal

The Unloaded Vehicle Weight (UVW) listed represents the weight of one trailer with that model's standard equipment including the content of specified option packages. * See back cover for further specification definitions.

Flagstaff Super Lite Travel Trailers

STANDARDS & OPTIONS

MODELS	Π
STANDARD PACKAGES INCLUDE:	PKG. F
Aluminum Bed and Dinette Base	S
6 Sided Aluminum Cage Construction	S
Vacuum Laminated 1 Piece Roof and Walls	S
Enclosed Underbelly	S
4 Frame Mounted Stabilizer Jacks	S
Power Awning w/ Adjustable Rain Dump and LED Light Strip	S
Torsion Axle, Rubber-Ryde Suspension	S
Nitro Filled Radial Tires	S
Polished Alloy Wheels	S
LED TV w/ Multi-directional Antenna	S
Wifi Ranger Wifi Booster Sky 4	S
Multi Zone Stereo w/ DVD/CD/AM/FM/ MP3 Player Hook Up and	
Bluetooth Control	S
Slam Latch Baggage Doors	S
Magnetic Door Holds	S
Outside Speakers	S
13,500 BTU Ducted Roof A/C	S
Under Mount Double Bowl Kitchen Sink w/ Residential Style Faucet	S
Solid Surface Kitchen Countertops	S
Recessed 3 Burner Cooktop and Large Oven w/ Flush Mount Cover	S

MODELS	п
Roller Bearing Drawer Guides	S
Microwave Oven	S
Double Door Auto Gas/Elec. Large Refrigerator	S
Serta Memory Foam Mattress	S
Quick Recovery Auto Ignition Gas/Electric Water Heater	S
Show Miser Water Saver System	S
Black Tank Flush	S
Spare Tire Carrier and Cover	S
Outside RVQ Grill w/LP Hook up	S
Tinted Bonded Frameless Windows	S
Automotive Windshield	S
Rear Observation Camera Prep w/ Molded Mounting Plate	S
Solar Panel Prep	S
MORyde Strut Assist Fold In Step	S
INTERIOR FEATURES	
Slatewood Interior	S
American Maple Interior	0
Screwed and Glued Wood Cabinetry	S
Residential Full Extension Metal Drawer Guides	S
Hardwood Cabinet Doors and Drawer Fronts	S

MODELS	Π
Decorative Slide Out Fascia	S
Engineered Mold and Mildew Resistant Floor Covering	S
Bedroom Carpet (N/A 23FBDS)	0
Floor Ducted Furnace	S
50 Amp Service w/ 2nd A/C Prep (N/A 23FBDS)	S*
15,000 BTU A/C	0
2nd Roof A/C w/ Chill Chaser Heat Strip and 50 Amp Service	
and Digital Dual Thermostat Control (NA23FBDS)	0*
Fireplace (Std. 26FKBS, 27RKWS, 29RBS, 29RKWS, 29RSWS)	S*
Carbon Monoxide Detector	S
12 Volt Power Plug Hook-up	S
CSA (Canadian Code)	0
Monitor Panel Switch Station	S
55 Amp Converter With Charger	S
Battery Disconnect Switch	S
Ceiling LED 12 Volt Interior Lighting	S
Bedroom Mounted 24" LCD TV (NA 23FBDS)	0*
LCD TV w/ Premium Soundbar	S
Designer Valances w/ Lambrequin Arms	S
Day / Night Shades	S
Swivel Rocker Chair (Per Floor Plan)	S*



MODELS	Π	1
Swivel Rocker Recliners ILO Chaise Lounge (Opt. 29RKWS)	0*	
Heated Theatre Seating w/ USB Ports, Cup Holders and		ļ
Removable Tables (Per Floorplan)	0*	
Deluxe Tri-Fold Sleeper Sofa (Per Floor Plan)	S*	
Spacious King-U-Style Dinette (Std. 23FBDS, 26BWS, 27BHWS,		
29BDS, 29BHS)	S*	t
Free Standing High Pressure Laminated Table with Swing Level Legs	S	
Free Standing Table and Chairs	0*	1
Stainless Steel Appliances	0	
Decorative Wood Refrigerator Panels	0	
Residential Sink Cover	S	
Counter Top Extension (Per Floor Plan)	S*	
Water-Pur Filtration System	S	
Tub Surround	S	
Radius Glass Door Shower	S*	
Large Shower w/ Sliding Glass Door (Std. 26BWS, 26RBWS,		ļ
26RSWS, 27BHWS, 29BHS,)	S*	
Bathroom Skylight	S	
Water Heater By-Pass Kit	S	

MODELS	Π
Foot Flush Toilets	S
Shower Miser Water Saver	S
Maxxair® Ventilation Fan and Vent Cover, Bathroom	S
Extra Maxxair® Ventilation Fan and Vent Cover	0
Murphy Bed w/ Under Sofa Storage System and Outside Access	
for Unmatched Floor Plan Flexibility (Std. 23FBDS)	S*
EXTERIOR FEATURES	
Fully Aluminum Frame (Floor, Sidewall, & Roof)	S
Insulation Factors R-7 Side Wall, R-12 Floor and R-14 Ceiling	S
Radius Roof w/ Interior Vaulted Ceilings	S
Vinyl / Rubber Composite Roofing Membrane	S
TV Antenna w/ Cable & Satellite Hook-Up	S
Laminated Champagne Colored Fiberglass Sidewalls	S
Laminated White / two toned Fiberglass Sidewalls	0
Distinctive Black Exterior Trim	S
Electric Slide-Out (All Slide Out Models)	S
Decorative Frame Skirting	S
Rear Ladder	S

MODELS	Π
Bike Rack Ladder Attachment	0
Tongue Mount Bike Rack	0
Awning Slide Topper	0
30" Primary Entrance/Screen Door	S
Friction Hinge Entrance Door	S
Large Assist Grab Handles	S
Lighted Entry Step and Scare Light	S
Thermopane Windows	0
Large Dinette Picture Window	S
Outside Shower	S
1/2 Sliding Storage Tray (N/A 23FBDS, 26RLWS)	()*
Outside Antifreeze Stations	S
Two-30 Lb Gas Bottles	S
Molded Bottle Cover	S
Surface Coated Steel I-Beam Frame	S
Power Tongue Jack	0
Power Stabilizer Jacks	0
Easy Lube Axles and Nev-R Adjust Brakes	S
Electronically Controlled Heated Holding Tanks	0

TT = SUPER LITE TRAVEL TRAILER, S = STANDARD, O = OPTIONAL, -- NOT AVAILABLE, * = SELECTED MODELS



SLATEWOOD / GRANITE



Standard Champagne Exterior



Optional White Exterior

FLAGSTAFF

Classic

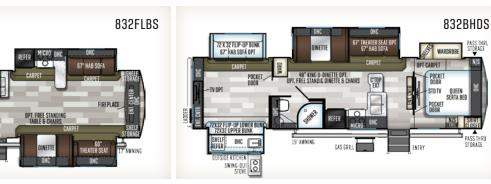
BY FLAGSTAFF

Beautiful spacious interiors come standard. The Classic series has many outstanding features to enhance your camping experience. The open floorplans and generous storage space allows extra room for those extra things you want to bring along. Sleeping on the comfortable Serta bed, you'll forget you were in the great outdoors. The spacious interior and picturesque view through the many windows enable you to experience your surroundings in the comfort of your Classic travel trailer.





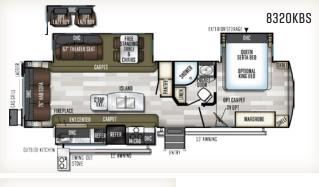
16





832BHIKWS







MODEL NUMBER	831BHWSS	832FLBS	832BHDS	832BHIKWS	8320KBS	832IKBS	832RKBS	831CLBSS
UNLOADED VEHICLE WEIGHT*	8546	8892	8989	8781	9079	8548	8975	8140
BASE DRY HITCH WEIGHT	1164	1243	1070	1175	1153	1082	1193	1200
BASE DRY AXLE WEIGHT	7323	7590	7860	7547	7867	7407	7723	6881
CARGO CARRYING CAPACITY	2618	2351	2081	2394	2074	2534	2218	1860
LENGTH (HITCH TO BUMPER)	34'-11"	35' 5"	35'-11"	35'-5"	35'-5"	34'-11"	35'11"	35'11"
WIDTH	96"	96"	96"	96"	96"	96"	96"	96"
HEIGHT W/ A/C	136"	136"	136"	136"	137"	136"	136"	136"
INTERIOR HEIGHT	83"	83"	83"	83"	83"	83"	83"	83"
FRESH WATER CAPACITY	60 gal	60 gal	60 gal	60 gal	60 gal	60 gal	60 gal	60 gal
GRAY WATER CAPACITY	45 gal	45 gal	63 gal	90 gal	108	45 gal	90 gal	90 gal
BLACK WATER CAPACITY	45 gal	45 gal	45 gal	45 gal	45 gal	45 gal	45 gal	45 gal

The Unloaded Vehicle Weig the content of specified op







EXTERIOR STORAGE

0

CLASSIC SLIDE OPTIONS

QUEEN SERTA BED

> OPT CARPET

WARD

12' AWNING

GAS GRIL

NUTT	LUIU	LJJI	LUUI	LJJI	LU/7	LJJJ	LLIU	TOOO		
MPER]	34'-11"	35' 5"	35'-11"	35'-5"	35'-5"	34'-11"	35'11"	35'11"		
	96"	96"	96"	96"	96"	96"	96"	96"		
	136"	136"	136"	136"	137"	136"	136"	136"		
	83"	83"	83"	83"	83"	83"	83"	83"		
TΥ	60 qal	60 qal	60 qal	60 qal	60 qal	60 qal	60 qal	60 qal		
(45 qal	45 qal	63 qal	90 qal	108	45 qal	90 qal	90 qal		
ΓY	45 qal	45 qal	45 qal	45 qal	45 qal	45 qal	45 qal	45 qal		
ight (UVW) listed represents the weight of one trailer with that model's standard equipment including option packages. * See back cover for further specification definitions.										

Classic by Flagstaff

STANDARDS & OPTIONS

MODELS	Π	MODELS	Π	MODELS	Π
STANDARD PACKAGES INCLUDE:	PKG. B	Outside Speakers	S	Engineered Mold and Mildew Resistant Floor Covering	S
High Gloss Front Cap	S	LCD TV With Upgraded Sound Bar Speaker System and		Bedroom Carpet	0
Automotive Windshield	S	Multi-directional Antenna	S	Floor Ducted Furnace	S
Fiberglass Exterior with Glossy Finish	S	Multi Zone Stereo w/ DVD/CD/Blue Ray/ AM/FM and Bluetooth Control	S	15,000 BTU Ducted Roof Air	0
Aluminum Bed and Dinette Base	S	Touch Button Control Panel w/ App Control	S	2nd AC with in Bedroom with Digital Dual Control Thermostat	0
6 Sided Aluminum Cage Construction	S	Thermostatically Controlled Heated Holding Tanks	S	Fireplace (832FLBS, 832OKBS, 832IKBS, 832RKBS, 831CLBSS Only)	S*
Vacuum Laminated 1 Piece Roof and Walls	S	Torsion Axle, Rubber-Ryde Suspension	S	Carbon Monoxide Detector	S
Tinted Bonded Frameless Windows	S	Polished Alloy Wheels	S	12 Volt Power Plug With USB Charging Port	S
Power Awning w/ Adjustable Rain Dump and LED Light Strip	S	Spare Tire Carrier & Cover	S	CSA (Canadian Standards)	0
Enclosed Underbelly	S	Nitro Filled Tires	S	Battery Disconnect Switch	S
4 Power Stabilizer Jacks	S	Slam Latch Baggage Doors and Magnetic Door Holds	S	55 Amp Converter With Charger	S
13,500 BTU Ducted A/C with 50 AMP Service and Prepped for 2nd AC	S	Rear Observation Camera Prep w/ Molded Mounting Plate	S	LED 12 Volt Interior Lighting	S
Upgraded 22" Gas Oven	S	Solar Panel Prep	S	Ceiling LED 12 Volt Interior Lighting w/ Multiple Switches	S
Microwave Oven	S	Rear Ladder	S	Interior Floor Light by Entrance Door	S
Recessed Cooktop and Oven w/ Flush Mount Cover	S	Black Tank Flush	S	Digital AM/FM/DVD w/ "Bluetooth" Technology	S
Hidden Hinge Cabinet Doors	S	Outside RVQ Grill W/ LP Gas Hook up	S	MP3 Player Hook-Up	S
Residential Full Extension Metal Soft Close Drawer Guides	S			LCD Bedroom TV STD.(Std. 831BHWSS,832BHDS)	S*
Extra Large Double Door 2 Way Refrigerator	S	INTERIOR FEATURES		LCD Bedroom TV Optional (832FLBS, 832BHIKWS, 832OKBS,	
Solid Surface Kitchen Countertops	S	Slatewood Interior	S	8321KBS, 832RKBS, 831CLBSS)	0*
Kitchen Backsplash	S	American Maple Interior	0	LCD Mounted TV and Entertainment center in Bunk Room	
Flush Mount Stainless Steel Sinks With "High Rise" Lift-Off	S	Decorative Slide Out Fascia	S	(Std. 831BHWS, Opt. 832BHDS, NA. 832BHIKWS)	S*/0*
6 Gallon Quick Recovery Auto Ignition Gas/Electric Water Heater	S	Decortive Cove Trim Along Ceiling and Overhead Cabinets	S	Tri Fold Bunk Room Sofa (Required Option. 831BHWSS, 832BHDS	
Shower Miser Water Saver System	S	Screwed and Glued Cabinetry	S	Opt. 832BHIKWS)	0*
360 Siphon Vent Cap on Black Tanks	S	Solid Wood and Raised Panel Doors and Drawers	S	Push Back Recliner (Std. 8321KBS)	S*
Serta Memory Firm Mattress Upgrade	S	Upgraded Cabinetry Hardware	S		

STANDARDS & OPTIONS ARE SUBJECT TO CHANGE.



Π	MODELS	Π
S	Awning Slide Topper	0
S	30" Primary Entrance Door (Most Models)	S
S	Friction Hinge Entrance Door	S
0	Sliding Glass Padio Door (831CLBSS Only)	0*
	Lighted Entry Step	S
S*0*	Large Grab Handles	S
0*	Tinted Bonded Frameless Windows	S
	Thermo Pane Window Upgrade	0
	Outside Shower	S
S	Outside Antifreeze Inlet for Convenient Winterizing	S
S	Slam Latches on Most Exterior Storage Doors	S
S	Magnetic Storage Door Latches	S
S	Two 30 lb Gas Bottles	S
S	Molded Bottle Cover	S
0	Surface Coated Steel I-Beam Frame	S
0	Power Stablizer Jack	S
S	4.0 One Touch Leveling Jacks	0
0	Easy Lube Axles & Never adjust Brakes	S
S	15" Tires	S
S	MORryde Strut Assist Fold-Out Steps	S
S		
S		

TT = CLASSIC SUPER LITE TRAVEL TRAILER, **S** = STANDARD, **O** = OPTIONAL, -- NOT AVAILABLE, * = SELECTED MODELS

Π

MODELS

Water Heater By-Pass Kit

NA on the 832FLBS)

EXTERIOR FEATURES

Residential Style Porcelain Bowl Foot Flush Toilet

King Bed Slide (Std. 831CLBSS, Opt. on most bed slides,

Maxxair[®] Ventilation Fan and Vent Cover

Extra Maxxair[®] Ventilation and Vent Cover

Fully Aluminum Frame (Floor, Sidewall, & Roof)

Radius Roof With Vaulted 83" Interior Ceilings

Laminated Champagne Color Fiberglass Sidewalls

Power Awning With Adjustable Rain Dump and LED Lighting

One Piece Seamless Roofing Membrane

TV Antenna w/ Cable & Satellite Hook-Up

Bike Rack Ladder Attachment

White Hi Gloss Fiberglass Sidewalls

Tonque Mount Bike Rack

Electric Slide-Out(s)

Decorative Frame Skirting

Shielded Awning Covers

Distinctive Black Exterior Trim

Insulation Factors R-7 Side Wall, R-12 Floor and R-14 Roof

Washer/Dryer Prep (Opt. 831CLBSS)

TT

0*

N*

S*/0*

S S

0

S*

0*

S*/0*

0

0*

S

S*

0*

S

S

S*

S

S

S

MODELS

Lazy Boy Swivel Recliner Option: Available ILO

Lazy Boy Swivel Recliner ILO Theater Seating (832RKBS)

Theatre Seating Available ILO Standard Recliner or HAB sofa

Spacious King-U-Style Dinette (Opt. 831BHWSS 832BHDS)

Decorative Wood Refrigerator Panels (N/A on Residential Refrigerators)

22 Cubic Foot Residential Refrigerator w/ Inverter (Opt. 831CLBSS)

Three Burner High Output Gas Range with Glass Top Cover

Counter Top Extension (831BHWSS, 832BHDS Only)

Interior Gas / Electric Water Heater Switch

Free Standing Table and Chairs (Per floorplan)

12 Cubic Foot Auto Gas/Electric Refrigerator W/

Standard Pushback Recliner (832IKBS)

(Per floorplan, NA 832IKBS, 831CLBSS)

Deluxe Interior Window Treatment

Family Style Dinette (Per floorplan)

Large Auto Gas/Electric Refrigerator

Stainless Steel Panels (832RKBS only)

Day/Night Shades

Dav/Night Roller Shades

Stainless Steel Appliances

Water-Pur Filtration System

Radius Glass Door Shower

Bathroom Skylight

S	Awning Slide Topper	Û
S	30" Primary Entrance Door (Most Models)	S
S	Friction Hinge Entrance Door	S
0	Sliding Glass Padio Door (831CLBSS Only)	0*
	Lighted Entry Step	S
0	Large Grab Handles	S
]*	Tinted Bonded Frameless Windows	S
	Thermo Pane Window Upgrade	0
	Outside Shower	S
S	Outside Antifreeze Inlet for Convenient Winterizing	S
S	Slam Latches on Most Exterior Storage Doors	S
S	Magnetic Storage Door Latches	S
S	Two 30 lb Gas Bottles	S
S	Molded Bottle Cover	S
0	Surface Coated Steel I-Beam Frame	S
0	Power Stablizer Jack	S
S	4.0 One Touch Leveling Jacks	0
0	Easy Lube Axles & Never adjust Brakes	S
S	15" Tires	S
S	MORryde Strut Assist Fold-Out Steps	S
S		
S		

FLAGSTAFF TRAVEL TRAILER

Popular Features

Features that make your trips feel like home. Flagstaff takes careful consideration to each feature added into each product produced. Every detail is considered ranging from extra sleeping room, storage, comfort and convenience. Take time to review the features listed below and match them with the competition's products. We're confident you'll discover Flagstaff is the superior choice.




- A Power Awning with tilt adjustment and LED indirect lighting
- B LCD TV (where applicable) and a stereo system with Bluetooth technology and a DVD player. Electric Fireplace / Heater (Std./Opt. on select models).
- **C** Radius Glass Door Shower (N/A Models with Tub Bases)
- D Free-standing chair with seat storage and table with extension (Opt./Std. select models)
- E Deluxe Tri-Fold Sleeper Sofa on select models
- F Deluxe Tri-Fold Sofa w/ Comfortable, easy set-up bed. (Per floorplan)



Α









- WIFI Ranger Sky 4 WIFI Booster with A LTE available connectivity
- Rear camera prep. (Std. all models) B The Furrion observation camera system with digital wireless technology is sold separately.
- C Shower Miser Water Saver System
- Heated holding tanks with 12 Volt D heat pads secured to the bottom. No need to use the furnace to heat tanks when traveling.
- **E** Solar panel prep (Std. all models) The Zamp 40 amp. portable solar panel shown is sold separately.
- Tri-fold sofa. Fabric matched to F decor.
- Standard swivel rocker recliner. G Fabric matched to decor. (Per floorplan)
- H La-Z-Boy swivel rocker recliner. Fabric matched to decor. (Opt. Available ILO all units with standard push back recliner)
- 67" Heated theatre seating per plan where available. Fabric matched to decor. (Per floorplan)

GRANITE

SOFA, CHAIRS, DINETTE CUSHIONS (Leather Appearance) (Levi Chocolate)









AMERICAN MAPLE OPTIONAL



SOFA, CHAIRS, DINETTE CUSHIONS (LEATHER APPEARANCE) (OMBRE PEBBLE)



ACCENTS (OZZI MICA)

CURTAINS (TYPHOON PEBBLE)



STANDARD FLOOR COVERING




OPTIONAL FLOOR COVERING



FLAGSTAFF TRAVEL TRAILER

Quality Construction

The details are what make all the difference. Flagstaff takes pride in constructing the very best products possible in each price point. From our entry level units to our top of the line products, no short cuts are taken to achieve excellence. From the all-steel I-beams to the residential interior amenities to the vacuum-bonded exteriors, Flagstaff products are quality built from the ground-up.





- A Glued and screwed wood cabinetry
- **B** Aluminum dinette frames for added strength and weight savings
- **C** 5/8" tongue and groove plywood glued and screwed to aluminum framing.
- D Extra large dinette storage drawers and full extension metal drawer guides in the kitchen
- E Dexter Torflex Axles:
- Independent wheel suspension and self-damping action
- Rubber cushioning eliminates metal-to-metal contact.
- Forged torsion arm for maximum strength

Models are also equipped with E-Z Lube® System and Nev-R-Adjust® Brakes.

- F Standard under belly to protect trailer components as well as increasing aerodynamics
- **G** Aluminum Frame Construction with high gloss fiberglass exterior and deluxe graphics


ROOF CONSTRUCTION



Vacuum-bonded radius roof with vaulted ceiling providing superior insulation and more interior height.

4" thick roof with built in insulated A/C ducts

Built strong to enable you to conveniently perform periodic roof maintenance.



VACUUM-BONDED LAMINATED CONSTRUCTION



Flagstaff is one of only a few manufacturers with six sided aluminum framing. Vacuum bonded walls and roof to ensure a well-insulated, light weight, strong structural trailer.

Look for our other popular lines of Flagstaff camping trailers.



FLAGSTAFF TENT CAMPERS





PRE-DELIVERY INSPECTION FACILITY

20,000 square feet of quality assurance. The bare essentials for a premium product. This state-of-the-art facility gives immediate daily feedback to production for quality assurance in every unit built.

24/7 EMERGENCY ROADSIDE ASSISTANCE

For a worry-free ownership experience Forest River includes one year of Coach-Net RV Technical & Roadside Assistance with each RV purchase. Whether new to the RV lifestyle or an experienced RV enthusiast, Forest River owners have 24/7 access to technical, operational and emergency road service coverage throughout the US & Canada. Coach-Net's fast, dependable service is just a phone call away.

SPECIFICATION DEFINITIONS

GVWR (Gross Vehicle Weight Rating) - is the maximum permissible weight of the unit when fully loaded. It includes all weights, inclusive of all fluids, cargo, optional equipment and accessories. For safety and product performance do NOT exceed the GVWR.

GAWR (Gross Axle Weight Rating) - is the maximum permissible weight, including cargo, fluids, optional equipment and accessories that can be safely supported by a combination of all axles.

UVW (Unloaded Vehicle Weight)* - is the typical weight of the unit as manufactured at the factory. It includes all weight at the unit's axle(s) and tongue or pin and LP Gas. The UVW does not include cargo, fresh potable water, additional optional equipment or dealer installed accessories.

*Estimated average based on standard build optional equipment.

CCC (Cargo Carrying Capacity)** - is the amount of weight available for fresh potable water, carge, additional optional equipment and accessories. CCC is equal to GVWR minus UVW. Available (CC should accommodate fresh potable water (8.3 lbs per gallon). Before filling the fresh water tank, empty the black and rava tanks to provide for more cargo capacity.

** Estimated average based on standard build optional equipment

Each Forest River RV is weighed at the manufacturing facility prior to shipping. A label identifying the unloaded vehicle weight of the actual unit and the cargo carrying capacity is applied to every Forest River RV prior to leaving our facilities.

The load capacity of your unit is designated by weight, not by volume, so you cannot necessarily use all available space when loading your unit.





FLAGSTAFF E-PRO

FLAGSTAFF FIFTH WHEELS

FLAGSTA

Flagstaff Warranty. Our Promise.

FOR DETAILS ON FLAGSTAFF'S COMPLETE WARRANTY PROGRAM, SEE YOUR FLAGSTAFF DEALER. When it comes to backing products with the same quality and commitment it does when it begins the manufacturing process, the only name you have to remember when you're looking for a recreational vehicle is Flagstaff. Flagstaff offers the following additional limited warranties to the original purchasers. Consult written warranty for details.

1. Twelve-year vinyl roof warranty, 2. Two-year fiberglass warranty, 3. Ten-year Torflex® axle warranty, 4. One-year bumper to bumper warranty







A Berkshire Hathaway company

201 WEST ELM MILLERSBURG, IN 46543 WWW.FORESTRIVERINC.COM/FLAGSTAFF 574.642.2640

CUSTOMER SATISFACTION FOREST RIVER encourages you to BUY LOCAL CONT CONT

YOUR FLAGSTAFF DEALER

www.ForestRiverBuyLocal.com

All information contained in this brochure is believed to be accurate at the time of publication. However, during the model year, it may be necessary to make revisions and Forest River, Inc., reserves the right to make all such changes without notice, including prices, colors, materials, equipment and specifications as well as the addition of new models and the discontinuance of models shown in this brochure. Therefore, please consult with your Forest River dealer and confirm the existence of any materials, design or specifications that are material to your purchase decision. Litho. U.S.A. FOR 1582 P&W: 2018.10.16