



Eagle's best-selling half-ton towable fifth wheel series is now available in 2 unique interior designs: MODERN FARMHOUSE, a fresh look inspired by residential trends, features Farmhouse White wood tones, custom hardware, countertops, and flooring, with retro lighting, rustic accents, and more.









30.5MLOK MAIN INTERIOR





3

EAGLE HT FIFTH WHEEL FLOORPLANS



24.5CKTS OPTIONS: B, E







27.5RLTS OPTIONS: B, E

30" X 74" TRIPLE BUN

OUTSIDE



60" X 80" OUEEN BE

S



DINETT

18' AWNING

S

S

OUTSIDE KITCHEN

8 CU. FT.

BUNK BEDS

BUNK BED

60" X 8

28.5RSTS OPTIONS: A, B



29.5BHDS OPTIONS: B, C, D



B CU. FT FRIDGE

29.5BHOK OPTIONS: C, D, F



30.5CKTS OPTIONS: A, B, F



ENTERTAINMENT CENTER

30.5MBOK OPTIONS: A, B, E, F

OUTSIDE



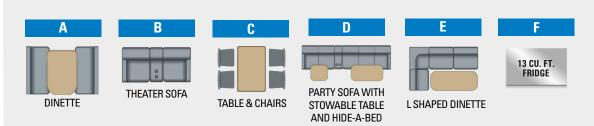


STANDARD INTEGRATED REAR 2 INCH RECEIVER HITCH WITH 300 POUND TONGUE CAPACITY. 3,000 LB. TOWING CAPACITY (EAGLE HT ONLY)

LEGEND

OPTIONS

STORAGE	MICRO	MICROWAVE
TRAILER HITCH	OHC	OVERHEAD CABINETS
BATHROOM SINK	FRIDGE	REFRIGERATOR
MEDICINE CABINET	WARD	WARDROBE
	TRAILER HITCH BATHROOM SINK	TRAILER HITCHOHCBATHROOM SINKFRIDGE



EAGLE HT FIFTH WHEEL SPECS

FLOORPLAN	TOTAL EXTERIOR LENGTH	EXTERIOR TRAVEL LENGTH*	EXTERIOR WIDTH	EXTERIOR HEIGHT (WITH A/C)	EXTERIOR HEIGHT (WITH OPT. BEDROOM A/C)	INTERIOR HEIGHT (UPPER DECK)	UNLOADED VEHICLE WEIGHT	DRY HITCH WEIGHT	GROSS VEHICLE WEIGHT RATING	CARGO CARRYING CAPACITY	FRESH WATER CAPACITY (INCLUDES WATER HEATER)	GREY WASTE WATER CAPACITY**	BLACK WASTE WATER CAPACITY	SLEEP CAPACITY
24.5KTS	29' 5"	28' 6"	8' 0"	12' 0"	12' 8"	6' 2"	7,460	1,340	9,950	2,490	49	65**	32.5	4 - 6
25.5REOK	29' 1"	28' 2"	8' 0"	12' 8"	12' 9"	6' 2"	7,700	1,375	9,995	2,295	49	65**	32.5	4 - 6
26.5RLDS	31' 6"	30' 5"	8' 0"	12' 8"	12' 8"	6' 2"	7,595	1,530	9,995	2,400	49	65**	32.5	4 - 6
27.5RLTS	31' 0"	30' 3"	8' 0"	12' 1"	12' 9"	6' 2"	7,970	1,560	9,995	2,025	49	65**	32.5	4 - 6
28.5RSTS	33' 0"	32' 2"	8' 0"	12' 1"	12' 8"	6' 2"	8,620	1,395	10,995	2,375	49	65**	32.5	4 - 6
29.5BHDS	34' 9"	34' 0"	8' 0"	12' 8"	12' 8"	6' 2"	8,825	1,715	10,995	2,170	49	73.5**	32.5	8 - 10
29.5BHOK	35' 6"	34' 9"	8' 0"	12' 0"	12' 8"	6' 2"	8,760	1,708	11,000	2,240	49	73.5**	32.5	8 - 10
29.5FBDS	34' 5"	33' 8"	8' 0"	12' 9"	12' 9"	6' 2"	8,640	1,595	10,500	1,860	49	65**	32.5	8 - 10
30.5CKTS	34' 3"	33' 4"	8' 0"	12' 2"	12' 8"	6' 2"	8,700	1,540	11,000	2,300	49	65**	32.5	4 - 6
30.5MBOK	36' 7"	35' 11"	8' 0"	12' 5"	13' 2"	6' 2"	10,110	1,840	11,950	1,840	81	65**	32.5	6 - 8
30.5MLOK	34' 5"	33' 9"	8' 0"	12' 8"	12' 8"	6' 2"	8,550	1,519	11,000	2,450	49	65**	32.5	4 - 6

* Distance from the pinbox to the bumper; total exterior length may be longer.

** Split tank

It is important for your safety and enjoyment that your tow vehicle be adequately sized and equipped to tow and handle the GVWR of the RV you select. Review weights and rating of your tow vehicle and consult a competent advisor for questions or advice. Whether you are new to RVing or a veteran, get a feel for the performance of your tow vehicle before heading out on the roadways. When you tow an RV, you must drive differently than when you drive a single vehicle. Practice hooking up, driving, backing up and braking in a safe environment or seek out professional instruction. Jayco affixes a weight label to each RV which lists weight information for that vehicle. See specifications chart above. Unloaded Vehicle Weight (UVW): Sometimes referred to as "Dry Weight," UVW means the typical weight of this trailer as built at the factory; The UVW, as used in product literature and other promotional materials, does not include cargo, fresh water, propane, options or dealer-installed accessories.

Gross Vehicle Weight Rating (GVWR): GVWR means the maximum permissible weight of the trailer, including the UVW plus personal items, all cargo, fluids, options and dealer-installed accessories. The GVWR is equal to or greater than the sum of the UVW and the CCC.

Cargo Carrying Capacity (CCC): CCC means the maximum weight of personal items, food, fresh water, propane, tools, other cargo and dealer-installed accessories that can be carried by the trailer. CCC is equal to or less than GWWR minus UVW. The addition of options will decrease the CCC.

Hitch Weight (HW): The hitch weight, as used in product literature and other promotional materials, does not include cargo, fresh water, propane gas, options or dealer-installed accessories. The addition of these types of items will either add to or subtract from the stated hitch weight.



Eagle's popular mid-bunk floor plan, featuring MODERN FARMHOUSE décor, mixes contemporary kitchen styling with highly usable, custom furniture for a warm and welcoming home away from home (optional 13 cu. ft. refrigerator and theater seating shown).









Raised-panel cabinetry, custom hardwood maple ribbon trim, and contrasting chocolate accents highlight the Amercian Tradition décor. Huge pantry space and a large island kitchen provide great versatility while housing extra guests (shown with optional tri-fold sofa in the bunk room).

355MBQS MAIN INTERIOR

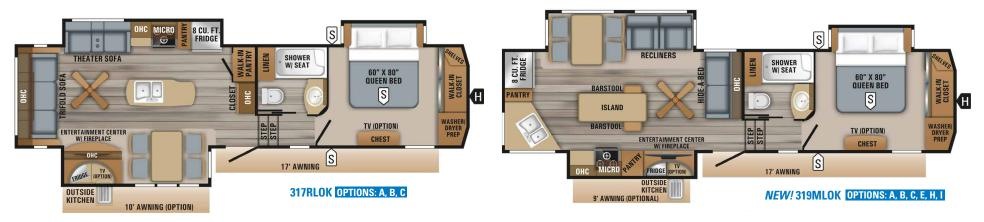
 (\Box)

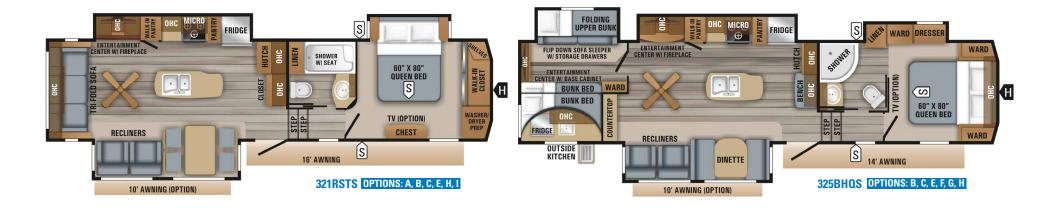


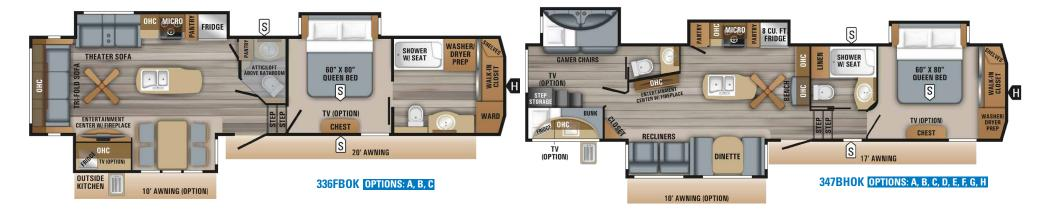
12



EAGLE FIFTH WHEEL FLOORPLANS









LEG	END			OPTIONS	S							
S H LAV MED	STORAGE TRAILER HITCH BATHROOM SINK MEDICINE CABINET	MICRO OHC FRIDGE WARD	MICROWAVE OVERHEAD CABINETS REFRIGERATOR WARDROBE	A KING BED	B 13 CU. FT. FRIDGE OPTION	C 21 CU. FT. RES. FRIDGE Option	D HIDE-A-BED	E THEATER SOFA	F TABLE & CHAIRS	G UPPER BUNK W/ TRI-FOLD SOFA	H PARTY SOFA WITH STOWABLE TABLE AND HIDE-A-BED	L DINETTE

EAGLE FIFTH WHEEL SPECS

FLOORPLAN	TOTAL EXTERIOR LENGTH	EXTERIOR TRAVEL LENGTH*	EXTERIOR WIDTH	EXTERIOR HEIGHT (WITH A/C)	EXTERIOR HEIGHT (WITH OPT. BEDROOM A/C)	INTERIOR HEIGHT (UPPER DECK)	UNLOADED VEHICLE WEIGHT	DRY HITCH WEIGHT	GROSS VEHICLE WEIGHT RATING	CARGO CARRYING CAPACITY	FRESH WATER CAPACITY (INCLUDES WATER HEATER)	GREY WASTE WATER CAPACITY**	BLACK WASTE WATER CAPACITY	SLEEP CAPACITY
317RLOK	36' 11"	36' 1"	8' 0"	13' 0"	13' 6"	6' 6"	10,680	1,983	12,995	2,315	81	87**	50	4
319MLOK	TBD	TBD	8' 0"	TBD	TBD	6' 6"	TBD	TBD	TBD	TBD	81	87**	50	4 - 6
321RSTS	37' 0"	36' 2"	8' 0"	13' 0"	13' 6"	6' 6"	10,605	2,065	12,700	2,095	81	87**	50	4 - 6
325BHQS	38' 8"	37' 10"	8' 0"	13' 4"	13' 6"	6' 6"	11,435	2,265	13,750	2,315	81	93.5**	50	8 - 10
336FBOK	40' 1"	39' 3"	8' 0"	13' 4"	13' 6"	6' 6"	11,290	2,128	13,750	2,460	81	87**	87**	4 - 5
347BHOK	41' 7"	40' 9"	8' 0"	13' 4"	13' 6"	6' 6"	12,300	2,402	14,850	2,550	81	95.5**	87**	8 - 10
355MBQS	42' 6"	41' 8"	8' 0"	12' 10"	13' 6"	6' 6"	12,155	2,505	14,995	2,840	81	87**	50	8 - 11
357MDOK	TBD	TBD	8' 0"	TBD	TBD	6' 6"	TBD	TBD	TBD	TBD	81	TBD	50	8 - 9

* Distance from the pinbox to the bumper; total exterior length may be longer.

** split tank

It is important for your safety and enjoyment that your tow vehicle be adequately sized and equipped to tow and handle the GVWR of the RV you select. Review weights and rating of your tow vehicle and consult a competent advisor for questions or advice. Whether you are new to RVing or a veteran, get a feel for the performance of your tow vehicle before heading out on the roadways. When you tow an RV, you must drive differently than when you drive a single vehicle. Practice hooking up, driving, backing up and braking in a safe environment or seek out professional instruction. Jayco affixes a weight label to each RV which lists weight information for that vehicle. See specifications chart above. Unloaded Vehicle Weight (UVW): Sometimes referred to as "Dry Weight," UVW means the typical weight of this trailer as built at the factory; The UVW, as used in product literature and other promotional materials, does not include cargo, fresh water, propane, options or dealer-installed accessories.

Gross Vehicle Weight Rating (GVWR): GVWR means the maximum permissible weight of the trailer, including the UVW plus personal items, all cargo, fluids, options and dealer-installed accessories. The GVWR is equal to or greater than the sum of the UVW and the CCC.

Cargo Carrying Capacity (CCC): CCC means the maximum weight of personal items, food, fresh water, propane, tools, other cargo and dealer-installed accessories that can be carried by the trailer. CCC is equal to or less than GVWR minus UVW. The addition of options will decrease the CCC.

Hitch Weight (HW): The hitch weight, as used in product literature and other promotional materials, does not include cargo, fresh water, propane gas, options or dealer-installed accessories. The addition of these types of items will either add to or subtract from the stated hitch weight.

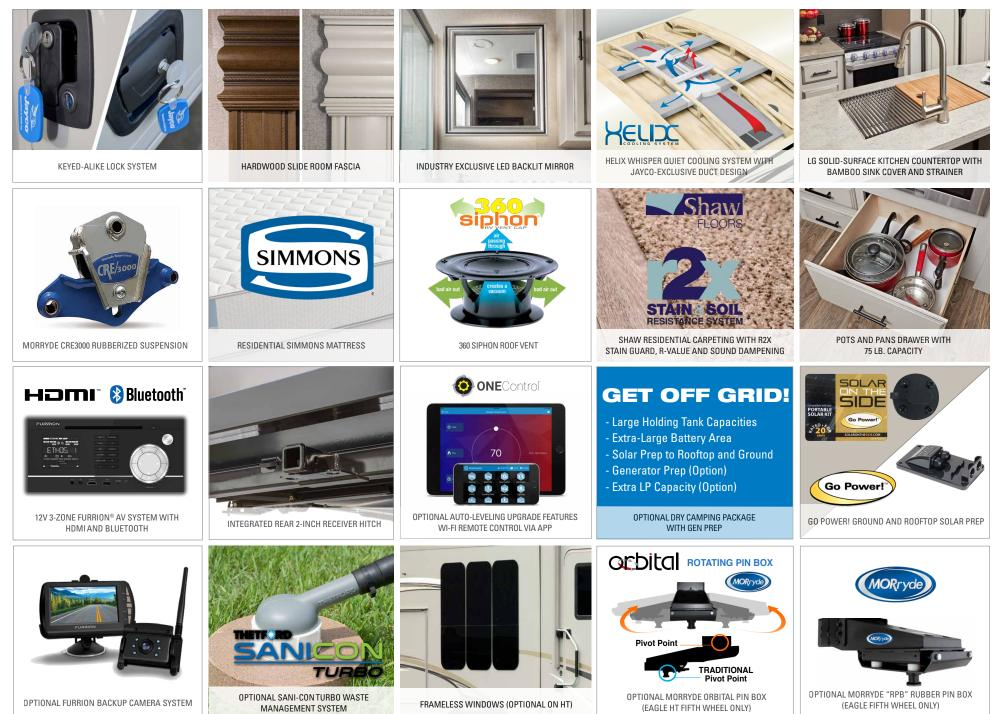
STANDARDS & OPTIONS

	ri.	/
	EagleHI	Fadle
Customer Value Package (Mandatory)		
Goodyear [®] Endurance [®] Tires (Made in U.S.A.! Load Range 'E')	CVP	CVP
$Dexter^{\circledast} Axles$ with $Nev\text{-}R\text{-}Adjust^{\circledast}$ brakes and $E\text{-}Z$ Lube $^{\circledast}$ hubs	CVP	CVP
MORryde [®] CRE-3000 [™] rubberized suspension	CVP	CVP
15,000 BTU "Whisper Quiet" A/C	CVP	CVP
Quick recovery gas/electric DSI water heater (17.8 gallon per hour)	CVP	CVP
Residential Queen (60 inch x 80 inch) Simmons® mattress with under-bed storage	CVP	CVP
Electric patio awning with integrated LED lights	CVP	CVP
Custom machined aluminum rims	CVP	CVP
Rear 2 inch receiver	CVP	CVP
LED HDTV with fully digital HDMI output	40"	50"
12V AM/FM/CD/DVD/USB A/V system with $Bluetooth^{\circledast}$ and $HDMI^{\circledast}$	CVP	CVP
Stainless steel range with glass cover	CVP	CVP
Stainless steel microwave with exhaust fan	CVP	CVP
Hidden hinges	CVP	CVP
Rain-proof EZ Breeze [™] 350CFM bathroom power vent (patent pending, a class exclusive)	CVP	CVP
Rooftop and ground solar prep by Go Power [®] (an industry first!)	CVP	CVP
Upgraded friction hinge entrance door with XL grab handle	CVP	CVP
Wireless remote control system	CVP	CVP
Keyed Alike [™] lock system	CVP	CVP
Backup camera prep (rear observation)	CVP	CVP
Bluetooth speaker prep	CVP	CVP
Luxury Package (Mandatory)		
Soft close residential kitchen drawers	N/A	LUX PKG
Integrated sound bar	N/A	LUX PKG
Washer/Dryer prep (N/A 325BHQS)	N/A	LUX PKG
LG [®] solid-surface kitchen countertop with bamboo sink cover and strainer	OPT	LUX PKG
50 amp service with dual A/C ducts and second A/C prep	OPT	LUX PKG
Frameless windows	OPT	LUX PKG
LED fireplace with 5,000 BTU electric space heater	OPT (SELECT MOD)	LUX PKG
Standard Exterior Equipment		
4-Star Handling Package: • Dexter Axles with Nev-R-Adjust brakes and E-Z Lube hubs • Wet bolt fasteners and bronze bushings • Upgraded MORryde suspension • Upgraded Goodyear tires	•	٠
HELIX Cooling System [™] (industry exclusive): • Exterior-mounted 15,000 BTU "Whisper Quiet" A/C unit • Jayco exclusive insulated duct design • Directional and closeable A/C vents • Larger return air vents with user accessible filters	•	٠
Climate Shield TM zero-degree-tested weather protection: • Fully enclosed and heated underbelly (ducted) • High BTU output furnace • Double layer fiberglass batt insulation in ceiling and floor • Double sided radiant barrier insulation (roof, floor, cap, and slide room floors) • PEX plumbing Lager TM combared, structured steel L beam frame.	•	•
I-class [™] cambered, structural steel I-beam frame	•	•

	t3gle H	Fadle
StrongholdVBL [™] aluminum framed and vacuum bond laminated gel-coated fiberglass exterior walls (including rear wall and slide room end walls)	•	•
Magnum Truss [™] Roof System (strongest tested roof in the industry) with one piece, seamless DiFlex II material	۰	٠
JaySMART [™] (Safety Markers And Reverse Travel) LED Lighting (patent-pending)	٠	•
High gloss, fiberglass front cap with built-in specialty LED lighting	•	•
LED exterior lighting package	•	•
Custom automotive-grade vinyl exterior graphics package	•	•
Power service with detachable Powersmart [™] LED shore power cord	30AMP	50AMP
Dual 30 lb. propane bottles with auto regulator	•	•
Sturdy, anti-slip aluminum entrance steps (Made in U.S.A.!) with blue LED light	٠	•
Pass-through storage with Slam-latch [™] baggage doors	۰	۰
Digital TV antenna	٠	•
Exterior marine-grade speakers	٠	•
Fully enclosed, LED lit universal docking center with quick connect outside shower, city water connection, and black tank flush	٠	•
Independent satellite and whole coach cable hookups	•	•
Battery disconnect	٠	•
Water heater bypass	٠	٠
Under-mounted spare tire	٠	•
LP quick connect (outside grill prep)	٠	٠
Roof ladder	٠	٠
"Industry's BEST" outside kitchen (select models)	۰	۰
Front electric landing gear	۰	۰
Front electric tongue jack	N/A	N/A
Front electric stabilizer jacks	N/A	N/A
Rear electric stabilizer jacks	OPT	
Standard Interior Equipment		
Solid hardwood slide fascia	•	•
Handcrafted and glazed doors, drawers and trim	٠	٠
Heavy-duty, 75 lb., full extension, steel ball-bearing drawer guides	٠	٠
5/8 inch tongue and groove joined plywood floor decking	٠	•
Shaw [®] residential carpeting with R2X [®] stain guard	٠	•
Shaw residential carpet pad with R-value and sound dampening	۰	•
IVC [®] Trekk [™] "Wood Plank" vinyl flooring (standard minimal carpeting)	٠	٠
LED interior lighting throughout	٠	٠
LED dimmer switches in main room and dining area	٠	•
Central command center with built-in tank monitoring	٠	•
Tri-fold hide-a-bed sofa with residential sleep surface (select models)	٠	٠
Swivel glider recliners (select models)	٠	٠
Stainless steel kitchen sink	•	•
Brushed nickel kitchen faucet with pullout sprayer	٠	•
8 cu. ft. gas/electric refrigerator with freezer	٠	٠
Dual USB charging ports (kitchen and bedroom)	٠	•
12V charging station	٠	•
Extra 110V power outlets in kitchen and slide rooms	•	•

Bathroom skylight	Esglehi	
LED backlit medicine cabinet with custom framed mirror	•	
(industry exclusive)		
Bathroom stone and glass tile backsplash	٠	
Blue LED nightlights (bathrooms and bunkrooms)	•	
Porcelain foot flush toilet	۰	
360 Siphon [™] roof vent	۰	
Residential quilted bedspread and pillows	۰	
Smart LED Reading Lights (with blue nightlight mode)	٠	
CPAP prepped bedroom	٠	
Carbon monoxide and LP detector	٠	
Hardwood safety handrail on steps	٠	
110V ceiling fan (FW only)	N/A	
Options		
Canadian standards	OPT	(
Custom contemporary or traditional interior design (Industry First!)	OPT	0
16" Goodyear Endurance tire upgrade	OPT	5
Freestanding rustic table with with leaf, storage, and 2 folding chairs	OPT	(
Booth dinette (select models)	OPT	(
50 amp service with dual A/C ducting and 2nd A/C prep	OPT	LU)
2nd 15,000 A/C ducted in bedroom (requires 50 amp service)	OPT	(
LED fireplace, 5,000 BTU electric heater (requires 50 amp service, N/A 29.5FBDS)	OPT	LU)
Wall hugger theater seating (select models, STD on 322RLOK, 317RLOK, 336FBOK)	OPT	(
2nd tri-fold hide-a-bed sofa (select models)	OPT	(
LG HI-MACS [®] solid-surface kitchen countertops	OPT	LU)
Rear electric stabilizer jacks	OPT	5
Electric auto-leveling system (in place of rear electric jacks)	OPT	(
King-sized Simmons [®] BeautyRest [®] mattress (N/A 325BHQS)	N/A	(
13 cu. ft. gas/electric refrigerator (select models)	OPT	(
23 cu. ft. residential refrigerator + 1200W pure sine wave inverter	N/A	(
2nd power awning	N/A	0
MORryde "RPB" Rubber Pin Box	N/A	0
MORryde Orbital [™] 90° Rubber Pin Box	OPT	1
32 inch LED TV in master bedroom	N/A	(
32 inch LED TV in bunk house (select models)	N/A	(
32 inch LED TV in outside kitchen (select models)	OPT	(
Rolling island pantry (322RLOK, 338RETS)	N/A	1
Wireless backup/review camera kit	OPT	. (
Sani-con® Turbo waste management system	OPT	(
Dry Camping Package (gen prep and extra propane capacity, select models)	OPT	(
Frameless windows	OPT	LUX
Frameless windows	OPT	(
Transiese duur pune tinted ourory grass windows	011	
CVP - Customer Value Package N/A - Not Availa	able STD	- Sta

EAGLE ENHANCEMENTS







JAYCO'S BOOF **VS** OTHER BOOES **4,500 POUNDS** ON A JAYCO BOOF VS. OTHER BOOFS





50%

Stronger!

CLIMATESHIELD

Extend your camping season with the Jayco Climate Shield.

It protects against extreme heat and extreme freezing—even in temperatures as high as 100 degrees or as low as zero degrees (Fahrenheit).*

LIVING ROOM	KITCHEN	BATHROOM	HOLDING TANK	BEDROOM
⑦ 70°⑦ 69°	@ 69° @ 70°	☞ 71ዩ ☞ 68ዩ	🔍 60ዩ 🞯 72ዩ	71° 71° 71°

*Jayco tested fifth wheels in zero degrees F and 100 degrees F weather over an extended period of time in a controlled environment, and all functions of the coach were fully operational. Testing was done in a completely controlled environment; therefore, temperatures during testing may not represent actual temperatures in nature and cannot account for elements such as wind or moisture. In actual use, unit may not perform as well. Supplier of cooling components does not guarantee anything better than 20 degrees difference from ambient temperature. In addition, outside components are subject to freezing and require steps to properly insulate. Jayco's limited warranty does not cover damage caused by freezing. To learn more about Climate Shield and testing done by Jayco, visit www.jayco.com.



Meet your Jayco Dealer



Travel with Confidence

At Jayco, we build our RVs to handle every adventure, then back them with our industry-leading 2-year limited warranty. We, with support from our select partners, have you covered for 2 camping seasons. That's 730 days. You won't find a better warranty in the business, because the only strings we attach are those that deliver the ultimate in reliability. That's the Jayco difference. So go explore. For a copy of our 2-year limited warranty with complete terms and conditions, please contact your local Jayco dealer.

Follow Javco #Jayco50



JAYCO BIRD IN FLIGHT are registered trademarks of Jayco, Inc. Printed in USA 40K RB 7/18 © 2018 Jayco, Inc. 274881

Jayco, Inc. | P.O. Box 460 | Middlebury, IN 46540 🖲 RULA See dealer for further information and prices. All information in this brochure and on www.jayco.com is the latest available at the time of publication approval. Jayco reserves the right to make changes and to discontinue models without notice or obligation. Photography may show optional equipment or props used for decoration purposes only. RVs built for sale in Canada may differ to conform to Canadian codes. JAYCO and the