# Aspect

Aspeci



### Why Aspect?

- Ultraleather<sup>™</sup> furniture
- Swivel cab seats
- LED lighting

- Available Ideal Rest<sup>®</sup> Nouveau digital comfort control mattress
- Rear storage trunk with drain plug and folding table
- 4,000-watt Cummins<sup>®</sup> Onan<sup>®</sup> MicroQuiet<sup>™</sup> gas generator

WINNEDAGO

\_ 10 AL AL

 Available solar panel/ battery charger system

WINNEBAGO

E450

Available tankless water heater with recirculation pump







On the Cover: 30J Coffee Full-Body Paint

# Lead the Way

Winnebago® continues to lead the Class C market thanks to a commitment to quality construction and innovative features. The Aspect<sup>®</sup> embodies this mantra with standard amenities such as swivel cab seats that become part of the lounge and a large exterior storage trunk with a recessed compartment where you can keep drinks on ice. Available upgrades include

dual-pane Contour<sup>™</sup> frameless windows that are unrivaled for their quality in the Class C market. Choose from two floorplans, both with walk-around queen beds and robust entertainment centers, that provide all the residential comfort you crave when you're on the road. Lead the way in comfort and class in a Winnebago Aspect.



#### Aspect Lounge

### WINNEBAGO



30J Autumn Ridge with Coffee-Glazed Honey Cherry Cabinetry

Surround yourself in the comfort of Ultraleather, whether you're dining in the BenchMark® dinette or relaxing in one of the sofa/sleeper options, such as the Rest Easy<sup>®</sup> sofa or Flexsteel Fold N Tumble. Select the Interior Upgrade Package for additional stylish amenities such as a wall mirror (27K), throw pillows, MCD solar/blackout roller shades, and many more features throughout the coach. Available Contour™ windows demonstrate Winnebago's obsessive attention to detail with a frameless design that sits flush to the sidewall, reducing wind noise and providing a superior seal. Details such as USB chargers throughout the coach and the rain cover on the available MaxxAir™ powered ventilator fan put your mind at ease so you can sit back and enjoy your HDTV.





# Aspect Lounge

















WinnebagoInd.com

**USB** Ports

**Aspect** Galley





The Aspect dedicates ample space for meal preparation with a polished Corian® countertop and a flip-up extension in the 30J. New this year, the 3-burner range is recessed into the countertop with a glass cover to expand your prep space even more. A microwave/convection oven pulls double-duty, heating food faster while baking and browning like a conventional oven, saving space for storage below the stove. The two-door refrigerator/freezer sits next to a sliding pantry in the 27K that is perfect for soups and spices. If you prefer to maximize your cold storage, the entire unit can be replaced with a four-door refrigerator/freezer with icemaker (27K).









WinnebagoInd.com

# Aspect Bedroom / Bath





BOJ Wardrobe



The bedroom was designed to be a relaxing, roomy retreat with a wardrobe slideout that makes way for a walkaround queen bed and wall-mounted bedroom HDTV. Select the Ideal Rest Nouveau digital comfort control mattress with a remote to adjust the firmness to your desired setting. The bathroom's curved lines create a sense of space and house a roomy shower with a self-cleaning retractable shower door in the in the 27K and a curved glass shower door in the 30J.







# Aspect Cab

# WINNEBAGO




Tackle the hills with the power of a 305-hp. V10 SEFI Triton Engine and 6-speed TorqShift transmission, the driving force of the rugged Ford® E450 chassis. In the cab, a 6.2" touchscreen incorporates radio, DVD receiver, Bluetooth®-connected devices, and the rearview monitor. Upgrade to the Infotainment Center with Rand McNally RV GPS for turn-by-turn voice guidance and trip details. Both cab seats swivel and recline making them ideal for long trips or lounging at the campsite.





### Aspect Exterior

The Aspect accommodates your outdoor lifestyle beautifully with a powered patio awning, LED patio lights, and a large rear storage trunk for your gear. The trunk has a rotocast base with a drain plug where you can keep drinks on ice and a folding table is included for your tailgating snacks. Add the Entertainment Center with an AM/FM stereo, CD/DVD player, and a remote to play music or listen to the game on the built-in stereo speakers.













WINNEBAGO



### 

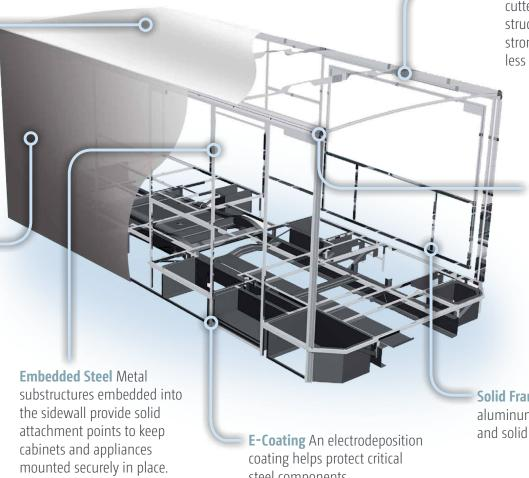
#### **Fiberglass Roof**

The crowned, one-piece fiberglass roof is backed by a 10-year limited parts-and-labor roof skin warranty.

Rubber Can't Cut It Rubber roofs used by competitors can streak and degrade over time.

#### Thermo-Panel<sup>®</sup> Sidewalls

By layering fiberglass and high-density block foam insulation with welded aluminum support structures, we create some of the industry's strongest, most durable, and lightweight sidewalls.



Laser-Cut Tubing Precision laser cutters create precise joints in structural steel that are stronger and require less welding.



Interlocking Joints Specially engineered interlocking joints connect the floor, sidewalls, and roof where competitors often rely on simple screws to bear the weight.

- steel components.
- Solid Framework Structural extruded aluminum creates an extremely strong and solid structural framework.



Every coach—from our smallest Class C to our largest diesel-pusher model—is built to Winnebago's<sup>®</sup> legendary SuperStructure<sup>®</sup> construction design. It's a process developed and refined over more than 50 years of building some of the strongest, most durable coaches in the industry.

WINNEBAGO

Choose from four collections and three wood finishes.

# Reflection



Ultraleather

Feature Fabric

Bed Cover

Corian Countertop (Galley) Vinyl Flooring



Coffee-Glazed Honey Cherry



Glazed Driftwood

WinnebagoInd.com



WINNEBAGO

Choose from four collections and three wood finishes.

# Autumn Ridge



Ultraleather

Feature Fabric

Bed Cover

Corian Countertop (Galley) Vinyl Flooring



Coffee-Glazed Honey Cherry Coffee-Glazed Vienna Maple Glazed Driftwood

WINNEBAGO

Choose from four collections and three wood finishes.

# Nantucket



Ultraleather

Feature Fabric

Bed Cover

Corian Countertop (Galley) Vinyl Flooring



Coffee-Glazed Honey Cherry Coffee-Glazed Vienna Maple Glazed Driftwood



WINNEBAGO

Choose from four collections and three wood finishes.

### Serene



Ultraleather

Feature Fabric

Bed Cover

Corian Countertop (Galley) Vinyl Flooring



Coffee-Glazed Honey Cherry Coffee-Glazed Vienna Maple Glazed Driftwood



#### Aspect Graphics

WINNEBAGO

Choose from four stylish full-body paint selections.





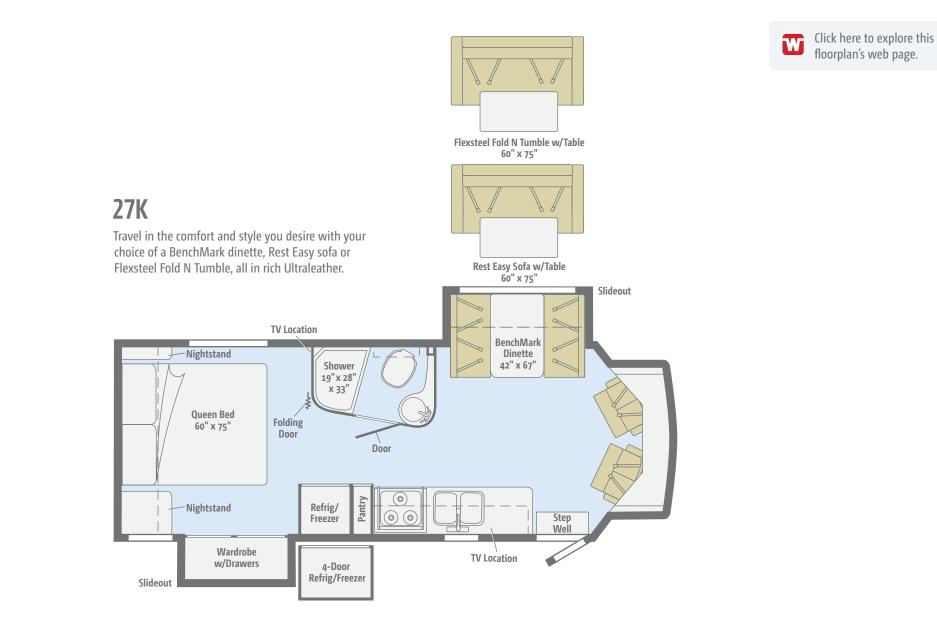
**Sierra** FULL-BODY PAINT





#### Aspect Floorplans









Dimensions shown are for sleeping space only and may vary due to styling differences. Dashed lines denote overhead storage areas. Floorplans and specifications are also available online at WinnebagoInd.com.

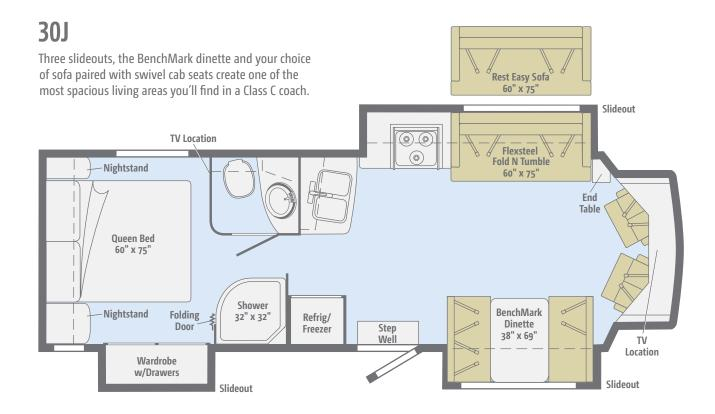


# Aspect Floorplans

### WINNEBAGO



Click here to explore this floorplan's web page.





Dimensions shown are for sleeping space only and may vary due to styling differences. Dashed lines denote overhead storage areas. Floorplans and specifications are also available online at **WinnebagoInd.com**.



### Aspect Specifications

# WINNEBAGO

Weights & Measures	27K	30J
Length	29'5"	32'4"
Exterior Height <sup>1</sup>	10'4"	10'3"
Exterior Width <sup>2</sup>	7'11"	7'11"
Exterior Storage <sup>3</sup> (cu. ft.)	93	102
Awning Length	19'	15'
Interior Height	6'5"	6'5"
Interior Width	7'8"	7'8"
Freshwater Tank Capacity <sup>4</sup> (gal.)	34	34
Water Heater Capacity (gal.)	6	6
Optional Water Tank Capacity (gal.)	Continuous	Continuous
Holding Tank Capacity - Black/Gray <sup>4</sup> (gal.)	34/31	26/34
LP Capacity⁵ (gal.)	18	18
Fuel Capacity (gal.)	55	55
GCWR <sup>6</sup> (lbs.)	22,000	22,000
GVWR (lbs.)	14,500	14,500
GAWR - Front (lbs.)	5,000	5,000
GAWR - Rear (lbs.)	9,600	9,600
Wheelbase	200"	220"
Seating Capacity	6	7

**Cab** Conveniences

**Dual airbags** 

**Cruise control** 

Sunvisors

12-volt powerpoints

Power door locks

**Cab mat** (rubber)

3-point seat belts

Cab seats hinged armrests, fixed lumbar support,

Radio/Rearview Monitor System DVD receiver

iPod<sup>®</sup>/MP3 input, rear color camera, Bluetooth,<sup>®</sup>

with 6.2" LCD color touch screen, handheld remote,

and multi-adjustable slide/swivel/recline

SiriusXM<sup>®</sup>-ready, Spotify,<sup>®</sup> AppRadio One

Chassis/house battery radio power switch

Power assist steering w/tilt wheel

Power exterior mirrors w/defrost

### Ford<sup>®</sup> E450 Chassis

305-hp 6.8L V10 SEFI Triton<sup>®</sup> engine TorqShift<sup>™</sup> 6-speed automatic transmission w/overdrive

155-amp. alternator

4-wheel ABS

 $\textbf{Trailer Hitch}^{_{6}}$  5,000-lb. drawbar/350-lb. maximum vertical tongue weight and wiring w/7-pin connector

Stainless steel wheel liners

Rear auxiliary air springs

#### **OPTIONAL EQUIPMENT**

Hydraulic leveling jacks w/automatic controls

Stylized aluminum wheels

#### OPTIONAL EQUIPMENT

**Infotainment Center with Rand McNally RV GPS** 6" touch screen color monitor w/split screen function,

Rand McNally RV GPS safe & easy routing, amenities & tools, trips & content, turn-by-turn voice guidance, AM/FM radio w/CD/DVD player, handheld remote, SiriusXM<sup>™</sup> (subscription not included), iPod<sup>®</sup> and USB connections, Bluetooth, color rearview camera

**Sideview color camera system** (cameras mounted to exterior mirrors)

**SiriusXM® satellite radio prep, receiver, antenna** (subscription not included)

### Interior

Home Theater Sound System receiver, DVD player, amplifier, 5 speakers, subwoofer **28" HDTV** (27K) 40" HDTV (30J) USB/multi-outlet charging stations **LED lights** Satellite system ready Video selection system Front wraparound curtain MCD blackout roller shades **Tinted windows** Soft vinyl ceilings Amplified digital HDTV antenna OnePlace® systems center Powered roof vent (bath) Powered ventilator roof vent (bedroom) Roof vent (lounge) Glass flush mount bi-fold range cover

#### OPTIONAL EQUIPMENT

**Skylight** w/sliding screen, pleated shade, and vent

**Interior Upgrade Package** galley backsplash, cab seat lounge cushions (2), dash and beverage tray appliqué, carpet floor mat in the cab, decorative wall mirror (27K), decorative picture (30J), Corian<sup>®</sup> sink covers (2), sofa throw pillows (2), MCD solar/blackout roller shades (in select areas)

Winegard® automatic satellite TV antenna system

Frameless, dual-pane windows

**Deluxe powered ventilator fan** w/rain cover, remote, and thermostat (bedroom)

### Galley

Polished Corian® countertops Flip-up Corian countertop extension (30J) 2-door refrigerator/freezer Recessed 3-burner range top w/storage below Microwave/convection oven w/range fan (touch control) Double-bowl stainless sink Pantry (NA w/4-door refrigerator option) (27K) Glass partition (30J)

Cold water filtration system

OPTIONAL EQUIPMENT 4-door refrigerator/freezer w/icemaker (27K)

### Bath

Skylight Flexible showerhead Curved textured glass shower door (30J) Retractable, self-cleaning screen shower door (27K) Porcelain toilet w/foot pedal and sprayer Water pump switch Stainless steel sink Towel bar(s) (27K) Towel ring(s) Tissue holder

### **Bedroom**

Queen bed w/foam mattress, headboard, bedspread, pillows, and pillow shams 24" HDTV

#### **OPTIONAL EQUIPMENT**

Queen Ideal Rest<sup>®</sup> Nouveau<sup>™</sup> Digital control mattress w/remotes

### Aspect Specifications

# WINNEBAGO

### Exterior

**Powered patio awning** w/metal wrap w/LED lighting **Porch light** w/interior switch

Stepwell light w/interior switch

Premium high-gloss skin

#### Rear mud flaps

**Large rear storage compartment** w/rotocast base, drain plug, 30" x 72" folding table

Fiberglass running boards w/wheel lips

#### **OPTIONAL EQUIPMENT**

**Entertainment Center** AM/FM stereo, CD/DVD player w/remote, audio and video jacks, 2 exterior speakers

### Heating & Cooling System

**15,000 BTU high-efficiency air conditioner** w/heat pump

30,000 BTU low-profile, ducted furnace

### **Electrical System**

Exterior AC duplex receptacle and TV jack

4,000-watt Cummins Onan<sup>®</sup> MicroQuiet<sup>™</sup> gas generator

#### AC/DC load center, 45-amp. converter/charger

**Power Cord Compartment** 30-amp. power cord, shoreline/generator automatic changeover switch, cable TV input, portable satellite dish hookup

#### Coach battery disconnect system

Automatic dual-battery charge control

Auxiliary start circuit

2 deep-cycle, Group 31 Marine/RV batteries 1,000-watt DC/AC inverter

#### OPTIONAL EQUIPMENT

**100-watt solar panel/battery charger** w/controller, junction box, and plug for additional portable solar panel

### Plumbing System

**Rear Trunk** w/Service Center pressurized city water hookup w/diverter valve, exterior wash station w/lighted pump switch

Drainage valve compartment

Gravity water tank fill w/lockable door

10' sewer hose

**6-gallon electric ignition, 110-volt/LP water heater** w/Energy Management System

TrueLevel holding tank monitoring system

Winterization Package water heater bypass valve and siphon tube

Permanent-mount LP tank w/gauge

Heated holding tank compartment

On-demand water pump

Holding tank flushing system

Sewage pump (macerator) (27K)

#### OPTIONAL EQUIPMENT

Tankless water heater w/recirculation pump

### Safety

Child seat tether anchor (dinette) LP, smoke, and carbon monoxide detectors 10 BC fire extinguisher Ground fault interrupter

High-mount brake lamps

### Warranty<sup>7</sup>

12-month/15,000-mile basic limited warranty<sup>8</sup>

36-month/36,000-mile limited warranty on structure<sup>8</sup>

10-year limited parts-and-labor warranty on roof  $skin^{\scriptscriptstyle 8}$ 

#### FOOTNOTES

- The height of each model is measured to the top of the tallest standard feature and is based on the curb weight of a typically equipped unit. The actual height of your vehicle may vary by several inches depending on chassis or equipment variations. Please check with your dealer for further information.
- 2. Floorplans feature a wide-body design over 96." In making your purchase decision, you should be aware that some states restrict access on some or all state roads to 96° in body width. Before making your purchase decision, you should confirm the road usage laws in the states of interest to you.
- The load capacity of your motorhome is designated by weight, not by volume, so you cannot necessarily use all available space when loading your motorhome.
- Capacities are based on measurements prior to tank installation. Slight capacity variations can result due to installation applications.
- Capacities shown are tank manufacturer's listed water capacity (W.C.). Actual filled LP capacity is 80% of listing due to overfilling prevention device on tank.
- Actual towing capacity is dependent on your particular loading and towing circumstances which includes the GVWR, GAWR, and GCWR as well as adequate traile trakes. Please refer to the Operator's Manual of your vehicle for further towing information.
- 7. See separate chassis warranty.
- 8. See your dealer for complete warranty information.
- NA Not Available
- Not all items available in combination. See dealer for details.

Winnebago's<sup>4</sup> continuing program of product improvement makes specifications, equipment, model availability, and prices subject to change without notice. Published content reflects the most current product information at time of printing. Please consult your dealer for individual vehicle features and specifications.







### Let us host your next **Adventure**



# WGOAdventures.com



From RV to personal insurance, Winnebago RV Insurance can provide all the coverage and services you need to feel at home on the road.

For more information: (800) 642-4892

### Connect with Winnebago (Click one of the following)





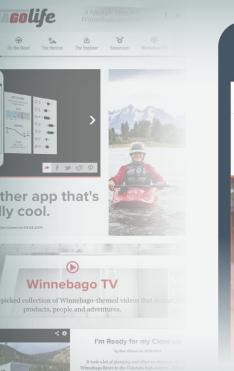




# WinnebagoInd.com Has All The Answers

Visit **WinnebagoInd.com** on your computer, smartphone, or tablet for the latest product information and updates.







# Welcome to GoLife!

Visit our lifestyle blog for motorhome news, personal travelogues, and community stories. WinnebagoLife.com





We back our motorhomes with best-in-class support both before *and* after the sale:

- 12-month/15,000-mile basic limited warranty
- 36-month/36,000-mile limited warranty on structure
- 10-year limited parts-and-labor warranty on fiberglass roof
- Complimentary 24-hour roadside assistance program





- TripSaver<sup>®</sup> Fast Track Parts guarantees that in-stock warranty parts ship directly to your dealer within 24 hours
- National dealer service network

For more information: WGOService.com



### Join the Club, Join the Fun

Here's the perfect way to begin your life on the road as the owner of a new Winnebago – by joining the exclusive WIT Club. Start your adventure with other fun-loving WIT Club members from across the country and get the most out of your new Winnebago motorhome.



#### Members enjoy:

- Caravans and rallies
- Newsletters
- Local and state group activities
- RV travel benefits

See more at **WITClub.com** 



### **Grand National Rally**

Each year, thousands of Winnebago owners descend upon Forest City, Iowa. Rally-goers enjoy an unforgettable week reconnecting with friends, taking tours, participating in activities, and more. Join the adventure next July!



### CONTACT US

**GENERAL INQUIRIES** 

Corporate Switchboard (641) 585-3535

#### CURRENT PRODUCT OWNER AND SERVICE-RELATED INQUIRIES

(800) 537-1885 or@winnebagoind.com

### NEW VEHICLE SALES INQUIRIES

sales@winnebagoind.com

**FAX** (641) 585-6966

#### **POSTAL ADDRESS**

Winnebago Industries, Inc. P.O. Box 152 Forest City, IA 50436

#### **STREET ADDRESS**

Winnebago Industries, Inc. 605 West Crystal Lake Road Forest City, IA 50436