WILDCAT

By Forest River



TRAVEL TRAILERS & FIFTH WHEELS









Travel Trailers

Affordable Luxury starts with more standard features than most travel trailers in its class. Wildcat strives to build quality into every trailer starting with state-of-the-art laminated construction using premium Lamilux 4000 fiberglass, 2" aluminum framing with a dense foam core, and an attractive light interior wall design.

Wildcat also uses Best-in-Class insulation for year-round comfort and has also included a convenient universal docking station not typically found on travel trailers. The result is superior strength, durability, comfort, and beauty.



TRAVEL TRAILER FLOORPLANS & SPECIFICATIONS













WILDCAT

MODEL	282KBD	292QBD	311RKS	312RLI	338RKS	343BIK
Length	33' 10"	33' 7"	34' 0"	34' 0"	37' 5"	37' 5"
Height	10' 11"	10' 11"	10' 11"	10' 11"	11' 1"	11' 1"
UVW	6,744 lb.	6,609 lb.	6,735 lb.	7,064 lb.	7,524 lb.	8,226 lb.
Hitch Weight	770 lb.	670 lb.	730 lb.	880 lb.	755 lb.	828 lb.
CCC	2,826 lb.	2,861 lb.	2,795 lb	2,616 lb.	3,431 lb.	3,002 lb.
Awning	17'	19'	19'	8' & 11' 6"	12' 6"	8' & 11' 6"
Fresh Water	48 gal.	48 gal.	48 gal.	48 gal.	48 gal.	48 gal.
Gray Water	60 gal.	30 gal.	64 gal.	64 gal.	64 gal.	95 gal.
Black Water	30 gal.	30 gal.	30 gal.	30 gal.	30 gal.	30 gal.



ULTRA-LITE FIFTH WHEEL FLOORPLANS & SPECIFICATIONS











MODEL	28BH	30GT	31BH	35MB
Length	33' 11"	31' 3"	36' 10"	38' 3"
Height	11' 9"	11' 9"	12' 7"	12' 7"
UVW	8,109 lb.	7,924 lb.	TBD	10,312 lb.
Hitch Weight	1,188 lb.	1,701lb.	TBD	1,538 lb.
CCC	3,441 lb.	4,177 lb.	TBD	3,226 lb.
Awning	19'	14'	19'	16'
Fresh Water	60 gal.	60 gal.	60 gal.	60 gal.
Gray Water	68 gal.	68 gal.	68 gal.	73 gal.
Black Water	34 gal.	34 gal.	39 gal.	39 gal.



FIFTH WHEEL FLOORPLANS & SPECIFICATIONS

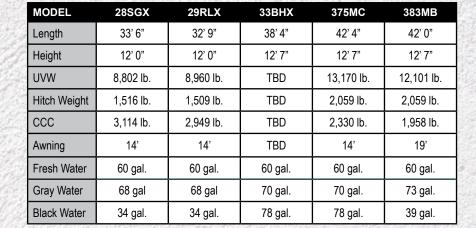
















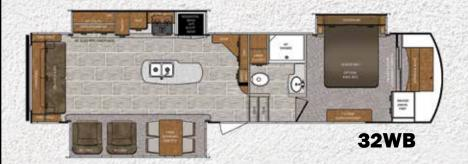
Wide Body Fifth Wheels

When you walk into a Wildcat Wide Body Fifth Wheel, you recognize the differences instantly. The extra width and height provides an "open" feeling not found in competitive products. Your journey upstairs is highlighted by a more spacious bathroom, increased walking space around your optional king-sized bed, and superior headroom at the master closet.

Best of all, our engineers have created floorplans that can only be perfectly executed by utilizing these extra "wide body" dimensions. When you are looking for affordable luxury combined with full-time expectations, Wildcat Wide Body Fifth Wheels are the perfect solution.



WIDE BODY FIFTH WHEEL FLOORPLANS & SPECIFICATIONS











MODEL	32WB	34WB	35WB	37WB
Length	37' 5"	38' 2"	40' 4"	41' 0"
Height	13' 1"	13' 1"	13' 1"	13' 1"
UVW	10,779 lb.	11,590 lb.	11,862 lb.	11,657 lb.
Hitch Weight	1,704 lb.	2,234 lb.	1,941 lb.	2,266 lb.
CCC	3,221 lb.	2,964 lb.	2,100 lb.	2,305 lb.
Awning	16'	19'	15'	11' & 11'
Fresh Water	60 gal.	60 gal.	60 gal.	60 gal.
Gray Water	73 gal.	39 gal.	39 gal.	73 gal.
Black Water	39 gal.	39 gal.	39 gal.	39 gal.

WILDCAT EXCLUSIVE FEATURES ~ AFFORDABLE LUXURY



50" LED HDTV with 180° viewing*



MORryde Aluminum Flip-Up Steps*



Washer/Dryer Prep*



AlumaCat™ Welded Aluminum Construction



50 AMP Serv/2nd AC Prep



Universal Docking Station*



Dexter Axles/E-Z Flex Suspension*



High Gloss Gel Coat



R-52 Insulation in Roof/Floors*†



Load Range "E" Tires*



Loaded with Storage



Flush Mount Stove Top Cover



Solar Prep



Dual LED Lit Awnings*



15 CU. FT. Residential*

TRAVEL TRAILER STANDARDS & OPTIONS

Executive Chef Kitchen

- Residential Shaker Style Cabinetry
- Solid Core Cabinet Stiles
- · Pre-Drilled and Screwed Cabinetry
- Stainless Steel Deep Dual Sink
- Stainless Steel Faucet with Pull Down Sprayer
- Premium Booth Dinette with Dual Storage Doors
- One Piece Upgraded Countertops
- Residential Brushed Chrome Door & Drawer Hardware
- Residential Full-Extension Steel Ball-Bearing Drawer Glides
- Easy to Reach Microwave Oven with Turntable
- Flush-Mount Cutting Board Sink Covers
- · Single Handle Pull Down Sprayer Kitchen Faucet
- Oven with Glass Flush Mount Range Top
- Most Residential Pull Out Drawers in its Class
- Multiple Electrical Outlets located in the Kitchen Area
- Wildcat Welcome Light (Island Models Only)

Living Room

- · Residential Sofa Sleeper
- Reclining Theater Seating with Storage/Cup Holders (some models)
- Recliners (Some Models)
- Solid Hardwood Glazed Slide-Out Fascia
- Pleated Night Shades
- All Windows in Slide-Out Rooms Open for Cross Ventilation
- Power Fan
- · Minimal Carpeting

Bedroom and Bathroom

- Extra Large Lavatory Sink
- Fully Built-in Wood Medicine Cabinet with Mirror
- · GFCI Outlets in Bathroom
- King Sized Shower
- Glass Shower Enclosure
- · Shower Skylight
- Power Vent Fan
- TV and Cable Prep
- · Bedroom Heat Registers
- · Oversized Underbed Storage
- · Outlets on Both Sides of Bed
- Porcelain Toilet with Foot Pedal Flush

AlumaCat™ Welded Aluminum Construction

- · 2" Laminated Aluminum Framed Sidewalls
- 2" Laminated Aluminum Framed Floor
- Laminated, Aluminum Framed Slide Room Walls
- Laminated, Aluminum Framed Slide Room Roofs
- Welded Construction
- 100% Glue Coverage on all Laminated Parts
- . EGS Backers in Walls and Floors

Exterior

- · One-Piece TPO Roof Membrane with 12 Year Warranty
- 3/8" Walk-On Roof Decking
- Automotive Painted Custom Front Cap
- · Custom Colored Skirt Metal
- Extended Drip Spouts
- Black Frame Tinted Safety Glass Windows
- . Exterior TV Docking Station
- Dual 30# LP Tanks
- · Folding Grab Handle
- Outside Television Hook-up
- · Extra Large Pass Thru Baggage Doors
- Digital Compatible Roof Mounted Antenna

Wildcat T-Plus Package

- AlumaCat™ Welded Aluminum Construction
- R14 Insulation in Sidewalls
- Power Tongue Jack
- Ducted Heated Holding Tanks
- 15,000 BTU Ducted A/C
- 8 Cu. Ft. Refrigerator
- One Touch Adjustable Electric Awning with LED Light
- 50 Amp Service
- 2nd A/C Prep
- · Spare Tire & Cover
- 18 GPH Quick Recovery DSI Water Heater
- 30,000 BTU Furnace w/ Heated Underbelly & Tanks
- High Gloss Gel Coated Fiberglass Sidewalls
- Dexter EZ Lube Axles w/ 5-Year Warranty
- . E-Z Tow Wide Stance Axles
- 15" Aluminum Wheels
- · Load "E" Tires

Wildcat Technology Package

- 40" 50" LED HDTV on Swivel Arm (VBM)
- Digital Thermostat
- · Easy Access Master Control Panel
- Premium Residential Furniture
- · Exterior Speakers
- DVD Player with AM/FM Stereo & Bluetooth
- LED Lighting
- · Detachable Power Cord
- Electric Stabilizer Jacks
- EZ Tow Wide Stance Axles
- · Universal Docking Station
- · Front Cap LED Light Accent Strip

Upgraded Universal Docking Center Includes:

- Cable/Satellite Connection
- · Black Tank Flush
- LED Lighting
- · Outside Shower
- Solar Power Prep Inlet
- · City Water Fill and Fresh Tank Fill
- 12V Battery Disconnect

Options

• Free Standing Table & 4 Chairs

VBM = Varies By Model

ULTRA-LITE FIFTH WHEEL STANDARDS & OPTIONS

Executive Chef Kitchen

- Solid Core Cabinet Stiles
- Pre-Drilled and Screwed Cabinetry
- Premium Booth Dinette with Two Storage Doors
- Residential Brushed Chrome Door & Drawer Hardware
- · Residential Full-Extension Steel Ball-Bearing Drawer Glides
- Easy to Reach Microwave Oven with Turntable
- Stainless Steel Dual Sink w/ High Rise Single-lever Faucet
- Stainless Steel Oven with Glass Flush Mount Range Top
- · Multiple Electrical Outlets located in the Kitchen Area

Living Room

- · Tri-Fold Sofa
- Power Fan
- Minimal Carpeting
- Recliners (Some Models)
- Solid Hardwood Glazed Slide-Out Fascia
- · Pleated Night Shades
- All Windows in Slide-Out Rooms Open for Cross Ventilation

Bedroom and Bathroom

- · Residential Porcelain Toilet with Foot Pedal Flush
- Extra Large Lavatory Sink
- · Fully Built-in Wood Medicine Cabinet with Mirror
- · GFCI Outlets in Bathroom
- · Residential Tile Pattern Shower Surround
- · Glass Shower Enclosure
- Shower Skylight
- · Power Vent Fan
- TV and Cable Prep
- Bedroom Heat Registers
- · Oversized Underbed Storage
- · Outlets on Both Sides of Bed
- · Oddicts on both sides of bo
- Oversided Wardrobe Slide
- King Bed (35MB and 31BH)

AlumaCat™ Welded Aluminum Construction

- 2" Laminated Aluminum Framed Sidewalls
- 2" Laminated Aluminum Framed Floor
- · Laminated, Aluminum Framed Slide Room Walls
- · Laminated, Aluminum Framed Slide Room Roofs
- Welded Construction
- 100% Glue Coverage on all Laminated Parts
- · EGS Backers in Walls and Floors

Exterior

- Aerodynamic Custom Accented Painted Front Cap
- Front Cap Specifically Designed for Optimal Turning Radius
- · Custom Colored Skirt Metal
- · Oversized Pass Thru Baggage Doors
- Extended Drip Spouts
- Black Frame Tinted Safety Glass Windows
- Dual Marine-Grade Outside Stereo Speakers
- Folding Grab Handle
- · 30" Radius Entry Door
- Outside Television Hook-up
- Ducted Heated Pass Through w/ Radiant Barrier (vs. No Insulation)
- Exterior TV Docking Station
- · Solar Power Prep Inlet
- · Electric Auto Leveling System
- 3/8" Walk-On Roof Decking
- Factory Installed Roof Ladder

Wildcat Plus Package

- AlumaCat™ Welded Aluminum Construction
- 6 Sided R14 Insulation Package
- R52 Insulation in Roof, Floor, and Front Cap*
- R14 Insulation in Sidewalls
- One Piece Upgraded Countertops (Kitchen)
- 8 Cu. Ft. Refrigerator
- One Touch Adjustable Electric Awning with LED Light
- Spare Tire & Cover
- 18 GPH Quick Recovery DSI Water Heater
- 35,000 BTU Furnace w/ Heated Underbelly & Tanks
- High Gloss Gel Coated Fiberglass Sidewalls
- Dexter EZ Lube Axles w/ 5-Year Warranty

Wildcat Technology Package

- DVD Player with AM/FM Stereo & Bluetooth
- LED Lighting
- Dual 30# LP Tanks Saddle Mounted for Weight Distribution
- Detachable Power Cord
- Digital Roof Antenna
- Universal Docking Station
- 15,000 BTU Ducted A/C
- 50 Amp Service
- 2nd A/C Prep
- 40" 50" LED HDTV on Swivel Arm (VBM)
- · Digital Thermostat

Upgraded Universal Docking Center Includes:

- Water Heater Bypass
- Winterization System
- Cable/Satellite Connection
- Black Tank Flush
- LED Lighting
- Outside Shower
- · City Water Fill and Fresh Tank Fill
- · 12V Battery Disconnect

Wildcat T-Plus Package

- 15" 16" Aluminum Wheels (VBM)
- · Load "E" Tires
- · Dexter Nev-R-Adjust Brakes

Options

- Free Standing Table & 4 Chairs
- 2nd A/C @Bedroom 13.5K BTU
- · Electric Auto-Leveling System

*R-Values Calculated at 80° ambient temperature.

VBM = Varies By Model

FIFTH WHEEL AND WIDE BODY FIFTH WHEEL STANDARDS & OPTIONS

Executive Chef Kitchen

- Residential Brushed Chrome Door & Drawer Hardware
- Solid Core Cabinet Stiles
- Pre-Drilled and Screwed Cabinetry
- Residential Full-Extension Steel Ball-Bearing Drawer Glides
- 30" OTR Stainless Steel Microwave Oven with Turntable
- Solid Surface Countertops
- Booth Dinette with Two Large Full Extension Storage Drawers
- Custom Backsplash
- Flush-Mount Solid Surface Sink Covers
- Stainless Steel Kitchen Sink
- Single Handle Pull Down Sprayer Kitchen Faucet
- Stainless Steel Oven with Glass Flush Mount Range Top
- Most Drawers in Class w/ Large Pot & Pan Drawer Under Oven
- Multiple Electrical Outlets located in the Kitchen Area

Living Room

- · Tri-Fold Sofa
- Power Fan
- Minimal Carpeting
- Reclining Theater Seating with Storage/Cup Holders (some models)
- Swivel Rocker Recliners (some models)
- · Solid Hardwood Glazed Slide-Out Fascia
- Pleated Night Shades
- All Windows in Slide-Out Rooms Open for Cross Ventilation

Bedroom and Bathroom

- · Residential Porcelain Toilet with Foot Pedal Flush
- Extra Large Lavatory Sink
- . Fully Built-in Wood Medicine Cabinet with Mirror
- · GFCI Outlets in Bathroom
- · Residential Tile Pattern Shower Surround
- Glass Shower Enclosure
- Shower Skylight
- Power Vent Fan
- TV and Cable Prep
- Bedroom Heat Registers
- Oversized Underbed Storage
- · Outlets on Both Sides of Bed
- · Oversized Wardrobes
- King Bed (33BHX)

AlumaCat™ Welded Aluminum Construction

- 2" Laminated Aluminum Framed Sidewalls
- 2" Laminated Aluminum Framed Floor
- · Laminated, Aluminum Framed Slide Room Walls
- Laminated, Aluminum Framed Slide Room Roofs
- Welded Construction
- 100% Glue Coverage on all Laminated Parts
- . EGS Backers in Walls and Floors

Exterior

- 3/8" Walk-On Roof Decking
- Factory Installed Roof Ladder
- Automotive Painted Custom Front Cap
- Front Cap Specifically Designed for Optimal Turning Radius
- Custom Colored Skirt Metal
- Oversized Pass Thru Slam Latch Baggage Doors
- Extended Drip Spouts
- · Black Frame Tinted Safety Glass Windows
- Dual 30# LP Tanks Saddle Mounted for Weight Distribution
- Dual Marine-Grade Outside Stereo Speakers
- · Folding Grab Handle
- 30" Radius Entry Door
- Outside Television Hook-up
- Ducted Heated Pass Through w/ Radiant Barrier (vs. No Insulation)
- Ducted Heated Holding Tanks (Forced vs. Passive Heating in Competition)
- Aluminum Strut Assist Folding Entry Steps

Wildcat Technology Package

- 50" LED TV on Swivel Arm (VBM)
- 40" Glass Front 5,200 BTU Fireplace
- Furrion DVD/Bluetooth/AM-FM Radio System
- Front Electric Landing Gear Legs
- Digital Thermostat
- LED Lighting
- AM/FM Stereo with Bluetooth
- Detachable Power Cord
- Exterior TV Docking Station
- Rear Electric Stabilizer Jacks
- Digital Compatible Roof Mounted Antenna

Wildcat Plus Package

- AlumaCat™ Welded Aluminum Construction
- R52 Insulation in Roof, Floor, and Front Cap*
- R14 Insulation in Sidewalls
- Residential Solid Surface Countertop (Kitchen)
- 15.000 BTU Ducted A/C
- 50 Amp Service
- 2nd A/C Prep
- · Spare Tire & Cover
- 18 GPH Quick Recovery DSI Water Heater
- 35,000 BTU Furnace w/ Heated Underbelly & Tanks
- · Ivory High Gloss Gel Coated Fiberglass Sidewalls
- Dexter EZ Lube Axles w/ 5-Year Warranty
- Dexter EZ Flex Rubberized Suspension
- 16" Aluminum Wheels
- Load "E" Tires (375MC "G" Tires)
- · Dexter Nev-R-Adjust Brakes
- 11 Cu. Ft. Residential Refrigerator Standard (28SGX. 29RLX, 33BHX, 383MB, 375MC)
- 15 Cu. Ft. Residential Refrigerator Standard (32WB, 34WB, 35WB, 37WB)
- Standard Two-Piece Washer/Dryer Prep (some models)

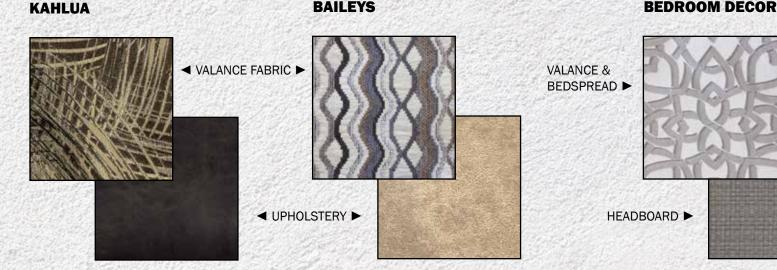
Upgraded Universal Docking Center Includes:

- · Water Heater Bypass
- Winterization System
- Cable/Satellite Connection
- · Black Tank Flush
- LED Lighting
- Outside Shower
- Solar Power Prep Inlet
- Back-Up Camera Prep
- · City Water Fill and Fresh Tank Fill
- 12V Battery Disconnect

Options

- Free Standing Table & 4 Chairs (Mandatory 32WB, 34WB, 37WB)
- Electric Auto Leveling System
- 2nd A/C @Bedroom 13.5K BTU
- King Bed (Wide Body models only)
- 8 Cu. Ft. Gas/Electric Refer IPO 11 or 15 Cu. Ft. Residential, all Models

WII DCAT **DECOR OPTIONS**



Download our Forest River mobile app or visit our dynamic online manual to enhance your ownership experience. These interactive options provide incredible ease and insight into use, maintenance and enjoyment of your Forest River product.

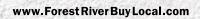
Ranging from "How-To" videos, pictures and illustrations of various components, systems and features, to fully searchable content and downloadable PDFs for individual component owner's manuals, answers are always just a click away.

View the online manual at www.forestriverinc.com/OnlineManual or download our FREE app from the App Store or Google Play!





CUSTOMER SATISFACTION FOREST RIVER A PODOCY MEDONATION encourages you to BUY LOCAL



24/7 EMERGENCY ROADSIDE ASSISTANCE Coach-Net® wnership experience Forest River includes one year of Coach-Net RV Technical & Roadside ssistance with each RV purchase. Whether new to the RV lifestyle or an experienced RV enthusiast, Forest River owners have 24/7 access to technical, operational and emergency road service coverage throughout the US & Canada. Coach-Net's fast, dependable service is just a phone

GVWR (Gross Vehicle Weight Rating) - is the maximum permissible weight of the unit when fully loaded. It includes all weights, inclusive of all fluids, cargo, optional equipment and accessories. For safety and product performance do NOT exceed the GVWR.

GAWR (Gross Axle Weight Rating) - is the maximum permissible weight, including cargo, fluids, optional equipment and accessories that can be safely supported by a combination of all axles. UVW (Unloaded Vehicle Weight)* - is the typical weight of the unit as manufactured at the factory. It includes all weight at the unit's axle(s) and tongue or pin and LP Gas. The UVW does not include cargo, fresh potable water, additional optional equipment or dealer installed accessories.

CCC (Cargo Carrying Capacity)** - is the amount of weight available for fresh potable water, cargo, additional optional equipment and accessories. CCC is equal to GVWR minus UVW. Available CCC should accommodate fresh potable water (8.3 lbs per gallon). Before filling the fresh water tank, empty the black and gray tanks to provide for more cargo capacity.

*Estimated Average based on standard build optional equipment. ** Estimated average based on standard build optional equipment

Each Forest River RV is weighed at the manufacturing facility prior to shipping. A label identifying the unloaded vehicle weight of the actual unit and the cargo carrying capacity is applied to every Forest River RV prior to leaving our facilities. The load capacity of your unit is designated by weight, not by volume, so you cannot necessarily use all available space when loading your unit.

All information contained in this brochure is believed to be accurate at the time of publication. However, during the model year, it may be necessary to make revisions and Forest River, Inc., reserves the right to make all such changes without notice, including prices, colors, materials, equipment and specifications as well as the addition of new models and the discontinuance of models shown in this brochure. Therefore, please consult with your Forest River, Inc., dealer and confirm the existence of any materials, design or specifications that are material to your purchase decision.

©2017 Wildcat — A division of Forest River Inc. A Berkshire Hathaway company. Forest River Wildcat Division, 200 SR 19, Waukarusa, IN 46573, www.forestriverinc.com, www.forestriverinc.com





PRE-DELIVERY INSPECTION FACILITY 20,000 square feet of quality assurance. The bare essentials for a premium product. This state-of-the-art facility gives immediate daily feedback to production for quality assurance in every unit built.





Scan this barcode using a QR Reader on your smart phone to learn more about Forest River.

