

CHATEAU

CHATEAU

THOR

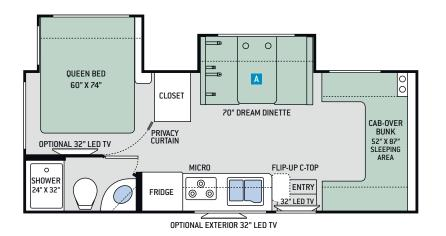
CHATEAU

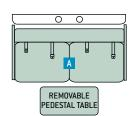
SPRINTER BY THOR MOTOR COACH

The versatility of the Chateau paired with the dependability of the Mercedes-Benz® Sprinter chassis.

Floor Plans

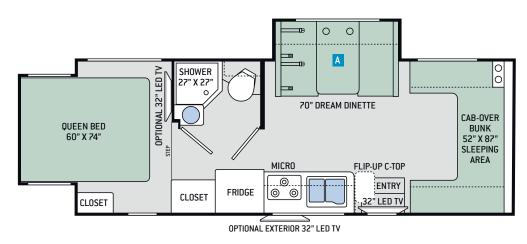
24FS	
Chassis	Mercedes-Benz Sprinter
Gross Vehicle (GVWR)	11,030
Gross Combined (GCWR)	15,250
Wheel Base	170.3"
Exterior Length (w/o ladder)	24'-8"
Exterior Height (w/ AC)	11'-7"
Exterior Width (w/o mirrors)	90"
Interior Height (living area)	84"
Awning Size	15'
Fuel (gal)	26.4
LPG (lbs)	68.2
Fresh/Waste/Gray Water (gal)	30 / 24 / 38
Water Heater (gal)	Instant Tankless
Furnace (BTUs)	30,000
Exterior Storage Capacity (cu. ft.)) 48.5

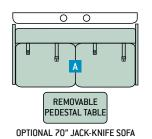




OPTIONAL 70" JACK-KNIFE SOFA

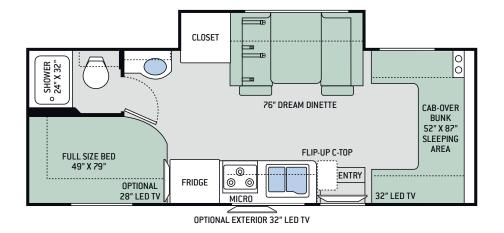
24HL	
Chassis	Mercedes-Benz Sprinter
Gross Vehicle (GVWR)	11,030
Gross Combined (GCWR)	15,250
Wheel Base	170.3"
Exterior Length (w/o ladder)	24'-11"
Exterior Height (w/ AC)	11'-7"
Exterior Width (w/o mirrors)	90"
Interior Height (living area)	84"
Awning Size	16'
Fuel (gal)	26.4
LPG (lbs)	68.2
Fresh/Waste/Gray Water (gal)	30 / 25 / 24
Water Heater (gal)	Instant Tankless
Furnace (BTUs)	30,000
Exterior Storage Capacity (cu. ft.)) 77.7





24WS

Chassis	Mercedes-Benz Sprinter
Gross Vehicle (GVWR)	11,030
Gross Combined (GCWR)	15,250
Wheel Base	170.3"
Exterior Length (w/o ladder)	25'-7"
Exterior Height (w/ AC)	11'-7"
Exterior Width (w/o mirrors)	90"
Interior Height (living area)	84"
Awning Size	16'
Fuel (gal)	26.4
LPG (lbs)	68.2
Fresh/Waste/Gray Water (gal)	30 / 22 / 35
Water Heater (gal)	Instant Tankless
Furnace (BTUs)	30,000
Exterior Storage Capacity (cu. ft.) 63.7



Interior Decor



FINE CHINA



TANGLEWOOD II



VINTAGE MAHOGANY



OPTIONAL LEATHERETTE



COUNTERTOPS



BRAZILIAN CHERRY



MALIBU MAPLE



RESIDENTIAL VINYL FLOORING

Exterior Graphics



CRANBERRY MARTINI THDE



ITALIAN CREAM THDE

Features

CONSTRUCTION & EXTERIOR

- Mercedes-Benz[®] Sprinter Chassis with 3.0L V6, 188HP & 325 lb.-ft. Torque
- Welded Tubular Steel Floor
- Welded Tubular Aluminum Roof & Sidewall Cage Construction
- Vacu-Bond Laminated Roof, Walls & Floor with Block Foam Insulation
- Premium One-Piece TPO Roof
- One-Piece Fiberglass Front Cap
- HD-MAX[®] Exterior with Graphics Package
- MEGA-Storage[™] Compartment (24HL)
- Lighted Rotocast Storage Compartments
- Flush Mount Radius Compartment Doors
- Power Patio Awning with Integrated LED Lighting
- Slideout Room Topper Awnings
- Roof Ladder (24FS & 24WS)
- Electric Entry Step
- Framed Slider Radius Windows
- 5,000-lb. Trailer Hitch
- Electric Stabilizing System (24FS)

AUTOMOTIVE & COCKPIT

- Touchscreen Dash Radio with Back-up Monitor
- Deluxe Heated/Remote Exterior Mirrors
- Tilt Leather Steering Wheel with Audio Buttons to Control Dash Radio
- Leatherette Swivel Captain's Chairs
- Cruise Control
- Power Windows & Door Locks
- Keyless Entry System
- Windshield Privacy Curtain
- Stainless Steel Wheel Liners
- Valve Stem Extensions on All Wheels

AUTOMOTIVE & COCKPIT OPTION

Cockpit Carpet Mat

🔘 (ơ) 🔰

12-volt Attic Fan with Cover in Cab-Over

IMPORTANT-PLEASE READ: This brochure reflects product design, fabrication, material, components and specifications at the date of printing, which date is disclosed below. Please visit us online at ThorMotorCoach.com or consult with your selling dealership for the latest in standards, options, specification and technical information. Photographs in the brochure may depict optional equipment or may only be available in certain floor plans. Components, appliances and the chassis may have been manufactured in a calendar year before the vehicle's designated model year. All capacities are approximate. The actual length of the vehicle may differ from that indicated in the brochure due to variances in the manufacturing processes and/or installed components. All dry weights are based on standard model features and do not include optional features or equipment. Component part and appliance manufacturers issue limited warranties covering portions of the vehicle not covered under the limited warranty we issue. Copyright Thor Motor Coach, Inc. © LV 12/01/2017

INTERIOR

- Rubber Tread Entry Steps with Lighted Step Well
- Residential Vinyl Flooring
- 84" Interior Ceiling Height
- LED Ceiling Lighting
- Ceiling Ducted Air Conditioning System
- Cab-Over Bunk Ladder
- Fabric Dream Dinette[®] Booth (24FS & 24HL)
- Fabric Dream Dinette[®] Booth with Footrests (24WS)
- Laminate Countertops
- Raised Panel Cabinet Doors & Nickel Finish Hardware
- Full Extension Metal Ball-Bearing Drawer Guides
- Window Privacy Roller Shades

INTERIOR OPTIONS

- Leatherette Dream Dinette[®] Booth (24FS & 24HL)
- Leatherette Dream Dinette[®] Booth with Footrests (24WS)
- Leatherette Jack-Knife Sofa & Removable Pedestal Table (24FS & 24HL)
- Single Child Safety Tether in Dinette
- Cab-Over Safety Child Net

KITCHEN

- 6 cu. ft. Double Door Refrigerator
- 3-Burner Gas Cooktop
- Protective Cover & Task Lighting Above Cooktop
- Convection Microwave Oven
- Flip-Up Countertop Extension
- Stainless Steel Double Bowl Sink & Single Handle Faucet w/Pull-Down Sprayer
- Kitchen Waste Basket
- Manual Ceiling Vent

BEDROOM & BATHROOM

- Full Size Bed (24WS)
- Denver Mattress[®] Queen Size Bed (24FS & 24HL)

YOUR LOCAL THOR MOTOR COACH DEALER

G RVIA Go RVing

- Bedspread and Pillow Shams
- Shower with Deluxe Curved Rod & Curtain (24HL)
- Shower with Retractable Door (24FS & 24SW)
- Foot Flush Toilet

BEDROOM & BATHROOM OPTION

12-volt Attic Fan with Cover in Bedroom

ENTERTAINMENT

- · 32" LED TV on Manual Swivel & Blu-Ray Player in Living Area
- Cable TV Ready
- Digital TV Antenna

ENTERTAINMENT OPTIONS

- 28" LED TV in Bedroom (24WS)
- 32" LED TV in Bedroom (24FS & 24HL)
- Exterior 32" LED TV on Manual Swivel

ELECTRICAL & PLUMBING

- Onan[®] RV QG 3600 LP Generator
- 30-amp Shoreline Power Cord
- Automatic Shoreline-to-Generator Transfer Switch
- Battery Disconnect Switch
- 13,500 BTU Front Air Conditioner
- Pre-wired for Solar Charging
- Exterior LP Connection
- Instant Tankless Water Heater
- Enclosed & Heated Holding Tanks (24HL)
- Black Tank Flush System
- Sewer Hose Storage Area
- Outside Shower
- Systems Control Center

ELECTRICAL & PLUMBING OPTIONS

- Onan[®] RV QD 3200 Diesel Generator
- Second Auxiliary House Battery

P.O. Box 1486, Elkhart, IN 46515 Sales Department: 800.860.5658 Customer Service: 877.855.2867

Holding Tanks with Heat Pads (24FS & 24WS)



thormotorcoach.com/chateau-sprinter

Made to fit.