



For more than 50 years, our family has delivered great fishing to anglers looking for an impressive boat at a sweet deal. This year is no exception, with best-in-class models for every budget. Our innovative hull designs provide superior performance, handling and ride quality, while fully rigged features packages give you better experiences on the water. Plus, Smoker Craft leads the way in flexible layouts that help you combine serious fishing with great days of family fun. So check out this exciting 2018 lineup — and find your passion in a new Smoker Craft.

## STANDING STRONG ON FOUR FOUNDATIONS.

It takes a true fisherman to know what makes a better fishing experience. That's why we're constantly taking things to the next level with design, engineering and construction that deliver best-in-class aluminum fishing boats for every budget.

**1** LIVEWELLS

Most Smoker Craft models feature the Freshcatch Pro state-of-the-art livewell system. Our pro livewells are aerated, timed and recirculating, featuring a pump that moves more water and oxygen into the tanks to keep fish active. Highlights include black thru-hulls and a PowerStream aerator and nozzle.

2 BOW PLATFORMS

Our exclusive raked-back bow provides for wider beams and large, open casting platforms. Flush in-floor storage and livewells give you unobstructed space for maneuvering. And the enhanced interior depth of our deep-V hulls provides added safety in rough conditions.

3 ROD STORAGE

Our rod storage spaces are designed to give you the ability to take along your favorite gear, access it easily when you need it and keep it safely stowed for unobstructed platforms and cockpit. Select models feature lockable bow infloor center storage that holds up to eight rods.

**CONSOLES** 

Smoker Craft deluxe consoles put all the controls at your fingertips. The distinctive styling goes hand in hand with an ergonomic layout, featuring easy-to-read gauges and toggle switches. Hydraulic steering comes standard or is an option on many models, while an optional sonar unit or depth finder is a great way to enhance your experience.



#### THE INDUSTRY'S BEST WARRANTY. PERIOD.

Only a company with the proven history and longevity of a brand like Smoker Craft can offer something like this:

- Limited lifetime warranty on hull and structure
- 6-year warranty on all components, carpet, upholstery and electronics
- · All parts and labor
- · Transferable to second owner





At Smoker Craft, we are committed to continuous innovation with countless details that keep our boats out in front. Here are just a few of the new features you'll find on our 2018 lineup.

## SEPARATING OURSELVES FROM THE PACK



#### STANDARD ON ALL **PRO MAG** AND **EXPLORER** SERIES BOATS.


Smoker Craft is proud to offer the all-new exclusive Yarblow Ventilation System that better protects your expensive fishing gear and tackle by preventing rust and corrosion. Yarblow uses pressurized air to eliminate mold and mildew in the bilge and dry storage areas resulting from humidity and normal precipitation. It's all part of our commitment to providing peace of mind and giving you more value for your investment.

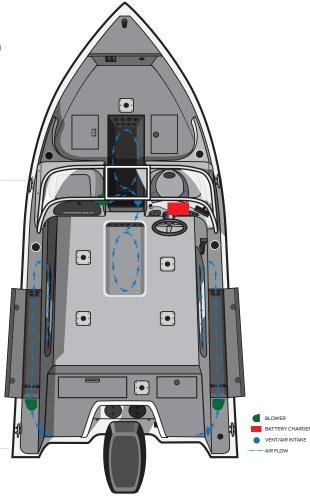
#### **How it Works**

Yarblow is controlled by a convenient switch on the driver's console, which when turned on, allows pressurized airflow through the bilge and storage areas, resisting moisture accumulation. The blower will run intermittently until the switch is turned off or the charger is unplugged.









### FLUSH-MOUNT SONAR

Select Smoker Craft models offer new state-of-the-art consoles that take technology features to the next level. For example, new larger flush mount sonar graphs by Lowrance are now available, giving you a better experience at the helm.



## LED INTERIOR LIGHTING

Select Smoker Craft boats now feature state-of-the-art LED interior lighting for added safety and convenience. Contemporary styling and technology come together to drive the future of great fishing boats.





## INTEGRATED GUNNEL TRACK SYSTEM

Smoker Craft is proud to introduce the exclusive new IGTS Integrated Gunnel Track System. This innovative gunnel design allows for easier installation of rod holders, downriggers and other accessories. The IGTS System is the ideal prep for Bert's Custom Tackle packages, developed by legendary fishermen to meet the individual needs of serious anglers. Ask your dealer to learn more.





### BERT'S CUSTOM TACKLE STARTER CRADLE PACKAGE

Two 2" Riser/Cradles · Two 6" Riser/Cradles

#### BERT'S CUSTOM TACKLE ANGLER CRADLE PACKAGE

Tool Holder · Cup Holder · Two 2" Riser/Cradles
Two 6" Riser/Cradles · Two 10" Riser/Cradles

#### BERT'S CUSTOM TACKLE ANGLER TUBE PACKAGE

Tool Holder · Cup Holder · Four Tube Rod Holders

#### BERT'S CUSTOM TACKLE PRO PACKAGE

Tool Holder · Cup Holder · Two Rod Trees Two Rod Holder Tubes · Two 2" Riser/Cradles Two 6" Riser/Cradles · Two 10" Riser/Cradles Backed by five generations of family pride, each Smoker Craft reflects our heritage of quality and attention to detail. Our construction methods set us apart, starting with the finest materials, state-of-the-art equipment and American workmanship. From innovative hull designs to final fit and finish, we continuously strive to build boats our owners can be proud of for years to come.

PRIDE GOES IN BEFORE OUR NAME GOES ON.

#### TRANSOM

The transom board is made of 1.5" pressure treated plywood, which is covered by our Limited Lifetime Warranty. The board is sandwiched between the aluminum transom and a second aluminum sheet and anchored using stainless steel bolts.

#### SIDE PANELS

The side panels are strengthened by rolling lap strakes into the aluminum, adding rigidity to the sides that prevents the "oil can" appearance of many other boats.



#### PERFORMANCE HULL SYSTEM (PHS)

Our exclusive Performance Hull System is a completely customizable trim tab feature that increases speed, reduces pounding, eliminates porpoising and provides improved efficiency with less fuel consumption and engine laboring. The system allows you to tune your hull to maximize performance, depending on the weight and horsepower of your engine. Additional benefits include improved visibility, reduced wake size, better handling and less hull stress.



#### HYDRA-LIFT REVERSE CHINE HULL

Our exclusive high-performance hull provides superior lift to get you out of the hole and on plane quickly. The reverse chine design keeps the bow down during acceleration, provides sports-car-style turning agility and offers exceptional stability both while running at high speeds and while at rest.



#### **SPRAY RAILS**

Spray rails are rolled into the side panels, giving a much cleaner appearance and eliminating the line-breaking rough edges found on many other boats. The combination of spray rails with the Hydra-Lift reverse chine design delivers the driest ride in the industry.

#### YARBLOW VENTILATION SYSTEM

The all-new exclusive Yarblow system protects your gear and tackle from rust and corrosion by using pressurized air to eliminate mold and mildew in the bilge and dry storage areas. Standard on Pro Mag and Explorer series boats. See page 3 for more details. Only available on Pro Mag and Explorer Series boats.



#### IGTS (INTEGRATED **GUNNEL TRACK SYSTEM**)

The exclusive new IGTS Integrated Gunnel Track system is an innovative gunnel design that allows for easier installation of rod holders, downriggers and other accessories. See page 4 to learn more about this exciting new feature. Only available on Pro Mag and Explorer Series boats.

#### **LED LIGHTING**

Pro Mag and Explorer feature the added style, safety and convenience of interior LED lighting.

Smoker Craft's next-generation hulls (on select Pro Mag and Explorer models) feature a longitudinal stringer system for internal support, instead of cross ribs. The stringer system is welded together in a jig to ensure proper alignment and is riveted to the hull bottom to create a uniform hull structure.

The Hydra-Lift Hull is supported by Smoker Craft's exclusive Advanced Integrated Rib System (AIRS). This integrates heavy machine-formed, hat-shaped ribs in the bow with cross ribs on 10" centers on the bottom. The bow ribs conform to the contour of the bow and angle toward the cross ribs to add strength to the critical area of the hull when the boat

fastened to the cross ribs to support the floor panels and enhance hull strength.





#### **NEX GEN HULLS**

#### **AIRS**

is running. Floor stringers are

#### **GAS TANK** INTEGRATION

We place the gas tanks below the floor toward the center of the boat between the floor stringers to centralize the weight of the fuel. This gives the boat a softer ride and helps keep the bow down.

#### 5-KEEL CONSTRUCTION

While many manufacturers have stopped adding keels, we continue to use up to 5 keels on our hulls a one-piece bottom, unlike many to provide longitudinal strength and protect the bottom when beaching or trailering. In addition, the keels help the boat plane quickly by breaking the water during acceleration. They also improve tracking and help hold position while fishing.

#### ONE-PIECE BOTTOM

The Hydra-Lift Hull begins with other manufacturers. Aluminum gauge ranges from .100" to .125".

## CONSTRUCTION YOU CAN COUNT ON.

#### **UPHOLSTERY**

Produced in-house for quality control and customization, Smoker Craft upholstery is precision cut and installed using only stainless, noncorrosive fasteners. Cushioning foam is biocide treated to help prevent mildew and fungal growth that can discolor vinyl. This process is a key differentiator when comparing Smoker Craft to other manufacturers.

#### CARPET & VINYL

Smoker Craft casting platforms and decks are covered in marine-grade carpet that is both glued and stapled, while cockpits feature easy-to-clean vinyl. Optional snap-in carpet can be added over the vinyl for added comfort.

#### **eVA SOFT TOUCH TRACTION MATS**

Easy to clean. Mold, mildew and stain resistant. Superior wet or dry traction.

#### FLOOR PANELS

Our pressure treated plywood floors are 5/8" in the cockpit and 3/4" on the casting decks. They carry a lifetime warranty and will not warp or rot.

#### INJECTED FOAM FLOTATION

Unlike other manufacturers, we inject foam flotation into pre-routed holes in the floor panels to fill the entire cavity under the floor. The adhesive property of our foam allows it to bond to both the floor panels and the hull providing enhanced support and excellent sound dampening.

#### TWICE-BAKED PAINT FINISH

The Smoker Craft paint method includes 3 coats of base urethane and 3 coats of accent color, then baking under infrared heating coils after each step—giving it a twice-baked, diamond hard finish that is resistant to chipping and fading, looking great for years to come.

#### ZINC CHROMATE PRIMER

Zinc Chromate primer is chemically etched into the aluminum hull, forming a corrosion-resistant surface. This also creates an even, bondable surface for the final paint layer.

#### HIGH-GRADE ALUMINUM

Smoker Craft boats start with 5052 H34 Cold-Rolled Aluminum for its superior strength, hardness and corrosion resistance. Computerized fabrication equipment delivers precision components and ensures consistent quality.

#### **DOUBLE RIVETS**

The sides and transom are riveted with a double row of airplane-style rivets on the seams on all models 17' and above. The rows are offset to completely seal the seam.

















172 • DELUXE CONSOLE





WOOD-FREE DELUXE
FISHING SEAT

10

SMOKER\_CAST

2018 FIRST FAMILY OF BOATS

182 • OPTIONAL, SPLIT FLIP-UP BENCH SEAT

BOW CENTER ROD STORAGE

FRESHCATCH PRO 25-GALLON LIVEWELL

IN-FLOOR ROD STORAGE



- Lockable bow center rod storage with T-locks safely stores up to 9 rods (182) or up to 6 rods (172, 171, 162, 161)
- Hydraulic steering (182) and a deluxe console with chrome-accented gauges: speedometer, tachometer, voltmeter and fuel gauge
- Pro capacity, top-of-the-line recirculating livewells protect your catch Stern: Freshcatch Pro, 25 gallon Bow: Freshcatch, 15 gallon
- Our exclusive Yarblow Ventilation System protects gear and tackle from rust and corrosion
- The innovative Integrated Gunnel Track System (IGTS) allows for easy installation of rod holders and other tackle accessories
- Full vinyl cockpits and casting platforms provide durable fishing space
- eVA soft touch traction mat on top decks
- Interior LED lighting illuminates surroundings
- Wood-free deluxe fishing seats with the versatility of up to 6 seat bases
- · Onboard, two bank battery charger
- Cockpit Sea Weave flooring
- Lifetime +6 Warranty

#### **POPULAR OPTIONS**

- All Weather Package (see page 42 for details)
- Power Package (see page 42 for details)
- Trolling Motor with Quick Disconnect
- In-Dash Lowrance Sonar Unit
- Ram Mount Humminbird Sonar Unit
- Full Enclosure Side, Aft, Walk-Thru and Bow Cover (only available for dual console models)
- Fisherman's Top
- Snap-On Mooring Cover
- Sea Star Hydraulic Steering (172, 171, 162, 161)
- Flip-Up Bench Seat (182, 172, 162)
- · Additional Fishing Seat
- Snap-in Carpet
- Depth Gauge
- Trailerable Ratchet Cover

### PROMAG MODELS



	182	172	171	162	161
MAXIMUM HP	175	150	150	90	90
FUEL CAPACITY* (GAL.)	27	24	24	24	24
LENGTH	18'5"	17'3"	17'3"	16'4"	16'4"
BEAM	96"	96"	96"	92"	92"
DRY WEIGHT (LB)	1425	1305	1305	1140	1095
CAPACITY (PERSONS/LB)	8/1750	7/1000	7/1000	5/1275	5/1275
SEATS	3	3	3	2	2
INTERIOR DEPTH	27"	25"	25"	24"	24"
DEPTH	41"	40"	40"	36"	36"
TRANSOM WIDTH	96"	88"	88"	88"	88"
TRANSOM HT. (ENGINE)	25"	25"	25"	21"	21"
BOTTOM GAUGE	.125"	.100"	.100"	.100"	.100"
SIDE GAUGE	.080"	.080"	.080"	.070"	.070"
RIB GAUGE	.125"	.125"	.125"	.125"	.125"
DEADRISE AT TRANSOM	17°	17°	17°	10°	10°

<sup>\*</sup> Smoker Craft uses diurnal EPA certified tanks which may hold less than listed content by approximately 10%

#### **COLOR OPTIONS**







SILVER METALLIC WITH WHITE STRIPE





## EXPLORER

THE FIRST CHOICE FOR MAXIMUM VERSATILITY.

With the fully featured Explorer series, we've combined fishing excellence with a wide range of versatile extras for serious family fun. A spacious cockpit, flip-up stern jump seats and an optional ski tow provide something for everyone, while serious anglers will be right at home with large casting platforms and state-of-the-art consoles. Lockable rod storage keeps your gear safe, while the exclusive IGTS Integrated Gunnel Track System lets you easily customize your boat with rod holders, downriggers and more.





182 172

MAXIMUM HP LENGTH
150–175 17'2"–18'10"

8εΑΜ **96**"

















WOOD-FREE DELUXE FISHING SEAT 14 SMOKER CO

REAR FLIP-UP JUMP SEAT

IN-FLOOR ROD STORAGE

172 • DELUXE CONSOLE

FRESHCATCH PRO 15-GALLON BOW LIVEWELL

IGTS TRACK SYSTEM WITH LED LIGHTING



- Versatility reigns with this convertible walk-through bow casting platform
- Hydraulic steering (182) and a deluxe console with chrome-accented gauges: speedometer, tachometer, voltmeter and fuel gauge
- Pro capacity, top-of-the-line recirculating livewells protect your catch
- (182) Stern: Freshcatch Pro 25 gallon, Bow: Freshcatch 12 gallon
   (172) Stern: Freshcatch Pro 15 gallon, Bow: Freshcatch 12 gallon
- Wood-free deluxe fishing seats with the versatility of 6 seat bases
- Our exclusive Yarblow Ventilation System protects gear and tackle from rust and corrosion
- The innovative Integrated Gunnel Track System (IGTS) allows for easy installation of rod holders and other tackle accessories
- Full vinyl cockpits and casting platforms provide durable fishing space
- Interior LED lighting illuminates surroundings
- Rear flip-up jump seats offer versatile seating options and extra storage
- · Onboard, two bank battery charger
- Cockpit Sea Weave flooring
- Lifetime +6 Warranty

#### **POPULAR OPTIONS**

- All Weather Package (see page 42 for details)
- Power Package (see page 42 for details)
- Trolling Motor with Quick Disconnect
- In-Dash Lowrance Sonar Unit
- Ram Mount Humminbird Sonar Unit
- Full Enclosure (Side, Aft, Walk-Thru & Bow Cover)
- Fisherman's Top
- Snap-On Mooring Cover
- Sea Star Hydraulic Steering (172)
- Additional Fishing Seat
- Snap-in Carpet
- Depth Gauge
- Trailerable Ratchet Cover

#### **COLOR OPTIONS**



SILVER METALLIC WITH BLUE STRIPE



SILVER METALLIC WITH WHITE STRIPE



### EXPLORER MODELS

182

172



	182	172
MAXIMUMHP	175	150
FUEL CAPACITY* (GAL.)	27	24
LENGTH	18'10"	17'2"
BEAM	96"	96"
DRY WEIGHT (LB)	1425	1305
CAPACITY (PERSONS/LB)	8/1750	7/1000
SEATS	3	3
INTERIOR DEPTH	27"	25"
DEPTH	41"	40"
TRANSOM WIDTH	96"	88"
TRANSOM HT. (ENGINE)	25"	25"
BOTTOM GAUGE	.125"	.100"
SIDE GAUGE	.080"	.080"
RIB GAUGE	.125"	.125"
DEADRISE AT TRANSOM	17°	17°

<sup>\*</sup> Smoker Craft uses diurnal EPA certified tanks which may hold less than listed content by approximately 10%.



# ULTIMA

#### THE AFFORDABLE WAY TO HAVE IT ALL.

Year after year, Ultima is the best-of-both-worlds choice for fishing and family fun. This budget-friendly favorite offers a convertible walk-through bow-casting platform, rear flip-up jump seats and an optional integrated ski pylon. You'll also enjoy a deluxe console with a full gauge array, as well as lockable in-floor rod storage with convertible ski storage. For better fishing experiences, Ultima offers ergonomic, wood-free fishing seats with the flexibility of six seat bases, and large bow and stern aerated livewells help ensure your catch makes it safely home.



182 172

MAXIMUM HP 150-175

LENGTH 17'3"—18'5" веат **96**"



















FRESHCATCH 12-GALLON BOW LIVEWELL

FLIP-UP JUMP SEATS

CONVERTIBLE BOW WITH IN-FLOOR STORAGE

LOCKABLE, TOP-LOADING ROD STORAGE

FRESHCATCH PRO STERN LIVEWELL

IN-FLOOR BOW, DRY STORAGE



- Versatility reigns with this convertible walk-through bow casting platform
- Lockable in-floor rod storage with convertible ski storage and port and starboard lockable, top-loading rod storage
- Deluxe console with chrome-accented gauges: speedometer, tachometer, voltmeter, fuel gauge and AM/FM stereo with speakers
- Xtreme Steering
- Aerated recirculating livewells protect your catch (182) Stern: Freshcatch Pro 25 gallons, Bow: Freshcatch 12 gallons (172) Stern: Freshcatch Pro 15 gallons, Bow: Freshcatch 12 gallons
- Wood-free fishing seats with the versatility of 6 seat bases
- Integrated Gunnel Track System (IGTS)
- Rear flip-up jump seats
- Vinyl cockpit flooring and casting decks
- eVA soft touch traction mat on top decks
- Durable .100" gauge (172) and .125" gauge (182) one-piece hull with 17-degree deadrise
- Lifetime +6 Warranty

#### **POPULAR OPTIONS**

- All Weather Package (see page 42 for details)
- Power Package (see page 42 for details)
- Family Ski Package (includes ski pylon and 2-step boarding ladder)
- Trolling Motor with Quick Disconnect
- Sonar Unit
- LED Interior Lighting
- Battery Charger
- Yarblow Ventilation System
- Full Enclosure
- Fisherman's Top
- Mooring Cover
- Bow Cover
- Ski Pylon
- 48" Track Lock
- Additional Deluxe Fishing Seat
- 2-Step Boarding Ladder
- Snap-in Carpet
- Depth Gauge
- Hydraulic Steering (standard on 182)
- Tilt Steering
- Trailerable Ratchet Cover

#### **COLOR OPTIONS**



SILVER METALLIC WITH BLUE GRAPHIC



SILVER METALLIC WITH WHITE GRAPHIC

### ULTIMA MODELS

182

72



	182	172
MAXIMUM HP	175	150
FUEL CAPACITY* (GAL.)	27	24
LENGTH	18'5"	17'3"
BEAM	96"	96"
DRY WEIGHT (LB)	1425	1305
CAPACITY (PERSONS/LB)	8/1750	7/1000
SEATS	3	3
INTERIOR DEPTH	27"	25"
DEPTH	41"	40"
TRANSOM WIDTH	96"	88"
TRANSOM HT. (ENGINE)	25"	25"
BOTTOM GAUGE	.125"	.100"
SIDE GAUGE	.080"	.080"
RIB GAUGE	.125"	.125"
DEADRISE AT TRANSOM	17°	17°

<sup>\*</sup> Smoker Craft uses diurnal EPA certified tanks which may hold less than listed content by approximately 10%.





# PROANGLERXL


EXPAND YOUR CAPACITY FOR FUN.

Pro Angler XL continues to lead its class in feature-packed value, providing spacious comfort and high quality amenities. You'll enjoy a large bow-casting deck, extended rear fishing area and deluxe, ergonomic fishing seats with the versatility of six seat bases. Lockable rod storage protects your gear, while extra large pro capacity livewells protect your catch. And you can customize your boat with popular options, including the Power Package with trolling motor and sonar unit and the All Weather Package with Fisherman's Top to help extend your fishing season.

182xL 172xL 171xL 162xL 161xL

MAXIMUM HP
60-175 16'0"-18'5" 81"-96"

















171XL • CENTER 172XL, 171XL • STERN - LIVEWELL ROD STORAGE

182XL • CENTER ROD STORAGE DELUXE CONSOLE

182XL • STERN LIVEWELL

LOCKABLE, TOP-LOADING ROD STORAGE



- Automotive-style console with speedometer, tachometer, fuel gauge and lighted rocker switches
- Protect your catch for the entire ride with extra large pro capacity recirculating livewells (I82XL) Stern: Freshcatch Pro 25 gallon (I82XL) Bow: Freshcatch 15 gallon (I72XL, I7IXL) Stern: Freshcatch Pro 25 gallon (I72XL, I7IXL) Bow: Freshcatch 15 gallon (I62XL, I6IXL) Bow: Freshcatch 25 gallon
- Comfortable, ergonomic, wood-free fishing seats with the versatility of 6 seat bases (I72XL only), and 5 seat bases (I62XL, I6IXL)
- Xtreme Steering
- AM/FM Stereo (182XL, 172XL, 171XL)
- Integrated Gunnel Track System (IGTS)
- Vinyl cockpit for easy cleanup and durability
- Large bow and stern casting platforms
- eVA soft touch traction mat on top decks
- Port and starboard top-loading lockable rod storage (182XL, 172XL)
- Heavy gauge .100" one-piece bottom
- Lifetime +6 Warranty

#### **POPULAR OPTIONS**

- All Weather Package (see page 42 for details)
- Power Package (see page 42 for details)
- Trolling Motor with Quick Disconnect
- Sonar Unit
- LED Interior Lighting
- Battery Charger
- Split Flip-Up Bench Seat (NA 161XL)
- Additional Fishing Seat
- Yarblow Ventilation System
- Full Enclosure
- Mooring Cover
- Fisherman's Top
- Bow or Cockpit Cover
- 2-Step Boarding Ladder
- Snap-in Carpet
- Depth Gauge
- AM/FM Stereo (162XL, 161XL)
- Hydraulic Steering (standard on 182XL)
- No Feedback Tilt Steering
- Trailerable Ratchet Cover

## PRO ANGLER XL MODELS



	182XL	172XL	171XL	162XL	161XL
MAXIMUM HP	175	150	150	90	90
FUEL CAPACITY* (GAL.)	27	24	24	20	20
LENGTH	18'5"	17'3"	17'3"	16'3"	16'3"
BEAM	96"	96"	96"	91"	91"
DRY WEIGHT (LB)	1425	1305	1305	900	900
CAPACITY (PERSONS/LB)	8/1075	7/1000	7/1000	5/700	5/700
SEATS	3	3	3	2	2
INTERIOR DEPTH	27"	25"	25"	27"	27"
DEPTH	41"	40"	40"	37"	37"
TRANSOM WIDTH	96"	96"	96"	84"	84"
TRANSOM HT. (ENGINE)	XLS	XLS	XLS	LS	LS
BOTTOM GAUGE	.125"	.100"	.100"	.100"	.100"
SIDE GAUGE	.080"	.080"	.080"	.070"	.070"
RIB GAUGE	.125"	.125"	.125"	.125"	.125"
DEADRISE AT TRANSOM	17°	17°	17°	10°	10°

<sup>\*</sup> Smoker Craft uses diurnal EPA certified tanks which may hold less than listed content by approximately 10%.

#### **COLOR OPTIONS**



WITH BLUE GRAPHIC







# PROANGLER

WE BUILD IT. YOU RIG IT.

Pro Angler offers serious anglers the opportunity to choose the features and layout that work for you. This amazing value provides large bow and stern casting platforms, a large aerated livewell, lockable rod storage and an automotive-style console with speed, tach and fuel gauges as well as lighted rocker switches. Choose popular options, including the Power Package, All-Weather Package, hydraulic or Xtreme steering, an AM/FM stereo and much more to make it your own.

172 162 161 MAXIMUM HP LENGTH ΒΕ 60-175 16'0"-18'5" 81"

BEAM

81"-92"







- The Pro Angler features an automotive-style console with speedometer, tachometer, fuel gauge and lighted rocker switches
- Freshcatch 25-gallon livewell protects your catch
- Wood-free fishing seats with the versatility of 6 seat bases (172 only) or 5 seat bases (162, 161)
- Vinyl cockpit for easy cleanup and durability
- Large bow and stern casting platforms with 18 oz. carpet
- Port and starboard top-loading lockable rod storage (172)
- Heavy gauge .100" one-piece bottom
- Lifetime +6 Warranty

#### **POPULAR OPTIONS**

- All Weather Package (see page 42 for details)
- Power Package (see page 42 for details)
- Trolling Motor with Quick Disconnect
- Sonar Unit
- Battery Charger
- Split Flip-Up Bench Seat (NA 161)
- Additional Fishing Seat
- Full Enclosure
- Mooring Cover
- Fisherman's Top
- Bow or Cockpit Cover
- 2-Step Boarding Ladder
- Snap-in Carpet
- Depth Gauge
- AM/FM Stereo
- Hydraulic Steering
- Xtreme Steering
- No Feedback Tilt Steering

#### **COLOR OPTIONS**



**BLACK** WITH WHITE GRAPHIC



**BLACK** WITH RED GRAPHIC

## PRO ANGLER MODELS







	172	162	161
MAXIMUM HP	140	60	60
FUEL CAPACITY* (GAL.)	24	16	16
LENGTH	16'8"	16'0"	16'0"
BEAM	92"	81"	81"
DRY WEIGHT (LB)	1225	845	845
CAPACITY (PERSONS/LB)	5/675	5/675	5/680
SEATS	3	2	2
INTERIOR DEPTH	24"	25"	25"
DEPTH	34"	33"	33"
TRANSOM WIDTH	91"	74"	74"
TRANSOM HT. (ENGINE)	LS	LS	LS
BOTTOM GAUGE	.100"	.100"	.100"
SIDE GAUGE	.080"	.070"	.070"
RIB GAUGE	.100"	.100*	.100"
DEADRISE AT TRANSOM	14°	10°	10°

<sup>\*</sup> Smoker Craft uses diurnal EPA certified tanks which may hold less than listed content by approximately 10%.



# ANGLER

EXACTLY WHAT YOU NEED, NOTHING THAT YOU DON'T.

The Angler is designed and built for the pure joy of fishing. Every feature has been thoughtfully added to deliver high-performance without sacrificing simplicity and versatility. Two wood free fishing seats, durable casting platforms, lockable rod storage and the high-tech Humminbird PiranhaMAX4 Sonar Unit come standard. Add to your fishing experience with options like a Humminbrid Helix 5 GPS, a trolling motor, or an extra fishing seat.





- Lifetime +6 Warranty
- 7-Ply Pressure Treated Floor/Deck
- Two Wood Free Fishing Seats
- Durable Vinyl Cockpits and Casting Platfoms
- Lockable Rod Storage
- Humminbird PiranhaMAX4 Sonar Unit


#### **POPULAR OPTIONS**

- Humminbird Helix 5 GPS with Raw Mount
- Trolling Motor
- Snap-on Mooring Cover
- Additional Fishing Seat
- Power Pedestal
- Seat Slider

#### **COLOR OPTIONS**



WHITE



LIVEWELL



FISHING SEATS





LOCKABLE, TOP LOADING ROD STORAGE

REAR SPLASH PAN

## ANGLER MODELS

16XL SC 16XL TL 16SC 16TL 14TL











	16XL SC	16XLTL	16SC	16TL	14TL
MAXIMUM HP	60	40	40	40	30
FUEL CAPACITY* (GAL.)	PORTABLE TANK	PORTABLE TANK	PORTABLE TANK	PORTABLE TANK	PORTABLE TANK
LENGTH	16'0"	16'0"	16'4"	16'4"	14'9"
BEAM	81"	81"	78"	78*	77*
DRY WEIGHT (LB)	732	732	575	575	540
CAPACITY (PERSONS/LB)	5/680	5/680	5/680	5/680	4/555
SEATS	2	2	2	2	2
INTERIOR DEPTH	25"	25"	20.5"	20.5"	20.5"
DEPTH	33"	33"	23"	23"	23"
TRANSOM WIDTH					
TRANSOM HT. (ENGINE)	20"	20"	20"	20"	20"
BOTTOM GAUGE	.080"	.080"	.080"	.080"	.080"
SIDE GAUGE	.070"	.070"	.060"	.060"	.060"
DEADRISE AT TRANSOM	7*	7*	17°	17°	17°

<sup>\*</sup> Smoker Craft uses diurnal EPA certified tanks which may hold less than listed content by approximately 10%.

## RESORTER MODEL

151



	151
MAXIMUM HP	50
FUEL CAPACITY* (GAL.)	PORTABLE TANK
LENGTH	15'1"
BEAM	75"
DRY WEIGHT (LB)	675
CAPACITY (PERSONS/LB)	4/580
SEATS	2
INTERIOR DEPTH	23"
DEPTH	30"
TRANSOM WIDTH	73"
TRANSOM HT. (ENGINE)	LS"
BOTTOM GAUGE	.100"
SIDE GAUGE	.064"
RIB GAUGE	.064"
DEADRISE AT TRANSOM	5°

<sup>\*</sup> Smoker Craft Smoker Craft uses diurnal EPA certified tanks which may hold less than listed content by approximately 10%.



#### BIG ADVENTURES IN A COMPACT SIZE.

#### STANDARD FEATURES



- Automotive console with speedometer, tachometer and lighted rocker switches
- Freshcatch 18-gallon center bow livewell protects your catch
- Two wood-free fishing seats with the versatility of 6 seat bases
- Large dry bow storage and side-mounted rod holders help you keep everything safely stowed away
- Large bow and stern casting platforms with 18 oz. carpet
- Vinyl cockpit for easy cleanup and durability
- Heavy gauge .100" aluminum one-piece bottom
- Lifetime +6 Warranty

#### **POPULAR OPTIONS**

- Power Package (see page 42 for details)
- Trolling Motor with Quick Disconnect
- Battery Charger
- Additional Fishing Seat
- 2-Step Boarding Ladder
- Mooring Cover
- Depth Finder

#### **COLOR OPTIONS**







**BOW CASTING PLATFORM WITH CARPET** 



DRIVER'S CONSOLE

Shown with optional sonar unit



#### FOR THE SIMPLE PLEASURE OF FISHING.

#### STANDARD FEATURES

- Lifetime +6 Warranty
- 7-Ply Pressure Treated Floor/Deck
- Two Wood Free Fishing Seats
- Durable Vinyl Cockpits
- Port Livewell

#### **POPULAR OPTIONS**

- Snap-on Mooring Cover
- Additional Fishing Seat
- Power Pedestal
- Seat Slider

#### **COLOR OPTIONS**











FRESHCATCH 25-GALLON LIVEWELL

## FREEDOM MODELS

180 180 TL 160 160 TL

	180	180TL	160	160TL
MAXIMUM HP	125	90	90	75
FUEL CAPACITY* (GAL.)	18	NA	18	NA
LENGTH	18'11"	18'11"	16'11"	16'11"
BEAM	89"	89"	89"	89"
DRY WEIGHT (LB)	1005	1005	875	875
CAPACITY (PERSONS/LB)	6/1840	6/1840	6/900	6/900
SEATS	2	2	2	2
INTERIOR DEPTH	35"	35"	35"	35"
TRANSOM WIDTH	85"	85"	85"	85"
TRANSOM HT. (ENGINE)	LS	LS	LS	LS
BOTTOM GAUGE	.100"	.100"	.100"	.100"
SIDE GAUGE	.080"	.080"	.080"	.080"
DEADRISE AT TRANSOM	10°	10°	10°	10°

<sup>\*</sup> Smoker Craft uses diurnal EPA certified tanks which may hold less than listed content by approximately 10%.





162 • DELUXE CONSOLE





THE INDUSTRY'S BEST WARRANTY, PERIOD.

Only a company with the proven history and longevity of a brand like American Angler by Smoker Craft can offer something like this:

- · Limited lifetime warranty on hull and structure
- 6-year warranty on all components, carpet, upholstery and electronics
- · All parts and labor
- · Transferable to second owner











#### TWICE-BAKED PAINTED HULLS

American Angler full painted hulls provide showroom looks designed to last for years.

#### **MACHINE FORMED RIBS\***

Our unique machine formed ribs are stronger and more flexible than the two-ply aluminum used by many competitors.

#### **TORSION BEAM CONSTRUCTION\***

Instead of the flat I-Beams that you find in many boats, American Angler uses our exclusive Torsion Beam Construction (TBC) stringer system for exceptional strength and shock absorption.

#### **ALL-WELDED CONSTRUCTION**

Every American Angler series boat offers the toughness and reliability of all-welded marine-grade aluminum construction that's backed by a lifetime warranty.

#### **INJECTED FOAM FLOTATION**

American Angler models feature injected foam, not poured, between the floor and hull — filling all air pockets. This provides greater strength and buoyancy and reduces noise.

<sup>\*</sup> Pro Lodge, Pro Tracer and Osprey series





Shown with optional equipment and Bert's Custom Tackle Package.



PHANTOM X2 • WALK THROUGH WINDSHIELD



PHANTOM X2 • OPTIONAL, SIDE JUMP SEATS



PHANTOM X2 • OPEN ROD STORAGE AND INTEGRATED GUNNEL TRACK SYSTEM WITH OPTIONAL, BERT'S CUSTOM TACKLE ACCESSORIES



PHANTOM X2 • DUAL CONSOLE AND IN-FLOOR ROD STORAGE



#### WHERE BIG WATER MEETS ITS MATCH.

#### STANDARD FEATURES

- Treated Floor with Lifetime Warranty
- Full Vinyl Floor
- Elevated Console
- Tachometer, Speed, Volt and Fuel Gauges
- Under Console Storage
- Open Rod Storage
- Tackle Tray
- Toe Holds
- Hydraulic Steering (222os, 202os)
- Coaming Gunnel with Watershed Channel
- Bow Fish Box
- Navigation Lights
- Bilge Pump

#### **POPULAR OPTIONS**


- Bow Mount Anchor Release
- Bow Rails
- Stern Rails
- Wiper
- Fisherman's Top with Side, Walk Through, and Drop Curtains
- Rigid Frame Soft Top
- Wash Down Kit
- Jump Seats with Storage Box
- Fish Package
- Fuel Water Separator
- Trolling Motor Plug
- Additional Seat
- Hydraulic Steering (202, 182)

#### **COLOR OPTIONS**






## PHANTOM MODELS



	<b>222</b> os	<b>202</b> os	202	X2	182
MAXIMUM HP	225	175	175	200	150
FUEL CAPACITY* (GAL.)	50	50	28	58	28
OVERALL LENGTH	24'11"	22'6"	20'1"	20'6"	18'0"
BEAM	94"	93"	93"	101"	88"
DRY WEIGHT (LB)	1900	1720	1650	1960	1320
CAPACITY (PERSONS/LB)	8/1160	6/850	6/850	6/1000	5/675
SEATS	2	2	2	2	2
INTERIOR DEPTH	29"	28"	28"	33"	27.5"
DEPTH	42"	40"	40"	47"	38"
TRANSOM WIDTH	91.5"	90"	90"	96"	84.5"
TRANSOM HT. (ENGINE)	25"	25"	25"	25"	20"
BOTTOM GAUGE	.190"	.190"	.190"	.160"	.160"
SIDE GAUGE	.125"	.125"	.125"	.125"	.125"
DEADRISE AT TRANSOM	17°	17°	17°	19°	14°

## OSPREY MODELS

162



	172	162
MAXIMUM HP	125	90
FUEL CAPACITY*S (GAL.)	27	27
LENGTH	17'4"	16'4"
BEAM	92"	90"
DRY WEIGHT (LB)	1150	1050
CAPACITY (PERSONS/LB)	6/850	6/785
SEATS	2	2
INTERIOR DEPTH	27"	27"
DEPTH	41"	39"
TRANSOM WIDTH	90"	90"
TRANSOM HT. (ENGINE)	20"	20"
BOTTOM GAUGE	.100"	.100"
SIDE GAUGE	.100"	.100"
DEADRISE AT TRANSOM	17°	17°







#### THE SPORTY SIDE OF SERIOUS FISHING.

#### STANDARD FEATURES



- Treated Floor with Lifetime Warranty
- Full Vinyl Floor
- Elevated Console
- Tachometer, Speed, Volt and Fuel Gauges
- Under Console Storage
- Open Rod Storage
- Tackle Tray
- Toe Holds
- Tilt Steering
- In-Floor Fish Box
- Fisherman's Top with Side, Walk Through, & Drop Curtains
- Bow Fish Box/Livewell
- Navigation Lights
- Bilge Pump

#### **POPULAR OPTIONS**

- Side Jump Seats
- Bow Mount Anchor Release
- Bow Rails
- Additional Fishing Seat
- Hydraulic Steering
- Trolling Motor Plug

#### **COLOR OPTIONS**











STORAGE BOX

OPTIONAL, SIDE JUMP SEAT AND OPEN ROD STORAGE

FULL VINYL COCKPIT AND CASTING DECK

**BOW LIVEWELL** 



### LIGHTEN UP FOR EASIER TOWING.

### STANDARD FEATURES



- Full Vinyl Floor
- Elevated Console
- Fuel Gauge
- Under Console Storage
- Bow Storage
- Open Rod Storage
- Tackle Tray
- Toe Holds
- Bow Livewell
- Bow Rail
- Navigation Lights
- Bilge Pump
- Fisherman's Top with Side, Walk Through, & Drop Curtains

### **POPULAR OPTIONS**

- Trolling Motor Plug
- Cleats (4)
- Downrigger Brackets
- Bow Mount Anchor Release
- Side Jump Seats
- Additional Fishing Seat

### **COLOR OPTIONS**







PASSENGER CONSOLE



DRIVERS CONSOLE



OPEN ROD STORAGE



OPTIONAL SIDE BY SIDE JUMP SEATS

# PRO TRACER MODEL



	162
MAXIMUM HP	60
FUEL CAPACITY* (GAL.)	12
LENGTH	16'6"
BEAM	82"
DRY WEIGHT (LB)	925
CAPACITY (PERSONS/LB)	6/825
SEATS	2
INTERIOR DEPTH	24"
DEPTH	37"
TRANSOM WIDTH	79"
TRANSOM HT. (ENGINE)	20"
BOTTOM GAUGE	.100"
SIDE GAUGE	.100"
DEADRISE AT TRANSOM	10°

\* Smoker Craft uses diurnal EPA certified tanks which may hold less than listed content by approximately 10%.



## PRO LODGE MODEL



	160
MAXIMUM HP	60
FUEL CAPACITY* (GAL.)	12
LENGTH	16'6"
BEAM	82"
DRY WEIGHT (LB)	720
CAPACITY (PERSONS/LB)	6/825
SEATS	2
INTERIOR DEPTH	24"
DEPTH	37"
TRANSOM WIDTH	79"
TRANSOM HT. (ENGINE)	20"
BOTTOM GAUGE	.100"
SIDE GAUGE	.100"
DEADRISE AT TRANSOM	10°

\*Smoker Craft uses diurnal EPA certified tanks which may hold less than listed content by approximately 10%.





### OPEN FOR ADVENTURE.

### STANDARD FEATURES




- Treated Floor with Lifetime Warranty
- Full Vinyl Floor
- Open Rod Storage
- Tackle Tray
- Toe Holds
- Bow Storage
- Bow Livewell
- Dual Storage Boxes with Swivel Seats
- Pedestal Driver's Seat
- Navigation Lights
- Bilge Pump

### **POPULAR OPTIONS**

- Side Console
- 2 Downrigger Brackets
- Bow Mount Anchor Release
- Bow Rails
- Additional Fishing Seat
- Trolling Motor Plug

### **COLOR OPTIONS**





OPTIONAL, SIDE CONSOLE





SEAT BOX WITH STORAGE



### BETTER BASICS. BUILT TO LAST.

### STANDARD FEATURES

- Treated Floor with Lifetime Warranty
- Full Vinyl Floor
- Fuel Gauge
- Bow Storage
- Open Rod Storage
- Tackle Tray
- Toe Holds
- Livewell (2072Pro, 1872Pro only)
- Upgraded Graphics (2072Pro, 1872Pro only)

### **POPULAR OPTIONS**

- Trolling Motor Plug
- Cleats (4)
- Downrigger Brackets
- Bow Mount Anchor Release
- Additional Fishing Seats
- Seat Box with Storage (2072Pro, 1872Pro only)
- Bow Livewell (2072Pro, 1872Pro only)

### **COLOR OPTIONS**



CAMEL



GRAY



OD GREEN



**WHITE** 2072 & 1872 ONLY



**BLACK** 2072 & 1872 ONLY



SEAT BOX WITH STORAGE



SIDE CONSOLE



OPTIONAL, CENTER CONSOLE

### SPORTSMAN MODELS



	2072PR0	1872PRO	1866	1866PRO	1660	1660PR0
MAXIMUM HP	200	150	90	90	65	65
FUEL CAPACITY* (GAL.)	38	38	34	34	18	18
LENGTH	20'6"	18'6"	18'0"	18'0"	16'0"	16'0"
BEAM	97"	96.5"	94"	94"	86"	86"
DRY WEIGHT (LB)	1680	1550	875	875	700	700
CAPACITY (PERSONS/LB)	6/825	6/800	6/900	6/900	6/900	6/900
SEATS	2	2	2	2	2	2
INTERIOR DEPTH	27"	27"	26"	26"	23"	23"
DEPTH	33.5"	33.5"	29"	29"	26"	26"
TRANSOM WIDTH	92"	92"	92"	92"	88"	88"
TRANSOM HT. (ENGINE)	25"	25"	20"	20"	20"	20"
BOTTOM GAUGE	.160"	.160"	.100"	.100"	.100"	.100"
SIDE GAUGE	.125"	.125"	.100"	.100"	.100"	.100"
DEADRISE AT TRANSOM	10°	14°	10°	10°	10°	10°

\*Smoker Craft uses diurnal EPA certified tanks which may hold less than listed content by approximately 10%.



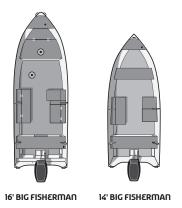







# UTILITIES

	MAVIMIN	FUEL CAPACITY	OVEDALL			INTERIOR	TRANSOM	TRANSOM	DRY WEIGHT	MANAMINA	MAXIMUM		BOTTOM	SIDF	RIB
	MAXIMUM HP	(GAL.)	OVERALL LENGTH	BEAM	DEPTH	DEPTH	WIDTH	HT. (ENGINE)	(LB)	MAXIMUM PERSONS	CAPACITY (LB)	COLOR	GAUGE	GAUGE	GAUGE
16' BIG FISHERMAN	40	N/A	16'5"	70"	31"	22"	63"	LS	460	5	1100	BLACK	.070"	.060"	.064"
14' BIG FISHERMAN	35	N/A	14'2"	68"	30"	22"	60"	LS/SS	395	4	1100	BLACK	.070"	.060"	.064"
15' ALASKAN TL SPLIT SEAT DLX	35	N/A	14'11"	68"	27"	21"	59"	LS	270	4	850	GRAY	.070"	.060"	.064"
15' ALASKAN TS SPLIT SEAT DLX	35	N/A	14'11"	68"	27"	21"	59"	SS	270	4	850	GRAY	.070"	.060"	.064"
13' ALASKAN TL SPLIT SEAT DLX	25	N/A	12'11"	66"	26"	20"	56"	LS	225	3	700	GRAY	.064"	.060"	.064"
13' ALASKAN TS SPLIT SEAT DLX	25	N/A	12'11"	66"	26"	20"	56"	SS	225	3	700	GRAY	.064"	.060"	.064"
12' ALASKAN TL	15	N/A	11'10"	63"	24"	19"	56"	LS	185	3	700	GRAY	.050"	.050"	.064"
12' ALASKANTS	15	N/A	11'10"	63"	24"	19"	56"	SS	185	3	700	GRAY	.050"	.050"	.064"
16' VOYAGER	40	N/A	16'2"	68"	29"	20"	56"	LS	290	5	1100	BLACK	.100"	.060"	.064"
14' VOYAGER	35	N/A	14'2"	68"	30"	30"	60"	LS/SS	230	4	1000	BLACK	.070"	.060"	.064"
14' VOYAGER SPLIT SEAT	35	N/A	14'2"	68"	30"	30"	60"	LS/SS	230	4	1000	BLACK	.070"	.060"	.064"
14' CANADIAN	15	N/A	13'10"	59"	20"	20"	50"	SS	130	4	700	WHITE	.050"	.050"	.050"
12' CANADIAN	10	N/A	11'9"	56"	20"	20"	50"	SS	112	3	600	WHITE	.050"	.050"	.050"
1648 JON	35	N/A	16'0"	72"	22"	22"	71"	LS/SS	295	4	900	OLIVE	.080"	.080"	.072"
1448 JON	25	N/A	14'0"	72"	22"	22"	71"	LS/SS	260	3	900	OLIVE	.080"	.080"	.072"
1436 JON	20	N/A	14'0"	57"	18"	18"	56"	SS	185	3	395	OLIVE	.080"	.080"	.064"
1232 JON	6	N/A	12'0"	51"	16"	16"	50"	SS	120	2	390	OLIVE	.050"	.050"	.050"
1032 JON	3	N/A	10'0"	51"	16"	16"	50"	SS	100	2	290	OLIVE	.050"	.050"	.050"







# **SMOKER CRAFT**

Personalize and optimize your Smoker Craft with a wide range of features and options.



### POWER PACKAGE

Includes Trolling Motor with Quick Disconnect, Sonar Unit and Power Prep — Factory-Rigged Motor and Accessories.



### ALL-WEATHER PACKAGE

Includes Mooring Cover, Snap-in Carpet and Fisherman's Top.



### PREMIUM STEERING PACKAGE

Ask your dealer how you may optimize your boat's performance with premium steering options.



### BERT'S CUSTOM TACKLE PACKAGE

Crafted to accommodate your personal angling gear, these tackle packages keep equipment in its place.

### INTERIOR



DRIVER'S CONSOLE



OPTIONAL FLUSH-MOUNT SONAR



DELUXE FISHING SEAT



OPTIONAL SNAP-IN CARPET



OPTIONAL FLIP-UP JUMP SEAT



OPTIONAL BOW CUSIONS



OPTIONAL ON BOARD BATTERY CHARGER



OPTIONAL POWER PEDESTAL



OPTIONAL DEPTH GAUGE

### SOUND



STEREO



OPTIONAL KICKER STEREO



**AUDIO SPEAKERS** 

### **EXTERIOR**



OPTIONAL SKI PYLON



OPTIONAL 2-STEP BOARDING LADDER

### **TOPS & ENCLOSURES**



OPTIONAL FULL ENCLOSURE



OPTIONAL FISHERMAN'S TOP



OPTIONAL MOORING COVER



OPTIONAL TRAILERABLE RATCHET COVER



OPTIONAL CONVERTIBLE REAR BENCH



**x** xtreme

SEASTAR"

**OPTIONAL BOW MOUNTED** TROLLING MOTOR

OPTIONAL PREMIUM STEERING

# AMERICAN ANGLER

### INTERIOR



OPTIONAL SIDE CONSOLE

OPTIONAL CENTER CONSOLE



**OPTIONAL JUMP SEATS** 

### **EXTERIOR**



OPTIONAL BOW RAILS

### LIVEWELLS

From evening dinner to that coveted trophy fish, Smoker Craft's FreshCatch aerated livewells keep every catch safe and fresh.

### FRESHCATCH LIVEWELL



### **FRESHCATCH PRO** LIVEWELL

Our pro livewells are aerated, timed and feature a recirculating pump to move more water and oxygen into the tanks to keep fish active. Highlights include black thru-hulls and PowerStream aerator and nozzle.



# STANDARDS

	182 PRO MAG	172 PRO MAG	171 PRO MAG	162 PRO MAG	161 PRO MAG	182 EXPLORER	172 EXPLORER	182 ULTIMA	172 ULTIMA	182 PRO ANGLER XL	172 PRO ANGLER XL	171 PRO ANGLER XL	162 PRO ANGLER XL	161 PRO ANGLER XL	172 PRO ANGLER	162 PRO ANGLER	161 PRO ANGLER	16SC ANGLER XL	16TL ANGLER XL	16SC ANGLER	16TL ANGLER	14TL ANGLER	151 RESORTER	180 FREEDOM	180TL FREEDOM	160 FREEDOM	160TL FREEDOM
COLORS Silver Metallic with Electric Blue Stripe	S	S	S	S	s																						
Silver Metallic with Blue Stripe	S	S	S	S	S	S	S	S	S	S	S	S	S	S			•			•				•			•
Silver Metallic with White Stripe	S	S	S	S	S	S	S	S	S	S	S	S	S	S		•						•			•	•	
Silver Metallic with Yellow Stripe		•	•	•	•	S	S	•	•	•	•	•	•	•		•	•	•	•	•	•	•	•	•	•	•	
Black with Red Stripe	•	•	•	•	•	•	•	•	•	•	•	•	•	•	S	S	S	•	•	•	•	•	•	•	•	•	•
Black with White Stripe	•	•	•	•	•	•	•	•	•	•	•	•	•	•	S	S	S	•	•	•	•	•	•	•	•	•	•
Gray with Black Stripe	•	•	•	•	•	•	•	•	•	•	•	•	•	•	•	•	•	•	•	•	•	•	S	•	•	•	•
White	•	•	•	•	•	•	•	•	•	•	•	•	•	•	•	•	•	S	S	S	S	S	•	•	<u> </u>	•	<u> </u>
HULL Sami V-Hull															S	s	S	S	S	S	S	S	S	S	S	S	S
Semi V-Hull Hydra-Lift V-Hull	S	S	S	S	S	S	S	S	S	S	S	S	S	·	•	•	•	•	<u> </u>	•	•		•	•		<u> </u>	
Keels	5	5	5	5	5	5	5	5	5	5	5	5	3	3	3	3	3		•			•	3				
FLOOR/CARPET																											
Treated Floor with Lifetime Warranty	S	S	S	S	S	S	S	S	S	S	S	S	S	S	S	S	S	S	S	S	S	S	S	S	S	S	S
6-Year Carpet Warranty	S	S	S	S	S	S	S	S	S	S	S	S	S	S	S	S	S	•	•	•	•	•	S	•	•	•	•
Vinyl Floor Covering	S	S	S	S	S	S	S	S	S	S	S	S	S	S	S	S	S	S	S	S	S	S	S	S	S	S	S
Snap-in Carpet	0	0	0	0	0	0	0	0	0	0	0	0	0	0	0	0	0	•	•	•	•	•	•	•	•	•	•
CONSOLE/DASH																											
Tachometer	S	S	S	S	S	S	S	S	S	S	S	S	S	S	<u>S</u>	S	S	•	•	•	•	•	S	•	<u> </u>	•	·-
Speedometer	S	S	S	S	S	S	S	S	S	S	S	S	S	S	S	S	S	•	•	•	•	•	S	•	•	•	•
Volt Meter	S	S	S	S	S	S	S S	S S	S S	S	S	•	•	•	•	•	•	•	<u>.</u>	•	<u>.</u>	<u>.</u>	•	•	•	•	<u>·</u>
Fuel Gauge STEREO	S	S	S	S	S	S	_ 5	_ 5	_ 5	S	S	S	S	S	S	S	S	•	<u> </u>	<u> </u>	·	•	•	•	·	•	<u> </u>
AM/FM Stereo with Auxiliary J-Port for MP3 Player	S	S	S	S	S	S	S	S	S	S	S	S	S	S	0	0	0						0				
Audio Speakers	S	S	S	S	S	S	S	S	S	S	S	S	S	S	0	0	0						0		-		
LIVEWELL																											
Stern Livewell (gal.)	(25) ART	(25) ART	(25) ART	(25) ART	(25) ART	(25) ART	(15) ART	(25) ART	(15) ART	(25) ART	(25) ART	(25) ART	(25) ART	(25) ART													
Stern Livewell (gal.)																							4				
Bow Livewell (gal.)	(1 <u>5</u> ) AT	(1 <u>5</u> ) AT	(15) AT	(1 <u>5</u> ) AT	(1 <u>5</u> ) AT	(12) AT	(12) AT	(18) AT	(12) AT	(1 <u>5</u> ) AT	(1 <u>5</u> ) AT	(15) AT	(1 <u>5</u> ) AT	(1 <u>5</u> ) AT	(2 <u>5</u> ) AT	(18) AT	•	•	•	•							
TROLLING MOTOR																											
Trolling Motor Plug	S	S	S	S	S	S	S	S	S	S	S	S	S	S	S	S	S	S	S	S	S	S	S	S	_ S	S	S
SEATING Manual II Seed and all	(0)	(0)	(0)	(0)	(0)	(0)	(0)	(0)	(0)	(0)	(0)	(0)	(0)	(0)	(0)	(0)	(0)	(0)	(0)	(0)	(0)	(0)	(1)	(0)	(0)	(0)	(0)
Movable Pedestal Stationary Pedestal	(3)	(3)	(3)	(3)	(3)	(3)	(3)	(3)	(3)	(3)	(3)	(3)	(3)	(3)	(2)	(2)	(2)	(2)	(2)	(2)	(2)	(2)	(1)	(2)	(2)	(2)	(2)_
Movable Helm Pedestal with Slider	S	S	S	S	S	S	S	S	S	S	S	S	S	S	S	S	S	S	S	S	S	S	•	S	S	S	S
Movable Helm Pedestal	•	•	•	•	•	•	•	•	•	•	•	•	•	•	•	•	•	•	•	•	•	•	S	•	•	•	•
Flip-up Jump Seats						S	S	S	S	0	0	0	0	0	0								•				•
Fishing Seat	S	S	S	S	S	S	S	S	S	S	S	S	S	S	S	S	S	S	S	S	S	S	S	S	S	S	S
Seat Bases	(6)	(6)	(6)	(5)	(5)	(6)	(6)	(6)	(6)	(6)	(6)	(6)	(6)	(6)	(5)	(5)	(5)	(3)	(3)	(3)	(3)	(3)	(6)	(3)	(3)	(3)	(3)
Seats	(3)	(3)	(3)	(2)	(2)	(3)	(3)	(3)	(3)	(3)	(3)	(3)	(3)	(3)	(2)	(2)	(2)	(2)	(2)	(2)	(2)	(2)	(2)	(2)	(2)	(2)	(2)
STORAGE																											
7.5' Bow Center Rod Storage	S	S	S	S	S	•	•	•	•	S	S	•	•	•	•	•	•	•	•	•	•	•	•	•	•	•	
Port Rod Storage	8'	6'	6'	6'	6'	8'	6'	8'	6'	8'	8'	6'	6'	6'	6'	6'	6'	6'	6'	6'	6'	6'	•	6'	6'	6'	6'_
Rod Storage In-floor Rod Storage	S 8'	S 8'	S 8'	S	S 8'	S 8'	S 8'	S 8'	S 	S 8'	<u>s</u>	S	S	S	S	S	S	S 8'	S 8'	S 	S	S 8'	•	S	S	S	<u>S</u>
MISCELLANEOUS	88	- 8	8	- 8	8	8	8	- 8	8	- 8		·	•	•	·	•	•	8	_ 8	8	- 8	8	•	•	·	•	<u> </u>
Cleats	6"	6"	6"	6"	6"	6"	6"	6"	6"	6"	6"	6"	6"	6"	6"	6"	6"	6"	6"	6"	6"	6"	6"	6"	6"	6"	6"
Navigation Lights	S	S	S	S	S	S	S	S	S	S	S	S	S	S	S	S	S	S	S	S	S	S	S	S	S	S	S
Reinforced for Downriggers	S	S	S	S	S	S	S	S	S	S	•	•	•	•	•	•	•	•	•	•	•	•	•	•	•	•	•
Battery Charger	S	S	S	S	S	S	S	0	0	0	0	0	0	0	0	0	0	•	•	•	•	•	0	•	•	•	•
Two-step Boarding Ladder	0	0	0	0	0	0	0	0	0	0	0	0	0	0	0	0	0	0	0	0	0	0	•	0	0	0	0
Ski Tow	•	•	•	•	•	•	•	•	•	•	0	0	•	•	0	•	•	•	•	•	•	•	•	•	•	•	•
Ski Pylon	0	•	•	•	•	0	0	0	0	0	•	•	•	•	•	•	•	•	•	•	•	•	•	•	•	•	•
Hydraulic Steering	S	0	0	0	0	S	0	0	0	S	0	0	0	0	0	0	0	•	•	•	•	•	•	•	•	•	•
Tilt Steering Twice-baked Urethane Paint	S	S	S	S	S	S	S	0	S	0	S	•	0	0	•	•	•	•	•	•	•	•	•	•	•	•	•
Yarblow Ventilation System	S S	S S	S S	S S	S S	S S	S S	<u>S</u> 0	<u>S</u> 0	<u>S</u> 0	<u>S</u> 0	S0	<u>S</u> 0	<u>S</u> 0	<u>s</u>	S .	S .	S	S	<u>s</u>	_ S_	S	S .	S	S	S	S
Integrated Gunnel Track System	S	S	S	S	S	S	S	S	S	S	S	S	S	S	÷	÷	÷	÷	÷	÷	÷	•	•	÷	÷	÷	÷
CANVAS																											
Fisherman's Top	0	0	0	0	0	0	0	0	0	0	0		0		0	0											
Side Curtains	0	0	•	0	•	0	0	0	0	0	0	•	0		0	0				•						•	
Aft Curtains	0	0		0		0	0	0	0	0	0		0		0	0											•
Walk-through Curtains	0	0		0		0	0	0	0	0	0		0		0	0									•		•
Bow Cover	0	0	•	0	•	0	0	0	0	0	0	•	0	•	0	0	•				•		•	•	•	•	•
Cockpit Cover	0	0	•	0	•	0	0	0	0	0	0	0	0	0	0	0	0	•	•	•	•	•	0	•	•	•	•
Mooring Cover	0	0	0	0	0	0	0	0	0	0	0	0	0	0	0	0	0	0	0	0	0	0	0	0	0	0	0
Full Enclosure	0	0	•	0	•	0	0	0	0	0	0	0	0	0	0	0	0	•	•	•	•	•	0	•	•	•	•
Trailerable Ratchet Cover	0	0	0	0	0	0	0	0	0	0	0	0	0	0	0	0	0	•	•	•	•	•	0	•	•	•	<u> </u>

	222 PHANTOM OS	202 PHANTOM OS	TO TO	птош	mon.	εv	ΈV	TRACER	LODGE	2072 PRO SPORTSMAN	1872 PRO SPORTSMAN	1866 SPORTSMAN	SPORTSMAN	1660 SPORTSMAN	1660 PRO SPORTSMAN
	222 PHAI	202 PHA	Х2 РНАПТОМ	202 PHANTOM	182 PHANTOM	172 OSPREY	162 OSPREY	162 PRO TRACER	160 PRO LODGE	2072 PRC	1872 PRO	1866 SPO	1866 PRO	1660 SPO	1660 PRO
COLORS															
Full Paint - Pewter Hull with Blue Stripe	S	S	•	S	S	•	•	•	•	•	•	•	•	•	•
Full Paint - Pewter Hull with Black Stripe	S	S	•	S	S	•	• S	S	•	S S	S S	•	•	•	<u> </u>
Full Paint - Pewter Hull with White Stripe Full Paint - Beige	S	<u>s</u>	S	<u>s</u>	<u>s</u>	S	3	•	S		S	•	S	•	
Full Paint - OD Green	_:	_:	_ <u>:</u>	÷	:	_ <u>:</u>	_:	<u>:</u>	_:	S	•	S S	S	S S	S
Full Paint - Gray										•		S	S	S	S
HULL															
V-Hull	S	S	S	S	S	S	S	S	S	S	S	•	•		•
Mod V-Hull	•	•	•	•	•	•	•	•	•	•	•	S	S	S	S
FLOOR/CARPET															
Treated Floor with Lifetime Warranty	S	S	S	S	S	S	S	S	S	S	S	S	S	S	S
Vinyl Floor Covering	S	S	S	S	S	S	S	S	S	S	S	S	S	S	S
CONSOLE/DASH															
Safety Glass Windshield	•	· :	· ·	· ·	· ·	•	•	S	÷	•	•		·	<u> </u>	<u> </u>
Curved Safety Glass Windshield Welded Safety Glass Windshield	s	S	S	s	S	S	<u>s</u>	<u> </u>	<u> </u>	<u>:</u>	•	•		•	
Elevated Console	S	S	S	S	S	S	S	S	-:-	•		-:-		•	
Tachometer	S	S	S		S	S	S	•	•	•	•	•	•	•	•
Speedometer	S	S	S	S	S	S	S								
Volt	S	S	S	S	S	S	S			S	S		•		•
Fuel Gauge	S	S	S	S	S	S	S	S	S	•	•	•	•	•	
LIVEWELL Stern Livewell (gal.)			(25)												
Bow Livewell (gal.)	•	•	(==/	•	•	(26)	(26)	(26)	(26)	•	•	•	•	•	•
SEATING Seat Storage Boxes								•	2	0	0	0	0	0	0
Seat Storage Boxes with Hatch			2					2	3	•	•	•	•	•	•
Deluxe Helm & Companion	0	0		0							•		•		•
High-back Cushioned/Foldable			2					2	2		•		•	•	•
Pedestals	2	2	2	2	2	2	2	•	1	0	0	0	0	0	0
Jump Seats	0	0	0	0	0	0	0	0	0	•	•	•	•	•	•
STORAGE Under-console Storage with Shelf	S	S	S	S	S	S	S	S							
Bow Storage	S	S	S	S	S	S	S	S	S	S	S	S	S	S	S
Open Rod Storage	S	S	S	S	S	S	S	S	S	S	S	S	S	S	S
MISCELLANEOUS											0		0		0
Tackle Tray	S	S	S	S	S	S	S	S	S	S	S	S	S	S	S
Toe Holds	S S	S S	S S	S S	S S	S S	S S	S S	S S	S S	S	S S	S	S S	
Navigation Lights Steering	S	S	S	S	S	S	S	S	Tiller	Tiller	Tiller	Tiller	Tiller	Tiller	Tiller
Tilt Steering	•	•	•	•	S	S	S	•	•	•	•	•	•	•	•
Hydraulic Tilt Steering	S	S	S	0	0	0	0	•			•		•		•
Bilge Pump	S	S	S	S	S	S	S	S	S	S	S	S	S	S	S
NMMA Certification	S	S	S	S	S	S	S	S	S	S	S	S	S	S	S
Injected Foam Flotation	S	S	S	S	S	S	S	S	S	S	S	S	S	S	S
Bow Rails	0	0	0	0	0	0	0	S	0	•	•	•	•	•	•
Coaming Gunnel with Watershed Channel	S	S	•	S	S	•	•	•	•	S	S	•	•	•	•
Cleats	S	S	S	S	S	•	•	•	•	S	S	•	•	•	•
In-floor Fish Box	0	•	S	0	0	S	S	•	•	•	•	•	•	•	•
Offshore Bracket with Auxiliary Mount	<u>S</u>	S	•	•	•	•	•	•	•	•	S	•	-:-	· ·	<u> </u>
Bow Fish Box	S	S	<u>s</u>	<u>s</u>	S	<u>s</u>	<u>s</u>	<u>s</u>	<u>s</u>	<u>s</u>	•	<u> </u>		<u>:</u>	•
Transom Fish Box with Sink Basin Transom Doors	S 0	S 0	s	0	0	0	0	0	0	<u> </u>	•	0	0	0	0
Wash-down Kit	0	0	0	0	0	0	0	0	0	0	0	0	0	0	0
Tower	0	0	0	0	0	0	0	0	0	•	•	0	0	0	0
CANVAS															
Fisherman's Top	0	0	0	0	0	S	S	S			•	•	•		
Side Curtains	0	0	0	0	0	S	S	S	•	•	•	•	•	•	•
Walk-through Curtain	0	0	0	0	0	S	S	S	•	•	•	•	•	•	•
Drop Curtain	0	0	0	0	0	S	S	S	•	•	•	•	•	•	•


S | Standard O | Option  $\cdot$  | Not Available A | Aerated R | Recirculating T | Timed

45

# MODEL LINEUP

Get a first look at the exciting new 2018 lineup from Smoker Craft. For over 50 years, our family has delivered great fishing to anglers who are looking for an impressive boat at a great value. This year is no exception, with best-in-class models for every budget. From fully rigged feature packages and legendary hull performance, to flexible layouts for family fun and superior construction details, you can't miss with a new Smoker Craft.











171XL



162XL











161XL







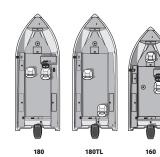















### **PRO MAG SERIES** All Weather Package

POPULAR OPTIONS

Power Package
Power Package
Trolling Motor
with quick disconnect Sonar Unit Battery Charger Full Enclosure Fisherman's Top Mooring Cover Bow Cover Hydraulic Steering Additional Deluxe Fishing Seat Snap-in Carpet Depth Gauge

COLOR OPTIONS

White

### **EXPLORER SERIES**

POPULAR OPTIONS

All Weather Package Power Package
Power Package
Trolling Motor
with quick disconnect
Sonar Unit Battery Charger Full Enclosure Fisherman's Top Mooring Cover Mooring Cover
Bow Cover
Additional Deluxe Fishing Seat
Flip-Down Jump Seat
Snap-in Carpet
Depth Gauge
Ski Pylon

Blue White COLOR OPTIONS

### **ULTIMA SERIES**

POPULAR OPTIONS

All Weather Package Power Package
Power Package
Trolling Motor
with quick disconnect Sonar Unit Battery Charger Full Enclosure Fisherman's Top Mooring Cover Bow Cover Ski Tow 60" Track Lock Additional Deluxe Fishing Seat Stainless Steel 2-Step Boarding Ladder Snap-in Carpet
Depth Gauge
Hydraulic Steering
Extreme Steering
Tilt Steering

### **PRO ANGLER SERIES**

POPULAR OPTIONS

All Weather Package (162, 172, 182) Power Package
Trolling Motor with quick disconnect
Sonar Unit Battery Charger Additional Deluxe Fishing Seat Flip Down Split Bench Seat (162, 172) Full Enclosure Fisherman's Top FISHERMAN SIDE OF HISHERMAN SIDE OF HIS Hydraulic Steering Extreme Steering No Feedback Tilt Steering

COLOR OPTIONS

Red (XL) Blue (XL) Black

### **ANGLER SERIES**

POPULAR OPTIONS

Humminbird Helix 5 GPS with Raw Mount Trolling Motor Snap-on Mooring Cover Additional Fishing Seat Power Pedestal Seat Slider

White

### RESORTER

POPULAR OPTIONS

Power Package Trolling Motor with quick disconnect Battery Charger Additional Deluxe Fishing Seat

Mooring Cover Depth Gauge Bonus Package

Black COLOR

### **FREEDOM SERIES**

POPULAR OPTIONS Snap-on Mooring Cover

Ш SERI

FREEDOM

Additional Fishing Seat Power Pedestal Seat Slider

COLOR OPTIONS

### **AMERICAN ANGLER SERIES**

POPULAR OPTIONS

Side Jump Seats Bow Rails Wash Kit Deluxe Helm Seat Full Enclosure

Phantom

Black, Blue, Red White White White Osprey Pro Tracer Pro Lodge Sportsman Camel, Gray









