COLUMBUS BY PALOMINO



EXPLORE THE ULTIMATE FIFTH WHEEL

COLUMBUS BY PALOMINO



The 298RL, pictured above in Metropolitan cloth interior with Chestnut Cherry wood and wood look floor, boasts a long island providing abundant counter space. The 298RL floorplan provides many storage features as well as multiple seating options in a shorter length fifth wheel, including the chottoman (chair and ottoman in one) standard in every Columbus floorplan.

Our interior color options are shown to the right.



NEWPORT



SAVANNAH



METROPOLITAN

EXPLORE THE ULTIMATE FIFTH WHEEL









Reinforced Dovetail Drawers



LED TV with Bluetooth Soundbar



Solid Cherry Slide Fascia


The 374BHC shown in Compass with Newport interior, Espresso Cherry wood and tile look floor, offers flexibility and space in the bunk room for the kids and a conveniently located half bath accessible from the outside. 50" TV and soundbar, stainless appliances and outside kitchen are popular standard features on this model.



EXPLORE THE ULTIMATE FIFTH WHEEL



The 383FB provides a true walk in closet, pictured above in Chestnut Cherry, with residential details creating an upscale feeling, and the most spacious bathroom with double vanity. Columbus features standard 60"x30" showers with built in seat and skylight, solid surface counters with deep sinks and stackable washer and dryer hookups. The front bath, pictured right, shown in Chestnut Cherry and wood look floor, showcases a well-lit bathroom with 3 piece sliding glass shower door, ample storage and French closet doors. Each Columbus is designed with rich handrubbed raised panel cabinetry with hidden hinges and five inch drawer handles.

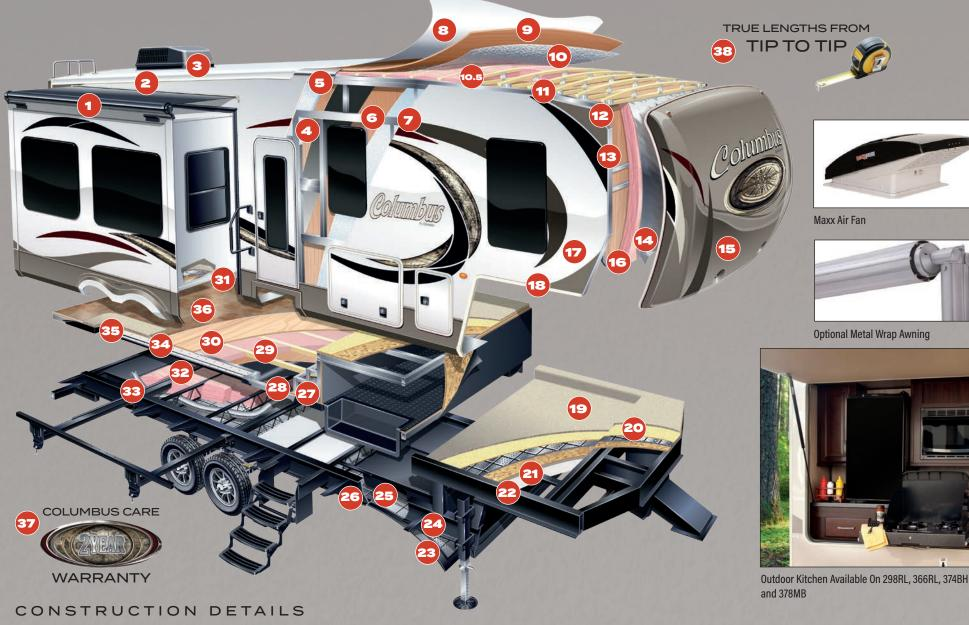




The Columbus bedroom, pictured above in Chestnut Cherry wood, wood look floor and Metropolitan interior, offers a pillowtop mattress, stylish comforter and pillow set. Cherry hardwood presstop dresser and ample storage and closet space completes the distinctive style for any fifth wheel enthusiast. Shown above with optional TV and soundbar.

Pictured below is the 374BH bunkroom in Newport interior, Espresso Cherry wood and tile look floor showcases the shiplap wall with standard TV and sound bar, plenty of sleeping and storage space for the ultimate kids' hangout room.





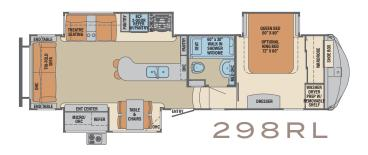
- 1. Optional Slide Toppers
- 2. Roof R-40
- 3. Coleman Serenity Air Conditioner
- 4. Aluminum Wall Frame
- 5. Aluminum Radius
- 6. Luan
- 7. Foam Insulation
- **8.**TP0

- **9.** 3/8" Decking
- 10. Astro Foil Insulation
- 10.5 Fiberglass Insulation
- 11. Wood Trusses
- **12.** Luan
- 13. Aluminum Wall Frame
- 14. Astro Foil Insulation
- 15. Painted Front Cap

- **16.** Double Spun Fiberglass Insulation
- 17. Sidewall R-11
- 18. Fiberglass Exterior
- 19. Carpet
- **20.** Pad
- **21.** 5/8" OSB
- 22. Fiberglass Insulation
- 23. Corrugated Plastic Underbelly

- **24.** Astro Foil Insulation
- 25. Heat Pad On All Tanks
- **26.** I-Beam Frame
- **27.** Step Above Entry Step
- 28. Darco Wrap
- 29. Fiberglass
- 30. 5/8" Tongue and Groove Plywood
- 31. Astro Foil Insulation

- 32. Fiberglass Insulation
- **33.** Separate Heat Runs
- **34.** Floor R-38
- 35. Carpeted Slide Outs
- **36.** Designer Flooring
- **37.** Columbus Care Two Year Warranty
- 38. True Lengths from Tip to Tip











CONSTRUCTION

- 101" wide body
- All welded aluminum frame superstructure
- laminated sidewalls and slide boxes
- 5/8 tongue-groove plywood floor
- R40 Residential 5" radius Wood Truss Roof
- 6'6" height slides (living area slides)
- (5) heat ducts out of interior traffic areas
- Snap-in ceiling molding-no staples or tape
- 12V heat pads on all holding tanks
- R38 floor insulation
- R40 roof insulation
- R11 sidewall insulation
- EZ Flex Dexter Axles Easylube Axles w/NEV-R adjust brakes
- 16" wheels w/nitro fill tires

INTERIOR

- Large frameless tinted windows throughout
- Hidden hinges
- Dovetail constructed reinforced drawers with upgraded hardware
- Upgraded crack/mold/mildew-resistant flooring
- Upgrade true solid surface countertops bath/ kitchen
- LED lights
- Residential crown molding throughout unit
- Cherry hardwood slide fascia
- 24 ounce carpet
- Roller night shades
- Cherry hardwood steps
- Central vacuum system
- Large entry closet for jacket / shoe storage
- Central vacuum System

EXTERIOR

- Metal slam latches on all storage doors
- Magnetic Compartment Door Holds
- 2-tone aluminum wheels
- 2-tone wheel well skirting
- Z-tone which wen skirting
- Painted fiberglass front cap
- 2 exterior color choices with champagne metal skirting (cream, white)
- Heated utility convenience center
- Black tank flush
- Outside AM/FM/Bluetooth receiver with USB port and exterior speakers
- Electric rear stabilizer jacks
- Outside shower
- 3-20 lb LP tanks with auto switch (EZ replacement)
- Full view entry door w/window and screen door
- Quick battery disconnect
- Power awning w/LED lighting
- 7000 lb axles (all models)

- Crank down spare tire
- Storage rack in front compartment

FURNITURE

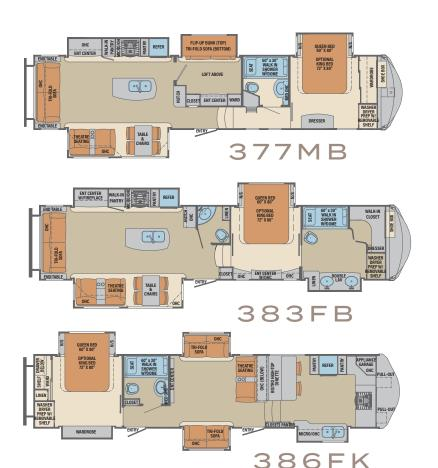
- Lazy Boy residential theater seating w/storage
- Lazy Boy 80" tri-fold sofa (per model)
- Cherry hardwood entertainment and end table tops
- Residential high end dining chairs with storage

BEDROOM

- Wall mounted / framed TV cabinet
- Cherry hardwood dresser top
- Pillow top mattress
- (3) French mirrored sliding closet doors
- High end bedspread / pillows

APPLIANCES

- Upgrade 8 cu ft refrigerator w/adjustable temp settings and raised panel doors
- 50" LED TV w/Sound Bar and Blu-Ray
- 10 gallon water heater w/quick recovery
- Cell phone / ipad charging station
- Washer / drver prep
- Full system water purifier
- 30" residential convection oven microwave
- 15,000 BTU high output Coleman Serenity A/C
- 35,000 BTU furnace





KITCHEN

- Recessed solid surface sink covers
- Residential under counter storage
- Recessed solid surface range cover
- Residential glass backsplash
- Additional lighting above sink area
- Large double bowl stainless steel sink
- Single lever faucet w/pull out sprayer
- onigio lever radoct w/ pair out of
- Movable island (320)
- Trash can with dedicated storage (some models)

BATHROOM

- 60" x 30" one piece fiberglass shower w/seat & built in shelves for toiletries
- Solid surface counter top
- 3 speed power vent
- Porcelain toilet
- Towel rack built into door

OPTIONS

- 13,5 Coleman Serenity bedroom A/C -(std 386)
- Trail air rota flex pin box
- Electric fireplace
- 3 slide toppers (298, 320, 340, 366, 383, 386)
- 4 slide toppers (374,377, 378, 381,384)
- 5 slide toppers (389)
- 6 POINT HYDRAULIC LEVEL UP
- Stackable washer / dryer
- Dual pane windows
- Keyless entry door lock
- MCD UV reflective day shades
- 32" bedroom LED TV w/Sounds Bar
- 32" bunkroom LED TV (377, 378)
- Bedroom Maxx Fan w/Rain HOOD
- Kitchen Maxx Fan w/Rain HOOD (available most models, Std 386FK)

- 20cu ft residential refrigerator w/Inverter
- 18 cu ft das electric refriderator
- King bed
- Serta destination series mattress
- Bike rack (n/a w/rear cap)
- Fiberglass rear cap (n/a w/bike rack)
- Generator prep
- 5/5 generator install (includes gen prep)
- Wood-look floor
- Tile-look floor 2 Lazy Boy brand recliners (n/a 298, 366)
- Wireless back up camera
- Metal wrapped awning
- Goodyear H rated tires w/upgraded rims
- 200 Watt Solar Panel (installed) w/2-6V Batteries
- Dyson Air Purification System
- Pass Thru Slide Tray

Voyager package includes: Frameless
 Windows, Full System Water Purifier, 50" LED TV,
 Sound Bar, Quick Battery Disconnect, Ext AM/FM/
 IPOD/CD w/2 Speakers, Cherry Hardwood Slide
 Out Fascia, 2 Tone Alum Wheels, 1 Piece Fiberglass
 Shower, 12 Volt Heat Pads on Tanks, LED Awning
 Lights, Mor/ryde Step Above Entry Steps, Mor/ryde
 CRE/3000 Suspension, Syphon 360 Vent Caps, MCD
 Night Roller Shades, Friction Hinge Full Length
 Window Main Entry Door, Go Power Solar Prep,
 MyRV System

(°)(°)

- 1492 Package includes:

QUEEN BED 60" X 80"

OPTIONAL KING BED 72" X 80"

(366R,378MB,383FB,386FK,389FL Floorplans ONLY) Zero carpet interior, Serta memory foam mattress, upgrade stone backsplash, Bose premium soundbar, shiplap island, induction cooktop, wine fridge, tankless water heater, power theater seats, MorRyde hitch, bike hitch, MorRyde equalizers, dishwasher, waste management, 1492 slide fascia, Wifi booster, power cord reel, live edge dinette table, residential dinette chairs (2), outside TV/bracket, drop frame floorplan (n/a386,389), two tone painted front cap, backlit ceiling pad, fiberglass rear cap(n/a389), 1492 graphics pkg, 1492 pillow

2018 COLUMBUS 5TH WHEELS BY PALOMINO

	CMF298RL	CMF320RS	CMF340RK	CMF366RL	CMF374BH	CMF377MB	CMF378MB	CMF383FB	CMF384RD	CMF386FK	CMF389FL
HITCH WEIGHT	2309	2422	2138	1913	2884	2378	2251	2632	2490	2619	2751
UVW Unloaded Vehicle Weight	11859	11636	11566	12196	14173	13006	13826	13164	12617	12846	13593
GVWR Gross Vehicle Weight Rati	ng 14859	14636	14566	15196	16884	16006	16251	16164	15617	15846	16593
CCC Cargo Carrying Capacity	3000	3000	3000	3000	2711	3000	2425	3000	3000	3000	3000
OVERALL LENGTH	36′ 3″	37′ 7″	37' 2"	39' 6"	42′ 1″	42′1″	42′ 1″	42′1″	42′1″	42′1″	42′1″
EXT. HEIGTH (w/o 2nd A	C) 12'4"	12'4"	12'4"	12'4"	12'4"	12'4"	12'4"	12'4"	12'4"	12'4"	12'4"
EXT. WIDTH	101"	101"	101"	101"	101"	101"	101"	101"	101"	101"	101"
FRESH WATER (gal.)	75gal	75gal	75gal	75gal	75gal	75gal	75gal	75gal	75gal	75gal	75gal
GREY WATER (gal.)	71gal	78gal	78gal	71gal	71gal	71gal	71gal	78gal	78gal	89gal	75gal
BLACK WATER (gal.)	39gal	39gal	39gal	39gal	78gal	39gal	39gal	78gal	78gal	39gal	39gal
AWNING SIZE	16′	16′	16′	18' & 11'	16′	20'	10'6" & 20'	11' & 12'	12' & 17'	19'	20'

TOWABLES DEFINITIONS

CVWR (Gross Vehicle Weight Rating) – is the maximum permissible weight of the unit when fully loaded. It includes all weights, inclusive of all fluids, cargo, optional equipment and accessories. For safety and product performance do NOT exceed the GNVR.

GAWR (Gross Axle Weight Rating) - is the maximum permissible weight, including cargo, fluids, optional equipment and accessories that can be safely supported by a combination of all axles.

UVW (Unloaded Vehicle Weight)* - is the typical weight of the unit as manufactured at the factorry, it includes all weight at the unit's axle(s) and tongue or pin and UP Gas. The UVW does not include cargo, fresh potable water, additional optional equipment or dealer installed accessories. "Estimated Average based on standard build optional equipment."


CCC (Cargo Carrying Capacity)** - is the amount of weight available for fresh potable water, cargo, additional optional equipment and accessories. CCCis equal to GVWR minus UVW. Available CCC should accommodate fresh potable water (8.3 lbs per gallon). Before filling the fresh water tank, empty the black and gray tanks to provide for more cargo capacity. **Estimated average based on standard build optional equipment

Each Forest River RV is weighed at the manufacturing facility prior to shipping. A label identifying the unloaded vehicle weight of the actual unit and the cargo carrying capacity is applied to every Forest River RV prior to leaving our facilities. The load capacity of your unit is designated by weight, not by volume, so you cannot necessarily use all available space when loading your unit.



20,000 square feet of quality assurance. The bare essentials for a premium product. This state-of-the-art facility gives immediate daily feedback to production for the quality assurance in every unit built.











Learn More

Scan this barcode using
a QR Reader on your
smart phone to learn
more about Forest River.





Owner "Digital Kit" App

Now you can have your Owner's Manual with you wherever you are. Download our FREE App from the App Store or Google Play and you'll have the information right at your fingertips.

All information contained in this brochure is believed to be accurate at the time of publication. However, during the model year, it may be necessary to make revisions and Forest River, Inc., reserves the right to make all such changes without notice, including prices, colors, materials, equipment and specifications as well as the addition of new models and the discontinuance of models shown in this brochure. Therefore, please consult with your Forest River, Inc., dealer and confirm the existence of any materials, design or specifications that are material to your purchase decision. @2017 Palomino RV.

A division of Forest River, Inc., Berkshire Hathaway Company, 10/17 Columbus

CUSTOMER SATISFACTION



www.ForestRiverBuyLocal.com