





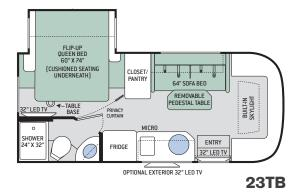
# **GEMINI**®

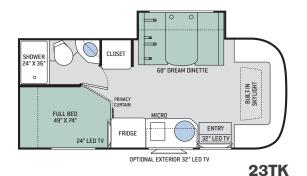
R.U.V. BY THOR MOTOR COACH

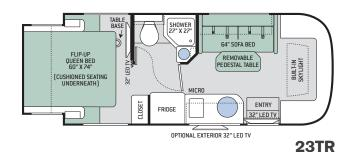
If you're on the hunt for the best compact motorhome, you will fall in love with the Gemini.

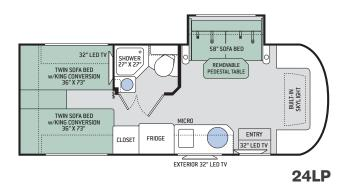
# Floor Plans

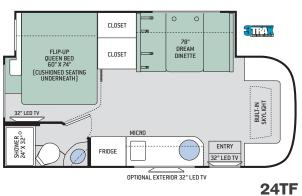














# Specifications

	23TB	23TK	23TR	24LP	24TF	24TX
Chassis	Ford Transit	Ford Transit	Ford Transit	Mercedes-Benz Sprinter	Mercedes-Benz Sprinter	Mercedes-Benz Sprinter
Gross Vehicle (GVWR)	10,360	10,360	10,360	11,030	11,030	11,030
Gross Combined (GCWR)	13,500	13,500	13,500	15,250	15,250	15,250
Wheel Base	156"	156"	156"	170"	170"	170.3"
Exterior Length (w/o ladder)	23'-6"	23'-6"	23'-6"	26'-0"	25'-O"	24'-11"
Exterior Height (w/ AC)	10'-5"	10'-5"	10'-5"	10'-9"	10'-9"	10'-9"
Exterior Width (w/o mirrors)	90"	90"	90"	90"	90"	90"
Interior Height (living area)	80"	80"	80"	80"	80"	80"
Awning Size	14'	14'	14'	16'-6"	15'-6"	15'-6"
Fuel (gal)	25	25	25	26.4	26.4	26.4
LPG (lbs)	68	68	68	68	68	68
Fresh/Waste/Gray Water (gal)	31 / 19.5 / 37	30 / 28.5 / 19.5 & 18	31 / 28.5 / 19.5 & 18	30 / 25 / 27	30 / 24.5 / 38	30 / 25 / 27
Water Heater (gal)	Instant Tankless	Instant Tankless	Instant Tankless	Instant Tankless	Instant Tankless	Instant Tankless
Furnace (BTUs)	19,000	19,000	19,000	19,000	19,000	19,000
Exterior Storage Capacity (cu. ft.)	16.2	29	25.3	50.6	50	50.6

# **Interior Decor**

# PILLOW VALANCE INSERT LEATHERETTE SOFA BEDSPREAD BED ACCENT

CITRUS SPLASH



COOL JAZZ



BEECHWOOD CABINETRY



GLAZED PECAN CABINETRY

# **Exterior Graphics**



JET STREAM PARTIAL-PAINT



WAVE RUNNER PARTIAL-PAINT



Thinking about buying a new coach? Have a question about one of our motorhomes? Trying to find a dealer near you?

Our Coach Link support team is here to help you in your purchase of a new motorhome! This dynamic team focuses directly on helping you find the answers you need to help get you behind the wheel of one of our great new motorhomes. Call: 800.860.5658 or visit us online: thormotorcoach.com

## Features

### **CONSTRUCTION & EXTERIOR**

- Ford® Transit Chassis with 3.2L I-5 Power Stroke® Turbo Diesel. 185HP & 350 lb.-ft. Torque (23TB, 23TK & 23TR)
- Mercedes-Benz® Sprinter Chassis with 3.0L V6. 188HP & 325 lb.-ft. Torque (24LP. 24TF & 24TX)
- Premium One-Piece TPO Roof
- One-Piece Fiberglass Front Cap with Integrated Wing Walls
- Fiberglass Upper & Lower Rear Caps
- Exterior Courtesy Lights Over Cab Doors
- Built-In Skylight with Electric Shade
- Partial-Paint on HD-MAX® Exterior with Graphics Package
- Electric Stabilizing System (24TF)
- Lighted Rotocast Storage Compartments
- Flush Mount Compartment Doors
- Power Patio Awning with Integrated LED Lighting
- Slideout Room Topper Awning(s)
- Electric Entry Step (24LP, 24TF & 24TX)
- Exterior Grab Handle
- Roof Ladder (23TB, 23TK, 24LP & 24TF)
- Frameless Windows
- 5,000-lb. Trailer Hitch with 7-Pin Round Connector

### **AUTOMOTIVE & COCKPIT**

- AM/FM Dash Radio with SYNC®, Navigation, 6.5" Color Multi-Function Display, Media Hub HD & SiriusXM® Capability (23TB, 23TK & 23TR)
- AM/FM Dash Radio with CD Player & Navigation (24LP, 24TF & 24TX)
- Rear View Mirror w/Back-Up Monitor (23TB, 23TK & 23TR)
- Back-Up Monitor (24LP, 24TF & 24TX)
- Deluxe Heated/Remote Exterior Mirrors
- Lane-Keeping System (23TB, 23TK & 23TR)
- · Leatherette Captain's Chairs Passenger Chair Swivels (23TB, 23TK & 23TR)
- Leatherette Swivel Driver/Passenger Captain's Chairs (24LP, 24TF & 24TX)
- Emergency Engine Start Switch (23TB, 23TK & 23TR)
- Cruise Control
- Tilt Leather Steering Wheel with Audio Buttons to Control Dash Radio

IMPORTANT-PLEASE READ: This brochure reflects product design, fabrication, material, components and specifications at the date of printing, which date is disclosed below. Please visit us online at ThorMotorCoach.com or consult with your selling dealership for the latest in standards, options, specification and technical information. Photographs in the brochure may depict optional equipment or may only be available in certain floor plans. Components, appliances and the chassis may have been manufactured in a calendar year before the vehicle's designated model year. All capacities are approximate. The actual length of the vehicle may differ from that indicated in the brochure due to variances in the manufacturing processes and/or installed components. All dry weights are based on standard model features and do not include optional features or equipment. Component part and appliance manufacturers issue limited warranties covering portions of the vehicle not covered under the limited warranty we issue. Copyright Thor Motor Coach, Inc. © OH 09/18/17

- Windshield Privacy Curtain
- Power Windows and Door Locks
- Keyless Entry System
- Stainless Steel Wheel Liners (23TB, 23TK & 23TR)
- Aluminum Alloy Rims (24LP, 24TF & 24TX)

### INTERIOR

- Rubber Tread Entry Steps with Lighted Step Well
- · Residential Vinyl Flooring Throughout
- 80" Interior Ceiling Height
- LED Lighting
- Ceiling Ducted Air Conditioning System
- Leatherette Jack-Knife Sofa & Removable Pedestal Table (23TB, 23TR & 24TX)
- Leatherette Tri-Fold Sofa & Removable Pedestal Table (24LP)
- Leatherette Dream Dinette® Booth (23TK & 24TF)
- Pressed Laminate Countertops
- Euro-Style Cabinet Doors w/Soft Close Hidden Hinges & Nickel Finish Hardware
- Full Extension Metal Ball-Bearing Drawer Guides
- Window Privacy Roller Shades

### **KITCHEN**

- 5.5 cu. ft. 3-Way (LP/120-volt /12-volt) Refrigerator with Stainless Steel Door Inserts
- Single Burner Electric Induction Cooktop
- Protective Cover & Task Lighting Above Cooktop
- Convection Microwave Oven Below Cooktop
- Large Undermount Stainless Steel Single Bowl Sink w/Cover & Single Handle Kitchen Faucet w/Pull-Down Sprayer
- Kitchen Waste Basket

### KITCHEN OPTION

12-volt Attic Fan with Cover

### **BEDROOM & BATHROOM**

- Flip-Up Queen Size Bed with Reversible Mattress & Cushioned Seating Underneath (23TB, 23TR, 24TF & 24TX)
- Full Size Bed (23TK)
- Two (2) Twin Sofa Beds with Upholstered Covers & King Conversion (24LP)
- Pedestal Table Base in Bedroom (23TB, 23TR & 24TX)
- Designer Headboard, Bedspread & Pillow Shams
- Pleated Privacy Door in Bedroom (23TR, 24LP & 24TX)

YOUR LOCAL THOR MOTOR COACH DEALER



RVIA Go RVing



- Privacy Curtain in Bedroom (23TB, 23TK & 24TF)
- Shower with Deluxe Curtain & Curved Rod
- Foot Flush Toilet
- Stainless Steel Bathroom Sink
- Power Vent in Bathroom

### **BEDROOM & BATHROOM OPTION**

12-volt Attic Fan with Cover in Bedroom (23TB, 23TK, 24LP & 24TF)

### **ENTERTAINMENT**

- 32" LED TV in Living Area
- 32" LED TV in Bedroom (23TB, 23TR, 24LP, 24TF & 24TX)
- 28" LED TV in Bedroom (23TK)
- Exterior 32" LED TV on Manual Swivel
- Cable TV Readv
- Digital TV Antenna
- Bluetooth® Coach Radio System w/DVD Player, HDMI Ready, App Control & Exterior Speakers
- Power Charging Center for Electronics

### **ELECTRICAL & PLUMBING**

- Onan® RV QG 3600 LP Generator
- 30-amp Detachable Shoreline Power Cord
- Automatic Shoreline-to-Generator Transfer Switch
- Battery Disconnect Switch
- Second Auxiliary House Battery
- 13,500 BTU Low-Profile Air Conditioner
- Exterior LP Connection
- Pre-wired for Solar Charging
- Instant Tankless Water Heater
- Holding Tanks with Heat Pads
- Outside Shower
- Systems Control Center

### **ELECTRICAL & PLUMBING OPTIONS**

- Onan® RV QD 3200 Diesel Generator (24LP, 24TF & 24TX)
- 13,500 BTU Low-Profile Air Conditioner with Heat Pump IPO Standard Air Conditioner





Made to fit.

thormotorcoach.com/gemini







