















Our Wings Get You There

Family fun happens when you spread your wings. Thanks to Jayco's amenity-packed floorplans, rock-solid construction and two full camping seasons of warranty coverage, you can. Greater peace of mind and added comfort mean better memories and lasting bonds. So go ahead. Hit the road—and let the good times fly.

Generations of Family Fun



Jay Flight SLX (single-axle): Page 4

16' 6" to 21' 8" in length



Jay Flight SLX (double-axle): Page 4

25' 6" to 36' 2" in length



Jay Flight: Page 8

33' 9" to 37' 8" in length

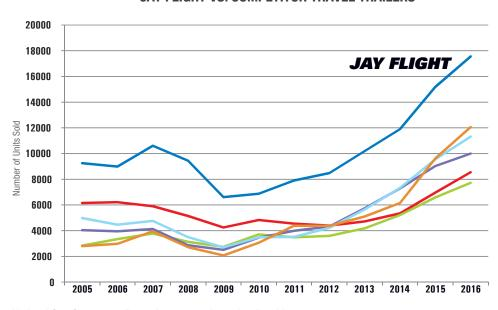




DISCOVER AMERICA'S NO. 1 SELLING TRAVEL TRAILER

If it's not done well, it's not worth doing. That was Jayco founder Lloyd Bontrager's philosophy. He thought that his family deserved a better RV—and that yours does, too. One that's sturdy, carefully designed and built to last. Nearly 50 years later, his legacy lives on—in the Jay Flight.

JAY FLIGHT VS. COMPETITOR TRAVEL TRAILERS



National Stat Surveys — December year-end travel trailer shipments







WHY WE CAN OFFER THE INDUSTRY'S LONGEST WARRANTY

From concept to completion, we pay the closest attention to the little things that make our RVs stronger, more durable and more reliable than the competition. It's the reason that, with the support from our select partners, we have you covered for 730 days. That's two full camping seasons. So go explore. We have the warranty that will follow you anywhere.























JAY FLIGHT SLX FLOORPLANS (7-F00T)



JAY FLIGHT SLX | 145RB Ext. Lgth: 16' 6" Ext. Ht: 107" Unloaded Wt. (lbs): 2,410 Sleeps: 2-3



JAY FLIGHT SLX | 154BH Ext. Lgth: 17' 10" Ext. Ht: 108" Unloaded Wt. (lbs): 2,585 Sleeps: 3-4



JAY FLIGHT SLX | 174BH Ext. Lgth: 21' 6" Ext. Ht: 108" Unloaded Wt. (lbs): 2,960 Sleeps: 5



JAY FLIGHT SLX | 175RD Ext. Lgth: 20' 7" Ext. Ht: 108" Unloaded Wt. (lbs): 2,885 Sleeps: 3-4



JAY FLIGHT SLX | 195RB Ext. Lgth: 21' 8" Ext. Ht: 107" Unloaded Wt. (lbs): 2,890 Sleeps: 3

JAY FLIGHT SLX STANDARDS AND OPTIONS (7-F00T)

STANDARD EXTERIOR EQUIPMENT 3-inch cambered steel box tube frame

Fully integrated A-frame

Magnum Truss™ Roof System with seamless DiFlex II material

Entrance doors and baggage doors all Keyed-Alike™

Galvanized steel, impact-resistant wheel wells

Spare tire with cover

Front window with integrated rock guard

20-pound propane bottle

20-gallon fresh water tank (145RB, 154BH)

30-gallon fresh water tank (174BH, 175RD, 195RB)

30-amp service

STANDARD INTERIOR EQUIPMENT

8.000-BTU wall-mounted A/C

Wardrobe/pantry storage

Chocolate Maple cabinet doors

Acrylic sink

Brushed nickel faucets

2-burner range

3-cubic-foot refrigerator with temperature controls

Microwave oven

Premium multimedia sound system with Bluetooth® connectivity

Digital TV antenna

Marine toilet with foot flush

Wood-trimmed mirror in bathroom

300-pound-rated bunk beds with 4-inch thick mats

POPULAR OPTIONS

13,500-BTU roof-mounted A/C Bedspread with shams (195RB)

CUSTOMER VALUE PACKAGE (mandatory)

Goodyear® tires (made in the USA)

6-gallon gas water heater

Bath skylight

Front diamond plate

Pleated window shades

Power awning with LED light and integrated

speakers

Range hood

Stabilizer jacks with sand pads (2)

Water heater bypass

BAJA EDITION PACKAGE

30-pound LP bottle

Flipped axle

Goodyear off-road tires

Enclosed underbelly

Double step

Stabilizer jacks (4)


Black diamond plate sidewall skirt

JAY FLIGHT SLX INTERIOR DÉCOR (8-FOOT-WIDE MODELS ONLY)

HAVANA



SMOKE



JAY FLIGHT SLX FLOORPLANS (8-F00T)



JAY FLIGHT SLX | 2120BW

Ext. Lgth: **25' 6"** Ext. Ht: **127"** Unloaded Wt. (lbs): **4,055** Sleeps: **4**



JAY FLIGHT SLX | 264BHW

Ext. Lgth: **29' 3"** Ext. Ht: **126"**Unloaded Wt. (lbs): **4,545** Sleeps: **8-10**



JAY FLIGHT SLX | 232RBW

Ext. Lgth: 27' 2" Ext. Ht: 126" Unloaded Wt. (lbs): 4,380 Sleeps: 4-6



JAY FLIGHT SLX | 267BHSW OPTIONS: A, B

Ext. Lgth: **30' 2"** Ext. Ht: **133"** Unloaded Wt. (lbs): **5,515** Sleeps: **6-8**



JAY FLIGHT SLX | 242BHSW

Ext. Lgth: **29' 2"** Ext. Ht: **133"** Unloaded Wt. (lbs): **5,335** Sleeps: **7-8**



JAY FLIGHT SLX | 285RLSW

Ext. Lgth: **32' 5"** Ext. Ht: **137"** Unloaded Wt. (lbs): **6,170** Sleeps: **4-6**



JAY FLIGHT SLX | 245RLSW OPTION A

Ext. Lgth: 28' 2" Ext. Ht: 133" Unloaded Wt. (lbs): 5,110 Sleeps: 4-6



JAY FLIGHT SLX | 287BHSW

Ext. Lgth: 33' 5" Ext. Ht: 133"
Unloaded Wt. (lbs): 6.115 Sleeps: 8-10



JAY FLIGHT SLX | 248RBSW

Ext. Lgth: **28' 8"** Ext. Ht: **133"** Unloaded Wt. (lbs): **5,065** Sleeps: **4-6**



JAY FLIGHT SLX | 2940BSW OPTION A

Ext. Lgth: **35' 5"** Ext. Ht: **135"**Unloaded Wt. (lbs): **6,455** Sleeps: **8-10**

JAY FLIGHT SLX | 324BDSW OPTION A

Ext. Lgth: **36' 2"** Ext. Ht: **135"** Unloaded Wt. (lbs): **7,560** Sleeps: **6-10**

OPTIONS:

OPTION A



HIDE-A-BED OPTION

OPTION B



TABLE & CHAIRS OPTION

JAY FLIGHT SLX STANDARDS AND OPTIONS (8-F00T)

CUSTOMER VALUE PACKAGE (mandatory)

Front diamond plate

Goodyear tires (made in the USA)

Power awning with LED light and integrated speakers

Stabilizer jacks with sand pads

Range hood

6-gallon gas DSI water heater

Water heater bypass

Pleated window shades

Bathroom skylight

ROCKY MOUNTAIN EDITION

Power tongue jack

Second fresh water tank (80-gallon capacity)

Kitchen sink cover with drying rack

Pullout kitchen faucet with sprayer

Tile-look backsplash

8-cubic-foot refrigerator

6-gallon gas/electric DSI water heater

Decorative slide room lighting

AM/FM/CD/DVD player with Bluetooth and HDMI® connectivity

Master bedroom door in lieu of curtains (select models)

BAJA EDITION PACKAGAGE

Goodyear 16-inch off-road tires

Triple-tread step

Flipped axle

Solar prep

STANDARD EXTERIOR EQUIPMENT

I-Class™ cambered structural steel I-beams

Fully integrated A-frame

Power tongue jack

%-inch tongue-and-groove plywood floor decking

Magnum Truss Roof System with seamless DiFlex II material

2-sided, reflective foil insulation in flush-floor slideout floors

Entrance doors and baggage doors all Keyed-Alike Galvanized steel, impact-resistant wheel wells

Spare tire with cover

30-pound LP bottle

Hitch light

Black tank flush

Pullout camp kitchen (242BHSW, 294QBSW)

Outside shower

13,500-BTU A/C

STANDARD INTERIOR EQUIPMENT

81-inch ceiling height

Wardrobe/pantry storage

Chocolate Maple cabinet doors

Large 60/40 acrylic kitchen sink

3-burner range

6-cubic-foot Norcold® refrigerator with temperature controls

Microwave oven

Smoked-glass cabinet inserts (select models)

Premium multimedia sound system with MP3 input jacks and Bluetooth connectivity

Residential-height plywood bed platforms

Shaw® residential-grade carpet (select models)

Digital TV antenna

Cable/satellite TV hookup

Marine toilet with foot flush

Tub surround

Queen Simmons® mattress with bed struts

300-pound (single) and 600-pound (double) rated bunk beds

Privacy curtains in bunk areas

4-inch-thick bunk mats

POPULAR OPTIONS

Enclosed underbelly

Thermal Package: insulated, heated and enclosed underbelly and 2-sided foil insulation in main roof

and slideout doors
Aluminum rims

50-amp service (285RLSW, 287BHSW, 294QBSW, 324BDSW)

Cargo accessory receiver

Chil N' Stor (245RLSW)

Bumper-mount outside grill

Sani-Con® holding tank evacuation system Roof ladder

Freestanding dinette (245RLSW, 285RLSW)

Hide-a-bed sofa with floor LED lighting (select models) Bedspread with shams

LED TV 29-inch to 32-inch sized by model

7

JAY FLIGHT FLOORPLANS



JAY FLIGHT 29BHDB OPTION A

Ext. Lgth: 34' 2" Ext. Ht: 133" Unloaded Wt. (lbs): 6,800 Sleeps: 8-10



JAY FLIGHT 31QBDS OPTION A

Ext. Lqth: 35' 10" Ext. Ht: 134" Unloaded Wt. (lbs): 7,625 Sleeps: 8-10



JAY FLIGHT | 34RSBS OPTIONS: B, C, D, E

Ext. Lgth: 37' 6" Ext. Ht: 134" Unloaded Wt. (lbs): 8,765 Sleeps: 3-6



JAY FLIGHT 29RKS OPTIONS: A, B, C

Ext. Lgth: 33' 9" Ext. Ht: 134" Unloaded Wt. (lbs): 6,770 Sleeps: 3-6



JAY FLIGHT 32TSBH OPTION A

Ext. Lgth: 36' 2" Ext. Ht: 134" Unloaded Wt. (lbs): 8,515 Sleeps: 9-11



JAY FLIGHT | 38BHDS OPTIONS: A, D, F, G, H

Ext. Lgth: TBD Ext. Ht: TBD Unloaded Wt. (lbs): TBD Sleeps: 8-10



JAY FLIGHT | 29RLDS | OPTIONS: A, C

Ext. Lgth: TBD Ext. Ht: TBD Unloaded Wt. (lbs): TBD Sleeps: 2-4



JAY FLIGHT 33RBTS OPTIONS: A, B

Ext. Lgth: 37' 8" Ext. Ht: 134" Unloaded Wt. (lbs): 8,600 Sleeps: 7-9



JAY FLIGHT 38FDDS OPTIONS: A, D, F

Ext. Lgth: TBD Ext. Ht: TBD Unloaded Wt. (lbs): TBD Sleeps: 6-8

JAY FLIGHT SPECS

MODELS	DIMENSIONS				WEIGHT (LBS.)				TANKS (GALS.)		
FLOORPLAN	EXTERIOR TRAVEL LENGTH	EXTERIOR WIDTH	EXTERIOR HEIGHT (WITH A/C)	INTERIOR HEIGHT	UNLOADED VEHICLE WEIGHT	DRY HITCH WEIGHT	GROSS VEHICLE WEIGHT RATING	CARGO CARRYING CAPACITY	FRESH WATER CAPACITY (INCLUDES WATER HEATER)	GREY WASTE WATER CAPACITY	BLACK WASTE WATER CAPACITY
29BHDB	34' 2"	96"	133"	81"	6,800	780	9,250	2,450	86	78*	78*
29RKS	33' 9"	96"	134"	81"	6,770	800	9,500	2,730	86	78*	39
29RLDS	TBD	96"	TBD	81"	TBD	TBD	TBD	TBD	86	39	39
31QBDS	35' 10"	96"	134"	81"	7,625	900	10,250	2,625	86	41*	39
32TSBH	36' 2"	96"	134"	81"	8,515	745	10,950	2,435	86	41*	39
33RBTS	37' 8"	96"	134"	81"	8,600	875	10,950	2,350	86	71.5*	39
34RSBS	37' 6"	96"	134"	81"	8,765	1,260	11,250	2,485	86	78*	39
38BHDS	TBD	96"	TBD	81"	TBD	TBD	TBD	TBD	90	39	39
38FDDS	TBD	96"	TBD	81"	TBD	TBD	TBD	TBD	90	39	39

*Split tanks

Unloaded Vehicle Weight (UVW): Sometimes referred to as "Dry Weight," UVW means the typical weight of this trailer as built at the factory. The UVW, as used in product literature and other promotional materials, does not include cargo, fresh water, propane, options or dealer-installed accessories.

Gross Vehicle Weight Rating (GVWR): GVWR means the maximum permissible weight of the trailer, including the UW plus personal items, all cargo, fluids, options and dealer-installed accessories. The GWR is equal to or greater than the sum of the UVW and the CCC.

Cargo Carrying Capacity (CCC): CCC means the maximum weight of personal items, food, fresh water, propane, tools, other cargo and dealer-installed accessories that can be carried by the trailer. CCC is equal to or less than GVWR minus UVW. The addition of options will decrease the CCC.

Hitch Weight (HW): The hitch weight, as used in product literature and other promotional materials, does not include cargo, fresh water, propane gas, options or dealer-installed accessories. The addition of these types of items will either add to or subtract from the stated hitch weight.

It is important for your safety and enjoyment that your tow vehicle be adequately sized and equipped to tow and handle the GWR of the RV you select. Review weights and rating of your tow vehicle and consult a competent advisor for questions or advice. Whether you are new to RVing or a veteran, get a feel for the performance of your tow vehicle before heading out on the roadways. When you tow an RV, you must drive differently than when you drive a single vehicle. Practice hooking up, driving, backing up and braking in a safe environment or seek out professional instruction. Jayoo affises a weight label to each RV which lists weight information for that vehicle. See specifications chart above.

OPTIONS:







OPTION B

PATIO DOOR OFFICE

OPTION C





OPTION E



OPTION F

OPTION G



OPTION H



FLOORPLAN LEGEND:



MICRO MICROWAVE
OHC OVERHEAD CABINETS

FRIDGE REFRIGERATOR
WARD WARDROBE

8

CUSTOMER VALUE PACKAGE (mandatory)

13.500-BTU roof-mounted A/C

30-pound propane bottles (2) with cover

6-gallon gas/electric DSI water heater

(10-gallon in 38BHDS, 38FDDS)

Bathroom power fan

Bathroom skylight

Cable/satellite TV hookup

Digital TV antenna

Goodyear® tires (made in the USA)

Outside shower

Power tongue jack

Spare tire with cover

Tub surround

Water heater bypass

ELITE PACKAGE (mandatory)

Black tank flush

Porcelain foot flush toilet

Second fresh water tank (80-gallon total capacity)

Large main entry door grab handle

8-cubic-foot refrigerator with stainless front (18-cubic-foot residential refrigerator in 38BHDS, 38FDDS)

Large 50/50 kitchen sink with pullout faucet

Kitchen sink cover and drying rack

Stainless microwave oven

Stainless oven

Chocolate Maple cabinet doors

AM/FM/CD/DVD player with MP3 input and Bluetooth® and HDMI® connectivity

Solar prep

Dual USB and 12V charging port

STANDARD EXTERIOR EQUIPMENT

I-Class™ cambered structural steel I-beams

Fully integrated A-frame

%-inch tongue-and-groove plywood floor decking

Magnum Truss™ Roof System with seamless DiFlex II material

2-sided, reflective foil insulation in flush-floor slideout floors

Large exterior downspouts

72-inch x 30-inch main entrance door

Entrance doors and baggage doors all Keyed-AlikeTM
Radial tires with galvanized steel, impact-resistant

wheel wells

30-amp service

Power awning with LED light and integrated speakers Outside kitchen (standard on 29BHDB, 32TSBH, 33RBTS; optional on 31QBDS)

Utility lighting system

Front diamond plate

Stabilizer jacks with sand pads (4)

STANDARD INTERIOR EQUIPMENT

81-inch ceiling height

Wardrobe/pantry storage

Coat hook by entry door (select models)

3-burner range with 9,000-BTU SuperBurner™ and piezo igniter

Range hood

Decorative dinette and slideout room lighting

(SuperSlide models)

Brushed nickel faucets

Vented kitchen window

Hidden-switch command/charging center

Backup/security camera prep

J-Steel™ jackknife sofa

Sofa with folding bunk (33RBTS)

DiamondFlor® vinyl flooring

Shaw® residential-grade carpet (select models)

Vented windows in slideout room end walls

(SuperSlide models)

Pleated window shades

Glass shower door (select models)

Shower curtain with curved shower track (select models)

Queen Simmons® mattress

Residential-height plywood bed platforms

Main bed struts

300-pound-rated bunk beds (select models)

600-pound-rated bunk beds (double bunks)

Privacy curtains in bunk areas (select models)

Vented bunk windows (select models)

4-inch-thick bunk mats (select models)

Wooden bedroom doors (select models)

Smoked-glass cabinet inserts

LED accent lighting in kitchen

Up/down-style dinette table (main booth dinette only)
Bedspread with shams

OPTIONS

Customer Value Package with 15,000-BTU A/C

Thermal Package: insulated, heated and enclosed underbelly and 2-sided reflective foil insulation in main roof and slideout floors

28-inch LED TV (model-specific)

32-inch LED TV (model-specific)

39-inch LED TV (model-specific)

48-inch TV (mandatory in 34RSBS)

Second A/C in bedroom (select models)

50-amp service with second A/C prep (select models) (std. in 34RSBS)

Aluminum rims

Bumper-mount outside grill

Cargo accessory receiver

Electric auto-leveling system

Electric stabilizer jacks (4)

Fiberglass sidewalls with frameless windows

Fireplace (29RLDS, 33RBTS, 38BHDS)

Freestanding table with 4 chairs (select models)

(std. in 29RLDS)

Front quad bunk (38BHDS)
Front queen bed (38BHDS)

Hide-a-bed with LED floor lighting (select models)

King bed (34RSBS, 38BHDS, 38FDDS)

Outside kitchen (31QBDS)

Patio door (29RKS, 29RLDS, 34RSBS)

(std. on 38BHDS, 38FDDS)

Rear sofa with folding bunk (33RBTS)

Roof ladder

Kitchen skylight with shade

Multifunctional digital remote

Sani-Con® holding tank evacuation system

Carpet in living area (34RSBS, 38FDDS)

Carpet in rear bedroom (32TSBH)

JAY FLIGHT INTERIOR DÉCOR

SADDLE



TUMBLEWEED



DUNE



CANYON



ELITE PACKAGE (MANDATORY)

- Black tank flush
- Second fresh water tank (80-gallon total capacity)
- Large main entry door grab handle*
- 8-cubic-foot refrigerator with stainless front (18-cubic-foot residential refrigerator in 38BHDS and 38FDDS)
- Large 50/50 kitchen sink with pullout faucet
- Upgraded kitchen sink with cover and drying rack*

- Porcelain foot flush toilet*
- Stainless microwave oven
- Stainless oven
- Chocolate Maple cabinet doors*
- AM/FM/CD/DVD player with MP3 input and Bluetooth® and HDMI® connectivity*
- Solar prep
- Dual USB/12V charging port*

^{*}Pictured below and right



MAIN INTERIOR KEY

- 1. Interior LED lighting
- 2. Decorative lighting above dinette and on slideout wall
- 3. 8-cubic-foot refrigerator

- 4. Shaw® residential carpet
- 5. DiamondFlor® vinyl flooring
- 6. Directional and closeable A/C vents









POPULAR OPTIONS

LARGE MAIN ENTRY DOOR GRAB HANDLE




THERMAL PACKAGE: INSULATED, HEATED AND ENCLOSED UNDERBELLY AND REFLECTIVE FOIL INSULATION IN MAIN ROOF AND SLIDEOUT FLOORS





STANDARD FEATURES













THE JAYCO DIFFERENCE

- 1. Hand-tucked and glued fiberglass insulation increases the insulation value near the 2-inch x 2-inch wooden studs; competitors use a blanket-insulation technique
- An optional fiberglass package offers a smooth, sleek look; front walls are vacuumbonded for added durability, while the sidewalls and rear walls are pinch rolled, for an affordable combination

3. Magnum TrussTM Roof System withstands 4,500 pounds—50 percent more than other roofs; by using ³/₈-inch plywood decking screwed down at every seam, we offer higher durability than competitors' stapled construction; a one-piece, sidewall-wrapped DiFlex II material provides the ultimate in leak protection





- 4. **Durable floors** feature 5/8-inch tongue-and-groove plywood (n/a on 7-foot Jay Flight SLX) on 2-inch x 3-inch wooden joists, wrapped with a protective moisture barrier to keep the elements at bay
- **5. Galvanized steel wheel wells**, not found on competing models, reduce heat loss and prevent damage in case of road debris
- Integrated A-frame with I-beams forged as one, not welded; adds more strength and durability to the frame foundation and prevents the hitch from buckling
- 7. Dual-sided reflective foil insulation, rated at R-15, available in slideout floors and main roof



Generations of family fun.

Meet your Jayco Dealer

We work hard—so you can play hard. From finding the perfect Jayco for your family to providing flexible financing options and full-service support, we're here to help.

Travel with Confidence



At Jayco, we build our RVs to handle every adventure, then back them with our industry-leading 2-year limited warranty. We, with support from our select partners, have you covered for **2 camping seasons**. That's **730 days**. You won't find a better warranty in the business, because the only strings we attach are those that deliver the ultimate in reliability. That's the Jayco difference. So go explore. We have the warranty that will follow you anywhere. For a copy of our 2-year limited warranty with complete terms and conditions, please contact your local Jayco dealer.





Featuring Durawall® Technology—ENGINEERED to help you tow with confidence

CCO advantage

Jayco's long-term commitment to generations of family fun

After six years of increased efforts to eliminate waste, conserve energy and increase recycling, we've come a long way in building RVs that are not only better for your family—but also better for the planet.

Learn more at Jayco.com/EcoAdvantage

Follow Jayco







