



Class C Motorhomes | 2018





# **Our Wings Get You There**

Family fun happens when you spread your wings. Thanks to Jayco's amenity-packed floorplans, rock-solid construction and two full camping seasons, or 24,000 miles, of warranty coverage, you can. Greater peace of mind and added comfort mean better memories and lasting bonds. So go ahead. Hit the road—and let the good times fly.

## **Generations of Family Fun**



## Redhawk: Page 4

Uncompromising construction and design make the reliable Redhawk one of the best values in its class



Greyhawk: Page 6

An array of standard features and an unbeatable ride make traveling in the Greyhawk comfortable and, of course, fun



The All-New Greyhawk Prestige: Page 6

The Greyhawk Prestige turns heads and adds to the adventure with its signature automotive-bonded panoramic front window



Melbourne: Page 8

Fuel-conscious and agile, able-bodied and durable—the Melbourne is built ready for adventure after adventure



## TURN THE KEY AND GO

Jayco's Class C lineup, including the all-new Greyhawk Prestige, makes it easy to get away. Whether it's a spur-of-the-moment trip or one planned for weeks, these motorhomes are ready for fun adventures and comfortable travel.

## WE CARE ABOUT GETTING THERE AS MUCH AS BEING THERE

JRide<sup>®</sup> is a powerful blend of precise handling and renowned stability. Hands down, it's the best ride. Experience JRide for yourself—visit your local dealer and take a test drive.





A REDHAWK STANDARD





### A GREYHAWK AND GREYHAWK PRESTIGE STANDARD



Greyhawk: https://www.jayco.com/products/class-c-motorhomes/2018-greyhawk/jride-plus/

Greyhawk Prestige: https://www.jayco.com/products/class-c-motorhomes/2018-greyhawk-prestige/iride-plus/



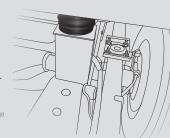
Redhawk:

#### J J+ **HELLWIG® HELPER SPRINGS**

https://www.jayco.com/products/class-c-motorhomes/2018-redhawk/jride/

Work with the chassis' existing springs to give the RV more support, improving stability under heavy loads

Available on: Redhawk, Greyhawk, Greyhawk Prestige



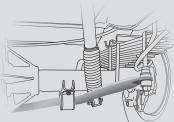
## J+

#### **RUBBER ISOLATION MOUNTS**

Positioned near the tires to absorb road shock, dampen noise and minimize vibrations

**COMPUTER-BALANCED** DRIVESHAFT

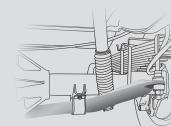
Ensures smooth and efficient power transfer to the wheels



## J J+ **STABILIZER BAR(S)**

Reduces the body roll of a vehicle during fast cornering or over road irregularities

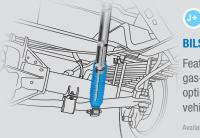
Available on: Redhawk, Greyhawk, Greyhawk Prestige



## **HEAVY-DUTY REAR STABILIZER BAR**

A larger bar and polyurethane bushings, instead of rubber, transfer power faster for extra support, more stability and easier handling

Available on: Greyhawk, Greyhawk Prestige



#### **BILSTEIN® SHOCK ABSORBERS**

Feature a unique monotube gas-pressure design, providing optimum ride quality and vehicle control



## REDHAWK

**FEATURE KEY:** 1. 750-pound overhead bunk capacity **2**. 84-inch ceiling height **3**. Jensen<sup>®</sup> 9000 infotainment system **4**. Dream Dinette<sup>™</sup> **5**. 3-burner range with 9,000-BTU SuperBurner<sup>™</sup> and piezo igniter

(1

2



1666

## **REDHAWK FLOORPLANS**



## **REDHAWK SPECS**

| MODELS    | DIMENSIONS      |                |                               |                 |            | TANKS (GALS.)                                   |                              |                               |  |
|-----------|-----------------|----------------|-------------------------------|-----------------|------------|---|------------------------------|-------------------------------|--|
| FLOORPLAN | EXTERIOR LENGTH | EXTERIOR WIDTH | EXTERIOR HEIGHT<br>(WITH A/C) | INTERIOR HEIGHT | WHEEL BASE | FRESH WATER CAPACITY<br>(INCLUDES WATER HEATER) | GREY WASTE<br>WATER CAPACITY | BLACK WASTE<br>WATER CAPACITY |  |
| 22J       | 24' 8"          | 100"           | 11' 6"                        | 84"             | 158"       | 49.5  | 40                           | 31                            |  |
| 26X1      | 29' 2"          | 100"           | 11' 6"                        | 84"             | 182"       | 53  | 41                           | 32                            |  |
| 26XD      | 28' 8"          | 100"           | 11' 6"                        | 84"             | 181"       | 53  | 41                           | 32                            |  |
| 29XK      | 32' 6"          | 100"           | 11' 6"                        | 84"             | 223"       | 49.5  | 41                           | 32                            |  |
| 31XL      | 32' 6"          | 100"           | 11' 6"                        | 84"             | 223"       | 53  | 41                           | 32                            |  |

## **REDHAWK INTERIOR DÉCOR**



CHAMBRAY



NANTUCKET

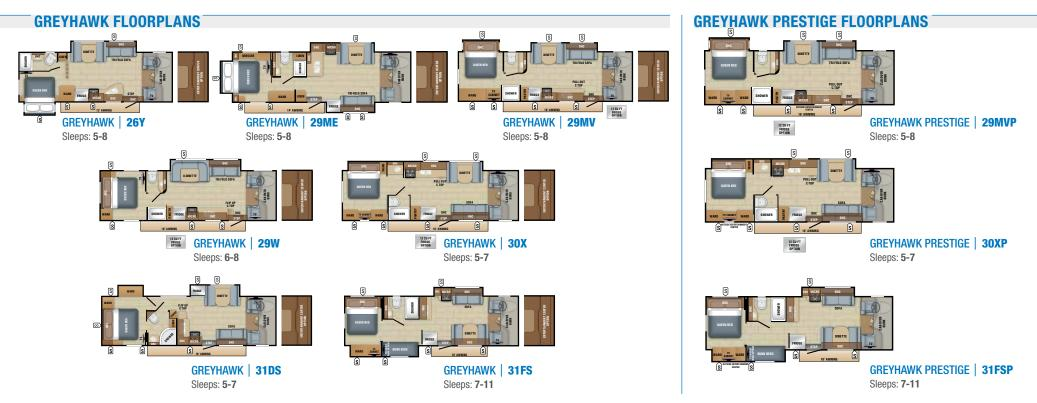






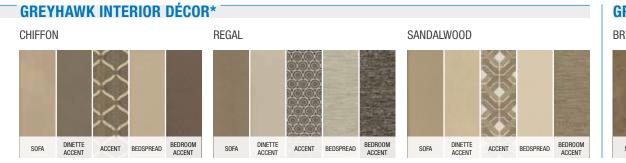
THE ALL-NEW GREYHAWK PRESTIGE

**FEATURE KEY:** 1. 82-inch x 30-inch panoramic front window 2. Jayco-exclusive Garmin<sup>®</sup> infotainment system powered by Fusion<sup>®</sup> 3. Sienna Maple cabinetry with shaker-style doors 4. Roller shades 5. Side-hinged, hidden-hinge overhead doors



### **GREYHAWK AND GREYHAWK PRESTIGE SPECS**

| MODE     | ELS       | DIMENSIONS      |                |                               |                 |            | TANKS (GALS.)                                   |                              |                               |
|----------|-----------|-----------------|----------------|-------------------------------|-----------------|------------|---|------------------------------|-------------------------------|
| MODEL    | FLOORPLAN | EXTERIOR LENGTH | EXTERIOR WIDTH | EXTERIOR HEIGHT<br>(WITH A/C) | INTERIOR HEIGHT | WHEEL BASE | FRESH WATER CAPACITY<br>(INCLUDES WATER HEATER) | GREY WASTE<br>WATER CAPACITY | BLACK WASTE<br>WATER CAPACITY |
|          | 26Y       | 28' 8"          | 100"           | 11' 6"                        | 84"             | 223"       | 53  | 41                           | 32                            |
|          | 29ME      | 32' 7"          | 100"           | 11' 6"                        | 84"             | 223"       | 53  | 41                           | 31                            |
|          | 29MV      | 32' 7"          | 100"           | 11' 6"                        | 84"             | 223"       | 53  | 41                           | 32                            |
| GREYHAWK | 29W       | 32' 6"          | 100"           | 11' 6"                        | 84"             | 223"       | 49.5  | 41                           | 32                            |
|          | 30X       | 32' 6"          | 100"           | 11' 6"                        | 84"             | 223"       | 53  | 41                           | 31                            |
|          | 31DS      | 32' 6"          | 100"           | 11' 6"                        | 84"             | 223"       | 53  | 41                           | 31                            |
|          | 31FS      | 32' 7"          | 100"           | 11' 6"                        | 84"             | 223"       | 53  | 41                           | 32                            |
| GREYHAWK | 29MVP     | 32' 6"          | 100"           | 11' 6"                        | 84"             | 223"       | 53  | 41                           | 32                            |
| PRESTIGE | 30XP      | 32' 6"          | 100"           | 11' 6"                        | 84"             | 223"       | 53  | 41                           | 31                            |
| FRESHUE  | 31FSP     | 32' 6"          | 100"           | 11' 6"                        | 84"             | 223"       | 53  | 41                           | 32                            |



## **GREYHAWK PRESTIGE INTERIOR DÉCOR\*\***



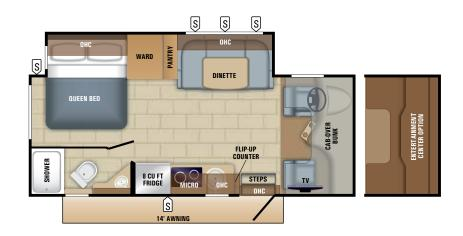




#### **MELBOURNE FLOORPLANS**



MELBOURNE 24K Sleeps: 4-6



MELBOURNE | 24L Sleeps: 5-6

## MELBOURNE SPECS

| MODELS    |                 |                | DIMENSIONS                    |                 |            |   | TANKS (GALS.)                |                               |
|-----------|-----------------|----------------|-------------------------------|-----------------|------------|---|------------------------------|-------------------------------|
| FLOORPLAN | EXTERIOR LENGTH | EXTERIOR WIDTH | EXTERIOR HEIGHT<br>(WITH A/C) | INTERIOR HEIGHT | WHEEL BASE | FRESH WATER CAPACITY<br>(INCLUDES WATER HEATER) | GREY WASTE<br>WATER CAPACITY | BLACK WASTE<br>WATER CAPACITY |
| 24K       | 25' 2"          | 94"            | 11' 5"                        | 83"             | 170"       | 49  | 32                           | 32                            |
| 24L       | 25' 2"          | 94"            | 11' 5"                        | 83"             | 170"       | 49  | 32                           | 32                            |

Gross Vehicle Weight Rating (GVWR): The maximum permissible weight of the motorhome, including the Unloaded Vehicle Weight (UVW) plus passengers, personal items, all cargo, fluids, options and dealer-installed accessories. The GWWR is equal to or greater than the sum of the UVW and the Cargo Carrying Capacity.


Gross Combined Weight Rating (GCWR): The maximum allowable combined weight of the motorhome used as a tow vehicle and the attached towed vehicle. It is important for your safety and enjoyment that you are aware of the weights and tow ratings of the RV you select. Consult a competent advisor for questions or advice.

Whether you are new to RVing or a veteran, get a feel for the performance of your RV before heading out on the roadways. When you tow a vehicle with your RV, you must drive differently than when you drive a single vehicle. Practice hooking up, driving, backing up and braking in a safe environment or seek out professional instruction. Jayco affixes a weight label to each RV which lists weight information for that vehicle. Refer to that label to verify the vehicle will meet your requirements.

## **MELBOURNE INTERIOR DÉCOR**



REGAL



#### SANDALWOOD



## **STANDARDS AND OPTIONS**

#### **REDHAWK\***\_

#### **CUSTOMER VALUE PACKAGE**

JRide® Package: Computer-balanced driveshaft, standard front and rear stabilizer bars, Hellwig® helper springs, rubber isolation mounts

| 1,000-watt inverter              |
|----------------------------------|
| Backup camera                    |
| 12V electric patio awning        |
| 32-inch LED TV                   |
| Jensen® 9000 infotainment system |
| Heated holding tanks (12V pads)  |
| One-piece seamless front cap     |
| Black holding tank sprayer       |
| 8-cubic-foot refrigerator        |
|                                  |

#### STANDARD EXTERIOR EQUIPMENT

| Vacuum-bonded, laminated roof, floor and sidewalls                 |
|--|
| Bead-foam insulation (R-15 max roof, R-9 max floor, R-5 max walls) |
| Aluminum running boards  |
| Fiberglass, radius-cornered entrance door with screen door         |
| Electric-powered entrance step                                     |
| Pass-through storage compartment with light (select models)        |
| Onan <sup>®</sup> 4,000-watt MicroQuiet™ generator                 |
| 42-pound propane tank  |
| 30-amp power cord  |
| Roof ladder  |
| Leveling jack prep   |
| 120V GFCI-protected exterior receptacle                            |
| 12V electrical system with 120V, 60-amp power converter            |
| Slideout battery tray  |
| Outside shower   |
| 4-inch bumper-tube sewer hose storage                              |
| Frameless windows  |
|  |

#### STANDARD INTERIOR EQUIPMENT

| 84-inch ceiling height   |     |
|--|-----|
| 3-burner range with 9,000-BTU SuperBurner™ and piezo ignite                    | r   |
| 6-gallon gas/electric DSI auto-ignition water heater                           |     |
| Convection microwave oven (n/a in 31XL)  |     |
| Water filtration system  |     |
| Dream Dinette™ mechanism, easily raises and lowers dinette table (n/a in 29XK) | top |
| Lap safety belts in all seating areas  |     |
| Interior command center  |     |

| 15,000-BTU ducted air conditioner                          |
|--|
| 31,000-BTU furnace with wall thermostat with auto-ignition |
| ABS shower with decorative surround                        |
| Toilet with foot flush                                     |
| Queen-size bed with bedspread                              |
| Full cab-over bunk with headboard (750-pound rating)       |
| Bunk beds (300-pound rating) (31XL)                        |
| Under-bed storage  |
| Large wardrobes  |
| Removable clothing rod in shower                           |
| Skylight in shower   |
| Cable TV hookup with RG-6 coax                             |
| Digital antenna with signal booster                        |
| Linoleum flooring  |
| 12V demand water pump                                      |
| Ball-bearing drawer guides                                 |
|  |

## STANDARD DRIVING EQUIPMENT

| Ford® E-450 chassis (n/a on 26X1)                |                |
|--|----------------|
| Triton® 6.8L EFI V-10 305 HP engine with 420 lb  | -ft. torque    |
| 6-speed automatic TorqShift® series transmission | with overdrive |
| 14,500-pound GVWR                                |                |
| 22,000-pound GCWR                                |                |
| 7,500-pound hitch with 7-pin plug                |                |
| Chevrolet® 4500 chassis (26X1)                   |                |
| 6L Vortec® V8 342 HP engine with 373 lbft. torq  | ue             |
| Hydra-Matic 6-speed automatic transmission with  | h overdrive    |
| 14,200-pound GVWR                                |                |
| 20,000-pound GCWR                                |                |
| 5,000-pound hitch with 7-pin plug                |                |
| 55-gallon fuel tank                              |                |
| Driver and passenger air bags                    |                |
| Power anti-lock brakes with power steering       |                |
| A/C and cruise control                           |                |
| Third brake light                                |                |
| Remote-controlled sideview mirrors               |                |
| Power windows and door locks                     |                |
| Tilt steering wheel                              |                |
| Auxiliary start switch                           |                |
| 120-amp alternator                               |                |

#### **GREYHAWK\***

#### **CUSTOMER VALUE PACKAGE**

| JRide Plus Package: Computer-balanced driveshaft, heavy-duty<br>rear stabilizer bar, standard front stabilizer bar, Bilstein® shocks,<br>Hellwig helper springs, rubber isolation mounts |
|--|
| 24-inch LED TV in bedroom  |
| 1,000-watt inverter  |
| Automatic hydraulic leveling jacks   |
| Backup and sideview cameras  |
| 12V electric awning with LED lights  |
| Frameless windows  |
| Jayco-exclusive Garmin® infotainment system powered by Fusion®   |
| Remote-controlled, heated sideview mirrors   |
| 15,000-BTU A/C with heat pump  |
|  |

#### STANDARD EXTERIOR EQUIPMENT

|            | <sup>™</sup> vacuum-bonded, laminated floor, sidewalls and roof<br>n insulation (R-24 max roof, R-9 max floor, R-5 max walls |
|------------|--|
|            | s running boards and transition wings  |
|            | s, radius-cornered entrance door with large window   |
|            | owered entrance step   |
|            |  |
| (select m  | ugh storage compartment with Slam-latch™ and light<br>odels)   |
| Onan 4,0   | 00-watt MicroQuiet generator with auto-changeover  |
| 56-pound   | l propane tank   |
| 30-amp p   | oower cord   |
| Roof ladd  | er (n/a on 29ME)   |
| 120V GFC   | Cl-protected exterior receptacle   |
| 12V elect  | rical system with 120V, 60-amp power converter   |
| Slideout k | pattery tray with house battery  |
| Outside s  | hower  |
| 4-inch bu  | mper-tube with sewer hose storage  |
| One-piece  | e seamless front cap   |
| One-piece  | e fiberglass roof  |
| White fibe | erglass exterior with vinyl graphics   |
| Keyless e  | ntry door, touchpad lock system  |
| High-outp  | out, marine-grade exterior speakers (2)  |
| Locking e  | exterior storage compartments  |
| Illuminate | ed battery disconnect switch   |
| Heated ho  | olding tanks (12V pads)  |
| Remote k   | eyless entry   |
| 6-gallon g | gas/electric water heater  |
| Black tan  | k sprayer  |

#### STANDARD INTERIOR EQUIPMENT

| Skylight in living room with shade                                       |
|--|
| High-intensity, recessed LED ceiling lights                              |
| 3-burner range with 9,000-BTU SuperBurner and piezo igniter              |
| Oven   |
| Residential microwave oven   |
| Water filtration system  |
| Dream Dinette mechanism, raises and lowers dinette tabletop (n/a in 29W) |
| Lap safety belts in all seating areas                                    |
| Tri-fold sofa (26Y, 29ME, 29MV, 29W)                                     |
| Interior command center  |
| 31,000-BTU auto-ignition furnace with wall thermostat                    |
| 32-inch digital LED HDTV   |
| ABS shower with one-piece, decorative surround                           |
| Queen-size bed with bedspread  |
| Full 750-pound overhead bunk capacity                                    |
| Bunk beds (300-pound rating) (31FS)                                      |
| Skylight in shower   |
| Cable TV hookup with RG-6 coax   |
|  |

#### Digital antenna with signal meter and powered amplifier

#### STANDARD DRIVING EQUIPMENT

| Ford E-450 chassis  |
|---|
| Triton 6.8L EFI V-10 305 HP engine with 420 lbft. torque        |
| 6-speed TorqShift series transmission with overdrive            |
| 14,500-pound GVWR   |
| 22,000-pound GCWR   |
| 7,500-pound hitch with 750-pound tongue capacity and 7-pin plug |
| 55-gallon fuel tank   |
| Driver and passenger air bags                                   |
| Power anti-lock brakes with power steering                      |
| A/C and cruise control  |
| Third brake light   |
| Wheel liners  |
|   |
| OPTIONS   |

#### OPTIONS

Premium Paint Options: Autumn Air and Summer Bliss Aluminum rims Front entertainment center with 39-inch LED HDTV 24-inch LED TVs in bunk area with CD/DVD players (2) (31FS) 12-cubic-foot refrigerator (29MV, 29W, 30X) 11,000-BTU A/Cs (2) (n/a on 26Y)

#### Automatic hydraulic leveling jacks

## **GREYHAWK EXTERIOR SELECTIONS\*\*\***



Aztec Silver Graphics



Premium Paint Option - Autumn Air

Premium Paint Option - Summer Bliss

## **GREYHAWK PRESTIGE EXTERIOR SELECTIONS\*\*\*\***







Aztec Silver Graphics

Premium Paint Option - Desert Gold Premium Paint Option - Celestial Blue

\*\*\*\* Exterior selections are exclusive to Greyhawk Prestige

#### **GREYHAWK PRESTIGE\***

#### **CUSTOMER VALUE PACKAGE**

JRide Plus Package: Computer-balanced driveshaft, heavy-duty rear stabilizer bar, standard front stabilizer bar, Bilstein shocks, Hellwig helper springs, rubber isolation mounts 24-inch LED TV in bedroom 1,000-watt inverter Automatic hydraulic leveling jacks Backup and sideview cameras Electric awning with LED lights Exterior 32-inch LED TV Frameless windows Hidden-hinge cabinetry Jayco-exclusive Garmin infotainment system powered by Fusion Chrome, remote-controlled and heated mirrors Solid-surface kitchen countertops with sink covers

#### STANDARD EXTERIOR EQUIPMENT

TuffShell vacuum-bonded, laminated floor, sidewalls and roof Bead-foam insulation (R-24 max roof, R-9 max floor, R-5 max walls) Electric-powered entrance step Onan 4,000-watt MicroQuiet generator with auto-changeover 56-pound propane tank 120V GFCI-protected exterior receptacle 12V electrical system with 120V, 60-amp power converter Slideout battery tray with house battery Outside shower One-piece seamless front cap with 82-inch x 30-inch automotive-bonded panoramic front window One-piece fiberglass roof White fiberglass exterior with vinyl graphics Keyless entry door, touchpad lock system High-output, marine-grade exterior speakers Locking exterior storage compartments Illuminated battery disconnect switch Heated holding tanks (12V pads) 32-inch exterior TV LED taillights

#### STANDARD INTERIOR EQUIPMENT

| High-intensity, recessed LED ceiling lights                                     |
|---|
| 3-burner range with 9,000-BTU SuperBurner recessed with<br>solid-surface covers |
| 6-gallon gas/electric DSI auto-ignition water heater                            |
| Sienna Maple cabinetry with shaker-style doors                                  |
| Side-hinged overhead doors  |
| Satin nickel hardware   |
| Hardwood fascia   |
| Oven  |
| Water filtration system   |
| Dream Dinette mechanism, raises and lowers dinette tabletop                     |
| Interior command center   |

| 15,000-BTU A/C with heat pump                         |  |
|---|--|
| 31,000-BTU auto-ignition furnace with wall thermostat |  |
| 32-inch LED TV  |  |
| Roller shades   |  |
| Shower with decorative surround                       |  |
| Queen-size bed with bedspread                         |  |
| Full 750-pound overhead bunk capacity                 |  |
| Stainless steel sink in kitchen and bathroom          |  |
| 24-inch LED TV in bedroom                             |  |

#### STANDARD DRIVING EQUIPMENT

| Ford E-450 chassis  |
|---|
| Triton 6.8L EFI V-10 350 HP engine with 420 lbft. torque        |
| 6-speed automatic TorqShift series transmission with overdrive  |
| 14,500-pound GVWR   |
| 22,000-pound GCWR   |
| 7,500-pound hitch with 750-pound tongue capacity and 7-pin plug |
| 55-gallon fuel tank   |
| Driver and passenger air bags                                   |
| Power anti-lock brakes with power steering                      |
| A/C and cruise control  |
| Third brake light   |
| Wheel liners  |
|   |

#### OPTIONS

| Aluminum rims  |
|--|
| 24-inch LED TVs in bunk area with CD/DVD players (2) (31FSP)     |
| 12-cubic-foot refrigerator (29MVP, 30XP)                         |
| Premium Paint Options: Celestial Blue or Desert Gold (with slide |
| topper awnings)  |
| 11,000 BTU A/Cs (2)  |
|  |

#### MELBOURNE\* \*\*

#### **CUSTOMER VALUE PACKAGE**

| Jayco-exclusive Garmin infotainment system powered by Fusion |
|--|
| Electric stabilizer jacks                                    |
| Backup camera  |
| Electric patio awning with LED light strip                   |
| Frameless windows  |
| Remote-controlled and heated mirrors                         |
| Swivel driver and passenger seats                            |
| Heated holding tanks (12V pads)                              |
| Keyless cab entry  |

#### STANDARD EXTERIOR EQUIPMENT

| Soft Sand vinyl exterior graphics            |
|--|
| White baggage doors with Slam-latch          |
| One-piece seamless front cap                 |
| Electric-powered, single-entrance step       |
| Full pass-through storage compartment (24K)  |
| 30-amp detachable electrical service cord    |
| 110V GFI exterior receptacles                |
| 60-amp 12V converter                         |
| 12V house battery with slideout battery tray |
| Outside shower                               |
| Black tank sprayer                           |
| 12V demand water pump                        |
| 13,500-BTU A/C                               |
| Exterior grill quick-connect                 |
|  |

#### STANDARD INTERIOR EQUIPMENT

| 83-inch interior ceiling height with soft-touch vinyl ceiling |
|---|
| High-intensity LED ceiling lights                             |
| 6-gallon gas/electric water heater                            |
| Water filtration system                                       |
| Lap safety belts in all seating areas                         |
| Auto-ignition 30,000-BTU ducted furnace                       |
| 32-inch LED living room TV                                    |
| Plastic toilet with hand sprayer                              |
| Queen-size bed with bedspread                                 |
| Mattress bunk mats (300-pound rating)                         |
| Shower skylight   |
| Prep for satellite dish                                       |
| Digital antenna with signal booster                           |
| 8-cubic-foot gas/electric refrigerator                        |

Water heater bypass Flip-up countertop extension Kitchen faucet with pullout sprayer Dream Dinette with booth dinettes (select models) U-shaped dinette with stow-away pedestal legs (select models) 12V USB charging station in dinette area only

#### STANDARD DRIVING EQUIPMENT

| Mercedes 3500 170-inch wheelbase, 11,030-pound GVWR chassis                          |
|--|
| V6 turbo 188 HP diesel engine with electronic fuel injection<br>and 325 lbft. torque |
| 5-speed automatic transmission   |
| 220-amp alternator   |
| 7-pin trailer hitch plug   |
| 9.8-gallon propane tank  |
| 5,000-pound rear hitch receiver with dual connector                                  |
| Flush-mount LED marker lights  |
| Front and rear disc, 4-wheel anti-lock brakes  |
| Third brake light  |
| 12V chassis battery  |
| Backup/reverse lights  |
|  |

#### **OPTIONS**

Front entertainment center with 32-inch LED TV Premium Paint Options with Diamond Shield™ and aluminum rims: Tattoo Blue and White Lightning 3.2kW Onan diesel generator

\*For a full list of standards and options, visit **jayco.com/products/class-c-motorhomes/** 

\*\*Chassis warranty is 36 months/3 years. Diesel engine is 5 years/100,000 miles. All above standards and options are based on the initial prototype. Jayco reserves the right to make any changes without notification.

## **MELBOURNE EXTERIOR SELECTIONS**







Premium Paint Option - Tattoo Blue





- 1. One-piece seamless front cap for increased durability and protection
- 2. 82-inch x 30-inch automotive-bonded panoramic front window (Greyhawk Prestige only)
- 750-pound overhead bunk capacity offers nearly 250 pounds more than the industry average for greater safety and peace of mind
- 4. Integrated electric step maximizes ground clearance and floor space

- 5. Integrated third brake light improves safety on the road
- 6. Lap safety belts in all living area seats
- 7. Frameless windows make exterior maintenance easier than ever and give the unit a sleek, modern look
- 8. Full pass-through storage for easy packing and unpacking (select models)

#### **Travel with Confidence**



At Jayco, we build our RVs to handle every adventure, then back them with our industry-leading 2-year limited warranty. We, with support from our select partners, have you covered for **2 camping seasons** or **twenty-four thousand (24,000) miles** (mileage limitation applies to motorized products only), whichever occurs first, from the original date of purchase. You won't find a better warranty in the business, because the only strings we attach are those that deliver the ultimate in reliability. That's the Jayco difference. So go explore. We have the warranty that will follow you anywhere. For a copy of our 2-year limited warranty with complete terms and conditions, please contact your local Jayco delare.



A year's access to Coach-Net<sup>™</sup>—the country's largest RV emergency road service.

Coach-Net

# **eco** advantage<sup>\*</sup>

#### Jayco's long-term commitment to generations of family fun

After six years of increased efforts to eliminate waste, conserve energy and increase recycling, we've come a long way in building RVs that are not only better for your family—but also better for the planet. Learn more at Jayco.com/EcoAdvantage

## Follow Jayco



Jayco, Inc. I P.O. Box 460 I Middlebury, IN 46540 (Free series control of publication approval. Jayco reserves the right to make changes and to discontinue models without notice or obligation. Photography may show optional equipment or props used for decoration purposes only. RVs built for sale in Canada may differ to conform to Canadian codes. JAYCO and the JAYCO BIRD IN FLIGHT are registered trademarks of Jayco, Inc. Printed in USA 55K 05/17 ©2017 Jayco, Inc. 274783



Generations of family fun.

Meet your Jayco Dealer

We work hard—so you can play hard. From finding the perfect Jayco for your family to providing flexible financing options and full-service support, we're here to help.