## Sunova





## Why Sunova?

- Powered patio awning with LED lighting and metal wrap
- · One-piece fiberglass roof
- Corian® galley countertops, sink covers, and decorative backsplash
- · Versa easy-swivel driver's seat
- Available exterior entertainment center
- Available powered StudioLoft™ bed
- Motoraid supplemental hot water and heating system
- New 10" dash radio/Bluetooth® multimedia system
- Dash workstation with USB cable connection



## **Raise Your Expectations**

The Sunova® is a competitively-priced coach designed for those with more discerning Class A tastes. An impressive list of standard features such as MCD solar/blackout roller shades, LED lighting, automatic leveling jacks, and a powered patio awning with LED lighting and metal wrap gets every adventure off to a fast start. Three slideouts in

each floorplan open wide for larger features such as the extendable inLounge™ (35G) and an available king bed. Family and guests will appreciate the optional larger StudioLoft bed with an electric lift that tucks into the ceiling when not in use. Give your motorhome lifestyle the upgrade it deserves with a new Sunova from Winnebago.®









The Sunova helps create a good time with a stacked entertainment center featuring a large HDTV and a wall-mounted stereo system with three independently controlled speaker zones in the lounge, bedroom, and exterior. Select from a variety of furniture options that work within the space to provide comfort and functionality, including the inLounge™ in the 35G that pulls triple duty as a lounger, dinette, and sleeping space. The interior provides a pleasant atmosphere with soft LED lighting and MCD solar/blackout roller shades on select windows. Family and friends who spend the night will appreciate the expanded size of the available powered StudioLoft bed that drops down from the ceiling at the press of a button. It's another way the Sunova makes everyone feel right at home.

























The galley features a generous layout and a contemporary look with Corian® countertops and a decorative backsplash. The appliances are equally impressive, including a recessed 3-burner/glass top covered range and a microwave/convection oven that cooks and browns like a traditional oven in less time. Keep things cool in the four-door refrigerator/freezer with a built-in ice maker in the 33C and 35G. The 36Z comes with a residential two-door refrigerator/freezer that also includes an ice maker for your convenience. You'll have plenty of storage for food on longer trips in the large pantry found in the 33C and 36Z.









Whether you want to sleep, read, or watch TV, the available powered king bed in the 35G adjusts to your desired position at the touch of a button. It includes the Ideal Rest® Nouveau™ digital comfort control mattress with individual firmness controls on each side of the mattress. The comfort controls are also part of the available king beds in the 33C and 36Z. You'll find a private master bathroom in the 36Z in addition to the mid-coach half bath. After a long day outdoors, utilize the available washer/ dryer no matter which floorplan you choose.










Enjoy the drive or face the lounge when you are parked in the easy-swivel, plush cab seats with soft Primera. A 10" Bluetooth® multimedia system incorporates a touchscreen that controls the stereo system with an iPod®/MP3 input and an available SiriusXM® radio (includes a 90-day trial subscription). Have confidence climbing hills or towing vehicles thanks to the mighty 6.8L Triton® V10 SEFI engine with TorqShift™ 6-speed automatic transmission.









Love to sit and admire the view? The Sunova provides extra cover with a powered patio awning and a second powered awning (36Z) over the entrance door so neither rain or bright afternoon sun can spoil your outdoor fun. While you're out there, why not catch the game on the available exterior entertainment center with an HDTV and stereo speakers? Chairs, side tables, and more can all be stored in the lighted exterior compartments with single-paddle latches for easy operation.





















#### **Fiberglass Roof**

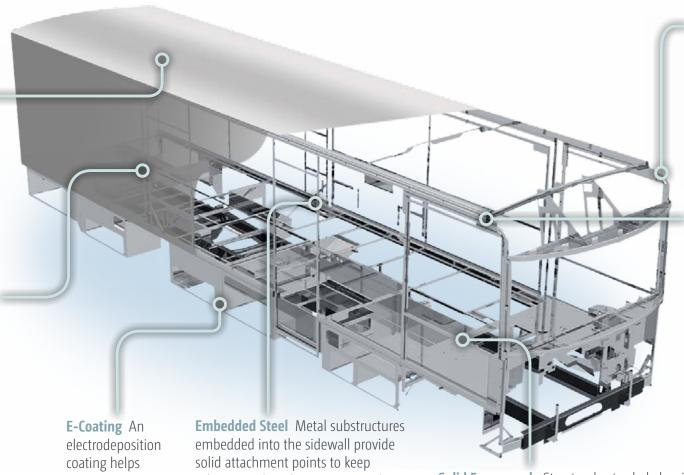
The crowned, one-piece fiberglass roof is backed by a 10-year limited parts-and-labor roof skin warranty.

#### Rubber Can't Cut It

Rubber roofs used by competitors can streak and degrade over time.

#### Thermo-Panel® Sidewalls

By layering fiberglass and high-density block foam insulation with welded aluminum support structures, we create some of the industry's strongest, most durable and lightweight sidewalls.



**Laser-Cut Tubing** 

Precision laser cutters create precise joints in structural steel that are stronger and require less welding.

**Interlocking Joints** 

Specially engineered interlocking joints connect the floor. sidewalls and roof where competitors often rely on simple screws to bear the weight.

protect critical steel components. cabinets and appliances mounted securely in place.

Solid Framework Structural extruded aluminum creates an extremely strong solid frame.



Every coach—from our smallest Class C to our largest diesel-pusher model—is built to Winnebago's® legendary SuperStructure® construction design. It's a process developed and refined over more than 50 years of building some of the strongest, most durable coaches in the industry.





**TESTING** Before rolling out of our factories, every coach undergoes an extensive 113-point inspection. Each coach also passes a high-pressure water test that simulates rain at a rate of 50-inches per hour to check for leaks. During the design process, our computer simulations, physical testing center, and rigorous test track ensure each model is built to last.

**DETAILS** At Winnebago, we treat the features you can't see with the same care as the ones you can. Look in the access panels of some of our competitors' coaches and you'll see loose insulation and wires haphazardly strewn about. Winnebago maintains a clean fit and finish throughout so your coach will last for the long haul.























Visit **BetterBuiltRVs.com** to gain real insight into what goes into a Winnebago motorhome.

# **TAKE A TOUR** We're proud of our processes, state-of-the-art facilities, and the people who make Winnebago number one. We invite you to visit our complex in Forest City, lowa, for a firsthand look at the dedication and technology behind every motorhome we build.

Call **(641) 585-6936** or **(800) 643-4892** or visit us online at **WinnebagoInd.com/company/visit** for more information.









## Reflection





Winnebago® reserves the right to change décor materials and specifications without notice or obligation.





## **Autumn Ridge**











Primera

Feature Fabric

Bedspread

Corian Countertop (Galley)







Honey Cherry

Coffee-Glazed Vienna Maple

Glazed Driftwood


Winnebago® reserves the right to change décor materials and specifications without notice or obligation.





## Nantucket







Primera Feature Fabric

Bedspread

Corian Countertop (Galley)

Vinyl Tile Flooring



Honey Cherry



Coffee-Glazed Vienna Maple



Glazed Driftwood

Winnebago® reserves the right to change décor materials and specifications without notice or obligation.



## Serene





Honey Cherry Coffee-Glazed Vienna Maple



Glazed Driftwood

Winnebago® reserves the right to change décor materials and specifications without notice or obligation.



The Sunova comes standard with four full-body paint options.



Causano.

**Cayenne** FULL-BODY PAINT



**Cloud** FULL-BODY PAINT



**Cream**FULL-BODY PAINT

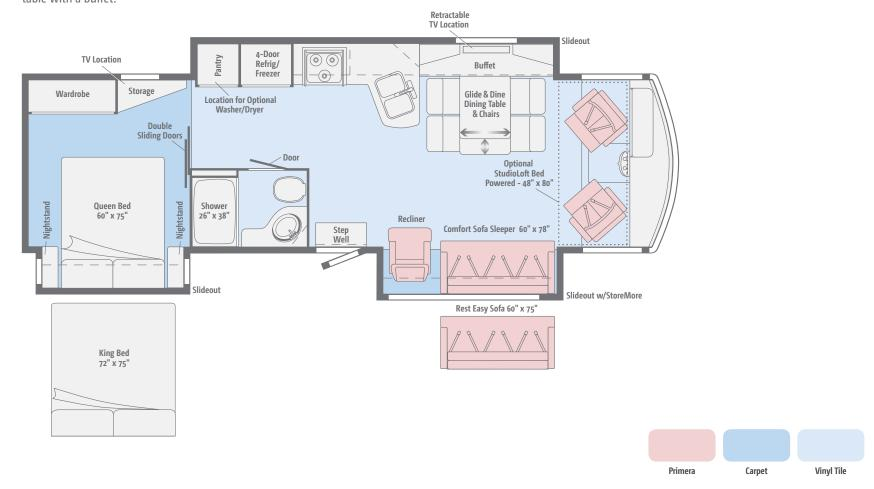




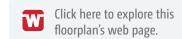


## **33C**

Wide slideouts create a roomy lounge with a Comfort Sofa Sleeper, recliner and the Glide & Dine™ dining table with a buffet.

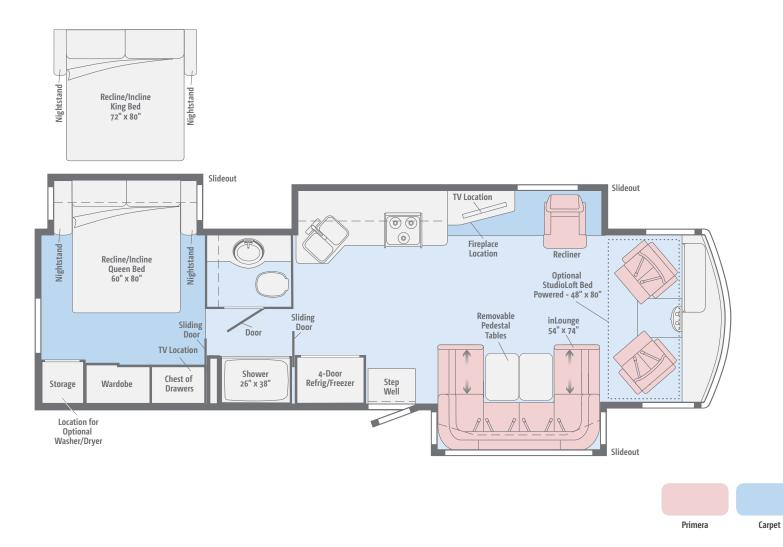






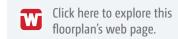
## 35**G**

The inLounge is your hub for dining, relaxing, and entertaining, conserving space for a massive lounge and galley.



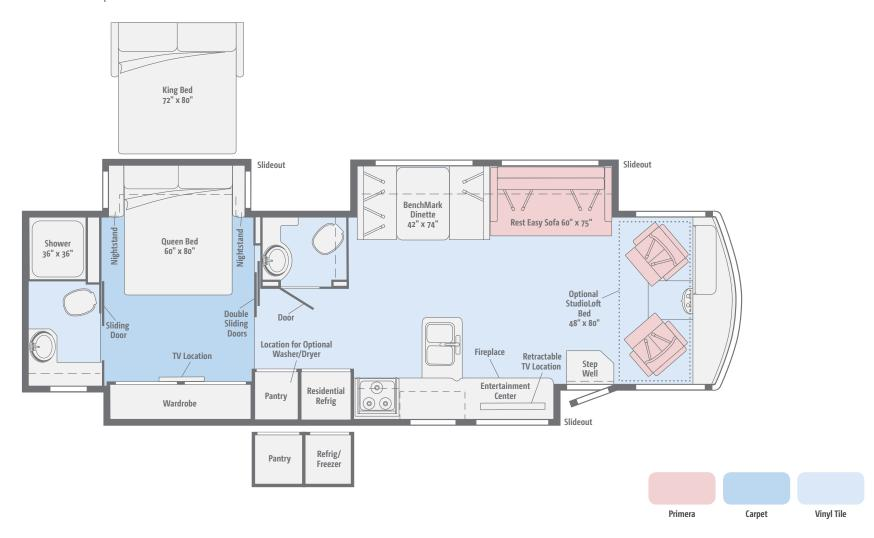
Vinyl Tile





## **36Z**

This triple slideout design includes a Rest Easy® sofa, BenchMark® dinette, and a large private master bedroom with a private master bath.





Weights & Measures	33C	35G	36 <b>Z</b>
Length	34'4"	36'2"	37'2"
Exterior Height <sup>1</sup>	12'5"	12'4"	12'4"
Exterior Width <sup>2</sup>	8'5.5"	8'5.5"	8'5.5"
Exterior Storage <sup>3</sup> (cu. ft.)	104	115.8	122.2
Awning Length	19'	18'	20'
Interior Height	6'8"	6'8"	6'8"
Interior Width	8'0.5"	8'0.5"	8'0.5"
Freshwater Tank Capacity <sup>4</sup> (gal.)	73	80	83
Water Heater Capacity (gal.)	10	10	10
Holding Tank Capacity - Black/Gray <sup>4</sup> (gal.)	39/60	38/50	33/41 & 47/44*
LP Capacity⁵ (gal.)	18	18	18
Fuel Capacity (gal.)	80	80	80
GCWR <sup>6</sup> (lbs.)	26,000	26,000	26,000
GVWR (lbs.)	22,000	22,000	22,000
GAWR - Front (lbs.)	8,000	8,000	8,000
GAWR - Rear (lbs.)	15,000	15,000	15,000
Wheelbase	220"	228"	242"
Seating Capacity	5	5	7

<sup>10&</sup>quot; Bluetooth® multimedia radio/rearview/sideview monitor system w/color touch screen, iPod®/ MP3 input, SiriusXM®-ready (includes 90-day trial subscription), AUX, USB

#### Chassis/house battery radio power switch

Power steering w/tilt wheel

Cruise control

**Power mirrors** w/defrost and sideview cameras

Map lights

MCD solar/blackout powered front shade

Solar shades and privacy curtains for driver and passenger windows

**Defroster fans** 

Dash workstation w/USB and 12-volt powerpoint

Passenger-side curb view window

Convenience tray

Instrument panel

#### **OPTIONAL EQUIPMENT**

Passenger seat w/footrest

Radio w/Satellite SiriusXM®

### Ford® F53 Chassis

\* The 36Z uses separate black and gray tanks for each bathroom

**6.8L Triton® V10 SEFI engine, TorqShift™ 6-speed automatic transmission** w/tow/haul, Hydro-Max power brakes, 4-wheel ABS, 175-amp. alternator

#### 7-pin trailer wiring

**Trailer Hitch**<sup>6</sup> 5,000-lb. drawbar/500-lb. maximum vertical tongue weight

**Automatic hydraulic leveling jacks** w/3-position controls

Stylized aluminum wheels

#### **OPTIONAL EQUIPMENT**

Rear inner dual valve stem extensions

#### **Cab Conveniences**

**Cab seats** hinged armrests, fixed lumbar support, and multi-adjustable slide/recline/swivel

6-way power driver seat

3-point seat belts



#### Interior

48" HDTV

Amplified digital HDTV antenna system

**Wall-mount Stereo System** w/AM/FM radio, CD/DVD player, remote

Electric fireplace (35G, 36Z)

**LED** ceiling lights

Satellite system ready (lounge and bedroom)

Soft vinyl ceiling

**MCD solar/blackout roller shades** (on select windows)

OnePlace® systems center

Tinted, dual-pane windows

Powered ventilator fan (bedroom 35G, 36Z)

Powered ventilator fan (lounge)

**Powered roof vent** (bath(s))

Washer/dryer prep

#### **OPTIONAL EQUIPMENT**

**StudioLoft**<sup>™</sup> (powered w/ladder and LED lighting)

**Rest Easy® Sofa dual control** (33C, 36Z)

Stackable washer/dryer (33C, 35G)

Washer/dryer (36Z)

Winegard® Road Trip P4 automatic satellite TV antenna system

Vinyl tile floor throughout

#### Galley

Corian® solid-surface countertop, decorative backsplash, and sink covers

**Microwave/convection oven** w/vented range fan (touch control)

**Recessed 3-burner range top** w/cover and storage below

Flip-up countertop extension (33C)

**2-door residential refrigerator/freezer** w/icemaker (36Z)

**4-door refrigerator/freezer** w/icemaker (33C, 35G)

**Pantry** (33C, 36Z)

**Cold water purification system** 





#### **OPTIONAL EQUIPMENT**

Recessed 3-burner range w/cover and oven

**2-door refrigerator/freezer** w/icemaker, water filter, 2 Group 31 batteries (36Z)

#### Bath

Flexible showerhead

Textured glass shower door

Skylight

**Porcelain toilet** w/foot pedal and sprayer

Water pump switch(es)

Medicine cabinet

Linen cabinet

Assist bar (36Z)

Decorative backsplash

Robe hook(s)

Tissue holder

Towel bar(s)

Towel ring(s)

#### **Bedroom**

**Queen bed** w/innerspring mattress and storage below (33C, 36Z)

**Powered queen bed** w/Ideal Rest® Nouveau digital comfort control mattress w/remotes (35G)

Headboard

Bedspread, pillows, and shams

32" HDTV

#### OPTIONAL EQUIPMENT

**Powered king bed** w/Ideal Rest Nouveau digital comfort control mattress w/remotes (35G)

King Ideal Rest Nouveau digital comfort control mattress w/remotes (33C, 36Z)

**King bed** w/innerspring mattress and storage below (33C, 36Z)

Queen Ideal Rest Nouveau digital comfort control mattress w/remotes (33C, 36Z)

#### **Exterior**

**Automatic entrance door steps** 

**Porch light** (33C, 35G)

**Lighted storage compartments** 

Premium high-gloss fiberglass skin

KeyOne<sup>™</sup> lock system

Front mud flaps

Ladder

**Powered patio awning** w/LED lighting and metal wrap

**Powered entrance awning** w/LED lighting (36Z)

Lower front protective mask

#### **OPTIONAL EQUIPMENT**

**Entertainment Center** 32" HDTV w/adjustable bracket (bracket NA 36Z), 2 speakers

## **Heating & Cooling System**

2 high-efficiency air conditioner heat pumps w/Energy Management System w/ChillGrille™

**35,000 BTU low-profile ducted furnace** (33C) **40,000 BTU low-profile ducted furnace** (35G, 36Z)

## **Electrical System**

AC/DC electrical distribution system

45-amp. converter/charger (33C, 35G)

50-amp. power cord

5,500-watt Cummins Onan® Marquis Gold  $^{\scriptscriptstyle{\text{TM}}}$  gas generator

**Automatic generator start system (36Z)** 

Generator/shoreline automatic changeover switch

**2 deep-cycle, Group 31 Marine/RV batteries** (33C, 35G)

4 deep-cycle, Group 31 Marine/RV batteries (36Z)

Battery disconnect systems (coach and chassis)

PowerLine® Energy Management System

Automatic dual-battery charge control

**Auxiliary start circuit** 

Exterior antenna jack and AC duplex receptacle

**1,000-watt inverter** (33C, 35G)

**2,000-watt inverter/charger** (36Z)

Cable TV input

Portable satellite dish hookup

## **Plumbing System**

**Service center** color-coded labels, pressurized city water hookup w/diverter valve, drainage valves, 10' sewer hose, QuickPort® service connection hatch, exterior wash station w/lighted pump switch

Permanent-mount LP tank w/gauge

On-demand water pump

**TrueLevel™ holding tank monitoring system** 

**Winterization Package** water heater bypass valve and siphon tube

Heated holding tank compartment

**10-gallon 110-volt/LP water heater** w/motoraid/auto heater

Gravity water tank fill w/lockable door

**Holding tank flushing system** (black tank only)

LPG accessory connection (patio area)

## Safety

Child seat tether anchor in forward-facing dinette seat (36Z)

LP. smoke. and carbon monoxide detectors

10 BC fire extinguisher

**Ground fault interrupter** 

High-mount brake lamp

Fog lamps

## Warranty<sup>7</sup>

12-month/15,000-mile basic limited warranty<sup>8</sup> 36-month/36,000-mile limited warranty on structure<sup>8</sup>

10-year limited parts-and-labor warranty on roof skin<sup>8</sup>

#### **FOOTNOTES**

- The height of each model is measured to the top of the tallest standard feature and is based on the curb weight of a typically equipped unit. The actual height of your vehicle may vary by several inches depending on chassis or equipment variations. Please check with your dealer for further information.
- Floorplans feature a wide-body design over 96." In making your purchase decision, you should be aware that some states restrict access on some or all state roads to 96" in body width. Before making your purchase decision, you should confirm the road usage laws in the states of interest to you.
- 3. The load capacity of your motorhome is designated by weight, not by volume, so you cannot necessarily use all available space when loading your motorhome.
- Capacities are based on measurements prior to tank installation. Slight capacity variations can result due to installation applications.
- Capacities shown are tank manufacturer's listed water capacity (W.C.). Actual filled LP capacity is 80% of listing due to overfilling prevention device on tank.
- Actual towing capacity is dependent on your particular loading and towing circumstances which includes the GVVNR, GAWR, and GCWR as well as adequate trailer brakes. Please refer to the Operator's Manual of your vehicle for further towing information.
- 7. See separate chassis warranty.
- 8. See your dealer for complete warranty information

NA Not Available

Not all items available in combination. See dealer for details.

Winnebago's continuing program of product improvement makes specifications, equipment, model availability, and prices subject to change without notice. Published content reflects the most current product information at time of printing. Please consult your dealer for individual vehicle features and specifications.













Let us host Adventure



WGOAdventures.com





From RV to personal insurance, Winnebago RV Insurance can provide all the coverage and services you need to feel at home on the road.

For more information: (800) 642-4892

Connect with Winnebago (Click one of the following)











## Welcome to GoLife!

Visit our lifestyle blog for motorhome news, personal travelogues, and community stories. **WinnebagoLife.com** 



## PROGRAM PROGRAM

We back our motorhomes with best-in-class support both before and after the sale:

- 12-month/15,000-mile basic limited warranty
- 36-month/36,000-mile limited warranty on structure
- 10-year limited parts-and-labor warranty on fiberglass roof
- Complimentary 24-hour roadside assistance program

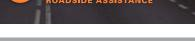


- TripSaver® Fast Track
   Parts guarantees that
   in-stock warranty parts
   ship directly to your
   dealer within 24 hours
- National dealer service network

For more information: WGOService.com







## **WIT CLUB**

## Join the Club, Join the Fun

Here's the perfect way to begin your life on the road as the owner of a new Winnebago – by joining the exclusive WIT Club. Start your adventure with other fun-loving WIT Club members from across the country and get the most out of your new Winnebago motorhome.



#### Members enjoy:

- Caravans and rallies
- Newsletters
- Local and state group activities
- RV travel benefits

See more at WITClub.com



## **Grand National Rally**

Each year, thousands of Winnebago owners descend upon Forest City, Iowa. Rally-goers enjoy an unforgettable week reconnecting with friends, taking tours, participating in activities, and more. Join the adventure next July!

## WINNEBAGO

## **CONTACT US**

#### **GENERAL INQUIRIES**

Corporate Switchboard (641) 585-3535

#### CURRENT PRODUCT OWNER AND SERVICE-RELATED INQUIRIES

(800) 537-1885 or@winnebagoind.com

#### **NEW VEHICLE SALES INQUIRIES**

sales@winnebagoind.com

#### **FAX**

(641) 585-6966

#### POSTAL ADDRESS

Winnebago Industries, Inc. P.O. Box 152 Forest City, IA 50436

#### STREET ADDRESS

Winnebago Industries, Inc. 605 West Crystal Lake Road Forest City, IA 50436