

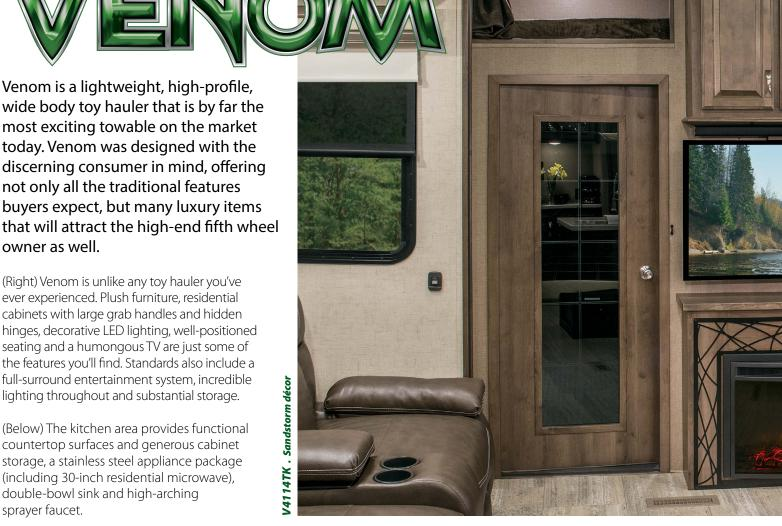
Venom is a lightweight, high-profile, wide body toy hauler that is by far the most exciting towable on the market today. Venom was designed with the discerning consumer in mind, offering not only all the traditional features

(Right) Venom is unlike any toy hauler you've ever experienced. Plush furniture, residential cabinets with large grab handles and hidden hinges, decorative LED lighting, well-positioned seating and a humongous TV are just some of the features you'll find. Standards also include a full-surround entertainment system, incredible lighting throughout and substantial storage.

buyers expect, but many luxury items

owner as well.

(Below) The kitchen area provides functional countertop surfaces and generous cabinet storage, a stainless steel appliance package (including 30-inch residential microwave), double-bowl sink and high-arching sprayer faucet.










The 3911TK, 4111TK and 4114TK boast enormous, self-illuminating pantries.



The garage area in the 4114TK includes a swing arm TV for multiple viewing angles (and access to connections behind the TV), plus a radio with speakers in the ceiling. It's also prepped for washer and dryer.



You'll find the 3411TK provides very efficient spaces in a small floorplan. It's pedestal tables can be used individually, offering more flexibility. This floorplan also includes a coat closet at the entry, spacious countertops and cabinets and stainless steel appliances.





The optional three-season door closes and allows for heating and cooling while the patio deck is set up. it also offers screens that allow for fresh air circulation while keeping insects out, yet still opens to allow toys into the garage.



The 3411 offers an incredible expanse of pantry and entertainment storage opportunities.



The 4020DQ offers a front living room entertainment kitchen slide. Venom engineered the best use of space in this front living room toy hauler, including ample countertops, cabinets, and even a window!



Very few toy haulers offer two sofas, especially in a front living room. One of these makes into a bed and the other is almost seven feet long. The 4020DQ provides a great open feel.

The front area of the 4020DQ garage converts to a relaxing area when the toys are removed. The queen size bed drops down, and makes for a nice bedroom that includes a washer and dryer closet, a TV, ample storage and swing doors for privacy.

Construction Standards

- 101" Wide Body Construction
- 6-Sided aluminum frame, including welded aluminum fore & aft floor joists, sidewall framing, & roof trusses
- Extra Reinforced Heavy-Duty Front Fiberglass Cap
- Radius Aerodynamic Front Cap
- 2" x 3" Fully-Welded Aluminum Floor Framing
- 2" x 2" Fully-Welded Aluminum Sidewall Framing
- 5" Welded Aluminum Roof Trusses
- Lippert® Hydraulic Slide System w/ Selector Valves
- 12" Powder-Coated Steel I-Beam w/ Drop Frame (160 SQ FT Pass-Thru Storage)
- Lamilux 4000® High-Gloss Fiberglass Sidewalls
- All Weather Insulation Package to R38 (roof, floor, garage floor end caps, holding tanks)
- Double Insulated & Heated Holding Tanks (R38 above & below tanks)
- Additional Outside Frame-to-Wall Floor Insulation
- R11 2" Sidewalls (w/EGS metal backing strips)
- · One-Piece ABS Slideroom Bottoms
- Superflex® Roof Membrane (TPO/ Rubber Hybrid, 12-year warranty)
- 45-Degree Radius Aluminum Roof Edge
- Fully Vented Attic System
- 3/8" Fully Walk-On Roof Decking
- 5/8" Tongue & Groove Screwed & Glued Plywood Floor Decking
- Metal Skirt (covering the doorside frame)
- Pex® In-Floor Heated Waterlines & Kitchen Gray Pipes (all waterlines & drains located above all insulation)
- Fully-Enclosed & Heated Underbelly w/Direct-Heated Holding Tanks

Exterior Standards

- 7,000 LB Dexter® Axles w/Self Adjusting Brakes & Height Adjusting Hangers
- 8-Lug Heavy-Duty Aluminum Rims w/16" E-Range Radial Tires
- EZ Flex® Rubberized Suspension
- · Aluminum 4-Step Entry w/LED Light
- Roto-Flex® Hitch Pin
- 100% Exterior LED Running & Taillights
- Carefree® Electric Awning w/LED Light Bar (w/interior illuminated reminder switch)
- Propane Bottles (2 x 30 lbs.) on Same Side for Easy Access
- Sealed Battery Storage Compartment (no battery boxes required)
- Triple Front Slam-Latch Baggage Doors

- Side Slam-Latch Baggage Doors w/Gas Struts & Dual Locks
- 50 AMP Service w/Detachable Marine Power Cord
- Fully Painted Front Cap w/LED Accent Lights
- Frameless Windows
- 15,000 BTU Ducted Roof AC w/Quiet Cool (prewired for OPT ducted 15,000 BTU bedroom AC w/quiet cool)
- Wired & Framed for OPT 3rd 15,000 BTU AC
- 35,000 BTU Furnace w/3" x 14" In-Floor Straight Line Heating System
- 12 GAL Gas/Electric Hot Water Heater
- LED Entry Door Floodlight
- (2) LED Ramp Door Lights
- . LED Docking & Sewer Hookup Lights
- Sewer Hose Storage Tube
- Dual Swing-Away Assist Grab Handle
- Under-Frame Spare Tire w/Hoist
- Roof Ladder
- Heated Water Convenience Center (incl. black tank flush, power fresh tank water fill, winterizing system, outside shower, & dry-camping water siphon)
- Fully-Finished Heated & Sealed Basement Storage Compartment
- Camp Table & Patio Chairs Storage Compartment
- · Heated & Enclosed Dump Valves
- · Battery Disconnect
- Satellite Pre-Wire in Convenience Center & Roof
- Outside Speakers
- Generator Prep w/Surge Protector & Dedicated 30 GAL Fuel Tank
- 40 GAL Fuel Station w/Electric Pump

Exterior Options

- 6-Point Hydraulic Auto Leveling System
- 2nd Lighted Power Garage Entry Door Awning
- Dual Pane Frameless Windows
- Onan® 5500 Gas Generator
- 15,000 BTU Bedroom AC
- 15,000 BTU Garage AC w/Load Management System
- · Slideout Cover Package
- Goodyear G-14 G-Rated Tires
- Backup Camera
- "Off the Grid" Package (includes 160W Solar Panel, Inverter and Monitor)
- · Trail Air Flex Air Upgraded Pinbox

Kitchen Standards

- Solid Surface Countertops, Flush-Mount Stove Covers & Sink Covers w/Large Handholds
- Large Residential Double Bowl Stainless Steel Sink
- High-Arching, Pullout, Residential Faucet

- 30" Microwave above Range
- U.S. Made Large Dining Table w/ Removable Leaf & 2 Heavy-Duty Chairs (2 additional folding chairs V3911TK)
- Power Vent Kitchen Fan w/Wall Controls
- XL Residential Size Pullout Trashcan (where applicable)
- Removable Silverware Tray
- Under-Sink Storage Shelf
- OH Cabinets incl. Shelf & Extra-Tall Slide Lips
- Hidden Cabinet Door Hinges
- 5" Stainless Steel Cabinet Hardware
- · Baltic Birch Drawer Boxes
- . Heavy-Duty 100 LB Drawer Glides
- LED Kitchen Cabinet Toe-Kicks (where applicable)
- · Kitchen Window (most models)

Interior Standards

- Full MyRV® Control System (monitors tank levels & battery levels, controls slide rooms, leveling system, awnings, inside/outside lighting)
- 22 OZ Residential Carpet w/ 3/8" Re-bond Padding
- XL Ceiling Crown Molding
- · Window Shades Throughout
- 100% LED Ceiling & Cabinet Lights w/Multiple On/Off Switches
- · LED RGB Entertainment Lights
- · Extra-Large Light Switches
- Faux Vinyl Soft Touch Ceiling
- Deluxe Residential-Style FurnitureRemovable Pedestal Tables in Front
- of Seating (based on model)
 40" 48" HD LED TV on Swing Arm w/Behind-TV Storage
- Residential Entertainment System w/ Radio/Bluetooth/Sound Bar & Bass
 Subwoofer
- USB Charging Station & 12V Power Outlet
- Fireplace w/Remote

Interior Options

- Theater Seat IPO Free-Standing Table & Chairs (V3911TK, V4111TK, V4114TK)
- 18 CU FT 120V Residential Refrigerator w/1000W Inverter (N/A V3411TK, V4013TK, V4113TK)
- 18 CU FT 4-Door RV Refrigerator (LP/Electric)
- 30" OTR Convection Oven/Microwave IPO OTR Microwave
- Power Vent Fan w/Wall Controls (bath, bedroom, garage)
- Day/Night Roller Shades
- Central Vacuum System

Bedroom Standards

 XL Deep Closet w/Shoe Storage Rack (V3911TK, V4013TK)

- Dual Washer/Dryer Prep (stacked or side-by-side)
- XL Under-Bed Storage
- Luxurious Bedspread & Pillow Shams
- · Flat Panel TV on Swing Arm
- 60" x 80" Queen-Size Upgraded Mattress

Bedroom Options

• 72" x 80" King Size Upgraded Mattress (N/A V4020DQ)

Bath Standards

- Residential One-Piece FG Shower Stall w/Glass Doors & Built-In Seat
- · Shower Skylight
- XL Solid Surface Bath Vanity w/Stainless Steel Sink
- Porcelain Foot-Flush Toilet
- XL Linen Cabinet
- XL Deep Closet w/Shoe Storage Rack (V3911TK & V4013TK)
- Extra-Wide Hallway & Pocket Door
- Power Vent w/Wall Switch
- Towel Bar & Towel Ring

Garage Standards

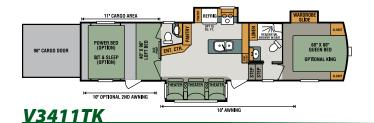
- Roll-Down Screen Wall
- E-Track Tie-Down System
- Built-In Dovetail
- 24" Diamond Plate Wall Guards
- Garage Entry Door
- HD Flat Panel Garage TV on Swing Arm
- 12V Radio/DVD Player
- (2) Garage Ceiling Speakers
- · Speaker On/Off Switches
- Zero Gravity Ramp Door with Easy Lift Assist

Garage Options

- HappiJac® Electric Bed & Rollover
- Sofa w/TableRamp Door Patio w/Entry Steps &
- w/Electric Awning3-Season Patio Door IPO
- Roll-Down Screen Wall
- Toy Lock
 Removable Edged Garage Carpet Kit 10' x 8'

Bonus Features

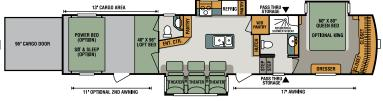
- 2-Year Limited Warranty (see flyer)
- One of the Lightest, High-Profile, Wide Body, Luxury Toy Hauler Fifth Wheels in the Industry
- K-Z has received the Dealer Satisfaction Index Award for 16 years
- K-Z's 44 years of stable, dedicated manufacturing experience, coupled with its predominant Amish workforce, heritage and commitment to superb quality, allow us to produce the lowest-priced luxury fifth wheel available.





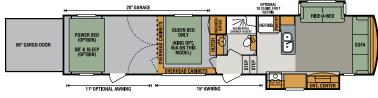
V3911TK





V40110K

V4013TK





V4020DQ

V4111TK









V4114TK

Luxury Fifth Wheel Toy Haulers	V3411TK	V3911TK	V4011QK	V4013TK	V4020DQ	V4111TK	V4113TK	V4114TK
UVW (Unloaded Vehicle Weight)*	13,300	14,050	14,530	14,760	13,620	14,300	15,160	14,400
Dry Hitch Weight*	2,520	3,070	2,750	3,340	2,750	3,160	2,820	3,130
Dry Axle Weight*	10,780	10,980	11,780	11,420	10,870	11,140	12,340	11,270
NCC (Net Carrying Capacity)	2,700	4,950	4,470	4,240	5,380	4,700	3,840	4,600
GVWR	16,000	19,000	19,000	19,000	19,000	19,000	19,000	19,000
Interior Height	102"	102"	102"	102"	102"	102"	102"	102"
Exterior Height	13' 4"	13' 4"	13' 4"	13' 4"	13' 4"	13' 4"	13' 4"	13' 4"
Exterior Width	101"	101"	101"	101"	101"	101"	101"	101"
Exterior Length	37' 8"	42' 7"	42' 9"	43' 4"	43' 5"	43' 4"	43' 7"	43' 4"
Refrigerator (Cubic Feet)	8	8	8	8	8	8	8	8
Water Heater Cap. (Gal. G/E w/DSI)	12	12	12	12	12	12	12	12
Fresh Water Cap. (Gal. – including water heater capacity)	112	112	112	112	112	112	112	112
Waste Water Cap. (Gal.)	77	57	40	80	40	87	97	57
Gray Water Cap. (Gal.)	77	97	114	97	114	107	97	97
LP Gas Cap. (Lbs.)	60	60	60	60	60	60	60	60
Furnace BTUs (1,000s)	35	35	35	35	35	35	35	35
Tire Size	16"	16"	16"	16"	16"	16"	16"	16"
Awning	18'	17'	16'	17'	15'	15'	14'	15'
Optional 2nd Awning	10'	11'	10'	11'	11'	15'	18'	15'

^{*}This weight reflects the rolling average unit weight for each model. Your trailer weight will vary according to optional equipment.



Venom is a lightweight toy hauler offering many unique features, including a rear ramp that easily converts to a hanging deck.

Just add the optional awning and rollout carpet, and Venom is transformed to an instant entertaining area with walkout back patio.







Portions of this brochure were used with the expressed authority of Dexter Axle, but Dexter Axle is not responsible for the accuracy of the information contained herein.



SAIV

Dealer:

K-Z strongly encourages our retail customers to purchase from their local dealership whenever possible.