

A higher level of Expectations!

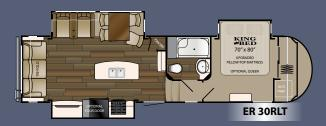


Visit HEARTLAND on:




















MODEL	30RLT	33RSR	38 RSRT	39МВНЅ	39RDFS	40FLFS	
LENGTH	34′11″	34′8″	41′7″	41′11″	42´10″	42′ 3″	
DRY	10,790	TBD	13,400	13,145	13,162	13,234	
HITCH	2,270	TBD	2,095	2,210	2,450	2,850	
HEIGHT	13′3″	TBD	13′ 2″	13′ 2″	13′ 2″	13′ 2″	
AWNING	17′	TBD	21′	17′	18′	16′	
TANKS	47 ^F 70 ^G 35 ^B	TBD	47 ^F 120 ^G 80 ^B	47 ^F 80 ^G 40 ^B	47 ^F 80 ^G 40 ^B	47 ^F 80 ^G 40 ^B	

Note: Overall Length defined as tow point (Ball coupler for travel trailers / King pin for 5th wheel trailers) to rear bumper. It does not include the rear ladder. Add 9" w/ Extended Pin Box

CONSTRUCTION:

Sidewall

- Laminated fiberglass sidewall
- Double-welded aircraft quality aluminum structure
- Multi-layer with block foam insulation
- R11 insulation
- Deluxe power exterior awning with LED light

Roof Construction

- 5" attic trusses for extra strength
- One-piece walkable EPDM rubber roof
- R14 insulation

Frame / Floor / Underbelly

- 10" I-beam powder coated steel
- 3/8" Seamless deck floor
- Seamless corrugated and underbelly material
- Heated and enclosed underbelly
- Flex foil insulation (R-14)

Tires / Axles/ Suspension

- 16" Tires with aluminum rims and leaf springs
- Spare tire and carrier
- MorRyde 3000 suspension
- 2" x 12" Nev-R-Adjust brakes by Dexter
- 6,700 lb. Dexter axles with E-Z Lube hubs

Exterior Features

- Painted aerodynamic style fiberglass front cap with LED lights
- Tight Turn Technology front cap
- Large exterior storage fully lined with entertainment prep
- Insulated slam style cargo doors with magnetic hold backs
- Hydraulic front landing gear
- Electric rear stabilizer jacks
- Tinted safety glass windows with UV protection
- Exterior speakers
- Light at entry step
- Extended hitch pin
- Large entry assist grab handle
- Rear ladder
- Aluminum tread entry step
- Universal Docking Center (U.D.C.) all system hook-ups in one convenient and concealed compartment
 - Black tank flush system
 - City water hook up with high pressure fresh tank fill
 - Exterior shower with hot & cold water
 - Satellite and antenna connections
 - All tank pull handles
 - Winterization valves

Interior / Kitchen Features

- LED lighting throughout
- Glazed cabinets with spring loaded hidden hinges
- Full extension steel ball-bearing drawer guides
- LG Solid surface countertop
- 13 cu. ft. residential stainless steel refrigerator
- Deep stainless steel kitchen sink

- Recessed three burner cook top with oven
- Residential microwave oven
- Free standing dinette with four chairs
- Cold crack resistant flooring

Living Room

- Night shades throughout
- Decorative glass inserts in overheads
- Ceiling fan
- Two rocker recliners (select models)
- Flip and fold sleeping sofa (most models)

Bedroom

- Bedroom slide out with under bed storage
- Walk-in wardrobe
- Stackable washer dryer closet
- 6'-4" Bedroom ceiling height
- Reading lights over the bed

Bath Area

- Porcelain commode with foot flush
- Power roof vent
- Heat and A/C duct
- Spacious medicine cabinet
- Large lavatory sink

Safety Features

- Smoke detectors
- Fire extinguisher
- LP gas & CO2 detector inside unit
- Break away switch
- All safety glass windows
- 120V GFI protected outlets
- Emergency egress windows
- 12 gallon water heater

Optional Equipment:

Exterior

- Grill with bumper mount (some models)
- 50amp manual crank power cord reel
- 6 point hydraulic level up

Interior

- Countertop extension (37Ultimate only)
- Booth dinette IPO free standing
- Sleeper sofa IPO rear bunk (some models)
- Salon style sofa IPO free standing dinette and sleeper sofa (37Ultimate and 38RSRT)
- Queen bed
- Stainless steel 4 Door Refrigerator 12Cu.

Heating and Cooling

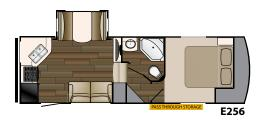
- Electric fireplace
- Ducted 2nd A/C
- Dual pane windows





• Fiberglass that is laminated to a ❷⅓ luan board. We then laminate a second layer of ❸⅓ luan, which acts as a vapor barrier, ensures the walls are straight and smooth, and helps eliminate thermal transfer. The luan sheets are staggered during this process for added strength, durability and a smoother finish. • The double welded aluminum structure is then filled with block foam insulation and finished with ⑤⅓ luan covered in a ⑤ decorative wall vinyl

















Elkridge XL Package:

- 2" laminated sidewalls
- Heated and enclosed underbelly
- Universal Docking Station
- Dexter axles
- Aluminum rims
- Spare tire
- Tinted safety glass windows
- Electric power awning with LED light strip
- 13,500 BTU ducted A/C
- Glazed cabinets with hidden hinges
- Full extension ball-bearing drawer glides
- Cloth night shades
- Porcelain commode with foot flush
- Cable TV with satellite hookup
- TV antenna with signal booster
- AM/FM Stereo with CD DVD and USB hookup
- Exterior speakers
- Large refrigerator
- Microwave

- Gas oven with range
- Stainless steel hardware
- Cold crack resistant interior flooring
- Gas/electric DSI water heater with bypass
- Twin 30# LP tanks
- Detachable power cord
- Black tank flush
- Outside shower
- Aluminum tread entry step and large assist grab handle

Elkridge Xtreme Package:

- Exterior high gloss sidewall
- Painted front cap with Tight Turn Technology
- Power front landing
- Correct track alignment system
- LED interior lights
- 2nd A/C wire and prep (most models)
- Push back recliners
- E-Rated tires
- 50 Amp service

		MODEL	E 256	E 261	E 280	E 290	E 293	E 326
ptions:	Exterior Storage	LENGTH	27′5″	30′5″	TBD	31′3″	31′7″	36′10″
	Sink Covers	DRY	7,285	7,954	TBD	8,334	8,954	9,612
	HDTV with DVD player	HITCH	1,375	1,710	TBD	1,630	1,640	1,850
0	15,000 BTU A/C upgrade	HEIGHT	11′10″	11′10″	TBD	11′10″	11′10″	11′10″
		TANKS	47 ^F 40 ^G 80 ^B	47 ^F 40 ^G 80 ^B	TBD	47 ^F 40 ^G 40 ^B	47 ^F 40 ^G 40 ^B	47 ^F 80 ^G 80 ^B



Product information is as accurate as possible as of the date of publication of this brochure. Due to Heartlands commitment to continuous product improvement - floorplans, materials, components, features, measurements, specifications, options, etc. are subject to change at any time without notice or obligation. In certain conditions some additional equipment may be needed. Photos may show optional equipment or props used for photography purposes only.

Tow Vehicle Caution: Owners of Heartland recreational vehicles are solely responsible for the selection and proper use of tow vehicles. All customers should consult with a motor vehicle manufacturer or their dealer concerning the purchase and use of suitable tow vehicles for Heartland products. Heartland disclaims any liability or damages suffered as a result of the selection, operation, use or misuse of a tow vehicle. Heartland's limited warranty does not cover damage to the recreational vehicle or the tow vehicle as a result of the selection of the tow vehicle.

50,000 Litho 1/17



Heartland Recreational Vehicles 2831 Dexter Drive Elkhart, Indiana 46514 574-262-5992

Your Authorized Heartland Dealer: